
## STATE OF MINNESOTA

## Office of the State Auditor



Rebecca Otto State Auditor


REPORT OF THE STATE AUDITOR
ON FEDERALLY ASSISTED PROGRAMS
OF SUBRECIPIENTS OF
THE STATE OF MINNESOTA
FOR THE YEAR ENDED JUNE 30, 2009



# FEDERALLY ASSISTED PROGRAMS OF SUBRECIPIENTS OF THE STATE OF MINNESOTA FOR THE YEAR ENDED JUNE 30, 2009



Audit Practice Division Office of the State Auditor State of Minnesota



# REPORT OF THE STATE AUDITOR ON FEDERALLY ASSISTED PROGRAMS OF SUBRECIPIENTS OF THE STATE OF MINNESOTA FOR THE YEAR ENDED JUNE 30, 2009

#### PREPARED THROUGH A COOPERATIVE AGREEMENT BETWEEN:

Office of the State Auditor Rebecca Otto

**State Auditor** 

Minnesota Management & Budget Tom Hanson


Commissioner

Office of the Legislative Auditor James R. Nobles

Legislative Auditor

U.S. Department of Agriculture Paul Keating

Regional Inspector General for Audit



	Page
Introduction	i
Exhibit 1	
Questioned Costs	1
Exhibit 2	
Expenditures of Federal Awards by CFDA Number	5
Exhibit 3	
Expenditures of Federal Awards by Subrecipient Entity	17
Exhibit 4	
Expenditures of Federal Awards by Administering Agency	33
Summary	35
Detail	
3M	43
Academy for Educational Development	43
Advanced Circulatory Systems, Inc.	43
Aitkin Itasca Koochiching Community Health Services	43
Aktiv-Dry, LLC	43
Allina Health System	43
American Lung Association of Minnesota	43
Anishinabe Legal Services	43
Anoka County	44
Area Special Education Cooperative – East Grand Forks	44
Arrowhead Economic Opportunity Agency	44
Arrowhead Regional Development Commission	44
Becker County	45
Beltrami County	45
Bemidji Regional Interdistrict Council	45
Benton-Stearns Education District	45
Boys and Girls Clubs of the Twin Cities	46
Boys and Girls Clubs of America	46
Brown County	46
Community Action Partnership of Ramsey and Washington Counties	46
Carlton-Cook-Lake-St. Louis Counties Health Board	46
Carver-Scott Educational Cooperative	47

Page

Exhibit 4	
Detail (Continued)	
Cedar Riverside	48
Centra Care Health System - St. Cloud Hospital	48
Central Lakes Education District	48
Central Minnesota Council on Aging	48
Central Minnesota Jobs and Training	48
Central Minnesota Mental Health Center	49
Children's Hospital of Boston	49
Cities	
Amboy	49
Arlington	49
Big Falls	49
Coleraine	49
Duluth	49
Eagle Lake	49
Eden Prairie	50
Edina	50
Effie	50
Faribault	50
International Falls	50
Jackson	50
Jeffers	50
Maple Grove	50
Minneapolis	50
Minnetonka	51
Montevideo	51
Moorhead	51
New Ulm	52
Pipestone	52
Plymouth	52
Redwood Falls	52
Rochester	52
Slayton	52
St. James	52
St. Louis Park	52
Saint Paul	53

Page

Exhibit 4	
Detail (Continued)	
Cities (Continued)	
Stephen	53
Taconite	53
Taunton	53
Tracy	53
Truman	53
Waterville	53
Windom	53
Worthington	54
Clay County	54
Clay Wilkin Community Health Sevices	54
Clear Corps, Inc.	54
Clearwater County	54
College of St. Catherine	54
Community Health Information Collaborative of Duluth	54
Corporation for Supportive Housing	55
Cottonwood County	55
Dakota-Scott Service Delivery Area	55
Dakota County Community Development Agency	55
Dakota County	55
Denver Health	56
East Range Secondary Technical Center	56
Enterprise Community Partners, Inc.	56
Fairview Riverside Medical Center	56
Family Housing Fund	56
Faribault County Housing and Redevelopment Authority	56
Fergus Falls Special Education Cooperative	56
Fond du Lac Band of Chippewa	56
Freshwater Education District	57
Great Lakes Indian Fish and Wildlife Commission	57
Greater Minneapolis Council of Churches	57
Hennepin County	57
Hiawatha Valley Resource Conservation and Development	59
Human Services of Faribault and Martin Counties	59
Institute for Educational Leadership, Inc.	59

## State of Minnesota Office of the State Auditor Statewide Single Audit Table of Contents

## For the Year Ended June 30, 2009

	Page
Exhibit 4	
Detail	
Intermediate School District 287	59
Intermediate School District 916	60
Intermediate School District 917	60
International Water Institute	61
Isanti County	61
Independent School Districts	
0011 Anoka - Hennepin	62
0014 Fridley	62
0051 Foley	62
0094 Cloquet	62
0181 Brainerd	62
0192 Farmington	62
0196 Rosemount – Apple Valley – Eagan	62
0280 Richfield	63
0309 Park Rapids	63
0465 Litchfield	63
0466 Dassel - Cokato	63
0492 Austin	63
0535 Rochester	63
0593 Crookston	63
0621 Mounds View	63
0622 North St. Paul – Maplewood – Oakdale	64
0623 Roseville	64
0625 Saint Paul	64
0704 Proctor	64
0706 Virginia	64
0709 Duluth	65
0831 Forest Lake	65
0911 Cambridge	65
0912 Milaca	65
2142 St. Louis County	65
2170 Staples - Motley	65
2396 Atwater - Cosmso - Grove City	66
Itasca County Family Services Collaborative	66
Itasca County	66

## State of Minnesota Office of the State Auditor Statewide Single Audit Table of Contents

## For the Year Ended June 30, 2009

	Page
Exhibit 4	
Detail	
Kanabec Pine Community Health Service	66
Kandiyohi County	66
Lac qui Parle County	66
Lake County	66
Lake of the Woods County	67
Lakes Crisis Center	67
LeSueur County Housing and Redevelopment Authority	67
LeSueur County	67
Leech Lake Reservation Business Commission	67
Local Initiatives Support Corporation	67
Lyon County	67
Mahnomen County	67
Mayo Foundation for Medical Education and Research	67
McLeod County	68
Meeker-McLeod-Sibley Community Health Service	68
Meeker-Wright Special Education Cooperative	68
Metro Area Agency on Aging	69
Metropolitan Council	70
Mid State Education District	70
Mid-Minnesota Development Commission	70
Midwest Special Education Cooperative	70
Mille Lacs County	70
Minnesota State Departments or Agencies	
Department of Agriculture	71
Department of Commerce	71
Department of Education	75
Department of Employment and Economic Development	134
Department of Finance	141
Department of Health	142
Department of Human Services	154
Department of Labor and Industry	191
Department of Natural Resources	191
Department of Public Safety	196
Department of Transportation	212
Higher Education Services Office	224

	Page
Exhibit 4	
Detail (Continued)	
Minnesota State Departments or Agencies (Continued)	
Historical Society	224
Housing Finance Agency	224
Office of the Secretary of State	225
Pollution Control Agency	227
Public Facilities Authority	228
State Colleges and Universities	232
Minnesota Chippewa Tribe	232
Minnesota Diversified Industries	233
Minnesota Home Ownership Center	233
Minnesota Housing Partnership	233
Minnesota Humanities Commission	234
Minnesota Literacy Council, Inc.	234
Minnesota River Area Agency on Aging	234
Minnesota River Valley Education District	234
Minnesota River Valley Special Education Cooperative	234
Minnesota Valley Education District	234
Morrison County	235
Morrison-Todd-Wadena Community Health Board	235
Motivation Education & Training, Inc.	235
Minneapolis Medical Research Foundation	235
Minneapolis Youth Coordinating Board	235
Murray County	235
National Association of County and City Health Officials	236
National Center for Healthy Housing	236
National Congress for American Indians	236
National Joint Powers Alliance	236
National Kidney Foundation	236
Neighborhood House, Inc.	236
Neighborhood Reinvestment Corp (Neighborworks America)	236
Nicollet County	237
Nobles County	237
North Country Community Health Service	237
North Country Vocational Center	237
North Dakota - Department of Health	238

## State of Minnesota Office of the State Auditor Statewide Single Audit Table of Contents

## For the Year Ended June 30, 2009

	Page
Exhibit 4	
Detail (Continued)	
North Dakota - Department of Public Instruction	238
Northeast Service Coop	238
Northland Learning Center - Virginia	238
Northrup Grumman	239
Northwest Area Agency on Aging	239
Northwest Community Action, Inc.	239
Northwest Health Sciences University	239
Northwest Service Cooperative	239
Northwest Suburban Integration District	239
Northwest Private Industry Council	239
Northwest Regional Development Commission	240
Olmsted County	240
Orelena Hawks Puckett Institute	240
PACT 4 Families Collaborative	240
Paul Bunyan Education District	240
Pillsbury United Communities	240
Pine to Prairie Education District	241
Pine to Prairie Vocational Center	241
Planned Parenthood of Minnesota, North Dakota, and South Dakota	241
Plymouth Neighborhood Foundation	241
Powderhorn Park Neighborhood	241
Ramsey County	241
Reading is Fundamental, Inc.	242
Red Lake Band of Chippewa Indians	242
Red Lake County	242
Redwood County	243
Renville County	243
Resource, Inc.	243
Rochester Olmsted Council of Governments	243
Rock County	243
Rum River Special Education Cooperative	243
Rural Minnesota CEP, Inc.	243
Salvation Army	244
Sanford Medical Center	244
Scott County	244

## State of Minnesota Office of the State Auditor Statewide Single Audit Table of Contents

## For the Year Ended June 30, 2009

	Page
Exhibit 4	
Detail (Continued)	
Southeast Minnesota Area Agency on Aging	244
Southeast Minnesota Water Resources Board	244
Senior Service America, Inc.	245
Sensera Inc	245
ServeMinnesota!	245
Shared Health Services Corporation	245
Sibley County	245
South Central Service Cooperative	245
Southeast Minnesota Watershed District	245
St. Croix River Education District	245
St. Louis County	246
St. Paul Community Literacy Consortium	246
St. Paul Ramsey Children's Initiative	246
Stearns County	246
Southwest and West Central Service Cooperatives	246
Southwest Minnesota Housing Partnership	247
Southwest Minnesota Opportunity Council	247
Systems Technology, Inc.	247
Three Rivers Community Action, Inc.	247
Tri-Valley Opportunity Council	247
Twin Star Medical	248
United States Departments or Agencies	
Corporation for National and Community Service	248
Department of Agriculture	249
Department of Commerce	252
Department of Defense	253
Department of Education	254
Department of Energy	260
Department of Health and Human Services	261
Department of Homeland Security	267
Department of Housing and Urban Development	271
Department of Interior	277
Department of Justice	280
Department of Labor	285
Department of Transportation	286

	Page
Exhibit 4	
Detail	
United States Departments or Agencies (Continued)	
Department of Treasury	287
Environmental Protection Agency	287
Equal Employment Opportunity Commission	288
National Archives and Record Administration	289
National Endowment for the Arts and Humanities	289
National Science Foundation	289
United Way of America	289
University of	
Arkansas	290
California	290
Medicine and Dentistry of New Jersey	290
Minnesota	290
North Carolina	291
Oregon	291
Vermont	291
Wisconsin	291
Upper Minnesota Valley Regional Development Commission	292
Wake Forest University	292
Waseca County	292
Watonwan County	292
West Central Area Agency on Aging	292
West Central Minnesota Communities Action	293
West Central Minnesota Emergency Medical Services	293
West Metro Education Program	293
White Earth Reservation	293
Willmar Housing and Redevelopment Authority	293
Wright Vocational Center	293

	Paş	
Exhibit 5		
Summary of Nonfederal Crosscutting Findings	295	
Cities	297	
Counties	302	
Nonprofit Agencies	314	
Other Governmental Agencies	316	
Regional Development Commissions	318	
Schools and Related Agencies	318	
Tribal Governments	334	
Exhibit 6		
Summary of Federal Crosscutting Findings	335	
Cities	337	
Counties	337	
Nonprofit Agencies	338	
Schools and Related Agencies	338	



## STATE OF MINNESOTA OFFICE OF THE STATE AUDITOR

SUITE 500 525 PARK STREET SAINT PAUL, MN 55103-2139

(651) 296-2551 (Voice) (651) 296-4755 (Fax) state.auditor@state.mn.us (E-mail) 1-800-627-3529 (Relay Service)

February 16, 2010

Mr. Tom Hanson, Commissioner Minnesota Management & Budget 400 Centennial Office Building 658 Cedar Street Saint Paul, Minnesota 55155

Mr. James R. Nobles, Legislative Auditor Office of the Legislative Auditor Centennial Office Building, First Floor 658 Cedar Street Saint Paul, Minnesota 55155

Mr. Paul Keating Regional Inspector General for Audit U.S. Department of Agriculture 111 North Canal Street Suite 1130 Chicago, Illinois 60606

The Office of the State Auditor has completed its report on Federally Assisted Programs of Subrecipients of the State of Minnesota for the year ended June 30, 2009.

#### General

The State of Minnesota, as a recipient of federal funds, is responsible for assuring that its subrecipients of federal funds have audits in accordance with the Single Audit Act Amendments of 1996 and the Office of Management and Budget (OMB) Circular A-133.

This report on "Federally Assisted Programs of Subrecipients of the State of Minnesota" for the fiscal year ended June 30, 2009, is prepared to demonstrate the State of Minnesota's compliance with the requirement for audit of federal funds granted to its subrecipients.

This report represents a compilation of financial and compliance information pertaining to federal grants. The data has been obtained from audited financial statements of subrecipients submitted to this office. Subrecipients covered in this report include cities, counties, nonprofit agencies, regional development commissions, school districts and related agencies, tribal governments, and other local units of government in Minnesota.

#### Memorandum of Understanding

In April 1983, a Memorandum of Understanding (Memorandum) was signed that documented the arrangement for conducting a single audit of federal funds awarded directly to the State of Minnesota and expended either by the State or an authorized subrecipient. This Memorandum remains in effect for the current-year single audit report of the State of Minnesota.

The Memorandum outlines the broad issues agreed to, as well as the specific responsibilities of each party. The parties participating in the Memorandum and their duties are:

- <u>Minnesota Management & Budget</u> serves as the lead state agency, representing all Minnesota state agencies receiving federal funds, and coordinates single audit requirements.
- The Minnesota Office of the Legislative Auditor performs the statewide single audit and prepares the audit report at the state level.
- The <u>U.S. Department of Agriculture Office of the Inspector General</u> serves as the lead cognizant audit agency, representing all federal agencies awarding funds to the State of Minnesota, and serves as liaison with the other parties participating in the Memorandum and federal agencies.
- The Minnesota Office of the State Auditor monitors subrecipient audits by reviewing audit reports for timeliness and compliance with federal reporting standards. Subrecipient audit reports are considered acceptable when they include the reporting elements required by *Government Auditing Standards*, issued by the Comptroller General of the United States; by the American Institute of Certified Public Accountants; by the Single Audit Act Amendments of 1996; and by Office of Management and Budget (OMB) Circular A-133. The Office prepares this summary report, which includes expenditures of federal awards by subrecipients, along with their auditor's questioned costs and noncompliance findings. This summary report is provided to the other parties of the Memorandum.

#### Review of Subrecipient Audit Reports

For the fiscal year ended June 30, 2009, 482 entities were determined to have received sufficient federal funds from the State of Minnesota to require them to submit audited financial statements. Not all subrecipients submitted audited financial statements in time to be included in this report.

Audits expected and audits received, by type, are:

	Total	Received	Failed to Report	Not Received in Time for Publication
Cities	67	66	1	-
Counties	85	84	1	-
Nonprofit Agencies	74	61	6	7
Other Governmental Agencies	32	26	4	2
Regional Development Commissions	6	4	-	2
Schools and Related Agencies	211	207	4	-
Tribal Governments	7	4	3	
Totals	482	452	19	11
Percent	100%	94%	4%	2%

#### Significant Items

To be included in this report, financial statements must have been received by February 12, 2010. The Single Audit Act requires governments to file their single audit reports within nine months of year end; therefore, governmental entities with fiscal years ending May 12, 2009, or earlier, should have filed their financial statements in time for this report. In addition, the State requires school districts to file their financial statements by December 31. Nineteen entities failed to report in compliance with these requirements. An additional eleven reports were not received in time for this publication reflecting the fact that entities (other than schools) with fiscal years ending between May 13 and July 1, 2009, may have reporting deadlines extending beyond the publication date of this report.

#### Contents of This Report

This report contains six exhibits. The exhibits contain information included in audited financial statements of subrecipients having fiscal year-ends between July 1, 2008, and June 30, 2009. The resolution of questioned costs, noncompliance, and crosscutting findings is the responsibility of the administering agency. The exhibits are:

#### Exhibit 1 Questioned Costs

Exhibit 1 is a summary of questioned costs by administrative agency. For each questioned cost the exhibit lists the subrecipient entity, the Catalog of Federal Domestic Assistance (CFDA) number, and the reason for and the amount of the questioned costs.

Exhibit 2 Expenditures of Federal Awards by CFDA Number Exhibit 2 is a summary of expenditures of federal awards by CFDA number and by the administering agency type--direct federal or passed through the state or other agency.

- Exhibit 3 Expenditures of Federal Awards by Subrecipient Entity
  Exhibit 3 is a summary of expenditures of federal awards by subrecipient entity
  and the administrative agency type--direct federal or passed through the state or
  other agency. Also shown are those entities that were to file a single audit
  report and did not. The exhibit identifies whether the entity's audit report is
  acceptable; that is, if the audit report contains all reporting elements required by
  applicable auditing standards.
- Exhibit 4 Expenditures of Federal Awards by Administering Agency
  Exhibit 4 is a summary of expenditures of federal awards by the administrative
  agency and a breakdown of those agencies by the subrecipient entities and
  CFDA numbers. Also indicated are federal or nonfederal crosscutting findings
  or grant noncompliance (refer to Exhibits 5 and 6 for detailed crosscutting
  findings). The exhibit also identifies if the entity's audit report is acceptable.
- Exhibit 5 Summary of Nonfederal Crosscutting Findings by Agency Type
  Exhibit 5 is a summary of nonfederal crosscutting findings by entity. A
  nonfederal crosscutting finding is non-monetary and does not pertain to federal
  programs.
- Exhibit 6 Summary of Federal Crosscutting Findings by Agency Type
  Exhibit 6 is a summary of federal crosscutting findings by entity. A federal
  crosscutting finding is non-monetary and does not pertain to a specific federal
  program.

For detail regarding information in these exhibits, the audit report should be reviewed or the subrecipient should be contacted.

#### Report Distribution

This report will be posted on the Office of the State Auditor's website (<a href="www.osa.state.mn.us">www.osa.state.mn.us</a>) and will be distributed to:

- U.S. Department of Agriculture, the cognizant agency for the State of Minnesota;
- Minnesota Management & Budget;
- Office of the Legislative Auditor;
- Any other agencies that request a copy.

## **Statistical Information**

The following table shows the number of subrecipients submitting single audits that were included in our reports for each of the ten years ended June 30, 2009:

Year	Cities	Counties	Nonprofit Agencies	Other Governments	Regional Development Commissions	Schools and Related Agencies	Tribal Governments	Total
2009	66	84	61	26	4	207	4	452
2009	57	74	54	18		207	:	414
					6		4	
2007	61	78	60	15	5	183	5	407
2006	66	71	54	17	3	188	4	403
2005	88	74	49	19	6	183	5	424
2004	102	76	57	22	5	179	4	445
2003	67	85	46	18	9	259	4	488
2002	62	83	47	19	9	227	4	451
2001	71	79	48	27	7	209	5	446
2000	39	74	49	25	8	200	5	400

The following table summarizes the federal grant revenue by administering agency type included in this report for the last ten years: (Dollars in millions)

		Ad	dministe	ering Agency	y		
Year	Fe	deral		State	O	ther	 Γotal
2009	\$	588	\$	1,569	\$	86	\$ 2,244
2008		504		1,238		82	1,824
2007		764		1,226		99	2,089
2006		531		1,147		86	1,764
2005		620		1,166		73	1,859
2004		528		1,156		75	1,759
2003		503		1,114		61	1,678
2002		459		1,056		52	1,567
2001		363		1,009		48	1,420
2000		392		808		43	1,243

The following is a tabulation of the questioned costs for the last ten years:

June 30	<i></i>	Amount
2009	\$	767,712
2008		75,895
2007		550,025
2006		595,758
2005		538,301
2004		613,906
2003		358,423
2002		809,429
2001		364,580
2000		802,586

#### Acknowledgment

The preparation of this report on Federally Assisted Programs of Subrecipients of the State of Minnesota for the year ended June 30, 2009, was accomplished through the effort of the Single Audit Division and the cooperation of various federal, state, and local agencies. I wish to acknowledge those local entities that submitted their annual reports in a timely manner.

Sincerely,

/s/ Rebecca Otto

Rebecca Otto State Auditor

#### **EXHIBIT 1**

## **QUESTIONED COSTS**

The following exhibit is a summary of the questioned costs by administering agency. Summarized for each questioned cost is the subrecipient entity, CFDA number, reason for the questioned cost, and the amount of the questioned cost. The resolution of questioned costs is the responsibility of the administering agency.

This page left blank intentionally.

## Exhibit 1

# State of Minnesota Office of the State Auditor Statewide Single Audit Questioned Costs For the Year Ended June 30, 2009

Administering Agency Name of Entity	CFDA Number	Reason	Dollar Amount
ISD 0623 ROSEVILLE			
ISD 0624 WHITE BEAR LAKE	84.184	Expenditures	19,931
MN - DEPARTMENT OF EDUCATION			
ISD 0548 PELICAN RAPIDS	84.010	Expenditures	70,690
ISD 0885 ST MICHAEL-ALBERTVILLE	10.555	Grant Compliance	18,540
ISD 0625 ST PAUL	84.010	Expenditures	186
ISD 0625 ST PAUL	84.365	Expenditures	1,090
ISD 0625 ST PAUL	84.367	Expenditures	1,548
			92,054
MN - DEPARTMENT OF HEALTH			
HENNEPIN COUNTY	93.889	Expenditures	195,240
MN - DEPARTMENT OF HUMAN SERVICES			
HENNEPIN COUNTY	93.575	Grant Compliance	199,467
LAC QUI PARLE COUNTY	93.778	Grant Compliance	95
ROCK COUNTY	93.778	Expenditures	4,468
		1	204,030
MN - PUBLIC FACILITIES AUTHORITY			
CITY OF STURGEON LAKE	66.458	Expenditures	62,348
U.S DEPARTMENT OF EDUCATION			
ISD 0031 BEMIDJI	84.010	Expenditures	192,729
U.S DEPARTMENT OF JUSTICE			
CITY OF ST PAUL	16.580	Expenditures	1,380
Total Questioned Costs			767,712

This page left blank intentionally.

#### **EXHIBIT 2**

### EXPENDITURES OF FEDERAL AWARDS BY CFDA NUMBER

The following exhibit is a summ ary of expenditures of federal awards by CFDA number and by the administering agency type--direct federal or passed through the state or another agency.

## Summary of Expenditures of Federal Awards by CFDA Number For the Year Ended June 30, 2009

	Pass Through				
CFDA Number	Direct Federal	State	Other Agency	Total	
CI Dili (umber	Direct i cuci ui	State	other rigericy	1000	
10.000	50,000			50,000	
10.025	42,221			42,221	
10.055	3,420			3,420	
10.069	12,406			12,406	
10.222	125,943			125,943	
10.227	7,871			7,871	
10.427	17,585			17,585	
10.433	104,436			104,436	
10.446			90,139	90,139	
10.500		33,543	816	34,359	
10.550	207,264	6,388,437		6,595,701	
10.551		16,261	39,642	55,903	
10.553		21,256,683		21,256,683	
10.555	57,396	98,236,854		98,294,250	
10.556		181,043		181,043	
10.557		22,120,895	2,147,939	24,268,834	
10.558		48,096,166	336,647	48,432,813	
10.559		3,055,327	42,261	3,097,588	
10.560		110,551		110,551	
10.561	13,946	36,633,390	187,705	36,835,041	
10.565	60,546	3,514,722		3,575,268	
10.567	874,267			874,267	
10.568		1,345,171		1,345,171	
10.569		3,017,750		3,017,750	
10.570	33,312	20,762		54,074	
10.572		9,250		9,250	
10.580		348,453		348,453	
10.582		176,440		176,440	
10.664	35,895	212,426		248,321	
10.665	86,974	1,680,669	214,010	1,981,653	
10.668		2,154,557		2,154,557	
10.760	3,226,980	1,543,395		4,770,375	
10.762	80,508			80,508	
10.766	2,583,530			2,583,530	
10.767	881,573			881,573	
10.770	97,745			97,745	
10.773	19,710			19,710	
10.855	145,520		102,743	248,263	
10.903	12,240			12,240	
10.913	397,438			397,438	

## Summary of Expenditures of Federal Awards by CFDA Number For the Year Ended June 30, 2009

	Audited Award Expenditure Amounts  Pass Through				
CFDA Number	Direct Federal	State	Other Agency	Total	
10.914	2,429			2,429	
11.300	916,189			916,189	
11.302	294,197		11,481	305,678	
11.303			2,783	2,783	
11.307	5,669,648			5,669,648	
11.419	· · · · · ·	269,562		269,562	
11.616	12,000			12,000	
12.000	469,879			469,879	
12.106	1,575			1,575	
12.113	859,443			859,443	
12.401	1,008,805			1,008,805	
12.420	112,192		195,885	308,077	
14.103	134,921		·	134,921	
14.169	268,868	18,547	54,299	341,714	
14.181	107,018		26,756	133,774	
14.191	73,785			73,785	
14.195	927,043			927,043	
14.218	41,241,967		3,935,727	45,177,694	
14.219		245,875	192,635	438,510	
14.228	14,599	11,412,112	3,625,789	15,052,500	
14.231	1,003,388	388,329	233,484	1,625,201	
14.235	5,122,990	68,201	402,727	5,593,918	
14.238	2,614,569	3,115	110,708	2,728,392	
14.239	10,594,699	307,703	4,856,718	15,759,120	
14.241	988,355	387,258		1,375,613	
14.243	197,319			197,319	
14.244	946,357		7,429	953,786	
14.246	511,022			511,022	
14.251	148,500			148,500	
14.252			5,883	5,883	
14.317 ARRA	60,599			60,599	
14.401	128,500			128,500	
14.850	1,684,020			1,684,020	
14.862	899,224			899,224	
14.866	176,444			176,444	
14.867	5,957,515			5,957,515	
14.871	80,720,621		710,043	81,430,664	
14.872	2,135,874		12,793	2,148,667	
14.872 ARRA	20,818			20,818	
14.900	494,664	122,742	507,375	1,124,781	

## Statewide Single Audit Summary of Expenditures of Federal Awards by CFDA Number For the Year Ended June 30, 2009

CFDA Number         Direct Federal         State         Other Agency         Total           14.901         358,800         — 24,638         383,438           14.905         2,959,886         — 446,247         3,042,103           14.906         2,039         — 2039           15.000         13,500         — 3,350           15.021         3,273,392         — 3,273,392           15.022         8,511,132         — 3,273,392           15.033         691,916         — 691,916           15.033         691,916         — 298,191           15.035         298,191         — 298,191           15.040         551,686         — 394,5338           15.042         9,455,338         — 23,775           15.046         187,085         — 323,775           15.046         187,085         — 323,775           15.046         187,085         — 4276,929           15.046         187,085         — 276,929           15.062         20,988         — 276,929           15.108         275,976         — 276,929           15.130         137,765         2,901         147,457         288,123           15.224         3,273         — 25,000<		Audited Award Expenditure Amounts					
14.901         358,800          24,638         383,438           14.905         2,595,856          446,247         3,042,103           14.906         2,039           2,039           15.000         13,500           13,500           15.020         90,041           90,041           15.021         3,273,392           3,273,392           15.032         8,511,132           8,511,132           15.030         193,791           193,791           15.033         691,916           691,916           15.035         298,191          298,191          298,191           15.039           128,304         128,304         128,304           15.040         551,686           551,686           15.042         9,455,338           223,775           15.046         187,085           1276,929           15.062         20,988	CTD / N						
14.906         2,595,856          446,247         3,042,103           14.906         2,039           2,039           15.000         13,500           13,500           15.020         90,041           90,041           15.021         3,273,392           8,511,132           15.030         193,791           8,511,132           15.033         691,916           691,916           15.035         298,191           298,191           15.039           128,304         128,304           15.040         551,686           298,191           15.042         9,455,338           23,775           15.044         223,775          223,775           15.046         187,085           276,929           15.047         276,929          276,929           15.042         2,945,338           275,976           15.108         275,976	CFDA Number	Direct Federal	State	Other Agency	Total		
14.906         2,595,856          446,247         3,042,103           14.906         2,039           2,039           15.000         13,500           13,500           15.020         90,041           90,041           15.021         3,273,392           8,511,132           15.030         193,791           8,511,132           15.033         691,916           691,916           15.035         298,191           298,191           15.039           128,304         128,304           15.040         551,686           298,191           15.042         9,455,338           23,775           15.044         223,775          223,775           15.046         187,085           276,929           15.047         276,929          276,929           15.042         2,945,338           275,976           15.108         275,976	14.901	358,800		24.638	383,438		
14,906       2,039         13,500         15,020       90,041         90,041         15,021       3,273,392         3,273,392         15,022       8,511,132        8,511,132        8,511,132         15,030       193,791         691,916        998,191        691,916         698,191 <td< td=""><td></td><td>· · · · · · · · · · · · · · · · · · ·</td><td></td><td>· · · · · · · · · · · · · · · · · · ·</td><td></td></td<>		· · · · · · · · · · · · · · · · · · ·		· · · · · · · · · · · · · · · · · · ·			
15.000       13,500         13,500         15.020       90,041         90,041         15.021       3,273,392         3,273,392         15.022       8,511,132         8,511,132         15.030       193,791         193,791         15.033       691,916         298,191         15.035       298,191        298,191         15.039         128,304       128,304         15.040       551,686         551,686         15.042       9,455,338         29,455,338         15.044       223,775        223,775         15.046       187,085        187,085         15.047       276,929        276,929         15.062       20,988        20,988         15.130       137,765       2,901       147,457       288,123         15.226       2256,645        2,256,645         15.228       43,112        43,112         15.608 <td></td> <td>f f</td> <td></td> <td></td> <td></td>		f f					
15.020         90,041          90,041           15.021         3,273,392           8,511,132           15.030         193,791           193,791           15.033         691,916           691,916           15.035         298,191           298,191           15.039           128,304         128,304           15.040         551,686           551,686           15.042         9,455,338           23,775           15.046         187,085           23,775           15.046         187,085           276,929           15.062         20,988           275,976           15.130         137,765         2,901         147,457         288,123           15.224         3,273          2,256,645           15.228         43,112          2,256,645           15.631         1,107          1,107           15.638         59,841          59,841 <td></td> <td>· · · · · · · · · · · · · · · · · · ·</td> <td></td> <td></td> <td>-</td>		· · · · · · · · · · · · · · · · · · ·			-		
15.021       3,273,392         3,273,392         15.022       8,511,132         8,511,132         15.033       691,916         691,916         15.035       298,191         298,191         15.040       551,686         551,686         15.042       9,455,338         9,455,338         15.044       223,775         223,775         15.046       187,085         276,929         15.047       276,929         276,929         15.062       20,988         275,976         15.130       137,765       2,901       147,457       288,123         15.224       3,273         3,273         15.228       43,112         22,256,645         15.608       25,000         25,000         15.631       1,107         25,000         15.638       59,841         59,841         15.639<		· · · · · · · · · · · · · · · · · · ·					
15.022         8,511,132          8,511,132           15.030         193,791           193,791           15.033         691,916           691,916           15.035         298,191           298,191           15.039           128,304         128,304           15.040         551,686           551,686           15.042         9,455,338           9,455,338           15.044         223,775           223,775           15.046         187,085           276,929           15.062         20,988           275,976           15.108         275,976           275,976           15.130         137,765         2,901         147,457         288,123           15.224         3,273           2,256,645           15.228         43,112           25,000           15.611          138          25,000           15.638	15.021	3,273,392			-		
15.030         193,791           193,791           15.033         691,916           298,191           15.035         298,191           298,191           15.039           128,304         128,304           15.040         551,686           551,686           15.042         9,455,338           29,455,338           15.044         223,775           223,775           15.046         187,085           187,085           15.047         276,929           276,929           15.062         20,988           275,976           15.130         137,765         2,901         147,457         288,123           15.224         3,273           2,256,645           15.228         43,112           25,000           15.611          138          25,000           15.638         59,841           59,841           <							
15.033         691,916           298,191           15.035         298,191          128,304         128,304           15.040         551,686           551,686           15.042         9,455,338           9,455,338           15.044         223,775           223,775           15.046         187,085           276,929           15.047         276,929           276,929           15.062         20,988           275,976           15.130         137,765         2,901         147,457         288,123           15.224         3,273           3,273           15.226         2,256,645           2,256,645           15.228         43,112           25,000           15.631         1,107           1,107           15.638         59,841           1,107           15.808          25,000           59,841 </td <td>15.030</td> <td>193,791</td> <td></td> <td></td> <td></td>	15.030	193,791					
15.039           128,304         128,304           15.040         551,686           551,686           15.042         9,455,338           9,455,338           15.044         223,775           223,775           15.046         187,085           223,775           15.047         276,929           276,929           15.062         20,988           275,976           15.130         137,765         2,901         147,457         288,123           15.224         3,273           2,256,645           15.228         43,112           22,256,645           15.608         25,000           25,000           15.611          138          1,107           15.638         59,841           12,949           15.809         50,000          59,841           15.809         50,000          50,000           15.904         237,192	15.033	· · · · · · · · · · · · · · · · · · ·			-		
15.039           128,304         128,304           15.040         551,686           551,686           15.042         9,455,338           9,455,338           15.044         223,775           223,775           15.046         187,085           223,775           15.047         276,929           276,929           15.062         20,988           275,976           15.130         137,765         2,901         147,457         288,123           15.224         3,273           2,256,645           15.228         43,112           22,256,645           15.608         25,000          25,000         15,611          25,000           15.631         1,107           1,107           15.638         59,841           12,949           15.809         50,000          25,000           15.904         237,192         20,000          50,000	15.035	298,191			298,191		
15.040       551,686         551,686         15.042       9,455,338         9,455,338         15.044       223,775         223,775         15.046       187,085         187,085         15.047       276,929         276,929         15.062       20,988         20,988         15.108       275,976         275,976         15.130       137,765       2,901       147,457       288,123         15.224       3,273         3,273         15.226       2,256,645         2,256,645         15.228       43,112         25,000         15.611        138        25,000         15.631       1,107         1,107         15.638       59,841         59,841         15.639       121,949         121,949         15.808        25,000        50,000         15.904	15.039			128,304			
15.044       223,775         223,775         15.046       187,085         187,085         15.047       276,929         276,929         15.062       20,988         20,988         15.108       275,976         275,976         15.130       137,765       2,901       147,457       288,123         15.224       3,273         3,273         15.226       2,256,645         2,256,645         15.228       43,112         25,000         15.608       25,000         25,000         15.611       1,107         1,107         15.638       59,841         59,841         15.639       121,949         121,949         15.808        25,000        25,000         15.904       237,192       20,000        257,192         15.922       2,616         2,616         15.929       16	15.040	551,686		´ <b></b>			
15.046       187,085         187,085         15.047       276,929         276,929         15.062       20,988         20,988         15.108       275,976         275,976         15.130       137,765       2,901       147,457       288,123         15.224       3,273         3,273         15.226       2,256,645         2,256,645         15.228       43,112         25,000         15.611        138        138         15.631       1,107         1,107         15.638       59,841         121,949         15.809       121,949         121,949         15.809       50,000         50,000         15.904       237,192       20,000        257,192         15.922       2,616         2,616         15.929       160,772         2,616         15.929       160,772 </td <td>15.042</td> <td>9,455,338</td> <td></td> <td></td> <td>9,455,338</td>	15.042	9,455,338			9,455,338		
15.046       187,085         187,085         15.047       276,929         276,929         15.062       20,988         20,988         15.108       275,976         275,976         15.130       137,765       2,901       147,457       288,123         15.224       3,273         3,273         15.226       2,256,645         2,256,645         15.228       43,112         25,000         15.611        138        138         15.631       1,107         1,107         15.638       59,841         121,949         15.809       121,949         121,949         15.809       50,000         50,000         15.904       237,192       20,000        257,192         15.922       2,616         2,616         15.929       160,772         2,616         15.929       160,772 </td <td>15.044</td> <td>223,775</td> <td></td> <td></td> <td>223,775</td>	15.044	223,775			223,775		
15.062       20,988         20,988         15.108       275,976         275,976         15.130       137,765       2,901       147,457       288,123         15.224       3,273         3,273         15.226       2,256,645         2,256,645         15.228       43,112         25,000         15.608       25,000         25,000         15.611        138        138         15.631       1,107         1,107         15.638       59,841         59,841         15.639       121,949         121,949         15.808        25,000        25,000         15.809       50,000         50,000         15.904       237,192       20,000        257,192         15.929       160,772         2,616         15.929       160,772         3,359         16.320       212,019	15.046	187,085					
15.108       275,976         275,976         15.130       137,765       2,901       147,457       288,123         15.224       3,273         3,273         15.226       2,256,645         2,256,645         15.228       43,112         43,112         15.608       25,000         25,000         15.611        138        138         15.631       1,107         1,107         15.638       59,841         59,841         15.639       121,949         121,949         15.808        25,000        25,000         15.809       50,000         50,000         15.904       237,192       20,000        257,192         15.922       2,616         2,616         15.929       160,772         2,616         16.004        4,600        3,359         16.320       212,019	15.047	276,929			276,929		
15.130       137,765       2,901       147,457       288,123         15.224       3,273         3,273         15.226       2,256,645         2,256,645         15.228       43,112         43,112         15.608       25,000         25,000         15.611        138        138         15.631       1,107         1,107         15.638       59,841         59,841         15.639       121,949         25,000         15.808        25,000        25,000         15.809       50,000         50,000         15.904       237,192       20,000        257,192         15.922       2,616         2,616         15.929       160,772         160,772         16.004        4,600        3,359         16.320       212,019         212,019         16.523	15.062	20,988			20,988		
15.224       3,273         3,273         15.226       2,256,645         2,256,645         15.228       43,112         43,112         15.608       25,000         25,000         15.611        138        1,107         15.638       59,841         59,841         15.639       121,949         25,000         15.808        25,000        25,000         15.904       237,192       20,000        257,192         15.922       2,616         2,616         15.929       160,772         2,616         16.004        4,600        4,600         16.007        3,359        3,359         16.320       212,019         212,019         16.523        675,178        675,178         16.524         574,729         16.540       30,000       320,938       <	15.108	275,976			275,976		
15.226       2,256,645         2,256,645         15.228       43,112         43,112         15.608       25,000         25,000         15.611        138        138         15.631       1,107         1,107         15.638       59,841         59,841         15.639       121,949         121,949         15.808        25,000        25,000         15.809       50,000         50,000         15.904       237,192       20,000        257,192         15.922       2,616         2,616         15.929       160,772         2,616         15.929       160,772         4,600         16.004        4,600        4,600         16.320       212,019         212,019         16.523        675,178        675,178         16.524        -	15.130	137,765	2,901	147,457	288,123		
15.228       43,112         43,112         15.608       25,000         25,000         15.611        138        138         15.631       1,107         1,107         15.638       59,841         59,841         15.639       121,949         121,949         15.808        25,000        25,000         15.809       50,000         50,000         15.904       237,192       20,000        257,192         15.922       2,616         2,616         15.929       160,772         160,772         16.004        4,600        4,600         16.007        3,359        3,359         16.320       212,019         212,019         16.523        675,178        675,178         16.524         29,877       29,877         16.527       574,729	15.224	3,273			3,273		
15.608       25,000         25,000         15.611        138        138         15.631       1,107         1,107         15.638       59,841         59,841         15.639       121,949         121,949         15.808        25,000        25,000         15.809       50,000         50,000         15.904       237,192       20,000        257,192         15.922       2,616         2,616         15.929       160,772         160,772         16.004        4,600        4,600         16.007        3,359        3,359         16.320       212,019         212,019         16.523        675,178        29,877         16.524         29,877       29,877         16.527       574,729         574,729         16.540       30,000       320	15.226	2,256,645			2,256,645		
15.611        138        138         15.631       1,107         1,107         15.638       59,841         59,841         15.639       121,949         121,949         15.808        25,000        25,000         15.809       50,000         50,000         15.904       237,192       20,000        257,192         15.922       2,616         2,616         15.929       160,772         160,772         16.004        4,600        4,600         16.007        3,359        3,359         16.320       212,019         212,019         16.523        675,178        29,877         16.524         29,877       29,877         16.527       574,729         574,729         16.540       30,000       320,938       5,932       356,870	15.228	43,112			43,112		
$\begin{array}{cccccccccccccccccccccccccccccccccccc$	15.608	25,000			25,000		
15.638       59,841        59,841         15.639       121,949         121,949         15.808        25,000        25,000         15.809       50,000         50,000         15.904       237,192       20,000        257,192         15.922       2,616         2,616         15.929       160,772         160,772         16.004        4,600        4,600         16.320       212,019         3,359         16.523        675,178        675,178         16.524         29,877       29,877         16.527       574,729         574,729         16.540       30,000       320,938       5,932       356,870	15.611		138		138		
15.639       121,949         121,949         15.808        25,000        25,000         15.809       50,000         50,000         15.904       237,192       20,000        257,192         15.922       2,616         2,616         15.929       160,772         160,772         16.004        4,600        4,600         16.320       212,019         212,019         16.523        675,178        675,178         16.524         29,877       29,877         16.527       574,729         574,729         16.540       30,000       320,938       5,932       356,870	15.631	1,107			1,107		
15.808        25,000        25,000         15.809       50,000         50,000         15.904       237,192       20,000        257,192         15.922       2,616         2,616         15.929       160,772         160,772         16.004        4,600        4,600         16.007        3,359        3,359         16.320       212,019         212,019         16.523        675,178        675,178         16.524         29,877       29,877         16.527       574,729         574,729         16.540       30,000       320,938       5,932       356,870	15.638	59,841			59,841		
15.809       50,000         50,000         15.904       237,192       20,000        257,192         15.922       2,616         2,616         15.929       160,772         160,772         16.004        4,600        4,600         16.320       212,019         212,019         16.523        675,178        675,178         16.524         29,877       29,877         16.527       574,729         574,729         16.540       30,000       320,938       5,932       356,870	15.639	121,949			121,949		
$\begin{array}{cccccccccccccccccccccccccccccccccccc$	15.808		25,000		25,000		
15.922       2,616         2,616         15.929       160,772         160,772         16.004        4,600        4,600         16.007        3,359        3,359         16.320       212,019         212,019         16.523        675,178        675,178         16.524         29,877       29,877         16.527       574,729         574,729         16.540       30,000       320,938       5,932       356,870	15.809	50,000			50,000		
15.929       160,772         160,772         16.004        4,600        4,600         16.007        3,359        3,359         16.320       212,019         212,019         16.523        675,178        675,178         16.524         29,877       29,877         16.527       574,729         574,729         16.540       30,000       320,938       5,932       356,870			20,000		257,192		
16.004        4,600        4,600         16.007        3,359        3,359         16.320       212,019         212,019         16.523        675,178        675,178         16.524         29,877       29,877         16.527       574,729        574,729         16.540       30,000       320,938       5,932       356,870	15.922				2,616		
16.007      3,359       16.320     212,019       212,019       16.523      675,178      675,178       16.524       29,877     29,877       16.527     574,729      574,729       16.540     30,000     320,938     5,932     356,870	15.929	160,772			160,772		
16.320     212,019       212,019       16.523      675,178      675,178       16.524       29,877     29,877       16.527     574,729       574,729       16.540     30,000     320,938     5,932     356,870	16.004		4,600		4,600		
16.523        675,178        675,178         16.524         29,877       29,877         16.527       574,729         574,729         16.540       30,000       320,938       5,932       356,870	16.007		3,359				
16.524         29,877       29,877         16.527       574,729         574,729         16.540       30,000       320,938       5,932       356,870	16.320	212,019			212,019		
16.527     574,729       574,729       16.540     30,000     320,938     5,932     356,870			675,178				
16.540 30,000 320,938 5,932 356,870				29,877			
16.541 65,177 65,177		30,000	320,938	5,932			
	16.541	65,177			65,177		

## Summary of Expenditures of Federal Awards by CFDA Number For the Year Ended June 30, 2009

	Audited Award Expenditure Amounts				
CED A Normhan	Pass Through			Total	
CFDA Number	Direct Federal	State	Other Agency	Total	
16.543	395,375			395,375	
16.548		60,000	29,005	89,005	
16.560	450,548	309,438		759,986	
16.575		897,371		897,371	
16.579	196,327	551,702	36,000	784,029	
16.580	41,666,993	125,988		41,792,981	
16.582	201,385	4,963		206,348	
16.585	229,270			229,270	
16.587	275,830			275,830	
16.588		132,409		132,409	
16.590	780,494			780,494	
16.592	55,794			55,794	
16.593		41,422		41,422	
16.595		15,650	119,947	135,597	
16.601	8,382			8,382	
16.606	844,758			844,758	
16.607	123,114	6,865		129,979	
16.608	86,640			86,640	
16.609	26,158	84,289	4,960	115,407	
16.710	1,251,370		229	1,251,599	
16.726			43,076	43,076	
16.727	1,410	93,142		94,552	
16.729			30,838	30,838	
16.731	182,601		156,555	339,156	
16.736	144,191			144,191	
16.737	186,344		6,614	192,958	
16.738	1,176,347	181,893	345,488	1,703,728	
16.741	54,759			54,759	
16.742	59,155			59,155	
16.744	8,300	33,763		42,063	
16.753	7,908			7,908	
17.200		169,649		169,649	
17.207		9,724		9,724	
17.225		35,541		35,541	
17.225 ARRA		3,865		3,865	
17.235		1,515,610	372,302	1,887,912	
17.235 ARRA		2,054		2,054	
17.258		6,623,147	579,215	7,202,362	
17.258 ARRA		145,544		145,544	
17.259		8,097,063	843,493	8,940,556	

## Summary of Expenditures of Federal Awards by CFDA Number For the Year Ended June 30, 2009

CFDA Number         Direct Federal         State         Other Agency         Total           17.259 ARRA          1,596,237         6,396         1,602,633           17.260         15,000         11,300,939         872,691         12,188,630           17.260 ARRA          527,341          527,341           17.261         234,057           234,057           17.265         523,940           523,940           17.267          132,195          132,195           17.268          601,684          601,684           17.274         153,071         156,000          309,071           17.503          5,960          5,960           17.720         55,845          48,770         104,615           17.802         708,804           708,804           20.106         385,899         38,017,009          38,402,908           20.205         5,241,913         109,517,387          114,759,300           20.215         1,883,756 <th></th> <th></th> <th></th>					
17.259 ARRA        1,596,237       6,396       1,602,633         17.260       15,000       11,300,939       872,691       12,188,630         17.260 ARRA        527,341        527,341         17.261       234,057         234,057         17.265       523,940         523,940         17.267        132,195        523,940         17.268        601,684        601,684         17.274       153,071       156,000        309,071         17.503        5,960        5,960         17.720       55,845        48,770       104,615         17.802       708,804         708,804         20.106       385,899       38,017,009        38,402,908         20.205       5,241,913       109,517,387        114,759,300         20.215       1,883,756         1,883,756         20.219        1,172,411        1,172,411         20.500       39,378,160       10,324,049       486	CFDA Number	Direct Federal	State	Other Agency	Total
17.260       15,000       11,300,939       872,691       12,188,630         17.260 ARRA        527,341        527,341         17.261       234,057         234,057         17.265       523,940         523,940         17.267        132,195        523,940         17.268        601,684        601,684         17.274       153,071       156,000        309,071         17.503        5,960        5,960         17.720       55,845        48,770       104,615         17.802       708,804         708,804         20.106       385,899       38,017,009        38,402,908         20.205       5,241,913       109,517,387        114,759,300         20.215       1,883,756         1,883,756         20.219        1,172,411        1,172,411         20.500       39,378,160       10,324,049       486,159       50,188,368         20.505         318,655 <td></td> <td></td> <td></td> <td></td> <td></td>					
17.260 ARRA        527,341        527,341         17.261       234,057         234,057         17.265       523,940         523,940         17.267        132,195        132,195         17.268        601,684        601,684         17.274       153,071       156,000        309,071         17.503        5,960        5,960         17.720       55,845        48,770       104,615         17.802       708,804         708,804         20.106       385,899       38,017,009        38,402,908         20.200        177,202        177,202         20.205       5,241,913       109,517,387        114,759,300         20.215       1,883,756         1,883,756         20.219        1,172,411        1,172,411         20.500       39,378,160       10,324,049       486,159       50,188,368         20.505         318,655       3				•	
$\begin{array}{cccccccccccccccccccccccccccccccccccc$		15,000		872,691	
17.265       523,940         523,940         17.267        132,195        132,195         17.268        601,684        601,684         17.274       153,071       156,000        309,071         17.503        5,960        5,960         17.720       55,845        48,770       104,615         17.802       708,804         708,804         20.106       385,899       38,017,009        38,402,908         20.200        177,202        177,202         20.205       5,241,913       109,517,387        114,759,300         20.215       1,883,756         1,883,756         20.219        1,172,411        1,172,411         20.500       39,378,160       10,324,049       486,159       50,188,368         20.505         318,655       318,655         20.507       78,214,619       20,935,247       5,973,211       105,123,077         20.509        7,723,770       193			527,341		
17.267        132,195        132,195         17.268        601,684        601,684         17.274       153,071       156,000        309,071         17.503        5,960        5,960         17.720       55,845        48,770       104,615         17.802       708,804         708,804         20.106       385,899       38,017,009        38,402,908         20.200        177,202        177,202         20.205       5,241,913       109,517,387        114,759,300         20.215       1,883,756         1,883,756         20.219        1,172,411        1,172,411         20.500       39,378,160       10,324,049       486,159       50,188,368         20.505         318,655       318,655         20.507       78,214,619       20,935,247       5,973,211       105,123,077         20.509        7,723,770       193,747       7,917,517		The state of the s			
17.268        601,684        601,684         17.274       153,071       156,000        309,071         17.503        5,960        5,960         17.720       55,845        48,770       104,615         17.802       708,804         708,804         20.106       385,899       38,017,009        38,402,908         20.200        177,202        177,202         20.205       5,241,913       109,517,387        114,759,300         20.215       1,883,756         1,883,756         20.219        1,172,411        1,172,411         20.500       39,378,160       10,324,049       486,159       50,188,368         20.505         318,655       318,655         20.507       78,214,619       20,935,247       5,973,211       105,123,077         20.509        7,723,770       193,747       7,917,517		523,940			
17.274       153,071       156,000        309,071         17.503        5,960        5,960         17.720       55,845        48,770       104,615         17.802       708,804         708,804         20.106       385,899       38,017,009        38,402,908         20.200        177,202        177,202         20.205       5,241,913       109,517,387        114,759,300         20.215       1,883,756         1,883,756         20.219        1,172,411        1,172,411         20.500       39,378,160       10,324,049       486,159       50,188,368         20.505         318,655       318,655         20.507       78,214,619       20,935,247       5,973,211       105,123,077         20.509        7,723,770       193,747       7,917,517			*		
17.503        5,960        5,960         17.720       55,845        48,770       104,615         17.802       708,804         708,804         20.106       385,899       38,017,009        38,402,908         20.200        177,202        177,202         20.205       5,241,913       109,517,387        114,759,300         20.215       1,883,756         1,883,756         20.219        1,172,411        1,172,411         20.500       39,378,160       10,324,049       486,159       50,188,368         20.505         318,655       318,655         20.507       78,214,619       20,935,247       5,973,211       105,123,077         20.509        7,723,770       193,747       7,917,517	17.268		*		,
17.720       55,845        48,770       104,615         17.802       708,804         708,804         20.106       385,899       38,017,009        38,402,908         20.200        177,202        177,202         20.205       5,241,913       109,517,387        114,759,300         20.215       1,883,756         1,883,756         20.219        1,172,411        1,172,411         20.500       39,378,160       10,324,049       486,159       50,188,368         20.505         318,655       318,655         20.507       78,214,619       20,935,247       5,973,211       105,123,077         20.509        7,723,770       193,747       7,917,517	17.274	153,071	,		309,071
17.802       708,804         708,804         20.106       385,899       38,017,009        38,402,908         20.200        177,202        177,202         20.205       5,241,913       109,517,387        114,759,300         20.215       1,883,756         1,883,756         20.219        1,172,411        1,172,411         20.500       39,378,160       10,324,049       486,159       50,188,368         20.505         318,655       318,655         20.507       78,214,619       20,935,247       5,973,211       105,123,077         20.509        7,723,770       193,747       7,917,517	17.503		5,960		5,960
20.106       385,899       38,017,009        38,402,908         20.200        177,202        177,202         20.205       5,241,913       109,517,387        114,759,300         20.215       1,883,756         1,883,756         20.219        1,172,411        1,172,411         20.500       39,378,160       10,324,049       486,159       50,188,368         20.505         318,655       318,655         20.507       78,214,619       20,935,247       5,973,211       105,123,077         20.509        7,723,770       193,747       7,917,517	17.720	55,845		48,770	104,615
20.200        177,202        177,202         20.205       5,241,913       109,517,387        114,759,300         20.215       1,883,756         1,883,756         20.219        1,172,411        1,172,411         20.500       39,378,160       10,324,049       486,159       50,188,368         20.505         318,655       318,655         20.507       78,214,619       20,935,247       5,973,211       105,123,077         20.509        7,723,770       193,747       7,917,517	17.802	708,804			708,804
20.205       5,241,913       109,517,387        114,759,300         20.215       1,883,756         1,883,756         20.219        1,172,411        1,172,411         20.500       39,378,160       10,324,049       486,159       50,188,368         20.505         318,655       318,655         20.507       78,214,619       20,935,247       5,973,211       105,123,077         20.509        7,723,770       193,747       7,917,517	20.106	385,899	38,017,009		38,402,908
20.215     1,883,756       1,883,756       20.219      1,172,411      1,172,411       20.500     39,378,160     10,324,049     486,159     50,188,368       20.505       318,655     318,655       20.507     78,214,619     20,935,247     5,973,211     105,123,077       20.509      7,723,770     193,747     7,917,517	20.200		177,202		
20.219        1,172,411        1,172,411         20.500       39,378,160       10,324,049       486,159       50,188,368         20.505         318,655       318,655         20.507       78,214,619       20,935,247       5,973,211       105,123,077         20.509        7,723,770       193,747       7,917,517	20.205	5,241,913	109,517,387		114,759,300
20.500       39,378,160       10,324,049       486,159       50,188,368         20.505         318,655       318,655         20.507       78,214,619       20,935,247       5,973,211       105,123,077         20.509        7,723,770       193,747       7,917,517	20.215	1,883,756			1,883,756
20.505         318,655       318,655         20.507       78,214,619       20,935,247       5,973,211       105,123,077         20.509        7,723,770       193,747       7,917,517	20.219		1,172,411		1,172,411
20.505         318,655       318,655         20.507       78,214,619       20,935,247       5,973,211       105,123,077         20.509        7,723,770       193,747       7,917,517	20.500	39,378,160	10,324,049	486,159	50,188,368
20.509 7,723,770 193,747 7,917,517	20.505			318,655	318,655
20.509 7,723,770 193,747 7,917,517	20.507	78,214,619	20,935,247	5,973,211	105,123,077
	20.509		7,723,770		7,917,517
20.514 373,586 373,586	20.514	373,586			373,586
20.516 1,367,633 427,630 100,559 1,895,822	20.516		427,630	100,559	
20.521 301,229 301,229	20.521		301,229	´ <b></b>	
20.522 65,554 65,554	20.522				65,554
20.600 42,272 1,360,005 469,928 1,872,205	20.600	42,272		469,928	
20.601 81,423 204,265 22,235 307,923	20.601	81,423	204,265	22,235	
20.608 54,395 791,643 5,594 851,632	20.608				
20.703 53,586 53,586		, 			
21.000 61,858 179,595 2,225,889 2,467,342	21.000	61,858		2,225,889	
30.009 78,000 78,000	30.009	· · · · · · · · · · · · · · · · · · ·	, 	, , ,	
45.024 9,956 9,956					
45.025 5,100 5,100					
45.310 66,697 66,697		, 	66,697		
45.313 54,474 54,474			, 	54,474	
47.050 2,388 2,388		2.388			
47.076 89,051 6,020 95,071				6.020	
66.001 78,373 78,373					
66.032 465 51,429 15,522 67,416		· ·	51.429	15.522	
66.034 261,927 9,383 271,310					
66.202 102,263 102,263					

## Statewide Single Audit Summary of Expenditures of Federal Awards by CFDA Number For the Year Ended June 30, 2009

	Audited Award Expenditure Amounts Pass Through				
CTD / N					
CFDA Number	<b>Direct Federal</b>	State	Other Agency	Total	
66.419	138,045			138,045	
66.424	623,401			623,401	
66.458	1,969,661	106,401,221		108,370,882	
66.460	, , , , , , , , , , , , , , , , , , ,	953,250	120,218	1,073,468	
66.463	2,976			2,976	
66.468		42,404,614		42,404,614	
66.469		28,055		28,055	
66.472		5,000		5,000	
66.473	91,356			91,356	
66.605	1,763,972			1,763,972	
66.716	17,170			17,170	
66.808	1,463			1,463	
66.817	40,023			40,023	
66.818	283,285			283,285	
66.926			18,333	18,333	
66.951	44,446		124,002	168,448	
81.042		8,297,420		8,297,420	
81.042 ARRA		399,896		399,896	
81.052	11,985			11,985	
81.087	16,013			16,013	
84.002		4,816,536	132,670	4,949,206	
84.010	390,205	103,515,592	3,882	103,909,679	
84.011		755,730	44,956	800,686	
84.013		1,275,273	45,923	1,321,196	
84.027	575,677	165,657,370	6,152,298	172,385,345	
84.031	307,362			307,362	
84.032		24,265		24,265	
84.037		6,903		6,903	
84.038			96,272	96,272	
84.040	145,162			145,162	
84.041	17,241,834	221,413		17,463,247	
84.048		5,587,803	2,201,328	7,789,131	
84.060	2,797,884	148,345	8,325	2,954,554	
84.078			24,974	24,974	
84.083	91,104			91,104	
84.101	216,762			216,762	
84.120	40,000			40,000	
84.126		23,258		23,258	
84.133			15,109	15,109	
84.158		5,475		5,475	

## Summary of Expenditures of Federal Awards by CFDA Number For the Year Ended June 30, 2009

	Pass Through				
<b>CFDA Number</b>	Direct Federal	State	Other Agency	Total	
			<u> </u>		
84.164		53,492		53,492	
84.165	4,079,713		3,325,314	7,405,027	
84.173	217,015	6,068,101	229,984	6,515,100	
84.181	103,388	5,926,089	560,993	6,590,470	
84.184	5,316,042	347,654	878,101	6,541,797	
84.186	25,200	3,388,950	12,659	3,426,809	
84.196		522,117		522,117	
84.206	35,139			35,139	
84.213	132,639	471,378		604,017	
84.215	5,230,163	1,111,295	51,734	6,393,192	
84.234			3,516	3,516	
84.235	231,008			231,008	
84.243	223,551	10,654	34,102	268,307	
84.250	548,565			548,565	
84.258	177,264			177,264	
84.273		720		720	
84.276		44,319		44,319	
84.281		648,519		648,519	
84.282	500,000	2,591,435		3,091,435	
84.287	·	6,040,745	110,697	6,151,442	
84.293	709,984	349,611	, 	1,059,595	
84.298		761,848		761,848	
84.299	436,769			436,769	
84.310	616,205		18,712	634,917	
84.318	6,200	2,709,990	16,002	2,732,192	
84.323	, 	292,929	, 	292,929	
84.324		59,003	68,680	127,683	
84.326	290,944	182,733	68,000	541,677	
84.327	, 	, 	50,000	50,000	
84.328	1,315,872			1,315,872	
84.334		445,516	301,336	746,852	
84.336	70,619			70,619	
84.349			13,682	13,682	
84.351	473,829			473,829	
84.354		783,093		783,093	
84.357		4,111,754	1,363	4,113,117	
84.358	57,778	126,705		184,483	
84.359	2,810,865			2,810,865	
84.360	_,010,000	191,044		191,044	
84.361		648,426	58,658	707,084	
2 2 0 1		= .0, .= 0	20,020	,	

## Summary of Expenditures of Federal Awards by CFDA Number For the Year Ended June 30, 2009

	Audited Award Expenditure Amounts				
CFDA Number	Direct Federal Pass Through State Other Agency			Total	
CIDA Number	Direct rederat	State	Other Agency	1 Otal	
84.364	764,707			764,707	
84.365		6,763,422	21,795	6,785,217	
84.366		288,680		288,680	
84.367		29,923,048	13,591	29,936,639	
84.377	92,790	222,192		314,982	
84.404	188,426			188,426	
84.404 ARRA		190,498		190,498	
90.401		477,912		477,912	
93.000	2,388,206		48,256	2,430,482	
93.003			20,000	20,000	
93.008	5,000		19,013	24,013	
93.009			21,105	21,105	
93.043	2,101	133,699	141,944	277,744	
93.044	34,853	3,044,751	727,438	3,807,042	
93.045		3,690,322	2,068,633	5,758,955	
93.047	212,306		71,326	283,632	
93.048	129,691	47,191		176,882	
93.051		21,161	43,279	64,440	
93.052	79,443	868,185	343,878	1,291,506	
93.053	14,531	1,342,033	481,673	1,838,237	
93.054	13,648			13,648	
93.065			218,720	218,720	
93.068			91,668	91,668	
93.069		20,504	90,744	111,248	
93.086	251,451			251,451	
93.087	201,343			201,343	
93.104	1,347,628		49,000	1,396,628	
93.110	323,351	50,910		374,261	
93.111		81,166	86,834	168,000	
93.116		166,435		166,435	
93.121			188,081	188,081	
93.135	618,760		184,407	803,167	
93.150		626,615		626,615	
93.185		106,984		106,984	
93.210	17,997,459			17,997,459	
93.212	·		37,654	37,654	
93.213	114,669			114,669	
93.217	3,230,961	6,745	103,671	3,341,377	
93.224	1,775,153	·		1,775,153	
93.226			10,708	10,708	

## Summary of Expenditures of Federal Awards by CFDA Number For the Year Ended June 30, 2009

	Pass Through					
CFDA Number	Direct Federal	State	Other Agency	Total		
OI DIII (unioti	<u> </u>	State	<u> </u>	10001		
93.233	3,328,119			3,328,119		
93.237	1,771,652			1,771,652		
93.241		14,575		14,575		
93.242	152,944			152,944		
93.243	421,189	740		421,929		
93.251		135,277		135,277		
93.253	447,681			447,681		
93.260		24,227	21,300	45,527		
93.268		520,168	16,288	536,456		
93.271			101,694	101,694		
93.276	282,522	151,034	40,437	473,993		
93.278	34,406			34,406		
93.279	764,820		543,148	1,307,968		
93.282		597,280		597,280		
93.283	240,647	9,648,930	1,218,436	11,108,013		
93.284	97,838			97,838		
93.286	146,852			146,852		
93.301		16,996	8,498	25,494		
93.361			226	226		
93.389			2,998	2,998		
93.395			60,913	60,913		
93.399			32,026	32,026		
93.441	3,754,128		,	3,754,128		
93.442	317,715			317,715		
93.550	104,652			104,652		
93.556	77,849	4,778,004	195,371	5,051,224		
93.558	5,531,783	95,041,311	13,189,978	113,763,072		
93.560	, , , , , , , , , , , , , , , , , , ,	486	, , , ,	486		
93.563	461,089	84,174,529	701,388	85,337,006		
93.566	·	2,532,549	779	2,533,328		
93.568		56,545,451		56,545,451		
93.569	11,139	6,002,995		6,014,134		
93.575	364,771	65,979,123	5,468,475	71,812,369		
93.576	813,980	1,022,113	64,367	1,900,460		
93.577	´ <b></b>	· · ·	8,358	8,358		
93.584		264,081		264,081		
93.590		668,212	27,963	696,175		
93.596	384,947	15,244,721	6,205,659	21,835,327		
93.599		42,549		42,549		
93.600	81,838,501		92,970	81,931,471		

# Statewide Single Audit Summary of Expenditures of Federal Awards by CFDA Number For the Year Ended June 30, 2009

**Audited Award Expenditure Amounts** 

	Audited Award Expenditure Amounts					
	_	Pass T	hrough			
CFDA Number	Direct Federal	State	Other Agency	Total		
93.602	414,581		46,750	461,331		
93.612	507,132			507,132		
93.617		5,572		5,572		
93.633			213,153	213,153		
93.643		128,826		128,826		
93.645	28,481	1,030,547	16,809	1,075,837		
93.647	184,882	58,110	4,636	247,628		
93.652		233,362		233,362		
93.655	66,955			66,955		
93.658	´ <b></b>	32,477,835	149,307	32,627,142		
93.659		18,861	´	18,861		
93.667		31,372,477	246,352	31,618,829		
93.669		6,201		6,201		
93.670	158,308	76,066		234,374		
93.671	41,733			41,733		
93.674	27,007	926,822	2,269	956,098		
93.767		116,436	1,155	117,591		
93.768		207,715		207,715		
93.776		4,437		4,437		
93.778		102,404,364	1,212,551	103,616,915		
93.779	25,463	375,296	137,217	537,976		
93.837	240,792		364,514	605,306		
93.839			24,629	24,629		
93.846	228,215			228,215		
93.847	3,162,971		110,839	3,273,810		
93.848	320,176			320,176		
93.849	59,517		113,805	173,322		
93.855	19,223		269,536	288,759		
93.856			66,674	66,674		
93.865			117,259	117,259		
93.866	137,338			137,338		
93.867	96,867			96,867		
93.889	2,474,436	1,265,275	246,263	3,985,974		
93.912	118,463			118,463		
93.914	4,691,801		874,408	5,566,209		
93.917		1,421,998		1,421,998		
93.918	587,004			587,004		
93.919		44,154		44,154		
93.926	876,944		100,367	977,311		
93.928			4,694	4,694		

# Summary of Expenditures of Federal Awards by CFDA Number For the Year Ended June 30, 2009

**Audited Award Expenditure Amounts** 

		Pass Through				
CFDA Number	Direct Federal	State	nrough Other Agency	Total		
CI DA Number	Direct Federal	State	Other Agency	<u> </u>		
93.940		512,905		512,905		
93.943			160,117	160,117		
93.945		36,419	·	36,419		
93.958	110,348	3,330,827	7,194	3,448,369		
93.959		5,454,007	38,971	5,492,978		
93.969	10,196			10,196		
93.974	218,243			218,243		
93.977		296,283		296,283		
93.982		371,363		371,363		
93.988	12,000			12,000		
93.991		44,680	200	44,880		
93.994		5,716,484	637,065	6,353,549		
93.995	358,042			358,042		
94.002	915,365	66,786		982,151		
94.004		99,696		99,696		
94.006	652,251	14,000	762,616	1,428,867		
94.011	281,358			281,358		
94.013	488,491			488,491		
97.004		73,440		73,440		
97.006		28,968		28,968		
97.008	197,329			197,329		
97.012		1,154,534		1,154,534		
97.017		87,513		87,513		
97.024	347,409	1,833	130,742	479,984		
97.036	338,512	6,361,479		6,699,991		
97.039		599,214		599,214		
97.042	43,108	1,427,972	173,243	1,644,323		
97.044	2,567,428			2,567,428		
97.045	18,492	36,766		55,258		
97.047			12,250	12,250		
97.056	300,845	69,068		369,913		
97.060	195,821			195,821		
97.067	52,239	11,043,506	222,275	11,318,020		
97.075		267,649		267,649		
97.078		203,302		203,302		
97.083	60,000	174,084		234,084		
97.090	86,126			86,126		
97.109	33,494			33,494		
97.114 ARRA	220			220		
	<u>587,827,446</u>	1,568,798,934	86,558,200	2,243,178,600		

#### **EXHIBIT 3**

#### EXPENDITURES OF FEDERAL AWARDS BY SUBRECIPIENT ENTITY

The following exhibit is a summary of expenditures of federal awards by subrecipient entities by type—cities, counties, nonprofit agencies, other governmental agencies, regional development commissions, schools and related agencies, and tribal governments. The federal award expenditures for each entity are summarized by the administering agency type—direct federal or passed through the state or another agency. The exhibit defines if the entity's audit report is in accordance with the reporting elements required by generally accepted governmental auditing standards and OMB Circular A-133. Also presented are entities which were to file an audit but did not.

This page left blank intentionally.

#### Exhibit 3

#### State of Minnesota Office of the State Auditor Statewide Single Audit

		Pass Through			Audit	
Entity Type Name of Entity	Direct Federal	State	Other Agency	Total	Report Acceptable	
CITIES						
CITY OF ALBANY		824,778		824,778	Yes	
CITY OF ALBERT LEA		1,813,273		1,813,273	Yes	
CITY OF ANNANDALE		7,970,168		7,970,168	Yes	
CITY OF AURORA	286,286	1,140,525	108,451	1,535,262	Yes	
CITY OF AUSTIN		1,180,194		1,180,194	Yes	
CITY OF BARRETT		882,802		882,802	Yes	
CITY OF BEAVER BAY		668,263		668,263	Yes	
CITY OF BEMIDJI	1,168,370	2,387,814		3,556,184	Yes	
CITY OF BIG LAKE	Report not filed with	thin single audit d	eadline.			
CITY OF BLOOMINGTON	4,853,985	4,001,926	89,010	8,944,921	Yes	
CITY OF BLUE EARTH	415,262	302,416		717,678	Yes	
CITY OF BRAINERD	1,965,098	3,783,228		5,748,326	Yes	
CITY OF BROOTEN	44,508	1,739,417		1,783,925	Yes	
CITY OF BUFFALO		1,565,837		1,565,837	Yes	
CITY OF BURNSVILLE	89,541	724,079	160,564	974,184	Yes	
CITY OF CAMBRIDGE	420,045	301,429		721,474	Yes	
CITY OF CLEARWATER	800	2,988,883		2,989,683	Yes	
CITY OF COLD SPRING		530,413		530,413	Yes	
CITY OF DALTON	83,388	745,888		829,276	Yes	
CITY OF DASSEL		3,436,000		3,436,000	Yes	
CITY OF DULUTH	5,010,536	3,409,484	570,097	8,990,117	Yes	
CITY OF EAST GRAND FORKS	1,450,529	2,171,871		3,622,400	Yes	
CITY OF EDEN PRAIRIE	1,042,339	63,927		1,106,266	Yes	
CITY OF ELIZABETH		671,730		671,730	Yes	
CITY OF ELK RIVER	22,603	532,985		555,588	Yes	
CITY OF EVELETH	122,716	1,983,283	266,000	2,371,999	Yes	
CITY OF FARIBAULT	434,057	142,197		576,254	Yes	
CITY OF FORADA	441,928	84,810		526,738	Yes	
CITY OF GLENWOOD	25,703	1,262,394		1,288,097	Yes	
CITY OF GOODVIEW		2,278,919		2,278,919	Yes	
CITY OF GROVE CITY	60,000	936,857		996,857	Yes	
CITY OF HANCOCK	1,745,511	294,638		2,040,149	Yes	
CITY OF HARRIS	115,039	576,154		691,193	Yes	
CITY OF HAWLEY	95,643	911,064		1,006,707	Yes	
CITY OF HENDERSON		1,654,859		1,654,859	Yes	

#### State of Minnesota Office of the State Auditor Statewide Single Audit

		Pass Through			Audit	
Entity Type Name of Entity	Direct Federal	State	Other Agency	Total	Report Acceptable	
CITIES (continued) CITY OF HUTCHINSON	281,882	7,287,385		7.5(0.2(7	Yes	
CITY OF INTERNATIONAL FALLS	65,511	857,016		7,569,267	Yes	
CITY OF ISANTI	03,311	2,510,351		922,527	Yes	
CITY OF LE SUEUR		8,047,260		2,510,351 8,047,260	Yes	
CITY OF LUVERNE		855,710		855,710	Yes	
CITY OF MAHNOMEN		1,157,191		,	Yes	
CITY OF MANKATO	2,820,949	10,983,776		1,157,191	Yes	
CITY OF MINNEAPOLIS	23,809,482	13,872,593	6,817,359	13,804,725 44,499,434	Yes	
CITY OF MONTEVIDEO	56,715	1,047,572	5,186	1,109,473	Yes	
CITY OF MOORHEAD	762,987	11,717,592	3,445	1,109,473	Yes	
CITY OF NEW PRAGUE		6,222,649		6,222,649	Yes	
CITY OF NEW ULM	576,858	1,816,066		2,392,924	Yes	
CITY OF NEW YORK MILLS		511,065		511,065	Yes	
CITY OF ORTONVILLE	56,634	503,418		560,052	Yes	
CITY OF OWATONNA	469,525	2,433,841		2,903,366	Yes	
CITY OF PAYNESVILLE	61,614	585,945		647,559	Yes	
CITY OF PELICAN RAPIDS	, 	1,678,567		1,678,567	Yes	
CITY OF PLYMOUTH	3,830,401	213,121	11,327	4,054,849	Yes	
CITY OF RICHFIELD	1,424,962	8,593,934	67,862	10,086,758	Yes	
CITY OF ROCHESTER	3,276,480	2,552,779		5,829,259	Yes	
CITY OF ST CLOUD	653,974	4,198,624	7,001	4,859,599	Yes	
CITY OF ST FRANCIS	· 	6,929,261		6,929,261	Yes	
CITY OF ST HILAIRE		788,147		788,147	Yes	
CITY OF ST PAUL	50,702,416	4,268,362	398,538	55,369,316	Yes	
CITY OF STURGEON LAKE	714,953	865,652		1,580,605	Yes	
CITY OF TAYLORS FALLS		509,229		509,229	Yes	
CITY OF THIEF RIVER FALLS	20,615	978,541		999,156	Yes	
CITY OF TWIN VALLEY	364,762	142,494		507,256	Yes	
CITY OF WADENA		815,440		815,440	Yes	
CITY OF WHEATON	966,560	155,813		1,122,373	Yes	
CITY OF WILLMAR	889,510	10,539,265		11,428,775	Yes	
CITY OF WINONA	190,973	485,259	22,288	698,520	Yes	
TOTAL	111,891,650	168,086,423	8,527,128	288,505,201		
COUNTIES				-,,		
AITKIN COUNTY		3,295,043	13,293	3,308,336	Yes	
ANOKA COUNTY	1,573,969	34,930,733	955,155	37,459,857	Yes	

#### State of Minnesota Office of the State Auditor Statewide Single Audit

		ŕ			Audit Report
Entity Type  Name of Entity	D:4	Pass Th	Pass Through		
	Direct Federal	State	Other Agency	Total	Acceptable
COUNTIES (continued)					
BECKER COUNTY	442,094	5,658,328		6,100,422	Yes
BELTRAMI COUNTY	56,158	6,483,263	444,164	6,983,585	Yes
BENTON COUNTY	11,968	4,858,776	5,669	4,876,413	Yes
BIG STONE COUNTY	45,881	721,484	2,526	769,891	Yes
BLUE EARTH COUNTY	287,102	6,711,913		6,999,015	Yes
BROWN COUNTY		2,720,097	12,272	2,732,369	Yes
CARLTON COUNTY		3,903,947	362,173	4,266,120	Yes
CARVER COUNTY	1,725	4,440,301	188,963	4,630,989	Yes
CASS COUNTY	408,828	5,960,872		6,369,700	Yes
CHIPPEWA COUNTY		1,267,383		1,267,383	Yes
CHISAGO COUNTY	83,360	5,978,324	193,747	6,255,431	Yes
CLAY COUNTY	72,391	6,407,508	48,148	6,528,047	Yes
CLEARWATER COUNTY	9,189	1,370,476	331,745	1,711,410	Yes
COOK COUNTY	233,869	2,020,304	53,127	2,307,300	Yes
COTTONWOOD COUNTY		1,435,361		1,435,361	Yes
CROW WING COUNTY	124,737	7,241,945		7,366,682	Yes
DAKOTA COUNTY	3,485,250	41,287,729	486,159	45,259,138	Yes
DODGE COUNTY		1,417,594	22,113	1,439,707	Yes
DOUGLAS COUNTY	455	2,889,262	82,004	2,971,721	Yes
FARIBAULT COUNTY	44,301	642,345		686,646	Yes
FILLMORE COUNTY	2,069	2,436,376		2,438,445	Yes
FREEBORN COUNTY		3,294,055	46,206	3,340,261	Yes
GOODHUE COUNTY	23,167	3,126,084	7,487	3,156,738	Yes
GRANT COUNTY	51,919	738,885	14,000	804,804	Yes
HENNEPIN COUNTY	24,077,716	158,793,644	318,208	183,189,568	Yes
HOUSTON COUNTY		4,285,409		4,285,409	Yes
HUBBARD COUNTY		2,255,092		2,255,092	Yes
ISANTI COUNTY		4,268,804	20,000	4,288,804	Yes
ITASCA COUNTY	1,152,417	5,015,101	375,683	6,543,201	Yes
JACKSON COUNTY	600	1,467,781		1,468,381	Yes
KANABEC COUNTY	<del></del>	2,768,622	213,155	2,981,777	Yes
KANDIYOHI COUNTY	7,908	6,668,647		6,676,555	Yes
KITTSON COUNTY	23,073	551,993	2,611	577,677	Yes
KOOCHICHING COUNTY	32,751	1,695,841	2,011	1,728,592	Yes
LAC QUI PARLE COUNTY		1,113,376	2,928	1,116,304	Yes
LAKE COUNTY	259,749	2,695,327	84,859		Yes
Like Cookii	237,149	2,073,321	04,033	3,039,935	1 03

#### State of Minnesota Office of the State Auditor Statewide Single Audit

		Pass Through			Audit	
Entity Type Name of Entity	Direct Federal	State	Other Agency	Total	Report Acceptable	
COUNTIES (continued)		(25.110				
LAKE OF THE WOODS COUNTY	4.000	625,119		625,119	Yes	
LE SUEUR COUNTY	4,800	1,598,383		1,603,183	Yes	
LINCOLN COUNTY		1,109,361		1,109,361	Yes	
LYON COUNTY		1,135,837		1,135,837	Yes	
MAHNOMEN COUNTY		1,278,897		1,278,897	Yes	
MARSHALL COUNTY		1,201,003	37,108	1,238,111	Yes	
MC LEOD COUNTY	15,235	3,778,612	302,386	4,096,233	Yes	
MEEKER COUNTY	1,874	1,996,269	232,554	2,230,697	Yes	
MILLE LACS COUNTY		2,521,305		2,521,305	Yes	
MORRISON COUNTY	1,252	4,160,388		4,161,640	Yes	
MOWER COUNTY	130,738	4,580,486	10,655	4,721,879	Yes	
MURRAY COUNTY		1,398,351		1,398,351	Yes	
NICOLLET COUNTY		2,510,614		2,510,614	Yes	
NOBLES COUNTY		1,808,686		1,808,686	Yes	
NORMAN COUNTY		1,959,048		1,959,048	Yes	
OLMSTED COUNTY	256,357	15,646,794	756,422	16,659,573	Yes	
OTTER TAIL COUNTY		6,119,788	72,500	6,192,288	Yes	
PENNINGTON COUNTY		1,805,455	6,695	1,812,150	Yes	
PINE COUNTY	4,704	2,510,440	186,885	2,702,029	Yes	
PIPESTONE COUNTY		894,932		894,932	Yes	
POLK COUNTY	1,454,518	7,386,923	27,155	8,868,596	Yes	
POPE COUNTY		1,519,381	16,450	1,535,831	Yes	
RAMSEY COUNTY	3,090,427	83,172,726	2,001,138	88,264,291	Yes	
REDWOOD COUNTY		1,373,364		1,373,364	Yes	
RENVILLE COUNTY		2,491,534	213,783	2,705,317	Yes	
RICE COUNTY	1,823,815	3,355,848		5,179,663	Yes	
ROCK COUNTY		1,341,820		1,341,820	Yes	
ROSEAU COUNTY		2,452,705	3,419	2,456,124	Yes	
SCOTT COUNTY	203,086	5,653,588	512,179	6,368,853	Yes	
SHERBURNE COUNTY	20,921	4,933,138	7,635	4,961,694	Yes	
SIBLEY COUNTY		1,062,064	80,248	1,142,312	Yes	
ST LOUIS COUNTY	5,022,459	23,934,419	1,531,199	30,488,077	Yes	
STEARNS COUNTY	46,014	12,622,907	4,774	12,673,695	Yes	
STEELE COUNTY	, 	3,210,577		3,210,577	Yes	
STEVENS COUNTY	79,144	555,140	25,526	659,810	Yes	
SWIFT COUNTY		1,809,750		1,809,750	Yes	
		, ,- = =		1,009,730		

### State of Minnesota Office of the State Auditor Statewide Single Audit

		Pass Through			Audit	
Entity Type	Direct Federal	State	Other	Total	Report Acceptable	
Name of Entity COUNTIES (continued)			Agency			
TODD COUNTY	5,290	1,502,575	1,757,007	3,264,872	Yes	
TRAVERSE COUNTY		1,174,076	27,629	1,201,705	Yes	
WABASHA COUNTY	1,050	1,547,557	39,950	1,588,557	Yes	
WADENA COUNTY	2,713	2,889,579	193,956	3,086,248	Yes	
WASECA COUNTY		1,825,742		1,825,742	Yes	
WASHINGTON COUNTY	1,020,548	22,425,787		23,446,335	Yes	
WATONWAN COUNTY		1,621,758	12,698	1,634,456	Yes	
WILKIN COUNTY	75,379	634,662	95,764	805,805	Yes	
WINONA COUNTY		4,661,841	49,000	4,710,841	Yes	
WRIGHT COUNTY	Report not filed wi	thin single audit de	eadline.			
YELLOW MEDICINE COUNTY		846,883	4,123	851,006	Yes	
TOTAL	45,772,970	607,464,137	12,495,233	665,732,340		
NONPROFIT AGENCIES		·				
ADULTS & CHILDRENS ALLIANCE INC		2,900,154		2,900,154	Yes	
AFRICAN COMMUNITY SERVICES		675,792	21,843	697,635	Yes	
ALLINA HEALTH SYSTEM	42,976	21,571	814,343	872,910	Yes	
AMHERST H. WILDER FOUNDATION	2,841,365	893,286	345,665	4,080,316	Yes	
ANOKA COUNTY COMM ACTION PROG INC	4,114,089	3,597,420	6,718,005	14,429,514	Yes	
ARROWHEAD ECON OPPORTUNITY AGCY	3,218,326	6,221,498	2,566,452	12,006,276	Yes	
BI-COUNTY COMM ACTION COUNCIL	3,151,688	1,244,908		4,396,596	Yes	
CAP OF SUBURBAN HENNEPIN	34,467	6,192,705	253,322	6,480,494	Yes	
CAP RAMSEY & WASHINGTON COUNTIES	7,754,636	15,831,745	2,079	23,588,460	Yes	
CENTRACARE HLTH SYS/ST CLOUD HOSPITAL	Report not received	d in time for this p	ublication.			
CENTRAL MN COUNCIL ON AGING	165,350	2,401,221		2,566,571	Yes	
CENTRAL MN JOBS AND TRAINING	Report not received	d in time for this p	ublication.			
CHANNEL ONE INC		1,382,149	6,500	1,388,649	Yes	
CHILD CARE AND NUTRITION INC		4,587,199		4,587,199	Yes	
CHILD CARE CHOICES INC		6,029,850		6,029,850	Yes	
CHILD CARE RESOURCE & REFERRAL INC	2,095,136	4,298,791	5,886,461	12,280,388	Yes	
CHILDREN'S ADVOCATE PROGRAMS INC		2,822,327		2,822,327	Yes	
COMMUNITY ACTION OF MINNEAPOLIS	Report not received	d in time for this p	ublication.			
FREMONT COMMUNITY HEALTH SERVICES	Report not filed wi	thin single audit d	eadline.			
HEARTLAND COMMUNITY ACTION AGCY	1,888,460	2,581,644	174,663	4,644,767	Yes	
HUNGER SOLUTIONS MINNESOTA		832,734		832,734	Yes	
INTER-COUNTY COMMUNITY COUNCIL	1,298,428	1,833,095	300,251	3,431,774	Yes	
INTERNATIONAL INSTITUTE-MINNESOTA	Report not filed wi	thin single audit de	*	-,,		
	=	-				

#### State of Minnesota Office of the State Auditor Statewide Single Audit

		Pass Through			Audit	
Entity Type Name of Entity	Direct Federal	State	Other Agency	Total	Report Acceptable	
NONPROFIT AGENCIES (continued) KOOTASCA COMM ACTION INC	1,875,573	1,537,339	551,250	2 064 162	Yes	
LAKES & PINES COMM ACT COUNCIL	2,420,444	6,336,835	331,230	3,964,162	Yes	
LAKES & PRAIRIES COMM ACT PRTNRSHP	Report not filed wi		eadline	8,757,279	103	
LAO FAMILY COMMUNITY OF MN INC	115,967	676,974	107,007	899,948	Yes	
LIFETRACK RESOURCES		1,171,034	3,050,827	4,221,861	Yes	
LUTHERAN SOCIAL SERVICE OF MN	Report not filed wi			4,221,001		
MAHUBE COMMUNITY COUNCIL	3,295,524	3,535,437	5,522	6,836,483	Yes	
METRO AREA AGENCY ON AGING	Report not filed wi		*	0,030,703		
MINNEAPOLIS PARENT INFORMATION CENTERS	•	•				
MN ADOPTION RESOURCE NETWORK INC		677,294		677,294	Yes	
MN CHILD CARE RESOURCE & REFERRAL		2,217,059	22,040	2,239,099	Yes	
MN INSTITUTE OF PUBLIC HEALTH	2,494,050	1,383,361		3,877,411	Yes	
MN LICENSED FAMILY CHILD CARE ASSN, INC	Report not filed wi		eadline.	5,077,411		
MN RIVER AREA AGENCY ON AGING	Report not received	_				
MN VALLEY ACTION COUNCIL	2,792,759	6,948,886	2,244,253	11,985,898	Yes	
MPLS AMERICAN INDIAN CENTER, INC	870,305	223,487		1,093,792	Yes	
MPLS MEDICAL RESEARCH FOUNDATION	10,160,175	157,587	3,041,966	13,359,728	Yes	
NORTHWEST COMMUNITY ACTION INC	2,160,833	1,684,861	29,621	3,875,315	Yes	
NW PRIVATE INDUSTRY COUNCIL		1,085,691		1,085,691	Yes	
OTTERTAIL-WADENA COMM ACT CNCL	1,317,541	1,079,765	64,308	2,461,614	Yes	
PACER CENTER, INC	2,264,523	1,269,617	234,060	3,768,200	Yes	
PARENTS IN COMMUNITY ACTION INC	14,013,912	1,012,229		15,026,141	Yes	
PERSPECTIVES INC	431,663	163,350	1,012,906	1,607,919	Yes	
PLANNED PARENTHOOD OF MN ND & SD	2,894,418	105,000		2,999,418	Yes	
PRAIRIE FIVE COMM ACT CNL	1,366,034	785,877	580,509	2,732,420	Yes	
PRIME PROVIDERS INC		1,182,547		1,182,547	Yes	
PROVIDERS CHOICE INC		22,895,098		22,895,098	Yes	
REACH-UP INCORPORATED	3,951,739	116,891		4,068,630	Yes	
RESOURCE INC	2,495,420	1,367,499	8,071,612	11,934,531	Yes	
RESOURCES FOR CHILD CARING INC		3,212,204	321,182	3,533,386	Yes	
RURAL MN CEP INC	5,545,729	6,756,707	194,523	12,496,959	Yes	
SCOPE RESOURCE CENTER, INC (PARENT PROVI		727,802		727,802	Yes	
SCOTT CARVER DAKOTA CAP AGENCY INC	2,346,499	5,789,803	484,133	8,620,435	Yes	
SE MN AREA AGY ON AGING		1,967,190		1,967,190	Yes	
SECOND HARVEST HEARTLAND		5,567,016	5,141	5,572,157	Yes	
SEMCAC INC	2,240,161	5,400,398	1,025,590	8,666,149	Yes	

### State of Minnesota Office of the State Auditor Statewide Single Audit

	Direct Federal	Pass Through			Audit
Entity Type Name of Entity		State	Other Agency	Total	Report Acceptable
NONPROFIT AGENCIES (continued) ST STEPHEN'S HUMAN SERVICES	Report not receive	d in time for this p	ublication.		
SUSTAINABLE RESOURCES CENTER		852,772	49,253	902,025	Yes
SW MN HOUSING PARTNERSHIP	83,816	120,642	4,087,781	4,292,239	Yes
SW MN OPPORTUNITY COUNCIL	1,099,937	1,353,655	232,329	2,685,921	Yes
SW MN PIC		1,894,673	1,189,902	3,084,575	Yes
THREE RIVERS COMMUNITY ACTION, INC.	1,594,455	1,318,902	105,377	3,018,734	Yes
TRI-COUNTY ACTION PROGRAM, INC	50,000	1,706,577	102,000	1,858,577	Yes
TRI-COUNTY COMMUNITY ACTION, INC.	2,851,337	904,290		3,755,627	Yes
TRI-VALLEY OPPORTUNITY COUNCIL INC	7,207,628	4,360,730	121,235	11,689,593	Yes
WEST CENTRAL MN COMMUNITIES ACTION	2,162,498	1,579,404	67,034	3,808,936	Yes
WESTERN COMMUNITY ACTION INC	1,403,476	2,006,339	322,579	3,732,394	Yes
WOMEN'S SHELTER INC	Report not receive	d in time for this p	ublication.		
WORKFORCE DEVELOPMENT, INC.		5,239,559		5,239,559	Yes
WRIGHT COUNTY COMMUNITY ACTION	1,517,817	916,014	37,034	2,470,865	Yes
YMCA OF METROPOLITAN MINNEAPOLIS	7,567	768,810	7,429	783,806	Yes
TOTAL	109,636,721	174,405,294	44,457,987	328,494,022	
OTHER GOVERNMENTAL AGENCIES			, ,		
BROWN NICOLLET HUMAN SERVICE BOARD	1,107	502,230		503,337	Yes
CARLTON COOK LAKE ST LOUIS CO HL BD		2,262,666		2,262,666	Yes
CHISHOLM HIBBING AIRPORT COMMISSION		1,756,914		1,756,914	Yes
CLEAR LAKE/CLEARWATER SEWER AUTHORITY		3,328,143		3,328,143	Yes
COUNTRYSIDE PUBLIC HEALTH SERVICE	Report not filed wi	ithin single audit d	eadline.		
DAKOTA CO COMMUNITY DEVELPMT AGCY	16,560,687	803,091	3,564,743	20,928,521	Yes
DULUTH AIRPORT AUTHORITY	1,220,564	1,773,687		2,994,251	Yes
DULUTH TRANSIT AUTHORITY	3,056,245	200,216		3,256,461	Yes
FARWELL KENSINGTON SANITARY DISTRICT	591,391	1,015,662		1,607,053	Yes
HRA OF CITY OF SAINT PAUL	1,098,033	1,186,100		2,284,133	Yes
HUMAN SERV OF FARIBAULT & MARTIN CO		4,108,762		4,108,762	Yes
LINCOLN LYON MURRAY HUMAN SERVICES		2,435,884		2,435,884	Yes
LINCOLN-LYON-MURRAY-PIPESTONE PHS		558,935		558,935	Yes
MEEKER-MCLEOD-SIBLEY CHS	75,000	711,219		786,219	Yes
METRO AIRPORTS COMMISSION		16,920,314		16,920,314	Yes
MINNEAPOLIS PARK & RECREATION BD	141,458	766,247	4,000	911,705	Yes
MN VALLEY TRANSIT AUTHORITY		545,559		545,559	Yes
NE MN OFFICE OF JOB TRAINING		2,625,340		2,625,340	Yes
NEW ULM PUBLIC UTILITIES COMMISSION		1,778,804		1,778,804	Yes

#### State of Minnesota Office of the State Auditor Statewide Single Audit

		Pass Through			Audit	
Entity Type Name of Entity	Direct <del>-</del> Federal	State	Other Agency	Total	Report Acceptable	
OTHER GOVERNMENTAL AGENCIES (continued)			rigency			
NORTH COUNTRY CHS		761,861		761,861	Yes	
NORTHSTAR CORRIDOR DEVELOP AUTH		8,021,060		8,021,060	Yes	
NORTHWEST MN MULTI COUNTY HRA	2,529,178	282,077		2,811,255	Yes	
PACT 4 FAMILIES COLLABORATIVE		989,674		989,674	Yes	
QUIN COUNTY COMM HEALTH SERVICE		563,719		563,719	Yes	
ROCHESTER OLMSTED COUNCIL OF GOVTS	Report not filed wi	thin single audit de	eadline.			
ROCK COUNTY RURAL WATER DISTRICT	Report not filed wi	thin single audit de	eadline.			
SE MN JTPA JOINT POWERS BOARD	Report not received	d in time for this p	ublication.			
SHETEK AREA WATER AND SEWER COMMISSIO		849,208		849,208	Yes	
SOUTHWEST METRO TRANSIT COMMISSION		782,649		782,649	Yes	
STEARNS-BENTON EMPLOYMENT TRNG CNCL	Report not received	d in time for this p	ublication.			
THREE RIVERS PARK DISTRICT	Report not filed wi	thin single audit d	eadline.			
WESTERN LAKE SUPERIOR SANITARY DIST		1,688,040		1,688,040	Yes	
TOTAL	25,273,663	57,218,061	3,568,743	86,060,467		
REGIONAL DEVELOPMENT COMMISSIONS		· · · · · · · ·				
ARROWHEAD REG DEVELOP COMM	2,844,815	2,659,134		5,503,949	Yes	
METROPOLITAN COUNCIL	162,568,502	68,667,004		231,235,506	Yes	
MID-MINNESOTA DEVELOPMENT COMM	Report not received	d in time for this p	ublication.			
NW REGIONAL DEVELOPMENT COMMISSION	3,261,291	2,428,819		5,690,110	Yes	
REGION NINE DEVELOPMENT COMMISSION	Report not received	d in time for this p	ublication.			
SW REG DEVELOP COMM	2,254,451	66,812	505,633	2,826,896	Yes	
TOTAL	170,929,059	73,821,769	505,633	245,256,461		
SCHOOLS AND RELATED AGENCIES						
ACADEMIA CESAR CHAVEZ CHARTER SCHOOL		748,124		748,124	Yes	
AREA SPEC ED COOP - E. GRAND FORKS		1,484,007		1,484,007	Yes	
BEMIDJI REGIONAL INTERDISTRICT COUNCIL		1,829,945		1,829,945	Yes	
BENTON-STEARNS EDUCATION DISTRICT		2,587,461	35,222	2,622,683	Yes	
CARVER-SCOTT EDUCATIONAL COOP		1,577,010		1,577,010	Yes	
DULUTH PUBLIC SCHOOLS ACADEMY		753,062		753,062	Yes	
EL COLEGIO CHARTER SCHOOL		554,516	3,804	558,320	Yes	
EXCELL ACADEMY FOR HIGHER LEARNING		543,854		543,854	Yes	
FERGUS FALLS SPEC ED COOP		1,442,979		1,442,979	Yes	
FRESHWATER EDUCATION DISTRICT		2,573,395	26,250	2,599,645	Yes	
GLOBAL ACADEMY CHARTER SCHOOL		584,272		584,272	Yes	
GOODHUE COUNTY EDUCATION DISTRICT		1,645,517		1,645,517	Yes	
HIAWATHA VALLEY EDUCATION DISTRICT		3,681,387		3,681,387	Yes	

#### State of Minnesota Office of the State Auditor Statewide Single Audit

		Pass Through			Audit	
Entity Type Name of Entity	Direct		Other		Report	
	Federal	State	Agency	Total	Acceptable	
SCHOOLS AND RELATED AGENCIES (C HIGHER GROUND ACADEMY	ontinued) 	831,125		831,125	Yes	
HMONG ACADEMY		666,625		666,625	Yes	
HOPE COMMUNITY ACADEMY		735,582		735,582	Yes	
INTERMEDIATE SCHOOL DISTRICT 28	256,874	262,924		519,798	Yes	
INTERMEDIATE SCHOOL DISTRICT 91	6	823,338		823,338	Yes	
INTERMEDIATE SCHOOL DISTRICT 91	7	651,188		651,188	Yes	
ISD 0001 AITKIN		577,406	16,841	594,247	Yes	
ISD 0004 MCGREGOR		662,382		662,382	Yes	
ISD 0011 ANOKA-HENNEPIN	105,829	20,077,251	459,605	20,642,685	Yes	
ISD 0012 CENTENNIAL	22,329	2,918,378	21,283	2,961,990	Yes	
ISD 0013 COLUMBIA HEIGHTS		2,209,087	24,305	2,233,392	Yes	
ISD 0014 FRIDLEY	53,305	2,105,473	1,078,296	3,237,074	Yes	
ISD 0015 ST FRANCIS	9,257	2,717,615	30,867	2,757,739	Yes	
ISD 0016 SPRING LAKE PARK		2,461,878	22,737	2,484,615	Yes	
ISD 0022 DETROIT LAKES	81,638	1,783,732	27,963	1,893,333	Yes	
ISD 0023 FRAZEE	17,910	697,590		715,500	Yes	
ISD 0025 PINE POINT (PONSFORD)	403,658	494,331	18,242	916,231	Yes	
ISD 0031 BEMIDJI	242,159	4,107,677	58,340	4,408,176	Yes	
ISD 0036 KELLIHER	213,154	320,677	3,205	537,036	Yes	
ISD 0038 RED LAKE	8,397,096	2,277,718	43,925	10,718,739	Yes	
ISD 0047 SAUK RAPIDS		1,070,153	316,394	1,386,547	Yes	
ISD 0051 FOLEY		660,932	162,711	823,643	Yes	
ISD 0077 MANKATO		4,187,081		4,187,081	Yes	
ISD 0088 NEW ULM		795,004		795,004	Yes	
ISD 0094 CLOQUET	575,761	3,060,564		3,636,325	Yes	
ISD 0110 WACONIA		770,876		770,876	Yes	
ISD 0111 WATERTOWN - MAYER		624,383		624,383	Yes	
ISD 0112 EASTERN CARVER CO (CHAS	5KA)	3,189,164	61,584	3,250,748	Yes	
ISD 0113 WALKER-HACKENSACK-AKI	ELEY	971,477		971,477	Yes	
ISD 0115 CASS LAKE - BENA	4,551,682	1,198,612	1,924	5,752,218	Yes	
ISD 0118 NORTHLAND COMMUNITY R	EMER 31,727	592,152		623,879	Yes	
ISD 0129 MONTEVIDEO		586,550	149,960	736,510	Yes	
ISD 0138 NORTH BRANCH		1,395,896		1,395,896	Yes	
ISD 0152 MOORHEAD	132,639	3,401,693		3,534,332	Yes	
ISD 0162 BAGLEY	235,236	613,586	7,008	855,830	Yes	
ISD 0166 COOK COUNTY	13,995	625,030		639,025	Yes	

#### State of Minnesota Office of the State Auditor Statewide Single Audit

		Pass Through			Audit	
Entity Type Name of Entity	Direct Federal	State	Other Agency	Total	Report Acceptable	
SCHOOLS AND RELATED AGENCIES (continued) ISD 0181 BRAINERD		6,024,152		6.004.150	Yes	
ISD 0181 BRAINERD ISD 0182 CROSBY			10.022	6,024,152	Yes	
		641,059	19,032	660,091		
ISD 0191 BURNSVILLE-EAGAN-SAVAGE		5,756,232	99,023	5,855,255	Yes	
ISD 0192 FARMINGTON		2,188,211	24,430	2,212,641	Yes	
ISD 0194 LAKEVILLE	1.750.270	2,868,095	93,753	2,961,848	Yes	
ISD 0196 ROSEMOUNT-APPLE VALLEY-EAGAN	1,758,279	10,400,513		12,158,792	Yes	
ISD 0197 W ST PAUL-MNDTA HGTS-EAGAN	400,000	2,865,779	43,978	3,309,757	Yes	
ISD 0199 INVER GROVE HEIGHTS	7,034	2,031,725	21,470	2,060,229	Yes	
ISD 0200 HASTINGS		2,024,772	16,286	2,041,058	Yes	
ISD 0206 ALEXANDRIA		2,771,237		2,771,237	Yes	
ISD 0241 ALBERT LEA		2,232,391	34,910	2,267,301	Yes	
ISD 0256 RED WING	24,568	1,288,170		1,312,738	Yes	
ISD 0270 HOPKINS		4,195,256		4,195,256	Yes	
ISD 0271 BLOOMINGTON	19,770	6,336,496	63,232	6,419,498	Yes	
ISD 0272 EDEN PRAIRIE		3,575,781	48,749	3,624,530	Yes	
ISD 0273 EDINA		1,887,279	89,651	1,976,930	Yes	
ISD 0276 MINNETONKA		2,475,471	44,901	2,520,372	Yes	
ISD 0277 WESTONKA		1,101,058	8,758	1,109,816	Yes	
ISD 0278 ORONO		651,751	6,924	658,675	Yes	
ISD 0279 OSSEO	56,884	11,344,013	1,203,350	12,604,247	Yes	
ISD 0280 RICHFIELD		3,328,163	68,215	3,396,378	Yes	
ISD 0281 ROBBINSDALE	548,461	8,272,056	96,272	8,916,789	Yes	
ISD 0282 ST ANTHONY-NEW BRIGHTON		524,407		524,407	Yes	
ISD 0283 ST LOUIS PARK		2,881,294	72,096	2,953,390	Yes	
ISD 0284 WAYZATA		3,033,035	734,992	3,768,027	Yes	
ISD 0286 BROOKLYN CENTER		2,006,760	1,214,275	3,221,035	Yes	
ISD 0309 PARK RAPIDS		777,946	799,047	1,576,993	Yes	
ISD 0316 COLERAINE	39,075	666,246	6,396	711,717	Yes	
ISD 0317 DEER RIVER	677,383	822,256	99,158	1,598,797	Yes	
ISD 0318 GRAND RAPIDS	69,079	2,382,161	247,143	2,698,383	Yes	
ISD 0332 MORA	37,633	661,907		699,540	Yes	
ISD 0333 OGILVIE	12,551	515,916		528,467	Yes	
ISD 0345 NEW LONDON-SPICER	,	454,211	115,172	569,383	Yes	
ISD 0347 WILLMAR	53,829	2,685,056	391,298	3,130,183	Yes	
ISD 0361 INTERNATIONAL FALLS	30,086	544,397	240,617	815,100	Yes	
ISD 0301 INTERNATIONAL FALES  ISD 0381 LAKE SUPERIOR (TWO HARBORS)		710,339	*	ŕ	Yes	
15D 0301 LAKE SUI ERIOR (1 WO HARDORS)		/10,339	14,661	725,000	1 55	

#### State of Minnesota Office of the State Auditor Statewide Single Audit

	Direct Federal	Pass Through			Audit	
Entity Type Name of Entity		State	Other Agency	Total	Report Acceptable	
SCHOOLS AND RELATED AGENCIES (continued) ISD 0394 MONTGOMERY-LONSDALE		554,502	2,849	557,351	Yes	
ISD 0413 MARSHALL		1,345,743		1,345,743	Yes	
ISD 0423 HUTCHINSON		1,458,450		1,458,450	Yes	
ISD 0432 MAHNOMEN	1,390,418	546,409		1,936,827	Yes	
ISD 0435 WAUBUN	779,769	673,558		1,453,327	Yes	
ISD 0465 LITCHFIELD		832,793	140,370	973,163	Yes	
ISD 0466 DASSEL-COKATO		789,525	192,064	981,589	Yes	
ISD 0477 PRINCETON		847,886	178,645	1,026,531	Yes	
ISD 0480 ONAMIA	611,417	1,123,385	140,282	1,875,084	Yes	
ISD 0482 LITTLE FALLS		1,704,866		1,704,866	Yes	
ISD 0492 AUSTIN	218,174	3,631,024		3,849,198	Yes	
ISD 0508 ST PETER		594,419	101,877	696,296	Yes	
ISD 0518 WORTHINGTON	54,405	1,972,461		2,026,866	Yes	
ISD 0535 ROCHESTER	19,223	10,161,096		10,180,319	Yes	
ISD 0544 FERGUS FALLS		806,490	3,926	810,416	Yes	
ISD 0548 PELICAN RAPIDS		570,515		570,515	Yes	
ISD 0549 PERHAM		686,932	18,936	705,868	Yes	
ISD 0564 THIEF RIVER FALLS	16,979	1,137,652		1,154,631	Yes	
ISD 0578 PINE CITY	43,269	631,705		674,974	Yes	
ISD 0593 CROOKSTON	32,898	1,149,077	29,042	1,211,017	Yes	
ISD 0595 EAST GRAND FORKS		604,113	15,236	619,349	Yes	
ISD 0621 MOUNDS VIEW	27,337	5,068,753	388,487	5,484,577	Yes	
ISD 0622 N ST PAUL-MAPLEWOOD-OAKDALE		6,543,899	372,738	6,916,637	Yes	
ISD 0623 ROSEVILLE	1,888,318	3,660,922		5,549,240	Yes	
ISD 0624 WHITE BEAR LAKE		3,783,910	358,605	4,142,515	Yes	
ISD 0625 ST PAUL	5,042,531	56,544,995	334,363	61,921,889	Yes	
ISD 0656 FARIBAULT	Failed to report in	compliance with M	Innesota statutes.			
ISD 0659 NORTHFIELD		1,727,854		1,727,854	Yes	
ISD 0682 ROSEAU	18,968	671,468		690,436	Yes	
ISD 0690 WARROAD	34,150	822,547	27,361	884,058	Yes	
ISD 0700 HERMANTOWN		520,700	12,318	533,018	Yes	
ISD 0701 HIBBING	67,642	1,589,888		1,657,530	Yes	
ISD 0704 PROCTOR	44,446	534,132	219,968	798,546	Yes	
ISD 0706 VIRGINIA	20,155	708,335	430,489	1,158,979	Yes	
ISD 0707 NETT LAKE	651,962	82,561	30,530	765,053	Yes	
ISD 0709 DULUTH	6,728,707	8,575,415	673,280	15,977,402	Yes	

#### State of Minnesota Office of the State Auditor Statewide Single Audit

	Direct Federal	Pass Through			Audit	
Entity Type Name of Entity		State	Other Agency	Total	Report Acceptable	
SCHOOLS AND RELATED AGENCIES (continued) ISD 0712 MOUNTAIN IRON - BUHL		407,658	128,746	526.404	Yes	
ISD 0712 MOONTAIN IRON - BOTTL		521,500	128,740	536,404	Yes	
ISD 0717 JORDAN		650,707		521,500	Yes	
ISD 0717 JOKDAN  ISD 0719 PRIOR LAKE - SAVAGE		1,782,773	23,990	650,707	Yes	
ISD 0720 SHAKOPEE	29,539	2,716,860	25,470	1,806,763	Yes	
ISD 0720 SHAKOLEE  ISD 0721 NEW PRAGUE	27,337	1,243,826	23,470	2,771,869	Yes	
ISD 0727 NEW TRICOEL		571,258		1,243,826	Yes	
ISD 0728 ELK RIVER	18,144	3,953,038	1,776	571,258 3,972,958	Yes	
ISD 0740 MELROSE		536,041			Yes	
ISD 0742 ST CLOUD	893,337	6,915,810	91,988	536,041 7,901,135	Yes	
ISD 0745 ALBANY		503,988	7,694		Yes	
ISD 0748 SARTELL		672,039	239,446	511,682	Yes	
ISD 0750 ROCORI AREA SCHOOLS		612,991	174,643	911,485	Yes	
ISD 0761 OWATONNA		3,261,053		787,634 3,261,053	Yes	
ISD 0777 BENSON		577,224		577,224	Yes	
ISD 0829 WASECA		1,852,235		1,852,235	Yes	
ISD 0831 FOREST LAKE		3,313,920	28,525	3,342,445	Yes	
ISD 0832 MAHTOMEDI		965,300	10,669	975,969	Yes	
ISD 0833 SO WASHINGTON COUNTY	468,576	5,316,156		5,784,732	Yes	
ISD 0834 STILLWATER	6,048	2,934,134	55,889	2,996,071	Yes	
ISD 0840 ST JAMES		734,641		734,641	Yes	
ISD 0861 WINONA		1,638,227		1,638,227	Yes	
ISD 0876 ANNANDALE		637,515	227,323	864,838	Yes	
ISD 0877 BUFFALO-HANOVER-MONTROSE		2,527,546		2,527,546	Yes	
ISD 0882 MONTICELLO		2,917,670		2,917,670	Yes	
ISD 0883 ROCKFORD		992,266		992,266	Yes	
ISD 0885 ST MICHAEL-ALBERTVILLE		577,678		577,678	Yes	
ISD 0911 CAMBRIDGE	Failed to report in c	compliance with M	Innesota statutes.	,		
ISD 0912 MILACA		723,004	270,396	993,400	Yes	
ISD 2142 ST LOUIS COUNTY	212,522	1,076,073	503,256	1,791,851	Yes	
ISD 2143 WATERVILLE-ELYSIAN-MORRISTOWN		533,811		533,811	Yes	
ISD 2144 CHISAGO LAKES (LINDSTROM)		1,290,510		1,290,510	Yes	
ISD 2149 MINNEWASKA AREA		681,312		681,312	Yes	
ISD 2154 EVELETH-GILBERT		477,456	210,855	688,311	Yes	
ISD 2155 WADENA-DEER CREEK		818,191		818,191	Yes	
ISD 2164 DILWORTH-GLYNDON-FELTON		683,023		683,023	Yes	

#### State of Minnesota Office of the State Auditor Statewide Single Audit

		Pass Through			Audit	
Entity Type Name of Entity	Direct Federal	State	Other Agency	Total	Report Acceptable	
SCHOOLS AND RELATED AGENCIES (continued	<u> </u>		rigency			
ISD 2165 HINCKLEY-FINLAYSON	34,010	667,084		701,094	Yes	
ISD 2170 STAPLES - MOTLEY		903,708		903,708	Yes	
ISD 2174 PINE RIVER - BACKUS		651,496	8,106	659,602	Yes	
ISD 2184 LUVERNE		437,623	113,298	550,921	Yes	
ISD 2190 YELLOW MEDICINE EAST	168,666	374,297		542,963	Yes	
ISD 2198 FILLMORE CENTRAL (PRESTON)	4,901	551,211		556,112	Yes	
ISD 2311 CLEARBROOK-GONVICK	173,771	371,687		545,458	Yes	
ISD 2364 BELGRADE-BROOTEN-ELROSA		524,171	67,005	591,176	Yes	
ISD 2396 ATWATER-COSMOS-GROVE CITY		378,695	206,863	585,558	Yes	
ISD 2580 EAST CENTRAL SCHOOLS	42,915	492,652	13,906	549,473	Yes	
ISD 2689 PIPESTONE-JASPER		551,969	27,925	579,894	Yes	
ISD 2711 MESABI EAST SCHOOLS (AURORA)		450,161	161,221	611,382	Yes	
ISD 2752 FAIRMONT AREA SCHOOLS		904,628		904,628	Yes	
ISD 2753 LONG PRAIRIE-GREY EAGLE	Failed to report in	compliance with M	Innesota statutes.			
ISD 2853 LAC QUI PARLE VALLEY	3,420	363,688	147,145	514,253	Yes	
ISD 2859 GLENCOE-SILVER LAKE		808,418		808,418	Yes	
ISD 2860 BLUE EARTH AREA SCHOOLS		740,736		740,736	Yes	
ISD 2897 REDWOOD FALLS	118,861	439,124	311,775	869,760	Yes	
LAKES COUNTRY SERVICE COOPERATIVE		1,484,853		1,484,853	Yes	
LAKES INTERNATIONAL LANGUAGE ACADE	MY 500,000	322,613		822,613	Yes	
LEARNING FOR LEADERSHIP CHARTER SCHO	OOL	918,192		918,192	Yes	
MEEKER-WRIGHT SPECIAL ED COOP		2,378,217	45,923	2,424,140	Yes	
METRO TWIN CITIES AREA SERVICE COOP		2,269,141		2,269,141	Yes	
MID STATE EDUCATION DISTRICT		804,215		804,215	Yes	
MIDWEST SPECIAL ED COOP		768,958		768,958	Yes	
MN RIVER VALLEY ED DISTRICT		658,600		658,600	Yes	
MN RIVER VALLEY SPEC ED COOP		913,804		913,804	Yes	
MN TRANSITIONS CHARTER SCHOOL		1,476,662		1,476,662	Yes	
MN VALLEY EDUCATION DISTRICT		1,300,967		1,300,967	Yes	
NATIONAL JOINT POWERS ALLIANCE		1,200,704		1,200,704	Yes	
NAYTAHWAUSH COMMUNITY SCHOOL	408,014	137,105		545,119	Yes	
NEW CITY SCHOOL		518,311		518,311	Yes	
NEW MILLENNIUM ACADEMY		526,126		526,126	Yes	
NEW SPIRIT SCHOOLS CHARTER 4029		502,933		502,933	Yes	
NEW VISIONS SCHOOL		521,763		521,763	Yes	
NORTHEAST SERVICE COOP	145,520	1,030,684		1,176,204	Yes	
				, ,		

### State of Minnesota Office of the State Auditor Statewide Single Audit

	Pass Through			Audit	
Entity Type Name of Entity	Direct Federal	State	Other Agency	Total	Report Acceptable
SCHOOLS AND RELATED AGENCIES (continued)					
NORTHERN LAKES SP ED COOP		868,109		868,109	Yes
NORTHLAND LEARNING CENTER, VIRGINIA		2,104,583		2,104,583	Yes
NORTHWEST SERVICE COOPERATIVE	502,149	281,631		783,780	Yes
NW REGIONAL INTERDISTRICT COUNCIL		581,931		581,931	Yes
RIVER BEND EDUCATION DISTRICT		1,598,493		1,598,493	Yes
RUM RIVER SPECIAL EDUCATION COOP	Failed to report in	compliance with N	Minnesota statute	S.	
SOUTH CENTRAL SERVICE COOPERATIVE		1,190,673		1,190,673	Yes
SOUTHEAST SERVICE COOPERATIVE		560,078		560,078	Yes
SOUTHERN MN SPCL SERVICES COOP		793,578		793,578	Yes
SOUTHERN PLAINS ED COOP		977,227		977,227	Yes
SSD 1 MINNEAPOLIS	5,438,221	59,115,909	933,589	65,487,719	Yes
SSD 6 SOUTH ST PAUL		1,945,256	43,354	1,988,610	Yes
ST CROIX RIVER EDUCATION DISTRICT		1,370,756		1,370,756	Yes
SW & WEST CENTRAL SERVICE COOP		8,919,449		8,919,449	Yes
TWIN CITIES INTERNATIONAL ELEMENTARY		751,709		751,709	Yes
WEST CENTRAL EDUCATION DISTRICT		1,203,549		1,203,549	Yes
WEST METRO EDUCATION PROGRAM		1,248,780		1,248,780	Yes
ZUMBRO EDUCATION DISTRICT		2,080,519	41,772	2,122,291	Yes
TOTAL	45,938,263	485,269,090	16,282,169	547,489,522	
TRIBAL GOVERNMENTS					
BOIS FORTE RES BUS COMM	10,034,369	285,901	159,254	10,479,524	Yes
FOND DU LAC BAND OF CHIPPEWA	26,610,884	774,628	91,528	27,477,040	Yes
LEECH LAKE RESERVATION BUS COMM	Report not filed w	vithin single audit d	eadline.		
MILLE LACS BAND OF CHIPPEWA INDIANS	16,757,721	126,874	74,175	16,958,770	Yes
MN CHIPPEWA TRIBE	Report not filed w	vithin single audit d	eadline.		
RED LAKE BAND OF CHIPPEWA INDIANS	Report not filed w	vithin single audit d	eadline.		
WHITE EARTH RESERVATION	24,982,146	1,346,757	396,350	26,725,253	Yes
TOTAL	78,385,120	2,534,160	721,307	81,640,587	
	587,827,446	1,568,798,934	86,558,200	2,243,178,600	

#### **EXHIBIT 4**

#### EXPENDITURES OF FEDERAL AWARDS BY ADMINISTERING AGENCY

The following exhibit is a summary of expenditures of federal awards by administering agency, followed by a detailed breakdown for each administering agency by subrecipient entities and CFDA numbers. The detailed breakdown identifies whether the entity's audit report is in accordance with the reporting elements required by generally accepted governmental auditing standards and OMB Circular A-133. The detailed breakdown also indicates if the entity's audit report identifies any crosscutting findings or grant noncompliance. Exhibits 5 and 6 indicate the type of crosscutting findings. The resolution of crosscutting findings and grant noncompliance is the responsibility of administering agency.

This page left blank intentionally.

Adminstering Agency	Total
3M	5,980
ACADEMY FOR EDUCATIONAL DEVELOPMENT	50,000
ADVANCED CIRCULATORY SYSTEMS, INC.	358,307
AITKIN-ITASCA-KOOCHICHING CHS	375,683
AKTIV-DRY, LLC	7,339
ALLINA HEALTH SYSTEM	114,916
AMERICAN LUNG ASSOCIATION OF MINNESOTA	15,123
ANISHINABE LEGAL SERVICES	29,877
ANOKA COUNTY	7,137,944
AREA SPEC ED COOP - E. GRAND FORKS	6,261
ARROWHEAD ECON OPPORTUNITY AGCY	4,636
ARROWHEAD REG DEVELOP COMM	1,187,763
BECKER COUNTY	28,417
BELTRAMI COUNTY	166,106
BEMIDJI REGIONAL INTERDISTRICT COUNCIL	831,895
BENTON-STEARNS EDUCATION DISTRICT	893,194
BOYS AND GIRLS CLUB OF THE TWIN CITIES	6,614
BOYS AND GIRLS CLUBS OF AMERICA	156,555
BROWN COUNTY	106,181
CAP RAMSEY & WASHINGTON COUNTIES	92,970
CARLTON COOK LAKE ST LOUIS CO HL BD	1,895,883
CARVER-SCOTT EDUCATIONAL COOP	102,142
CEDAR RIVERSIDE	3,804
CENTRACARE HLTH SYS/ST CLOUD HOSPITAL	28,203
CENTRAL LAKES EDUCATION DISTRICT	5,844
CENTRAL MN COUNCIL ON AGING	41,956
CENTRAL MN JOBS AND TRAINING	10,275
CENTRAL MN MENTAL HEALTH CENTER	49,000
CHILDREN'S HOSPITAL OF BOSTON	15,109
CITY OF AMBOY	138,327
CITY OF ARLINGTON	17,758
CITY OF BIG FALLS	15,383
CITY OF COLERAINE	34,023
CITY OF DULUTH	236,729
CITY OF EAGLE LAKE	53,799
CITY OF EDEN PRAIRIE	18,812

#### State of Minnesota Office of the State Auditor Statewide Single Audit

Adminstering Agency	Total
CITY OF EDINA	11,563
CITY OF EFFIE	17,967
CITY OF FARIBAULT	6,047
CITY OF INTERNATIONAL FALLS	20,103
CITY OF JACKSON	441,461
CITY OF JEFFERS	28,117
CITY OF MAPLE GROVE	7,240
CITY OF MINNEAPOLIS	971,033
CITY OF MINNETONKA	84,154
CITY OF MONTEVIDEO	184,205
CITY OF MOORHEAD	48,148
CITY OF NEW ULM	23,370
CITY OF PIPESTONE	628,984
CITY OF PLYMOUTH	15,000
CITY OF REDWOOD FALLS	14,181
CITY OF ROCHESTER	16,074
CITY OF SLAYTON	115
CITY OF ST JAMES	195,719
CITY OF ST LOUIS PARK	58,028
CITY OF ST PAUL	82,260
CITY OF STEPHEN	6,181
CITY OF TACONITE	20,995
CITY OF TAUNTON	170,308
CITY OF TRACY	122,428
CITY OF TRUMAN	27,914
CITY OF WATERVILLE	444
CITY OF WINDOM	115
CITY OF WORTHINGTON	241,864
CLAY COUNTY	37,108
CLAY WILKIN CHS	65,502
CLEAR CORPS USA	49,253
CLEARWATER COUNTY	444,164
COLLEGE OF ST CATHERINE	54,474
COMM HLTH INFO COLLABORATIVE - DULUTH	1,632,916
CORPORTATION FOR SUPPORTIVE HOUSING	31,037
COTTONWOOD COUNTY	88,116

Adminstering Agency	Total
DAKOTA - SCOTT SDA 14	507,179
DAKOTA CO COMMUNITY DEVELPMT AGCY	1,500,134
DAKOTA COUNTY	4,276,743
DENVER HEALTH	218,720
EAST RANGE SECONDARY TECHNICAL CTR	10,959
ENTERPRISE COMMUNITY PARTNERS, INC.	5,883
FAIRVIEW RIVERSIDE MEDICAL CENTER	10,708
FAMILY HOUSING FUND	200,000
FARIBAULT COUNTY HRA	295,674
FERGUS FALLS SPEC ED COOP	3,926
FOND DU LAC BAND OF CHIPPEWA	26,304
FRESHWATER EDUCATION DISTRICT	27,565
GREAT LAKES INDIAN FISH & W COMM	128,304
GREATER MPLS COUNCIL OF CHURCHES	67,078
HENNEPIN COUNTY	9,316,735
HIAWATHA VALLEY RC&D ASSOCIATION	56,730
HUMAN SERV OF FARIBAULT & MARTIN CO	301,663
INSTITUTE FOR EDUCATIONAL LEADERSHIP, INC.	5,980
INTERMEDIATE SCHOOL DISTRICT 287	1,274,398
INTERMEDIATE SCHOOL DISTRICT 916	100,177
INTERMEDIATE SCHOOL DISTRICT 917	312,048
INTERNATIONAL WATER INSTITUTE	6,020
ISANTI COUNTY	193,747
ISD 0011 ANOKA-HENNEPIN	31,434
ISD 0014 FRIDLEY	70,752
ISD 0051 FOLEY	7,676
ISD 0094 CLOQUET	215,195
ISD 0181 BRAINERD	27,244
ISD 0192 FARMINGTON	3,882
ISD 0196 ROSEMOUNT-APPLE VALLEY-EAGAN	51,903
ISD 0280 RICHFIELD	67,736
ISD 0309 PARK RAPIDS	16,676
ISD 0465 LITCHFIELD	21,146
ISD 0466 DASSEL-COKATO	45,923
ISD 0492 AUSTIN	34,910
ISD 0535 ROCHESTER	41,772

#### State of Minnesota Office of the State Auditor Statewide Single Audit

Adminstering Agency	Total
ISD 0593 CROOKSTON	27,155
ISD 0621 MOUNDS VIEW	22,514
ISD 0622 N ST PAUL-MAPLEWOOD-OAKDALE	6,625
ISD 0623 ROSEVILLE	878,101
ISD 0625 ST PAUL	38,567
ISD 0704 PROCTOR	8,326
ISD 0706 VIRGINIA	296,503
ISD 0709 DULUTH	23,426
ISD 0831 FOREST LAKE	43,212
ISD 0911 CAMBRIDGE	270,396
ISD 0912 MILACA	12,663
ISD 2142 ST LOUIS COUNTY	8,325
ISD 2170 STAPLES - MOTLEY	26,250
ISD 2396 ATWATER-COSMOS-GROVE CITY	99,158
ITASCA CO FAMILY SERVICES COLLABORATIVE	33,133
ITASCA COUNTY	214,010
KANABEC PINE CHS	346,294
KANDIYOHI COUNTY	57,721
LAC QUI PARLE COUNTY	115
LAKE COUNTY	28,299
LAKE OF THE WOODS COUNTY	21,272
LAKES CRISIS CENTER	27,963
LE SUEUR CO HRA	414,369
LE SUEUR COUNTY	186,548
LEECH LAKE RESERVATION BUS COMM	3,778
LOCAL INITIATIVES SUPPORT CORPORATION	50,799
LYON COUNTY	1,189,902
MAHNOMEN COUNTY	5,932
MAYO FOUNDATION FOR MEDICAL EDUCATION AND RESEARCH	149,239
MC LEOD COUNTY	6,865
MEEKER-MCLEOD-SIBLEY CHS	612,585
MEEKER-WRIGHT SPECIAL ED COOP	937,256
METRO AREA AGENCY ON AGING	553,603
METROPOLITAN COUNCIL	6,559,929
MID STATE EDUCATION DISTRICT	127,619
MID-MINNESOTA DEVELOPMENT COMM	14,126

Adminstering Agency	Total
MIDWEST SPECIAL ED COOP	201,265
MILLE LACS COUNTY	5,669
MN - DEPARTMENT OF AGRICULTURE	1,550,595
MN - DEPARTMENT OF COMMERCE	63,727,146
MN - DEPARTMENT OF EDUCATION	532,744,582
MN - DEPARTMENT OF EMPLOYMENT AND ECONOMIC DEVELOPM	48,561,207
MN - DEPARTMENT OF FINANCE	3,893,336
MN - DEPARTMENT OF HEALTH	57,651,102
MN - DEPARTMENT OF HUMAN SERVICES	496,291,907
MN - DEPARTMENT OF LABOR AND INDUSTRY	5,960
MN - DEPARTMENT OF NATURAL RESOURCES	2,630,746
MN - DEPARTMENT OF PUBLIC SAFETY	25,961,966
MN - DEPARTMENT OF TRANSPORTATION	187,876,501
MN - HIGHER EDUCATION SERVICES OFFICE	380,516
MN - HISTORICAL SOCIETY	20,000
MN - HOUSING FINANCE AGENCY	1,499,375
MN - OFFICE OF THE SECRETARY OF STATE	483,484
MN - POLLUTION CONTROL AGENCY	1,000,837
MN - PUBLIC FACILITIES AUTHORITY	144,032,573
MN - STATE COLLEGES AND UNIVERSITIES	487,101
MN CHIPPEWA TRIBE	330,287
MN DIVERSIFIED INDUSTRIES	3,516
MN HOME OWNERSHIP CENTER	65,549
MN HOUSING PARTNERSHIP	72,297
MN HUMANITIES COMMISSION	46,700
MN LITERACY COUNCIL INC	66,387
MN RIVER AREA AGENCY ON AGING	510,819
MN RIVER VALLEY ED DISTRICT	147,145
MN RIVER VALLEY SPEC ED COOP	53,335
MN VALLEY EDUCATION DISTRICT	99,495
MORRISON COUNTY	121,127
MORRISON-TODD-WADENA COMMUNITY HEALTH BOARD	181,373
MOTIVATION EDUCATION & TRAINING, INC.	8,849
MPLS MEDICAL RESEARCH FOUNDATION	160,117
MPLS YOUTH COORDINATING BD	8,358
MURRAY COUNTY	207,620

Adminstering Agency	Total
NATIONAL ASSOC OF COUNTY AND CITY HEALTH OFFICIALS	19,013
NATIONAL CENTER FOR HEALTHY HOUSING	9,383
NATIONAL CONGRESS OF AMERICAN INDIANS	43,076
NATIONAL JOINT POWERS ALLIANCE	35,222
NATIONAL KIDNEY FOUNDATION	91,668
NEIGHBORHOOD HOUSE ASSN	62,141
NEIGHBORHOOD REINVESTMENT CORP (NEIGHBORWORKS AMERI	2,186,300
NICOLLET COUNTY	303,791
NOBLES COUNTY	86,994
NORTH COUNTRY CHS	328,745
NORTH COUNTRY VOCATIONAL CENTER	53,952
NORTH DAKOTA - DEPARTMENT OF HEALTH	40,263
NORTH DAKOTA - DEPARTMENT OF PUBLIC INSTRUCTION	87,217
NORTHEAST SERVICE COOP	102,743
NORTHLAND LEARNING CENTER, VIRGINIA	1,285,694
NORTHRUP GRUMMAN	62,303
NORTHWEST AREA AGENCY ON AGING	3,000
NORTHWEST COMMUNITY ACTION INC	15,144
NORTHWEST HEALTH SCIENCES UNIVERSITY	37,654
NORTHWEST SERVICE COOPERATIVE	5,034
NORTHWEST SUBURBAN INTEGRATION DISTRICT	3,325,314
NW PRIVATE INDUSTRY COUNCIL	283,703
NW REGIONAL DEVELOPMENT COMMISSION	39,768
OLMSTED COUNTY	5,885,379
ORELENA HAWKS PUCKETT INSTITUTE	98,770
PACT 4 FAMILIES COLLABORATIVE	53,516
PAUL BUNYAN EDUCATION DISTRICT	8,106
PILLSBURY UNITED COMMUNITIES	79,276
PINE TO PRAIRIE EDUCATION DIST	16,156
PINE TO PRAIRIE VOCATIONAL CENTER	7,008
PLANNED PARENTHOOD OF MN ND & SD	124,971
PLYMOUTH NEIGHBORHOOD FOUNDATION	171,752
POWDERHORN PARK NEIGHBORHOOD	40,671
RAMSEY COUNTY	5,479,290
READING IS FUNDAMENTAL, INC.	1,363
RED LAKE BAND OF CHIPPEWA INDIANS	34,100

#### State of Minnesota Office of the State Auditor Statewide Single Audit

Adminstering Agency	Total
RED LAKE COUNTY	1,404
REDWOOD COUNTY	199,657
RENVILLE COUNTY	2,409
RESOURCE INC	25,931
ROCHESTER OLMSTED COUNCIL OF GOVTS	747,930
ROCK COUNTY	7,219
RUM RIVER SPECIAL EDUCATION COOP	165,202
RURAL MN CEP INC	9,670
SALVATION ARMY	122,283
SANFORD MEDICAL CENTER	90,744
SCOTT COUNTY	110,708
SE MN AREA AGY ON AGING	1,104,375
SE MN WATER RESOURCES BOARD	54,333
SENIOR SERVICE AMERICA INC	372,302
SENSERA, INC.	35,999
SERVEMINNESOTA!	948,312
SHARED HEALTH SERVICES CORP	29,887
SIBLEY COUNTY	118,061
SOUTH CENTRAL SERVICE COOPERATIVE	5,231
SOUTHEAST MINNESOTA WATERSHED DISTRICT	9,155
ST CROIX RIVER EDUCATION DISTRICT	13,906
ST LOUIS COUNTY	2,113,236
ST PAUL COMMUNITY LITERACY CONSORTIUM	107,007
ST PAUL RAMSEY CHILDREN'S INITIATIVE	2,079
STEARNS COUNTY	7,001
SW & WEST CENTRAL SERVICE COOP	718,130
SW MN HOUSING PARTNERSHIP	94,742
SW MN OPPORTUNITY COUNCIL	64,776
SYSTEMS TECHNOLOGY INCORPORATED	26,296
THREE RIVERS COMMUNITY ACTION, INC.	35,067
TRI-VALLEY OPPORTUNITY COUNCIL INC	736
TWIN STAR MEDICAL	875
U.S CORP FOR NATL AND COMM SERVICE	2,337,465
U.S DEPARTMENT OF AGRICULTURE	9,181,155
U.S DEPARTMENT OF COMMERCE	6,892,034
U.S DEPARTMENT OF DEFENSE	2,451,894

Adminstering Agency	Total
U.S DEPARTMENT OF EDUCATION	45,502,070
U.S DEPARTMENT OF ENERGY	27,998
U.S DEPARTMENT OF HEALTH & HUMAN SERVICES	145,253,733
U.S DEPARTMENT OF HOMELAND SECURITY	4,265,676
U.S DEPARTMENT OF HOUSING & URBAN DEVELOPMENT	160,130,374
U.S DEPARTMENT OF INTERIOR	32,999,764
U.S DEPARTMENT OF JUSTICE	49,295,378
U.S DEPARTMENT OF LABOR	1,690,717
U.S DEPARTMENT OF TRANSPORTATION	122,252,565
U.S DEPARTMENT OF TREASURY	61,858
U.S ENVIRONMENTAL PROTECTION AGENCY	5,280,781
U.S EQUAL EMPLOYMENT OPPORTUNITY COMMISSION	78,000
U.S NATIONAL ARCHIVES & RECORD ADMINISTRATION	19,489
U.S NATIONAL ENDOWMENT FOR THE ARTS & HUMANITIES	15,056
U.S NATIONAL SCIENCE FOUNDATION	91,439
UNITED WAY OF AMERICA	109,231
UNIVERSITY OF ARKANSAS	78,542
UNIVERSITY OF CALIFORNIA	106,781
UNIVERSITY OF MEDICINE & DENTISTRY OF NEW JERSEY	24,629
UNIVERSITY OF MINNESOTA	1,826,051
UNIVERSITY OF NORTH CAROLINA	18,000
UNIVERSITY OF OREGON	13,665
UNIVERSITY OF VERMONT	35,000
UNIVERSITY OF WISCONSIN	8,498
UPPER MN VALLEY REG DEVELOP COMM	580,509
WAKE FOREST UNIVERSITY	2,743
WASECA COUNTY	165,768
WATONWAN COUNTY	86,804
WEST CENTRAL AREA AGENCY ON AGING	134,038
WEST CENTRAL MN COMMUNITIES ACTION	46,750
WEST CENTRAL MN EMS CORPORATION	143,671
WEST METRO EDUCATION PROGRAM	26,450
WHITE EARTH RESERVATION	1,566
WILLMAR HRA	39,549
WRIGHT VOCATIONAL CENTER	92,006
Grand Total	2,243,184,580

Adminstering Agency Entity CFDA Number		Audit Report	<b>N</b> T		Grant
•	Total	Report Acceptable	Non- federal	Federal	Non- compliance
3M					
ALLINA HEALTH SYSTEM		Yes	Yes		
CFDA 93.000	5,980				
ACADEMY FOR EDUCATIONAL DEVELO	OPMENT				
PACER CENTER, INC		Yes			
CFDA 84.327	50,000				
ADVANCED CIRCULATORY SYSTEMS, I	NC.				
MPLS MEDICAL RESEARCH FOUNDA		Yes			
CFDA 93.837	354,249				
CFDA 93.847	4,058				
	358,307				
AITKIN-ITASCA-KOOCHICHING CHS					
ITASCA COUNTY		Yes	Yes		
CFDA 10.557	232,125				
CFDA 93.268	1,000				
CFDA 93.283	77,734				
CFDA 93.994	64,824				
	375,683				
AKTIV-DRY, LLC					
MPLS MEDICAL RESEARCH FOUND	ATION	Yes			
CFDA 93.279	7,339				
ALLINA HEALTH SYSTEM					
RESOURCE INC		Yes		Yes	
CFDA 93.558	114,916				
AMERICAN LUNG ASSOCIATION OF MI	NNESOTA				
MPLS MEDICAL RESEARCH FOUND	ATION	Yes			
CFDA 93.283	15,123				
ANISHINABE LEGAL SERVICES					
ANISHINABE LEGAL SERVICES WHITE EARTH RESERVATION		Yes			

Exhibit 4 (Continued)

Adminstering Agency Entity CFDA Number		Audit	Crosscutting Findings		Grant
	Total	Report Acceptable	Non- federal	Federal	Non- compliance
ANOKA COUNTY					
ALLINA HEALTH SYSTEM		Yes	Yes		
CFDA 93.052	13,189				
ANOKA COUNTY COMM ACTION PR	OG INC	Yes	Yes		
CFDA 14.218	190,725				
CFDA 14.219	192,635				
CFDA 14.239	820,197				
CFDA 93.575	5,468,475				
	6,672,032				
ISD 0011 ANOKA-HENNEPIN		Yes	Yes		
CFDA 84.048	452,723				
AREA SPEC ED COOP - E. GRAND FORKS	S				
ISD 0595 EAST GRAND FORKS		Yes	Yes		
CFDA 84.027	6,261				
ARROWHEAD ECON OPPORTUNITY AGO	CY				
KOOTASCA COMM ACTION INC		Yes	Yes		
CFDA 93.647	4,636				
ARROWHEAD REG DEVELOP COMM					
AITKIN COUNTY		Yes	Yes		
CFDA 93.052	13,293	105	103		
ARROWHEAD ECON OPPORTUNITY	AGCV	Yes			
CFDA 93.045	603,442	1 00			
CFDA 93.053	204,887				
CIDA 95.055	808,329				
CARLTON COUNTY		Yes	Yes		
CFDA 93.052	26,618				
CITY OF DULUTH		Yes	Yes		
CFDA 93.045	197,795				
FOND DU LAC BAND OF CHIPPEWA		Yes			
CFDA 93.043	17,871				

Exhibit 4 (Continued)

Adminstering Agency Entity CFDA Number		Audit		cutting lings	Grant
	Total Report Acceptable	Non- federal	Federal	Non- compliance	
KOOTASCA COMM ACTION INC		Yes	Yes		
CFDA 93.052	15,000				
ST LOUIS COUNTY		Yes	Yes		
CFDA 93.045	108,857				
BECKER COUNTY					
RURAL MN CEP INC		Yes			
CFDA 93.558	28,417				
BELTRAMI COUNTY					
RURAL MN CEP INC		Yes			
CFDA 93.558	<u>166,106</u>				
BEMIDJI REGIONAL INTERDISTRICT C	COUNCIL				
ISD 0115 CASS LAKE - BENA		Yes	Yes		
CFDA 84.048	1,924				
ISD 0309 PARK RAPIDS		Yes	Yes		
CFDA 84.173 CFDA 84.027	29,699 769,348				
	799,047				
ISD 0316 COLERAINE		Yes	Yes		
CFDA 84.048	6,396				
ISD 0593 CROOKSTON		Yes			
CFDA 84.027	10,807				
ISD 0690 WARROAD		Yes	Yes		
CFDA 84.027	13,721				
BENTON-STEARNS EDUCATION DISTRI	CT				
ISD 0047 SAUK RAPIDS		Yes	Yes		
CFDA 84.027	278,697				
CFDA 84.048	32,440				
CFDA 84.173	5,257				
	316,394				

Exhibit 4 (Continued)

Adminstering Agency Entity CFDA Number		Audit	Crosscutting Findings		Grant	
	Total Report Acceptable	Non- federal	Federal	Non- compliance		
ISD 0051 FOLEY		Yes	Yes			
CFDA 84.027	162,711	1 03	1 03			
ISD 0748 SARTELL	220.264	Yes	Yes			
CFDA 84.027	228,264					
CFDA 84.048	11,182					
	239,446					
ISD 0750 ROCORI AREA SCHOOLS		Yes	Yes			
CFDA 84.027	174,643					
BOYS AND GIRLS CLUB OF THE TWIN C	ITIES					
CITY OF ST PAUL		Yes	Yes			
CFDA 16.737	6,614					
BOYS AND GIRLS CLUBS OF AMERICA						
WHITE EARTH RESERVATION		Yes				
CFDA 16.731	156,555					
BROWN COUNTY						
MN VALLEY ACTION COUNCIL		Yes				
CFDA 10.551	7,433					
CFDA 93.558	98,748					
	106,181					
CAD DAMCEV & WACHINGTON COUNTY						
CAP RAMSEY & WASHINGTON COUNTIL	ŁS .	3.7	3.7			
LIFETRACK RESOURCES CFDA 93.600	92,970	Yes	Yes			
CrDA 93.000	92,970					
	DD.					
CARLTON COOK LAKE ST LOUIS CO HE	, ви	Vac	Vaa			
CARLTON COUNTY	160.020	Yes	Yes			
CFDA 10.557	160,029					
CFDA 66.032	3,587					
CFDA 93.051	25,229					
CFDA 93.283	42,806					
CFDA 93.558	34,978					
CFDA 93.778	30,874					
CFDA 93.991	200					
CFDA 93.994	37,852					
	335,555					

Exhibit 4 (Continued)

Adminstering Agency		Audit	Crosscutting Findings		Grant
Entity CFDA Number	Total	Report Acceptable	Non- federal	Federal	Non- compliance
COOK COUNTY		Yes	Yes		
CFDA 10.557	18,393				
CFDA 93.283	29,967				
CFDA 93.994	4,767				
_	53,127				
LAKE COUNTY		Yes	Yes		
CFDA 10.557	35,608				
CFDA 66.032	680				
CFDA 93.051	934				
CFDA 93.283	31,634				
CFDA 93.558	5,841				
CFDA 93.994	10,162				
	84,859				
ST LOUIS COUNTY		Yes	Yes		
CFDA 10.557	592,311				
CFDA 93.051	2,127				
CFDA 93.268	6,800				
CFDA 93.283	229,988				
CFDA 93.558	343,566				
CFDA 93.994	247,550				
	1,422,342				
CARVER-SCOTT EDUCATIONAL COOP					
ISD 0112 EASTERN CARVER CO (CHASK	KA)	Yes	Yes		
CFDA 84.078	24,974				
ISD 0278 ORONO		Yes			
CFDA 84.048 ==	6,924				
ISD 0280 RICHFIELD		Yes			
CFDA 84.048	37,509				
=					
ISD 0719 PRIOR LAKE - SAVAGE		Yes	Yes		
CFDA 84.048	7,265				
ISD 0720 SHAKOPEE		Yes	Yes		
CFDA 84.048	25,470				

Exhibit 4 (Continued)

Adminstering Agency		Audit		cutting lings	Grant
Entity CFDA Number	Total	Report Acceptable	Non- federal	Federal	Non- compliance
CEDAR RIVERSIDE					
EL COLEGIO CHARTER SCHOOL		Yes	Yes		
CFDA 84.365	3,804				
CENTRACARE HLTH SYS/ST CLOUD HOS	PITAL				
ALLINA HEALTH SYSTEM		Yes	Yes		
CFDA 93.889	8,203				
ISANTI COUNTY		Yes	Yes		
CFDA 93.003	20,000				
CENTRAL LAKES EDUCATION DISTRICT					
ISD 2364 BELGRADE-BROOTEN-ELRO		Yes	Yes		
CFDA 84.048	5,844				
CENTRAL MN COUNCIL ON AGING					
GRANT COUNTY		Yes	Yes		
CFDA 93.044	14,000				
SHERBURNE COUNTY		Yes	Yes		
CFDA 93.044	7,635				
STEARNS COUNTY		Yes	Yes		
CFDA 93.044	4,774				
TODD COUNTY		Yes	Yes		
CFDA 93.044	9,620				
WADENA COUNTY		Yes	Yes		
CFDA 93.044	5,927				
CENTRAL MN JOBS AND TRAINING					
ISD 0347 WILLMAR		Yes			
CFDA 17.259	2,103				
ISD 0728 ELK RIVER		Yes	Yes		
CFDA 17.259	1,776				

Exhibit 4 (Continued)

Adminstering Agency		Audit		cutting dings	Grant	
Entity CFDA Number	Total	Report Acceptable	Non- federal Fed	Federal	Non- compliance	
ISD 2396 ATWATER-COSMOS-GROVE C	CITY	Yes	Yes			
CFDA 17.259 ARRA =	6,396					
CENTRAL MN MENTAL HEALTH CENTER						
TRI-COUNTY ACTION PROGRAM, INC		Yes				
CFDA 93.104	49,000					
CHILDREN'S HOSPITAL OF BOSTON						
PACER CENTER, INC		Yes				
CFDA 84.133	15,109					
CITY OF AMBOY						
MN VALLEY ACTION COUNCIL		Yes				
CFDA 14.228	138,327					
CITY OF ARLINGTON						
MN VALLEY ACTION COUNCIL		Yes				
CFDA 14.228 =	17,758					
CITY OF BIG FALLS						
KOOTASCA COMM ACTION INC		Yes	Yes			
CFDA 14.228	15,383					
CITY OF COLERAINE						
KOOTASCA COMM ACTION INC		Yes	Yes			
CFDA 14.228	34,023					
CITY OF DULUTH						
ARROWHEAD ECON OPPORTUNITY AC	GCY	Yes				
CFDA 14.218	236,729					
CITY OF EAGLE LAKE						
MN VALLEY ACTION COUNCIL		Yes				
CFDA 14.228	53,799					

Exhibit 4 (Continued)

Adminstering Agency Entity CFDA Number		Audit		cutting lings	Grant
	Total	Total Report Acceptable	Non- federal	Federal	Non- compliance
CITY OF EDEN PRAIRIE					
CAP OF SUBURBAN HENNEPIN		Yes	Yes		
CFDA 14.218	18,812				
CITY OF EDINA					
CITY OF RICHFIELD		Yes	Yes		
CFDA 20.601	11,563				
CITY OF EFFIE					
KOOTASCA COMM ACTION INC		Yes	Yes		
CFDA 14.228	17,967				
CITY OF FARIBAULT					
MN VALLEY ACTION COUNCIL		Yes			
CFDA 14.228	6,047				
CITY OF INTERNATIONAL FALLS					
KOOTASCA COMM ACTION INC		Yes	Yes		
CFDA 14.228	20,103				
CITY OF JACKSON					
SW MN HOUSING PARTNERSHIP		Yes	Yes		Yes
CFDA 14.228	441,461				
CITY OF JEFFERS					
SW MN HOUSING PARTNERSHIP		Yes	Yes		Yes
CFDA 14.228	28,117				
CITY OF MAPLE GROVE					
CITY OF PLYMOUTH		Yes	Yes		
CFDA 20.600	7,240				
CITY OF MINNEAPOLIS					
AFRICAN COMMUNITY SERVICES		Yes	Yes		
CFDA 93.283	21,843				
HENNEPIN COUNTY		Yes	Yes	Yes	
CFDA 93.111	86,834				

Exhibit 4 (Continued)

Adminstering Agency		Audit	Crosscutting Findings		Grant	
Entity CFDA Number	Total	Report Acceptable	Non- federal	Federal	Non- compliance	
CFDA 93.926	100,367 187,201					
RAMSEY COUNTY		Yes	Yes			
CFDA 14.900 CFDA 14.901	7,103 24,638 31,741	1 00	1 00			
RESOURCE INC		Yes		Yes		
CFDA 14.218 CFDA 17.258 CFDA 17.259 CFDA 17.260	142,825 75,651 238,469 27,625 484,570					
RESOURCES FOR CHILD CARING INC		Yes				
CFDA 93.283 CFDA 14.218	26,576 7,816 34,392					
SSD 1 MINNEAPOLIS		Yes	Yes			
CFDA 16.548 CFDA 17.259 CFDA 93.283	29,005 24,190 150,662 203,857					
YMCA OF METROPOLITAN MINNEAP CFDA 14.244	OLIS 7,429	Yes	Yes			
CITY OF MINNETONKA						
CAP OF SUBURBAN HENNEPIN		Yes	Yes			
CFDA 14.218	84,154	1 05	105			
CITY OF MONTEVIDEO						
SW MN HOUSING PARTNERSHIP		Yes	Yes		Yes	
CFDA 14.228	184,205	1 03	103		1 03	
CITY OF MOORHEAD						
CLAY COUNTY		Yes	Yes			
CFDA 16.579 CFDA 20.600 CFDA 20.608	36,000 6,554 5,594 48,148					

Exhibit 4 (Continued)

Adminstering Agency		Audit	Crosscutting Findings		Grant
Entity CFDA Number	Total	Report Acceptable	Non- federal	Federal	Non- compliance
CITY OF NEW ULM					
BROWN COUNTY		Yes	Yes		
CFDA 20.601	10,672				
WATONWAN COUNTY		Yes	Yes		
CFDA 20.600	12,698				
CITY OF PIPESTONE					
SW MN HOUSING PARTNERSHIP		Yes	Yes		Yes
CFDA 14.228	628,984				
CITY OF PLYMOUTH					
CAP OF SUBURBAN HENNEPIN		Yes	Yes		
CFDA 14.218	15,000				
CITY OF REDWOOD FALLS					
WESTERN COMMUNITY ACTION INC		Yes			
CFDA 14.228	14,181				
CITY OF ROCHESTER					
CHILD CARE RESOURCE & REFERRAL	L INC	Yes			
CFDA 14.218	7,582				
OLMSTED COUNTY		Yes	Yes		
CFDA 20.600	8,492				
CITY OF SLAYTON					
SW MN HOUSING PARTNERSHIP		Yes	Yes		Yes
CFDA 14.228	115				
CITY OF ST JAMES					
SW MN HOUSING PARTNERSHIP		Yes	Yes		Yes
CFDA 14.228	195,719				
CITY OF ST LOUIS PARK					
CAP OF SUBURBAN HENNEPIN		Yes	Yes		
CFDA 14.218	58,028				

Exhibit 4 (Continued)

Adminstering Agency		Audit		cutting lings	Grant
Entity CFDA Number	Total	Report Acceptable	Non- federal	Federal	Non- compliance
CITY OF ST PAUL					
ISD 0625 ST PAUL		Yes	Yes		
CFDA 16.710	229				
RAMSEY COUNTY		Yes	Yes		
CFDA 14.218	82,031				
CITY OF STEPHEN					
NORTHWEST COMMUNITY ACTION I	NC	Yes			
CFDA 14.228	6,181				
CITY OF TACONITE					
KOOTASCA COMM ACTION INC		Yes	Yes		
CFDA 14.228	20,995				
CITY OF TAUNTON					
WESTERN COMMUNITY ACTION INC		Yes			
CFDA 14.228	170,308				
CITY OF TRACY					
SW MN HOUSING PARTNERSHIP		Yes	Yes		Yes
CFDA 14.228	122,428				
CITY OF TRUMAN					
MN VALLEY ACTION COUNCIL		Yes			
CFDA 14.228	27,914				
CITY OF WATERVILLE					
MN VALLEY ACTION COUNCIL		Yes			
CFDA 14.228	444				
CITY OF WINDOM					
SW MN HOUSING PARTNERSHIP		Yes	Yes		Yes
CFDA 14.228	115				

Exhibit 4 (Continued)

Adminstering Agency		Audit	Crosscutting Findings		Grant	
Entity CFDA Number	Total	Report Acceptable	Non- federal	Federal	Non- compliance	
CITY OF WORTHINGTON						
SW MN HOUSING PARTNERSHIP		Yes	Yes		Yes	
CFDA 14.228	241,864					
CLAY COUNTY						
MARSHALL COUNTY		Yes	Yes			
CFDA 97.067	37,108					
CLAY WILKIN CHS						
WILKIN COUNTY		Yes	Yes			
CFDA 10.557	26,708					
CFDA 93.283	24,944					
CFDA 93.558	2,406					
CFDA 93.994	11,444					
- -	65,502					
CLEAR CORPS USA						
SUSTAINABLE RESOURCES CENTER		Yes	Yes			
CFDA 94.006	49,253					
CLEARWATER COUNTY						
BELTRAMI COUNTY		Yes	Yes			
CFDA 10.557	291,208					
CFDA 93.283	57,668					
CFDA 93.994	53,498					
CFDA 93.558	41,790					
=	444,164					
COLLEGE OF ST CATHERINE						
CITY OF ST PAUL		Yes	Yes			
CFDA 45.313	54,474					
COMM HLTH INFO COLLABORATIVE - DU	JLUTH					
TODD COUNTY		Yes	Yes			
CFDA 93.268	1,832					
CFDA 93.283	39,697					
CFDA 93.558	34,101					
CFDA 93.563	440,723					
CFDA 93.566	458					
CFDA 93.596	39,990					
CFDA 93.645	16,809					
CFDA 93.658	147,228					

Exhibit 4 (Continued)

Adminstering Agency		Audit	Cross Find	Grant	
Entity		Report	Non-	-	Non-
CFDA Number	Total	Acceptable	federal	Federal	compliance
CFDA 93.667	192,343				
CFDA 93.607 CFDA 93.674	2,269				
CFDA 93.074 CFDA 93.767	1,155				
CFDA 93.707 CFDA 93.778	667,361				
CFDA 93.778 CFDA 93.958	7,194				
CFDA 93.938 CFDA 93.994	35,100				
CFDA 95.994	1,626,260				
WADENA COUNTY		Yes	Yes		
CFDA 93.268	6,656				
CORPORTATION FOR SUPPORTIVE HOUS	SING				
SW MN HOUSING PARTNERSHIP		Yes	Yes		
CFDA 10.446	31,037				
COTTONWOOD COUNTY					
SW MN OPPORTUNITY COUNCIL		Yes			
CFDA 93.778	88,116	105			
DALVOTA COOTT CDA 14					
DAKOTA - SCOTT SDA 14		37	<b>V</b> 7		
SCOTT COUNTY	124 001	Yes	Yes		
CFDA 17.258	134,891				
CFDA 17.259	167,140				
CFDA 17.260	205,148				
	507,179				
DAKOTA CO COMMUNITY DEVELPMT A	GCY				
ANOKA COUNTY		Yes	Yes		
CFDA 14.239	638,516				
CITY OF BURNSVILLE		Yes			
CFDA 14.218	160,564				
0.2.1 1.12.10	=====				
RAMSEY COUNTY		Yes	Yes		
CFDA 14.239	701,054				
DAKOTA COUNTY					
DAKOTA CO COMMUNITY DEVELPM	IT AGC	Yes			
CFDA 14.218	1,594,809				
CFDA 14.228	887,188				

Exhibit 4 (Continued)

Adminstering Agency		Audit		Crosscutting Findings	
Entity CFDA Number	Total	Report Acceptable	Non- federal	Federal	Non- compliance
CFDA 14.239	1,082,746				
	3,564,743				
RESOURCE INC		Yes		Yes	
CFDA 93.558	712,000				
DENVER HEALTH					
MPLS MEDICAL RESEARCH FOUND	ATION	Yes			
CFDA 93.065	218,720				
EAST RANGE SECONDARY TECHNICAL	CTR				
ISD 2142 ST LOUIS COUNTY		Yes	Yes	Yes	
CFDA 84.048	10,959				
ENTERPRISE COMMUNITY PARTNERS,	INC.				
SW MN HOUSING PARTNERSHIP		Yes	Yes		
CFDA 14.252	5,883				
FAIRVIEW RIVERSIDE MEDICAL CENT	ER				
ALLINA HEALTH SYSTEM		Yes	Yes		
CFDA 93.226	10,708				
FAMILY HOUSING FUND					
PERSPECTIVES INC		Yes			
CFDA 14.231	200,000				
FARIBAULT COUNTY HRA					
MN VALLEY ACTION COUNCIL		Yes			
CFDA 14.871	295,674				
FERGUS FALLS SPEC ED COOP					
ISD 0544 FERGUS FALLS		Yes			
CFDA 84.027	3,926				
FOND DU LAC BAND OF CHIPPEWA					
ISD 0709 DULUTH		Yes	Yes		
CFDA 15.130	26,304				

Exhibit 4 (Continued)

Adminstering Agency		Audit	Crosscuttin Findings		Grant
Entity CFDA Number	Total	Report Acceptable	Non- federal	Federal	Non- compliance
FRESHWATER EDUCATION DISTRICT					
ISD 0001 AITKIN		Yes	Yes		
CFDA 84.048	8,629				
ISD 0549 PERHAM		Yes	Yes		
CFDA 84.027	18,936				
GREAT LAKES INDIAN FISH & W COMM					
FOND DU LAC BAND OF CHIPPEWA		Yes			
CFDA 15.039	54,129				
MILLE LACS BAND OF CHIPPEWA IN	DIANS	Yes	Yes		
CFDA 15.039	74,175				
GREATER MPLS COUNCIL OF CHURCHE	ZS				
ANOKA COUNTY COMM ACTION PRO	OG INC	Yes	Yes		
CFDA 93.044	45,973				
MN VALLEY ACTION COUNCIL		Yes			
CFDA 93.009	21,105				
HENNEPIN COUNTY					
ALLINA HEALTH SYSTEM		Yes	Yes		
CFDA 93.914 CFDA 93.889	269,183 145,467 414,650				
CAP OF SUBURBAN HENNEPIN		Yes	Yes		
CFDA 14.218	30,578				
CARVER COUNTY		Yes	Yes		
CFDA 17.258	10,804				
CFDA 17.259	7,240				
CFDA 17.260	117,099 135,143				
CITY OF BLOOMINGTON		Yes	Yes		
CFDA 97.042	89,010				

Exhibit 4 (Continued)

Adminstering Agency		Audit	Crosscutting Findings		Grant
Entity CFDA Number	Total	Report Acceptable	Non- federal	Federal	Non- compliance
CITY OF MINNEAPOLIS		Yes	Yes		
CFDA 14.905	446,247				
CFDA 16.738	226,101				
CFDA 66.951	124,002				
CFDA 93.558	498,889				
CFDA 97.042	84,233 1,379,472				
CITY OF PLYMOUTH		Yes	Yes		
CFDA 16.738	4,087				
CITY OF RICHFIELD		Yes	Yes		
CFDA 14.218	33,000	105	1 05		
CFDA 16.738	23,299				
	56,299				
LIFETRACK RESOURCES		Yes	Yes		
CFDA 93.558	328,602				
MPLS MEDICAL RESEARCH FOUNDA	ATION	Yes			
CFDA 93.914	605,225				
PERSPECTIVES INC		Yes			
CFDA 14.239	710,000				
CFDA 14.218	100,474				
	810,474				
RAMSEY COUNTY		Yes	Yes		
CFDA 14.900	500,272				
CFDA 93.135	184,407				
CFDA 93.928	4,694 689,373				
RESOURCE INC		Yes		Yes	
CFDA 17.258	46,183				
CFDA 17.260	522,819				
CFDA 93.558	3,796,439				
	4,365,441				
SSD 1 MINNEAPOLIS		Yes	Yes		
CFDA 93.558	408,381				

Exhibit 4 (Continued)

Adminstering Agency		Audit	Crosscutting Findings		Grant	
Entity CFDA Number	Total	Report Acceptable	Non- federal	Federal	Non- compliance	
HIAWATHA VALLEY RC&D ASSOCIATIO	)N					
DODGE COUNTY		Yes	Yes			
CFDA 66.460	7,350					
WABASHA COUNTY		Yes	Yes			
CFDA 66.460	23,130					
WINONA COUNTY		Yes	Yes			
CFDA 66.460	26,250					
HUMAN SERV OF FARIBAULT & MARTIN	N CO					
MN VALLEY ACTION COUNCIL		Yes				
CFDA 10.551	7,020					
CFDA 93.558	294,643					
	301,663					
INSTITUTE FOR EDUCATIONAL LEADER	RSHIP, INC.					
ALLINA HEALTH SYSTEM	,	Yes	Yes			
CFDA 93.000	5,980					
INTERMEDIATE SCHOOL DISTRICT 287						
ISD 0015 ST FRANCIS		Yes				
CFDA 84.048	12,876					
ISD 0271 BLOOMINGTON		Yes	Yes			
CFDA 84.048	63,232					
ISD 0272 EDEN PRAIRIE		Yes	Yes	Yes		
CFDA 84.048	37,659					
CFDA 84.027	11,090					
	48,749					
ISD 0273 EDINA		Yes				
CFDA 84.048	21,915					
ISD 0276 MINNETONKA		Yes	Yes			
CFDA 84.181	27,969					
CFDA 84.048	16,932					
	44,901					

Exhibit 4 (Continued)

Adminstering Agency Entity CFDA Number		Audit	Crosscutting Findings		Grant
	Total	Report Acceptable	Non- federal	Federal	Non- compliance
ICD 0277 WESTONIA		Yes	Yes		
ISD 0277 WESTONKA CFDA 84.048	8,758	i es	res		
CIDA 04.040					
ISD 0279 OSSEO		Yes	Yes		
CFDA 84.048	149,368				
ISD 0281 ROBBINSDALE		Yes	Yes		
CFDA 84.038	96,272				
ISD 0283 ST LOUIS PARK		Yes	Yes		
CFDA 84.002	44,838				
CFDA 84.048	27,258				
	72,096				
ISD 0284 WAYZATA		Yes	Yes		Yes
CFDA 84.048	490,798				
CFDA 84.181	211,986				
CFDA 84.361	32,208				
	734,992				
ISD 0286 BROOKLYN CENTER		Yes	Yes		
CFDA 84.048	21,239				
INTERMEDIATE SCHOOL DISTRICT 916					
ISD 0016 SPRING LAKE PARK		Yes			
CFDA 84.048	22,737				
ISD 0624 WHITE BEAR LAKE		Yes	Yes		
CFDA 84.048	38,246				
ISD 0831 FOREST LAKE		Yes	Yes		
CFDA 84.048	28,525				
ISD 0832 MAHTOMEDI		Yes	Yes		
CFDA 84.048	10,669				
INTERMEDIATE SCHOOL DISTRICT 917					
ISD 0012 CENTENNIAL		Yes			
CFDA 84.048	21,283				

Exhibit 4 (Continued)

Entity	Adminstering Agency		Audit	Crosscutting Findings		Grant
SED 0192 FARMINGTON		Total	Report		Federal	Non- compliance
ISD 0192 FARMINGTON	ISD 0191 BURNSVILLE-EAGAN-SAV	AGE	Yes			
SED 0194 LAKEVILLE	CFDA 84.181	47,120				
ISD 0194 LAKEVILLE	ISD 0192 FARMINGTON		Yes	Yes		
CFDA 84.181	CFDA 84.048	24,430				
SECTION   ST PAUL   ST P	ISD 0194 LAKEVILLE		Yes			
93,753     ISD 0197 W ST PAUL-MNDTA HGTS-EAGAN   Yes   Yes     CFDA 84.048   23,000     CFDA 84.181   20,978     43,978     ISD 0199 INVER GROVE HEIGHTS   Yes   Yes     CFDA 84.181   21,470     ISD 0200 HASTINGS   Yes   Yes     CFDA 84.181   12,404     ISD 0280 RICHFIELD   Yes     CFDA 84.048   4,256     SSD 6 SOUTH ST PAUL   Yes   Yes     CFDA 84.048   21,034     CFDA 84.048   21,034     43,354     NTERNATIONAL WATER INSTITUTE     ISD 0593 CROOKSTON   Yes     CFDA 47.076   6,020     SANTI COUNTY   Yes   Yes   Yes     CHISAGO COUNTY   Yes   Yes   Yes     Yes   Yes   Yes   Yes     CFDA 47.076   6,020     SANTI COUNTY   Yes   Yes   Yes     CFDA 47.076   6,020     CFDA 47.076   4,020     CFDA 47.076   6,020     CFDA 47.076   4,020     CFDA 47.076   4,020     CFDA 47.076   6,020     CFDA 47.076   6,020     CFDA 47.076   4,020     CFDA 47.076     CFDA 47.076   4,020     CFDA 47.076   4,020     CFDA 47.076	CFDA 84.181	41,286				
93,753     ISD 0197 W ST PAUL-MNDTA HGTS-EAGAN   Yes   Yes     CFDA 84.048   23,000     CFDA 84.181   20,978     43,978     ISD 0199 INVER GROVE HEIGHTS   Yes   Yes     CFDA 84.181   21,470     ISD 0200 HASTINGS   Yes   Yes     CFDA 84.181   12,404     ISD 0280 RICHFIELD   Yes     CFDA 84.048   4,256     SSD 6 SOUTH ST PAUL   Yes   Yes     CFDA 84.048   21,034     43,354     NTERNATIONAL WATER INSTITUTE     ISD 0593 CROOKSTON   Yes     CFDA 47.076   6,020     SANTI COUNTY   Yes   Yes   Yes     CHISAGO COUNTY   Yes   Yes   Yes     CFDA 94.048   21,034     6,020   47.076   6,020     SANTI COUNTY   Yes   Yes   Yes     CFDA 94.048   47.076   6,020     CFDA 94.076   6,020     CFDA 94.076   9,020     CFDA 94.076   9,020	CFDA 84.048					
CFDA 84.048 CFDA 84.181  CFDA 84.181  ISD 0199 INVER GROVE HEIGHTS CFDA 84.181  ISD 0200 HASTINGS CFDA 84.181  ISD 0280 RICHFIELD CFDA 84.048  SSD 6 SOUTH ST PAUL CFDA 84.048  CFDA 97.076  CFDA 97.076		93,753				
CFDA 84.181	ISD 0197 W ST PAUL-MNDTA HGTS-	EAGAN	Yes	Yes		
CFDA 84.181	CFDA 84.048	23,000				
A3,978	CFDA 84.181					
SECTION   SECT						
SECTION   SECT	ISD 0199 INVER GROVE HEIGHTS		Yes	Yes		
ISD 0200 HASTINGS		21,470				
12,404						
ISD 0280 RICHFIELD	ISD 0200 HASTINGS		Yes	Yes		
SSD 6 SOUTH ST PAUL   Yes   Yes	CFDA 84.181	12,404				
SSD 6 SOUTH ST PAUL   Yes   Yes	ICD 0200 DICHEIEI D		Vac			
SSD 6 SOUTH ST PAUL  CFDA 84.181  CFDA 84.048  21,034  43,354   NTERNATIONAL WATER INSTITUTE  ISD 0593 CROOKSTON  CFDA 47.076  SANTI COUNTY  CHISAGO COUNTY  Yes  Yes  Yes  Yes  Yes  Yes		4.256	res			
CFDA 84.181       22,320         CFDA 84.048       21,034         43,354         NTERNATIONAL WATER INSTITUTE         ISD 0593 CROOKSTON       Yes         CFDA 47.076       6,020         SANTI COUNTY         CHISAGO COUNTY       Yes         Yes       Yes	CFDA 84.048	=======================================				
CFDA 84.048       21,034 / 43,354         NTERNATIONAL WATER INSTITUTE         ISD 0593 CROOKSTON       Yes         CFDA 47.076       6,020         SANTI COUNTY         CHISAGO COUNTY       Yes         Yes       Yes	SSD 6 SOUTH ST PAUL		Yes	Yes		
CFDA 84.048       21,034 / 43,354         NTERNATIONAL WATER INSTITUTE         ISD 0593 CROOKSTON       Yes         CFDA 47.076       6,020 / 6,020         SANTI COUNTY         CHISAGO COUNTY       Yes       Yes		22,320				
NTERNATIONAL WATER INSTITUTE  ISD 0593 CROOKSTON Yes  CFDA 47.076 6,020  SANTI COUNTY  CHISAGO COUNTY Yes Yes	CFDA 84.048	21,034				
ISD 0593 CROOKSTON Yes		43,354				
ISD 0593 CROOKSTON Yes	NTERNATIONAL WATER INSTITUTE					
SANTI COUNTY CHISAGO COUNTY Yes Yes			Yes			
CHISAGO COUNTY Yes Yes	CFDA 47.076	6,020				
CHISAGO COUNTY Yes Yes	SANTI COUNTY					
			Yes	Ves		
CFDA 20 509 193 747	CFDA 20.509	193,747	103	1 05		

Exhibit 4 (Continued)

Adminstering Agency		Audit	Crosscutting Findings		Grant	
Entity CFDA Number	Total	Report Acceptable	Non- federal	Federal	Non- compliance	
ISD 0011 ANOKA-HENNEPIN						
ISD 0015 ST FRANCIS		Yes				
CFDA 84.365	17,991					
ISD 0477 PRINCETON		Yes	Yes			
CFDA 84.048	13,443					
ISD 0014 FRIDLEY						
ISD 0013 COLUMBIA HEIGHTS		Yes	Yes			
CFDA 84.048	24,305					
ISD 0621 MOUNDS VIEW		Yes				
CFDA 84.048	46,447					
ISD 0051 FOLEY						
ISD 0742 ST CLOUD		Yes	Yes			
CFDA 84.318	7,676					
ISD 0094 CLOQUET						
ISD 0704 PROCTOR		Yes	Yes			
CFDA 84.027	215,195					
ISD 0181 BRAINERD						
ISD 0001 AITKIN		Yes	Yes			
CFDA 84.027	8,212					
ISD 0182 CROSBY		Yes	Yes			
CFDA 84.027	10,155					
CFDA 84.048	8,877 19,032					
ISD 0192 FARMINGTON						
ISD 0200 HASTINGS		Yes	Yes			
CFDA 84.010	3,882					
ISD 0196 ROSEMOUNT-APPLE VALLEY-E	CAGAN					
ISD 0191 BURNSVILLE-EAGAN-SAVA	AGE	Yes				
CFDA 84.048	51,903					

Exhibit 4 (Continued)

Adminstering Agency		Audit	Cross Find	Grant	
Entity CFDA Number	Total	Report Acceptable	Non- federal	Federal	Non- compliance
ISD 0280 RICHFIELD					
ISD 0273 EDINA		Yes			
CFDA 84.181	67,736				
ISD 0309 PARK RAPIDS					
ISD 0025 PINE POINT (PONSFORD)		Yes	Yes	Yes	
CFDA 84.027	16,676				
ISD 0465 LITCHFIELD					
ISD 0466 DASSEL-COKATO		Yes			
CFDA 84.048	14,299				
ISD 2396 ATWATER-COSMOS-GROVE	CITY	Yes	Yes		
CFDA 84.048	6,847				
ISD 0466 DASSEL-COKATO					
MEEKER-WRIGHT SPECIAL ED COOP		Yes			
CFDA 84.013	45,923				
ISD 0492 AUSTIN					
ISD 0241 ALBERT LEA		Yes			
CFDA 84.048	34,910				
ISD 0535 ROCHESTER					
ZUMBRO EDUCATION DISTRICT		Yes	Yes	Yes	
CFDA 84.048	41,772				
ISD 0593 CROOKSTON					
POLK COUNTY		Yes	Yes		
CFDA 84.173	27,155				
ISD 0621 MOUNDS VIEW					
ISD 0834 STILLWATER		Yes			
CFDA 84.048	22,514				

Exhibit 4 (Continued)

Adminstering Agency		Audit	Crosscutting Findings		Grant
Entity CFDA Number	Total	Report Acceptable	Non- federal	Federal	Non- compliance
ISD 0622 N ST PAUL-MAPLEWOOD-OAKD	ALE				
ISD 0834 STILLWATER		Yes			
CFDA 84.002	6,625				
ISD 0623 ROSEVILLE					
ISD 0621 MOUNDS VIEW		Yes			
CFDA 84.184	263,830				
ISD 0622 N ST PAUL-MAPLEWOOD-OA	AKDAL	Yes	Yes		
CFDA 84.184	356,276				
ISD 0624 WHITE BEAR LAKE		Yes	Yes		Yes
CFDA 84.184	257,995				
ISD 0625 ST PAUL					
LIFETRACK RESOURCES		Yes	Yes		
CFDA 93.576	38,567				
ISD 0704 PROCTOR					
ISD 0381 LAKE SUPERIOR (TWO HARI		Yes	Yes		
CFDA 84.318	8,326				
ISD 0706 VIRGINIA					
ISD 0361 INTERNATIONAL FALLS		Yes	Yes		
CFDA 84.048	6,536				
ISD 0712 MOUNTAIN IRON - BUHL		Yes	Yes		
CFDA 84.027	126,523				
CFDA 84.173	876				
CFDA 84.048	1,347 128,746				
ISD 2711 MESABI EAST SCHOOLS (AU	JRORA)	Yes	Yes		
CFDA 84.027	158,446				
CFDA 84.048	2,775				
	161,221				

Exhibit 4 (Continued)

Adminstering Agency		Audit		cutting dings	Grant
Entity CFDA Number	Total	Report Acceptable	Non- federal	Federal	Non- compliance
ISD 0709 DULUTH					
ISD 0381 LAKE SUPERIOR (TWO HARE	ORS)	Yes	Yes		
CFDA 84.048	6,335				
ISD 0700 HERMANTOWN		Yes	Yes		
CFDA 84.048	12,318				
ISD 0704 PROCTOR		Yes	Yes		
CFDA 84.048	4,773				
ISD 0831 FOREST LAKE					
ISD 0622 N ST PAUL-MAPLEWOOD-OA	KDAL	Yes	Yes		
CFDA 84.181	16,462				
ISD 0834 STILLWATER		Yes			
CFDA 84.181	26,750				
ISD 0911 CAMBRIDGE					
ISD 0912 MILACA		Yes	Yes		
CFDA 84.027	255,774				
CFDA 84.173	7,362				
CFDA 84.181	7,260				
=	270,396				
ISD 0912 MILACA					
ISD 0480 ONAMIA		Yes	Yes		
CFDA 84.048	12,663				
ISD 2142 ST LOUIS COUNTY					
ISD 0707 NETT LAKE		Yes			
CFDA 84.060	8,325	- •0			
=					
ISD 2170 STAPLES - MOTLEY					
FRESHWATER EDUCATION DISTRICT		Yes	Yes		
CFDA 84.186	12,659				
CFDA 84.367	13,591				
_	26,250				

Exhibit 4 (Continued)

Adminstering Agency		Audit	Crosscutting Findings		Grant	
Entity CFDA Number	Total	Report Acceptable	Non- federal	Federal	Non- compliance	
ISD 2396 ATWATER-COSMOS-GROVE CITY	Y					
ISD 0317 DEER RIVER		Yes	Yes			
CFDA 84.027	99,158					
ITASCA CO FAMILY SERVICES COLLABO	RATIVE					
ISD 0318 GRAND RAPIDS		Yes				
CFDA 84.048	33,133					
ITASCA COUNTY						
ISD 0318 GRAND RAPIDS		Yes				
CFDA 10.665	214,010					
KANABEC PINE CHS						
KANABEC COUNTY		Yes	Yes			
CFDA 10.557	103,616					
CFDA 93.283	35,027					
CFDA 93.994	20,766					
=	159,409					
PINE COUNTY		Yes	Yes			
CFDA 10.557	116,821					
CFDA 93.283	27,326					
CFDA 93.994	42,738					
	186,885					
KANDIYOHI COUNTY						
HEARTLAND COMMUNITY ACTION A	GCY	Yes				
CFDA 93.667	54,009					
CFDA 97.024	3,712					
- -	57,721					
LAC QUI PARLE COUNTY						
SW MN HOUSING PARTNERSHIP		Yes	Yes		Yes	
CFDA 14.228	115					
LAKE COUNTY						
ARROWHEAD ECON OPPORTUNITY A	GCY	Yes				
CFDA 14.228	28,299					

Exhibit 4 (Continued)

Adminstering Agency		Audit	Cross Find	Grant	
Entity CFDA Number	Total	Report Acceptable	Non- federal	Federal	Non- compliance
LAKE OF THE WOODS COUNTY					
NORTHWEST COMMUNITY ACTION	INC	Yes			
CFDA 14.228	21,272				
LAKES CRISIS CENTER					
ISD 0022 DETROIT LAKES		Yes	Yes		
CFDA 93.590	27,963				
LE SUEUR CO HRA					
MN VALLEY ACTION COUNCIL		Yes			
CFDA 14.871	414,369				
LE SUEUR COUNTY					
MN VALLEY ACTION COUNCIL		Yes			
CFDA 10.551	2,303				
CFDA 93.558	184,245 186,548				
LEECH LAKE RESERVATION BUS COM	M				
ISD 0031 BEMIDJI		Yes			
CFDA 15.130	3,778				
LOCAL INITIATIVES SUPPORT CORPOR	RATION				
SW MN HOUSING PARTNERSHIP		Yes	Yes		
CFDA 14.218	50,799				
LYON COUNTY					
SW MN PIC		Yes	Yes		
CFDA 10.561	39,836				
CFDA 93.558	1,150,066 1,189,902				
MAHNOMEN COUNTY					
WHITE EARTH RESERVATION		Yes			
CFDA 16.540	5,932				
MAYO FOUNDATION FOR MEDICAL ED	UCATION AND I	RESEARCH			
ALLINA HEALTH SYSTEM		Yes	Yes		
CFDA 93.395	57,250				
CFDA 93.399	20,000				

Exhibit 4 (Continued)

Adminstering Agency		Audit	Crosscutting Findings		Grant
Entity CFDA Number	Total	Report Acceptable	Non- federal	Federal	Non- compliance
CFDA 93.889	16,500				
	93,750				
BOIS FORTE RES BUS COMM		Yes	Yes		
CFDA 93.399	9,283				
FREEBORN COUNTY		Yes	Yes		
CFDA 93.889	46,206				
MC LEOD COUNTY					
HEARTLAND COMMUNITY ACTION	AGCY	Yes			
CFDA 97.024	6,865				
MEEKER-MCLEOD-SIBLEY CHS					
MC LEOD COUNTY		Yes	Yes		
CFDA 10.557	156,947				
CFDA 16.729	30,838				
CFDA 93.283	42,722				
CFDA 93.959	38,971				
CFDA 93.994	32,908				
	302,386				
MEEKER COUNTY		Yes	Yes		
CFDA 10.557	130,594				
CFDA 66.032	8,021				
CFDA 93.276	26,052				
CFDA 93.283	29,108				
CFDA 93.558	13,475				
CFDA 93.994	22,701				
	229,951				
SIBLEY COUNTY		Yes	Yes		
CFDA 66.032	1,409				
CFDA 93.283	30,140				
CFDA 93.558	20,015				
CFDA 93.778	13,705				
CFDA 93.994	14,979				
	80,248				
MEEKER-WRIGHT SPECIAL ED COOP					
ISD 0347 WILLMAR		Yes			
CFDA 84.027	356,662				

Exhibit 4 (Continued)

Adminstering Agency		Audit	Cross Find	Grant	
Entity CFDA Number	Total	Report Acceptable	Non- federal	Federal	Non- compliance
CFDA 84.173	32,533				
	389,195				
ISD 0465 LITCHFIELD		Yes	Yes		
CFDA 84.027	122,227				
CFDA 84.173	17,451				
CFDA 84.027	692				
_	140,370				
ISD 0466 DASSEL-COKATO		Yes			
CFDA 84.027	165,507				
CFDA 84.173	12,258				
_	177,765				
ISD 0876 ANNANDALE		Yes	Yes		
CFDA 84.027	204,496				
CFDA 84.173	22,827				
-	227,323				
=	221,323				
MEEKER COUNTY		Yes	Yes		
CFDA 84.181	2,603				
METRO AREA AGENCY ON AGING					
AMHERST H. WILDER FOUNDATION		Yes	Yes		
CFDA 93.043	70.717	1 68	1 68		
CFDA 93.043	70,717				
ANOKA COUNTY		Yes	Yes		
	55,000	res	res		
CFDA 93.052 =	55,000				
ARROWHEAD ECON OPPORTUNITY A	GCY	Yes			
CFDA 93.052	28,520	1 65			
=					
CARVER COUNTY		Yes	Yes		
CFDA 93.043	50,000				
=					
SCOTT CARVER DAKOTA CAP AGENC		Yes			
CFDA 93.044	68,985				
	222 167				
CFDA 93.045	223,167				
CFDA 93.045 CFDA 93.053	57,214				

Exhibit 4 (Continued)

Adminstering Agency		Audit	Crosscutting Findings		Grant
Entity CFDA Number	Total	Report Acceptable	Non- federal	Federal	Non- compliance
METROPOLITAN COUNCIL					
ANOKA COUNTY		Yes	Yes		
CFDA 20.507	164,332				
CFDA 20.516	97,114				
	261,446				
CITY OF MINNEAPOLIS		Yes	Yes		Yes
CFDA 20.507	4,988,097				
CFDA 20.507	333,843				
	5,321,940				
CITY OF MOORHEAD		Yes	Yes		
CFDA 20.516	3,445	1 03	1 03		
3					
DAKOTA COUNTY		Yes	Yes		
CFDA 20.500	486,159	res	res		
CFDA 20.500	400,139				
RAMSEY COUNTY		Yes	Yes		
CFDA 20.507	486,939				
MID STATE EDUCATION DISTRICT					
ISD 0480 ONAMIA		Yes	Yes		
CFDA 84.027	127,619				
•					
MID-MINNESOTA DEVELOPMENT COMM	I				
RENVILLE COUNTY		Yes	Yes		
CFDA 93.044	14,126				
•					
MIDWEST SPECIAL ED COOP					
ISD 2364 BELGRADE-BROOTEN-ELRO	SA	Yes	Yes		
CFDA 84.027	61,161				
•					
ISD 2396 ATWATER-COSMOS-GROVE	CITY	Yes	Yes		
CFDA 84.027	139,779	103	105		
CFDA 84.173	325				
2-2 23	140,104				
MILLE LACS COUNTY					
BENTON COUNTY		Vaa	Vaa		
CFDA 20.600	5,669	Yes	Yes		
CFDA 20,000	3,009				

Exhibit 4 (Continued)

Adminstering Agency	Audit		Cross Find	Grant	
Entity CFDA Number	Total	Report Acceptable	Non- federal	Federal	Non- compliance
MN - DEPARTMENT OF AGRICULTURE					
BLUE EARTH COUNTY		Yes	Yes		
CFDA 10.572	800				
CITY OF BARRETT		Yes	Yes		
CFDA 10.760	527,733				
FARWELL KENSINGTON SANITARY I	DISTRI	Yes	Yes		
CFDA 10.760	1,015,662				
RAMSEY COUNTY		Yes	Yes		
CFDA 10.572	6,100				
WATONWAN COUNTY		Yes	Yes		
CFDA 10.572	300				
MN - DEPARTMENT OF COMMERCE					
ANOKA COUNTY COMM ACTION PRO	OG INC	Yes	Yes		
CFDA 81.042	241,721				
CFDA 93.568	2,789,795				
	3,031,516				
ARROWHEAD ECON OPPORTUNITY A	AGCY	Yes			
CFDA 81.042 ARRA	391,313				
CFDA 81.042	792,961				
CFDA 93.568	2,094,272				
	3,278,546				
BI-COUNTY COMM ACTION COUNCIL		Yes	Yes		
CFDA 93.568	476,295				
CFDA 81.042	237,671				
CFDA 93.568	106,006				
	819,972				
BOIS FORTE RES BUS COMM		Yes	Yes		
CFDA 81.042	12,189				
CFDA 93.568	88,267				
	100,456				
BROWN COUNTY		Yes	Yes		
CFDA 93.568	133,205				

Exhibit 4 (Continued)

Adminstering Agency		Audit	Crosscutting Findings		Grant
Entity CFDA Number	Total	Report Acceptable	Non- federal	Federal	Non- compliance
CAP OF SUBURBAN HENNEPIN		Yes	Yes		
CFDA 93.568	5,974,830				
CAP RAMSEY & WASHINGTON COU	NTIES	Yes			
CFDA 81.042	974,409				
CFDA 93.568	11,976,505 12,950,914				
CITY OF BUFFALO		Yes	Yes		
CFDA 93.568	76,989				
CITY OF GROVE CITY		Yes	Yes		
CFDA 93.568	6,554				
CITY OF ORTONVILLE		Yes	Yes		
CFDA 93.568	16,925				
CLEARWATER COUNTY		Yes	Yes		
CFDA 93.568	100,228				
DAKOTA CO COMMUNITY DEVELPM	IT AGC	Yes			
CFDA 81.042	302,310				
CFDA 81.042 ARRA	8,583				
CFDA 93.568	262,696 573,589				
FOND DU LAC BAND OF CHIPPEWA		Yes			
CFDA 81.042	3,418				
CFDA 93.568	55,495				
	58,913				
HEARTLAND COMMUNITY ACTION .	AGCY	Yes			
CFDA 81.042	188,262				
CFDA 93.568	2,015,010 2,203,272				
INTER-COUNTY COMMUNITY COUN	CIL	Yes			
CFDA 81.042	145,679				
CFDA 93.568	1,370,379 1,516,058				
KOOTASCA COMM ACTION INC		Yes	Yes		
CFDA 81.042	234,974				

Exhibit 4 (Continued)

Adminstering Agency	Findin		Crosscutting Findings		Grant
Entity CFDA Number	Total	Report Acceptable	Non- federal	Federal	Non- compliance
CFDA 93.568	824,538				
CLDA 75.500	1,059,512				
LAKES & PINES COMM ACT COUNCIL		Yes			
CFDA 81.042	499,200				
CFDA 93.568	5,469,596				
	5,968,796				
MAHUBE COMMUNITY COUNCIL		Yes			
CFDA 93.568	2,988,530				
CFDA 81.042	159,171				
	3,147,701				
MILLE LACS BAND OF CHIPPEWA INI		Yes	Yes		
CFDA 93.568	44,174				
CFDA 81.042	23,158				
	67,332				
MN VALLEY ACTION COUNCIL		Yes			
CFDA 81.042	337,928				
CFDA 93.568	4,145,198				
	4,483,126				
NORTHWEST COMMUNITY ACTION I	NC	Yes			
CFDA 81.042	99,295				
CFDA 93.568	1,416,632				
	1,515,927				
OTTER TAIL COUNTY		Yes	Yes		
CFDA 93.568	214,320				
•					
OTTERTAIL-WADENA COMM ACT CN		Yes	Yes		
CFDA 81.042	355,440				
CFDA 93.568	178,060				
	533,500				
SCOTT CARVER DAKOTA CAP AGENO	CY INC	Yes			
CFDA 81.042	136,250				
CFDA 93.568	2,868,725				
CFDA 93.558	62,516				
	3,067,491				
SEMCAC INC		Yes			
CFDA 81.042	649,242				
CFDA 93.568	4,085,463				
	4,734,705				

Exhibit 4 (Continued)

Adminstering Agency		Audit	Crosscutting Findings		Grant	
Entity CFDA Number	Total	Report Acceptable	Non- federal	Federal	Non- compliance	
SUSTAINABLE RESOURCES CENTER		Yes	Yes			
CFDA 81.042	561,913					
CFDA 93.568	290,859 852,772					
SW MN OPPORTUNITY COUNCIL		Yes				
CFDA 81.042	131,600					
CFDA 93.568	367,249 498,849					
THREE RIVERS COMMUNITY ACTION,	INC.	Yes				
CFDA 81.042	203,187					
CFDA 93.568	425,522					
_	628,709					
TODD COUNTY		Yes	Yes			
CFDA 93.568	274,500	100	1 05			
=						
TRI-COUNTY ACTION PROGRAM, INC		Yes				
CFDA 93.568	667,411					
=						
TRI-COUNTY COMMUNITY ACTION, IN	NC.	Yes				
CFDA 81.042	277,390					
=						
TRI-VALLEY OPPORTUNITY COUNCIL	INC	Yes				
CFDA 81.042	121,292					
CFDA 93.568	1,738,146					
=	1,859,438					
WEST CENTRAL MN COMMUNITIES AG	CTION	Yes				
CFDA 93.568	993,555					
CFDA 81.042	332,447					
=	1,326,002					
WESTERN COMMUNITY ACTION INC		Yes				
CFDA 81.042	819,350					
CFDA 93.568	511,271					
=	1,330,621					
WRIGHT COUNTY COMMUNITY ACTIO		Yes	Yes			
CFDA 81.042	80,017					
CFDA 93.568	297,060 377,077					

Exhibit 4 (Continued)

Adminstering Agency	Audit		Crosscutting Findings		Grant	
Entity CFDA Number	<u>Total</u>	Report Acceptable	Non- federal	Federal	Non- compliance	
MN - DEPARTMENT OF EDUCATION						
ACADEMIA CESAR CHAVEZ CHARTE	ER SCH	Yes				
CFDA 10.553	73,863					
CFDA 10.555	109,591					
CFDA 10.550	6,457					
CFDA 84.010	101,054					
CFDA 84.027	57,872					
CFDA 84.186	1,950					
CFDA 84.273	720					
CFDA 84.281	16,733					
CFDA 84.365	16,064					
CFDA 84.282	363,820					
	748,124					
ADIII TO & CHII DDENG ALLIANCE IN		Vaa	Vaa	Vac		
ADULTS & CHILDRENS ALLIANCE IN		Yes	Yes	Yes		
CFDA 10.558	2,900,154					
AMHERST H. WILDER FOUNDATION		Yes	Yes			
CFDA 10.553	23,319	1 65	1 40			
CFDA 10.558	58,018					
CFDA 10.555	32,805					
CFDA 84.334	65,000					
CIDII (1.55)	179,142					
ANOKA COUNTY		Yes	Yes			
CFDA 10.553	51,388					
CFDA 10.555	77,990					
	129,378					
ANOKA COUNTY COMM ACTION PRO	OG INC	Yes	Yes			
CFDA 10.558	190,115					
AREA SPEC ED COOP - E. GRAND FOI		Yes	Yes			
CFDA 84.027	1,436,807					
CFDA 84.173	38,054					
CFDA 84.181	9,146					
	1,484,007					
ARROWHEAD ECON OPPORTUNITY		Yes				
CFDA 10.558	162,680					
CFDA 84.002	46,241					
	208,921					
BEMIDJI REGIONAL INTERDISTRICT	COUNC	Yes	Yes	Yes		
CFDA 84.027	1,708,270					

Exhibit 4 (Continued)

Adminstering Agency		Audit		cutting dings	Grant	
Entity CFDA Number	<b>Total</b>	Report Acceptable	Non- federal	Federal	Non- compliance	
GED A . 0.4.172	00.510					
CFDA 84.173	88,510					
CFDA 84.181	33,165					
	1,829,945					
BENTON-STEARNS EDUCATION DIS	TRICT	Yes	Yes			
CFDA 84.027	2,288,008					
CFDA 84.173	132,381					
CFDA 84.181	167,072					
	2,587,461					
BI-COUNTY COMM ACTION COUNCI		Yes	Yes			
CFDA 10.558	99,643					
BOIS FORTE RES BUS COMM		Yes	Yes			
CFDA 10.559	14,934	1 03	1 05			
01211 10000						
CAP RAMSEY & WASHINGTON COU	NTIES	Yes				
CFDA 10.558	511,894					
CARVER-SCOTT EDUCATIONAL CO	OP .	Yes	Yes			
CFDA 84.027	750,549					
CFDA 84.173	44,287					
CFDA 84.002	45,331					
CFDA 84.048	375,173					
CFDA 84.181	94,200					
CFDA 84.186	164,007					
CFDA 84.318	69,950					
CFDA 84.186	11,216					
CFDA 10.558	10,009					
CFDA 94.004	12,288					
CIBIT 71.001	1,577,010					
CHILD CARE AND NUTRITION INC		Yes	Yes	Yes		
CFDA 10.558	4,587,199	103	1 03	105		
CI DA 10.556	=======================================					
CHILD CARE CHOICES INC		Yes	Yes	Yes		
CFDA 10.558	5,921,946	103	1 05	105		
CI DA 10.550						
CHILDREN'S ADVOCATE PROGRAMS	SINC	Yes	Yes			
CFDA 10.558	2,822,327	1 68	1 68			
CI D/1 10.550						

# Exhibit 4 (Continued)

Adminstering Agency		Audit	Crosscutting Findings		Grant
Entity CFDA Number	Total	Report Acceptable	Non- federal	Federal	Non- compliance
CITY OF RICHFIELD		Yes	Yes		
CFDA 10.559	28,802				
CITY OF ST PAUL		Yes	Yes		
CFDA 45.310	35,000				
CLAY COUNTY		Yes	Yes		
CFDA 10.553	14,268				
CFDA 10.555	24,677				
CFDA 84.173	6,507				
CFDA 84.181	55,140				
	100,592				
DAKOTA COUNTY		Yes	Yes		
CFDA 10.553	14,543				
CFDA 10.555	19,803				
CFDA 45.310	16,701				
	51,047				
DULUTH PUBLIC SCHOOLS ACADEMY		Yes	Yes		
CFDA 84.010	250,409				
CFDA 84.027	218,712				
CFDA 84.367	65,691				
CFDA 84.186	3,679				
CFDA 84.173	5,156				
CFDA 10.553	47,700				
CFDA 10.555	161,715				
	753,062				
EL COLEGIO CHARTER SCHOOL		Yes	Yes		
CFDA 84.027	25,639				
CFDA 84.010	37,218				
CFDA 84.367	5,916				
CFDA 84.282	456,950				
CFDA 10.553	11,669				
CFDA 10.555	17,124				
_	554,516				
EXCELL ACADEMY FOR HIGHER LEAR		Yes	Yes		
CFDA 10.553	56,362				
CFDA 10.555	120,311				
CFDA 10.558	8,615				
CFDA 84.010	107,117				
CFDA 84.027	28,571				

Exhibit 4 (Continued)

Adminstering Agency		Audit	Crosscutting Findings		Grant
Entity CFDA Number	Total	Report Acceptable	Non- federal	Federal	Non- compliance
CFDA 84.367	12,796				
CFDA 84.354	210,082				
	543,854				
FERGUS FALLS SPEC ED COOP		Yes			
CFDA 84.027	1,374,978				
CFDA 84.173	33,789				
CFDA 84.181	34,212				
	1,442,979				
FOND DU LAC BAND OF CHIPPEWA		Yes			
CFDA 10.555	143,352	1 65			
CFDA 10.558	80,908				
3. 2.1	224,260				
FRESHWATER EDUCATION DISTRICT		Yes	Yes		
CFDA 10.558	1,563	res	res		
CFDA 10.538 CFDA 84.002	10,494				
CFDA 84.002 CFDA 84.027	2,048,887				
CFDA 84.173	94,581				
CFDA 84.048	303,825				
CFDA 84.181	53,313				
CFDA 84.318	60,732				
CI D/1 01.510	2,573,395				
GLOBAL ACADEMY CHARTER SCHO		Yes			
CFDA 10.553	50,197	1 03			
CFDA 10.555	93,191				
CFDA 84.010	109,744				
CFDA 84.027	22,422				
CFDA 84.186	1,995				
CFDA 84.367	32,697				
CFDA 84.282	274,026				
	584,272				
GOODHUE COUNTY EDUCATION DIS	TRICT	Yes			
CFDA 84.027	1,351,949	1 03			
CFDA 84.173	65,920				
CFDA 84.181	33,339				
CFDA 84.048	182,572				
CFDA 84.365	11,737				
	1,645,517				
HEARTLAND COMMUNITY ACTION A		Vac			
CFDA 10.558	76,235	Yes			
CIDA 10.550					

# Exhibit 4 (Continued)

Adminstering Agency	stering Agency Audit			cutting dings	Grant
Entity CFDA Number	Total A	Report Acceptable	Non- federal	Federal	Non- compliance
HENNEPIN COUNTY		Yes	Yes	Yes	
CFDA 10.553	70,570				
CFDA 10.555	123,767				
CFDA 84.186	119,165				
	313,502				
HIAWATHA VALLEY EDUCATION DI	STRICT	Yes	Yes		
CFDA 84.027	3,495,156				
CFDA 84.173	107,515				
CFDA 84.181	78,716				
	3,681,387				
HIGHER GROUND ACADEMY		Yes			
CFDA 84.027	135,987				
CFDA 84.010	204,196				
CFDA 84.367	66,497				
CFDA 84.298	9				
CFDA 84.186	4,569				
CFDA 84.365	17,149				
CFDA 10.553	152,307				
CFDA 10.555	250,411				
	831,125				
HMONG ACADEMY		Yes			
CFDA 10.553	85,747				
CFDA 10.555	175,444				
CFDA 10.550	3,913				
CFDA 10.558	1,565				
CFDA 84.010	169,245				
CFDA 84.027	88,987				
CFDA 84.186	3,035				
CFDA 84.367	22,977				
CFDA 84.318	81,191				
CFDA 84.365	34,521				
	666,625				
HOPE COMMUNITY ACADEMY		Yes			
CFDA 10.555	178,986				
CFDA 10.553	101,091				
CFDA 10.559	5,968				
CFDA 84.010	194,176				
CFDA 84.027	131,552				
CFDA 84.367	76,492				
CFDA 84.365	47,317				
	735,582				

# Exhibit 4 (Continued)

Adminstering Agency	ency Audit		Crosscutting Findings		Grant	
Entity CFDA Number	Total	Report Acceptable	Non- federal	Federal	Non- compliance	
INTERMEDIATE SCHOOL DISTRICT 287		Yes				
CFDA 84.367	6,367					
CFDA 84.048	5,805					
CFDA 84.186	106,843					
CFDA 84.365	32,711					
CFDA 84.298	2,064					
CFDA 84.027	19,420					
CFDA 10.553	27,490					
CFDA 10.555	62,224					
	262,924					
INTERMEDIATE SCHOOL DISTRICT 916		Yes				
CFDA 84.027	8,360	i es				
CFDA 84.027 CFDA 84.048	645,222					
CFDA 84.048 CFDA 84.367	12,802					
CFDA 84.307 CFDA 84.318						
	87,282					
CFDA 84.186	639					
	754,305					
INTERMEDIATE SCHOOL DISTRICT 917		Yes	Yes			
CFDA 84.048	186,813					
CFDA 84.181	410,563					
CFDA 84.027	14,634					
CFDA 84.173	39,178					
	651,188					
ISD 0001 AITKIN		Yes	Yes			
CFDA 10.550	35,384					
CFDA 10.553	42,111					
CFDA 10.555	209,077					
CFDA 10.556	258					
CFDA 84.010	222,394					
CFDA 84.367	62,953					
CFDA 84.307 CFDA 84.298	487					
CFDA 84.298 CFDA 84.186	4,742					
CrDA 84.180	577,406					
_	377,400					
ISD 0004 MCGREGOR		Yes				
CFDA 10.550	11,642					
CFDA 10.553	33,967					
CFDA 10.555	93,409					
CFDA 84.010	185,990					
CFDA 84.186	3,192					
CFDA 84.287	160,603					
CFDA 84.367	54,581					

# Exhibit 4 (Continued)

Adminstering Agency		Audit	Crosscutting Findings		Grant	
Entity CFDA Number	Total	Report Acceptable	Non- federal	Federal	Non- compliance	
CFDA 84.318	118,998					
	662,382					
ISD 0011 ANOKA-HENNEPIN		Yes	Yes			
CFDA 84.027	7,273,301					
CFDA 84.173	308,234					
CFDA 84.181	429,776					
CFDA 84.010	3,397,855					
CFDA 84.013	13,290					
CFDA 84.298	26,683					
CFDA 84.002	235,301					
CFDA 84.367	1,477,360					
CFDA 84.318	7,679					
CFDA 84.365	311,164					
CFDA 84.357	185,823					
CFDA 84.186	115,201					
CFDA 93.576	95,978					
CFDA 10.553	695,589					
CFDA 10.555	5,493,797					
CFDA 10.559	10,220					
	20,077,251					
ISD 0012 CENTENNIAL		Yes				
CFDA 84.010	385,016					
CFDA 84.013	441,326					
CFDA 84.027	1,125,642					
CFDA 84.173	37,183					
CFDA 84.186	14,335					
CFDA 84.367	92,679					
CFDA 84.318	140,690					
CFDA 10.553	42,142					
CFDA 10.555	639,365					
	2,918,378					
ISD 0013 COLUMBIA HEIGHTS		Yes	Yes			
CFDA 10.555	776,200					
CFDA 10.553	244,195					
CFDA 10.559	1,461					
CFDA 84.010	295,081					
CFDA 84.027	643,918					
CFDA 84.173	23,345					
CFDA 84.186	9,316					
CFDA 84.287	35					
CFDA 84.298	3,980					
CFDA 84.365	79,757					

# Exhibit 4 (Continued)

Adminstering Agency		Audit	Crosscutting Findings		Grant	
Entity CFDA Number	Total	Report Acceptable	Non- federal	Federal	Non- compliance	
CFDA 84.367	131,799					
	2,209,087					
ISD 0014 FRIDLEY		Yes	Yes	Yes		
CFDA 10.550	66,967					
CFDA 10.553	118,947					
CFDA 10.555	517,280					
CFDA 84.010	399,281					
CFDA 84.027	775,236					
CFDA 84.048	17,974					
CFDA 84.173	15,338					
CFDA 84.186	11,314					
CFDA 84.298	774					
CFDA 84.365	50,909					
CFDA 84.367	131,453					
	2,105,473					
ISD 0015 ST FRANCIS		Yes				
CFDA 84.027	1,156,347					
CFDA 84.173	28,767					
CFDA 84.010	411,234					
CFDA 84.013	74,660					
CFDA 84.367	154,009					
CFDA 84.186	13,471					
CFDA 84.318	58,627					
CFDA 10.555	716,578					
CFDA 10.553	77,622					
CFDA 10.582	26,300					
	2,717,615					
ISD 0016 SPRING LAKE PARK		Yes				
CFDA 84.027	802,817					
CFDA 84.173	19,005					
CFDA 84.010	350,000					
CFDA 84.365	56,380					
CFDA 84.367	157,262					
CFDA 84.186	11,522					
CFDA 84.215	126,951					
CFDA 84.357	204,553					
CFDA 10.553	109,347					
CFDA 10.555	624,041					
	2,461,878					
ISD 0022 DETROIT LAKES		Yes	Yes			
CFDA 10.550	74,813					

# Exhibit 4 (Continued)

Adminstering Agency		Audit	Crosscutting Findings		Grant	
Entity CFDA Number	Total	Report Acceptable	Non- federal	Federal	Non- compliance	
CFDA 10.553	42,010					
CFDA 10.555	357,371					
CFDA 84.002	16,015					
CFDA 84.010	503,347					
CFDA 84.013	16,566					
CFDA 84.027	560,924					
CFDA 84.173	28,794					
CFDA 84.181	25,339					
CFDA 84.186	11,678					
CFDA 84.298	703					
CFDA 84.367	146,172					
CI DIT 04.507	1,783,732					
10D 0000 FD 1 7FF	1,703,732	• •	<b>T</b> 7	***		
ISD 0023 FRAZEE CFDA 10.550	26,284	Yes	Yes	Yes		
CFDA 10.553	58,079					
CFDA 10.555	172,641					
CFDA 94.010	245					
CFDA 84.010	150,609					
CFDA 84.186	3,278					
CFDA 84.298	43					
CFDA 84.367 CFDA 84.027	78,180 189,090					
CFDA 84.027 CFDA 84.173	19,141					
CFDA 64.175	697,590					
ISD 0025 PINE POINT (PONSFORD)		Yes	Yes	Yes		
CFDA 10.555	2,944	1 03	1 05	105		
CFDA 10.553	13,055					
CFDA 10.555	26,186					
CFDA 84.010	42,797					
CFDA 84.186	730					
CFDA 84.287	389,638					
CFDA 84.358	8,219					
CFDA 84.367	10,762					
CI DI 1 01.507	494,331					
ISD 0031 BEMIDJI		Yes				
CFDA 10.553	192,934	103				
CFDA 10.555	970,292					
CFDA 10.559	63,085					
CFDA 10.558	15,474					
CFDA 10.538 CFDA 84.002	8,039					
CFDA 84.002 CFDA 84.010	1,312,914					
	1,314,714					

Exhibit 4 (Continued)

Adminstering Agency		Audit	Crosscutting Findings		Grant
Entity CFDA Number	Total	Report Acceptable	Non- federal	Federal	Non- compliance
CFDA 84.173	32,113				
CFDA 84.181	33,686				
CFDA 84.186	26,002				
CFDA 84.196	28,500				
CFDA 84.298	50,113				
CFDA 84.318	45,676				
CFDA 84.367	356,447				
	4,107,677				
ISD 0036 KELLIHER		Yes	Yes		
CFDA 84.010	183,640				
CFDA 84.367	24,909				
CFDA 84.186	2,500				
CFDA 84.298	211				
CFDA 10.553	28,376				
CFDA 10.555	81,041				
	320,677				
ISD 0038 RED LAKE		Yes	Yes		
CFDA 10.553	124,453				
CFDA 10.555	456,478				
CFDA 10.559	53,629				
CFDA 10.558	22				
CFDA 10.550	52,879				
CFDA 84.010	944,713				
CFDA 84.027	340,826				
CFDA 84.173	18,741				
CFDA 84.181	18,452				
CFDA 84.186	48,089				
CFDA 84.358	26,617				
CFDA 84.367	169,230				
CFDA 84.365	8,399				
CFDA 84.360	15,190				
	2,277,718				
ISD 0047 SAUK RAPIDS		Yes	Yes		
CFDA 10.555	569,482				
CFDA 10.553	43,260				
CFDA 84.010	318,158				
CFDA 84.186	9,403				
CFDA 84.367	129,850				
	1,070,153				
ISD 0051 FOLEY		Yes	Yes		
CFDA 10.550	50,482				
	,				

# Exhibit 4 (Continued)

Adminstering Agency		Audit	Crosscutting Findings		Grant	
Entity CFDA Number	Total	Report Acceptable	Non- federal	Federal	Non- compliance	
CFDA 10.553	27,195					
CFDA 10.555	214,983					
CFDA 10.556	1,358					
CFDA 10.558	395					
CFDA 84.010	185,412					
CFDA 84.048	8,936					
CFDA 84.186	4,884					
CFDA 84.298	3,098					
CFDA 84.318	77,996					
CFDA 84.367	86,193					
CI DA 04.307	660,932					
ISD 0077 MANKATO		Yes	Yes			
CFDA 10.550	154,475					
CFDA 10.553	191,903					
CFDA 10.555	970,987					
CFDA 10.556	2,754					
CFDA 84.002	55,506					
CFDA 84.010	750,518					
CFDA 84.027	1,415,428					
CFDA 84.048	20,393					
CFDA 84.173	59,319					
CFDA 84.181	75,051					
CFDA 84.186	36,946					
CFDA 84.365	21,450					
CFDA 84.367	278,000					
	4,032,730					
ISD 0088 NEW ULM	55.000	Yes	Yes			
CFDA 10.550	55,666					
CFDA 10.553	208,652					
CFDA 10.555	13,750					
CFDA 84.010	224,399					
CFDA 84.027	200,966					
CFDA 84.173	4,047					
CFDA 84.186	6,344					
CFDA 84.367	81,180 795,004					
ISD 0094 CLOQUET		Yes	Yes			
CFDA 10.550	55,763					
CFDA 10.553	36,949					
CFDA 10.555	305,081					
CFDA 84.010	277,284					
CFDA 84.027	1,978,098					

Exhibit 4 (Continued)

Adminstering Agency	Audit			cutting lings	Grant
Entity		Report	Non-		Non-
CFDA Number	Total	Acceptable	federal	Federal	compliance
CFDA 84.173	84,081				
CFDA 84.181	64,408				
CFDA 84.186	7,727				
CFDA 84.367	119,580				
CFDA 84.318	131,593				
CIBIT 01.510	3,060,564				
ISD 0110 WACONIA		Yes	Yes		
CFDA 10.550	83,438				
CFDA 10.555	172,134				
CFDA 10.556	2,945				
CFDA 10.553	19,650				
CFDA 84.010	68,107				
CFDA 84.367	60,716				
CFDA 84.186	2,068				
CFDA 84.048	7,428				
CFDA 84.027	354,390				
	770,876				
ISD 0111 WATERTOWN - MAYER		Yes	Yes		
CFDA 10.550	47,451				
CFDA 10.555	132,723				
CFDA 84.010	72,657				
CFDA 84.048	13,170				
CFDA 84.186	3,651				
CFDA 84.318	11,153				
CFDA 84.367	37,979				
CFDA 84.027	297,863				
CFDA 84.173	7,736				
	624,383				
ISD 0112 EASTERN CARVER CO (CF		Yes	Yes		
CFDA 10.553	69,528				
CFDA 10.555	699,783				
CFDA 10.556	7,300				
CFDA 10.559	17,277				
CFDA 10.550	137,607				
CFDA 94.004	9,085				
CFDA 84.010	321,371				
CFDA 84.027	1,626,245				
CFDA 84.298	12,950				
CFDA 84.186	21,555				
CFDA 84.367	192,347				

Exhibit 4 (Continued)

Entity CFDA Number         Total         Report Acceptable         Non-federal federal federal compliance         Non-federal compliance           CFDA 84.365         74,116 / 3,189,164         Federal compliance           ISD 0113 WALKER-HACKENSACK-AKELEY         Yes         Yes         Yes           CFDA 10.553         39,158 / 39,158 / 39,158 / 39,158 / 306,517 / 39,240 / 306,517 / 324,400 / 324,400 / 324,400 / 34,367 / 324,400 / 34,367 / 324,400 / 34,367 / 324,307 /	Adminstering Agency		Audit		cutting dings	Grant
CFDA 84.365   74,116   3,189,164	•		Report			
SD 0113 WALKER-HACKENSACK-AKELEY	CFDA Number	Total	Acceptable	federal	Federal	compliance
SD 0113 WALKER-HACKENSACK-AKELEY	CFDA 84.365	74.116				
CFDA 10.553 39,158 CFDA 10.555 306,517 CFDA 10.556 1,537 CFDA 84.010 254,940 CFDA 84.367 65,247 CFDA 84.377 69,296 CFDA 84.186 4,188 CFDA 84.048 5,192 CFDA 84.041 167,683 CFDA 84.002 11,990 971,477  ISD 0115 CASS LAKE - BENA Yes CFDA 10.555 248,162 CFDA 10.555 248,162 CFDA 84.002 11,164 CFDA 84.002 11,164 CFDA 84.002 11,164 CFDA 84.003 375,232 CFDA 84.001 375,232 CFDA 84.010 375,232 CFDA 84.388 23,017 CFDA 84.388 23,017 CFDA 84.388 23,017 CFDA 84.388 23,017 CFDA 84.367 96,173 L1,198,612  ISD 0118 NORTHLAND COMMUNITY REMER CFDA 10.555 100,164 CFDA 10.555 100,164 CFDA 10.555 100,164 CFDA 10.555 100,247 CFDA 84.010 230,367 CFDA 84.010 230,367 CFDA 84.010 230,367 CFDA 10.555 100,164 CFDA 10.555 100,164 CFDA 10.555 100,164 CFDA 10.558 1,766 CFDA 84.010 230,367 CFDA 84.186 1,299 CFDA 84.173 5,357 CFDA 84.186 1,299 CFDA 84.186 1,299 CFDA 84.173 5,5357 CFDA 84.186 1,299 CFDA 84.186 1,299 CFDA 84.187 5,3857 CFDA 84.367 5,5380 559,152						
CFDA 10.555	ISD 0113 WALKER-HACKENSACK	-AKELEY	Yes	Yes	Yes	
CFDA 10.556       1,537         CFDA 84.010       254,940         CFDA 84.367       65,247         CFDA 84.377       69,296         CFDA 84.060       45,729         CFDA 84.186       4,188         CFDA 84.041       167,683         CFDA 84.002       11,990         971,477       7         ISD 0115 CASS LAKE - BENA       Yes         CFDA 10.553       103,369         CFDA 10.555       248,162         CFDA 10.559       17,415         CFDA 84.002       11,164         CFDA 84.002       11,164         CFDA 84.303       104,123         CFDA 84.301       375,232         CFDA 84.323       22,426         CFDA 84.357       197,531         CFDA 84.358       23,017         CFDA 84.367       96,173         1,198,612       1         ISD 0118 NORTHLAND COMMUNITY REMER       Yes       Yes         CFDA 10.555       100,164         CFDA 10.555       100,164         CFDA 10.555       100,164         CFDA 84,010       230,367         CFDA 84,027       135,170         CFDA 84,186       1,299 <td< td=""><td>CFDA 10.553</td><td>39,158</td><td></td><td></td><td></td><td></td></td<>	CFDA 10.553	39,158				
CFDA 84.367 65.247 CFDA 84.377 69.296 CFDA 84.377 69.296 CFDA 84.060 45.729 CFDA 84.186 4.188 CFDA 84.048 5.192 CFDA 84.041 167.683 CFDA 84.002 11.990 971.477  ISD 0115 CASS LAKE - BENA Yes Yes  CFDA 10.553 103,369 CFDA 10.555 248,162 CFDA 84.002 11.164 CFDA 84.002 11.164 CFDA 84.010 375,232 CFDA 84.002 11.164 CFDA 84.323 22.426 CFDA 84.323 22.426 CFDA 84.358 23,017 CFDA 84.358 23,017 CFDA 84.358 23,017 CFDA 84.367 96.173 LISD 0118 NORTHLAND COMMUNITY REMER Yes Yes  CFDA 10.555 100,164 CFDA 10.558 1,766 CFDA 84.101 230,367 CFDA 84.173 5,357 CFDA 84.186 1,299 CFDA 84.367 55380 EFDA 84.367 553,380 EFDA 84.367 552,152	CFDA 10.555	306,517				
CFDA 84.367 65,247 CFDA 84.377 69,296 CFDA 84.060 45,729 CFDA 84.08 5,192 CFDA 84.041 167,683 CFDA 84.002 11,990 971,477  ISD 0115 CASS LAKE - BENA Yes CFDA 10.553 103,369 CFDA 10.555 248,162 CFDA 84.002 11,164 CFDA 84.002 11,164 CFDA 84.010 375,232 CFDA 84.186 104,123 CFDA 84.357 197,531 CFDA 84.357 197,531 CFDA 84.367 96,173 1,198,612  ISD 0118 NORTHLAND COMMUNITY REMER Yes CFDA 10.555 100,164 CFDA 10.550 10,247 CFDA 10.558 1,766 CFDA 84.07 135,170 CFDA 84.186 1,299 CFDA 84.187 5,357 CFDA 84.186 1,299 CFDA 84.186 1,299 CFDA 84.186 1,299 CFDA 84.367 6,903 CFDA 84.367 55,380  SSD,152  ISD 0129 MONTEVIDEO Yes Yes	CFDA 10.556	1,537				
CFDA 84.060       45,729         CFDA 84.186       4,188         CFDA 84.048       5,192         CFDA 84.041       167,683         CFDA 84.002       11,990         971,477       971,477         ISD 0115 CASS LAKE - BENA       Yes         CFDA 10.553       103,369         CFDA 10.555       248,162         CFDA 10.559       17,415         CFDA 84.002       11,164         CFDA 84.010       375,232         CFDA 84.186       104,123         CFDA 84.357       197,531         CFDA 84.358       23,017         CFDA 84.358       23,017         CFDA 84.367       96,173         1,198,612         ISD 0118 NORTHLAND COMMUNITY REMER       Yes         CFDA 10.555       100,164         CFDA 10.555       10,247         CFDA 84.07       135,170         CFDA 84.010       230,367         CFDA 84.173       5,357         CFDA 84.186       1,299         CFDA 84.037       6,903         CFDA 84.037       6,903         CFDA 84.367       55,380         S92,152     ISD 0129 MONTEVIDEO  Yes  Yes	CFDA 84.010	254,940				
CFDA 84.060       45,729         CFDA 84.186       4,188         CFDA 84.048       5,192         CFDA 84.041       167,683         CFDA 84.002       11,990         971,477       Yes         ISD 0115 CASS LAKE - BENA       Yes         CFDA 10.553       103,369         CFDA 10.555       248,162         CFDA 10.559       17,415         CFDA 84.02       11,164         CFDA 84.010       375,232         CFDA 84.186       104,123         CFDA 84.357       197,531         CFDA 84.358       23,017         CFDA 84.358       23,017         CFDA 84.357       96,173         1,198.612         ISD 0118 NORTHLAND COMMUNITY REMER       Yes         CFDA 10.555       100,164         CFDA 10.555       100,164         CFDA 10.555       100,164         CFDA 10.558       1,766         CFDA 84.010       230,367         CFDA 84.027       135,170         CFDA 84.186       1,299         CFDA 84.186       1,299         CFDA 84.186       1,299         CFDA 84.367       55,380         SP2,152	CFDA 84.367	65,247				
CFDA 84.186       4,188         CFDA 84.048       5,192         CFDA 84.001       167,683         CFDA 84.002       11,990         971,477       971,477         ISD 0115 CASS LAKE - BENA       Yes       Yes         CFDA 10.553       103,369         CFDA 10.555       248,162       CFDA 10.559       17,415         CFDA 84.002       11,164       40 <td>CFDA 84.377</td> <td>69,296</td> <td></td> <td></td> <td></td> <td></td>	CFDA 84.377	69,296				
CFDA 84.048       5,192         CFDA 84.041       167,683         CFDA 84.002       11,990         971,477         ISD 0115 CASS LAKE - BENA       Yes         CFDA 10.553       103,369         CFDA 10.555       248,162         CFDA 84.059       17,415         CFDA 84.002       11,164         CFDA 84.010       375,232         CFDA 84.186       104,123         CFDA 84.323       22,426         CFDA 84.357       197,531         CFDA 84.367       96,173         1,198,612       1         ISD 0118 NORTHLAND COMMUNITY REMER       Yes       Yes         CFDA 10.553       45,499       Yes       Yes         CFDA 10.555       100,164       Yes       Yes         CFDA 10.558       1,766       Yes       Yes         CFDA 84.010       230,367       Yes       Yes         CFDA 84.027       135,170       Yes       Yes         CFDA 84.173       5,357       Yes       Yes         CFDA 84.037       6,903       Yes       Yes         CFDA 84.367       55,380       592,152         ISD 0129 MONTEVIDEO	CFDA 84.060	45,729				
CFDA 84.041       167,683         CFDA 84.002       11,990         971,477       Pes         ISD 0115 CASS LAKE - BENA       Yes         CFDA 10.553       103,369         CFDA 10.555       248,162         CFDA 10.559       17,415         CFDA 84.002       11,164         CFDA 84.186       104,123         CFDA 84.323       22,426         CFDA 84.357       197,531         CFDA 84.358       23,017         CFDA 84.367       96,173         1,198,612         ISD 0118 NORTHLAND COMMUNITY REMER       Yes         CFDA 10.553       45,499         CFDA 10.555       100,164         CFDA 10.558       1,766         CFDA 84.010       230,367         CFDA 84.027       135,170         CFDA 84.037       5,357         CFDA 84.037       6,903         CFDA 84.367       55,380         ISD 0129 MONTEVIDEO       Yes       Yes	CFDA 84.186	4,188				
CFDA 84.002	CFDA 84.048	5,192				
STATE   STAT	CFDA 84.041	167,683				
ISD 0115 CASS LAKE - BENA	CFDA 84.002	11,990				
CFDA 10.553       103,369         CFDA 10.555       248,162         CFDA 10.559       17,415         CFDA 84.002       11,164         CFDA 84.010       375,232         CFDA 84.186       104,123         CFDA 84.323       22,426         CFDA 84.357       197,531         CFDA 84.358       23,017         CFDA 84.367       96,173         1,198,612         ISD 0118 NORTHLAND COMMUNITY REMER       Yes         VEDA 10.553       45,499         CFDA 10.555       100,164         CFDA 10.550       10,247         CFDA 10.558       1,766         CFDA 84.010       230,367         CFDA 84.027       135,170         CFDA 84.173       5,357         CFDA 84.186       1,299         CFDA 84.037       6,903         CFDA 84.367       55,380         592,152         ISD 0129 MONTEVIDEO       Yes       Yes		971,477				
CFDA 10.555       248,162         CFDA 10.559       17,415         CFDA 84.002       11,164         CFDA 84.010       375,232         CFDA 84.186       104,123         CFDA 84.323       22,426         CFDA 84.357       197,531         CFDA 84.367       96,173         1,198,612       1     ISD 0118 NORTHLAND COMMUNITY REMER  Yes  Yes  Yes  CFDA 10.553  CFDA 10.555  100,164  CFDA 10.555  100,164  CFDA 10.558  1,766  CFDA 84.010  230,367  CFDA 84.010  230,367  CFDA 84.027  135,170  CFDA 84.173  5,357  CFDA 84.186  1,299  CFDA 84.186  1,299  CFDA 84.037  6,903  CFDA 84.367  55,380  592,152  ISD 0129 MONTEVIDEO  Yes  Yes  Yes  Yes  Yes  Yes  Yes  Ye	ISD 0115 CASS LAKE - BENA		Yes	Yes		
CFDA 10.559       17,415         CFDA 84.002       11,164         CFDA 84.010       375,232         CFDA 84.186       104,123         CFDA 84.323       22,426         CFDA 84.357       197,531         CFDA 84.358       23,017         CFDA 84.367       96,173         1,198,612       11,198,612     ISD 0118 NORTHLAND COMMUNITY REMER  Yes  Yes  Yes  CFDA 10.553  45,499  CFDA 10.555  100,164  CFDA 10.550  10,247  CFDA 10.558  1,766  CFDA 10.558  1,766  CFDA 84.010  230,367  CFDA 84.010  230,367  CFDA 84.010  230,367  CFDA 84.173  5,357  CFDA 84.186  1,299  CFDA 84.186  1,299  CFDA 84.037  6,903  CFDA 84.367  553,380  592,152  ISD 0129 MONTEVIDEO  Yes  Yes  Yes  Yes  Yes  Yes  Yes  Ye	CFDA 10.553	103,369				
CFDA 84.002       11,164         CFDA 84.010       375,232         CFDA 84.186       104,123         CFDA 84.323       22,426         CFDA 84.357       197,531         CFDA 84.358       23,017         CFDA 84.367       96,173         1,198,612     ISD 0118 NORTHLAND COMMUNITY REMER  Yes  Yes  Yes  CFDA 10.553  CFDA 10.555  100,164  CFDA 10.550  10,247  CFDA 10.558  1,766  CFDA 10.558  1,766  CFDA 84.010  230,367  CFDA 84.010  230,367  CFDA 84.010  53,357  CFDA 84.173  5,357  CFDA 84.186  1,299  CFDA 84.037  6,903  CFDA 84.037  6,903  CFDA 84.367  553,380  592,152  ISD 0129 MONTEVIDEO  Yes  Yes  Yes	CFDA 10.555	248,162				
CFDA 84.010       375,232         CFDA 84.186       104,123         CFDA 84.323       22,426         CFDA 84.357       197,531         CFDA 84.358       23,017         CFDA 84.367       96,173         1,198,612     ISD 0118 NORTHLAND COMMUNITY REMER  Yes  Yes  Yes  Yes  CFDA 10.553  45,499  CFDA 10.555  100,164  CFDA 10.550  10,247  CFDA 10.558  1,766  CFDA 84.010  230,367  CFDA 84.010  230,367  CFDA 84.07  135,170  CFDA 84.173  5,357  CFDA 84.186  1,299  CFDA 84.037  CFDA 84.037  6,903  CFDA 84.367  55,380  592,152  ISD 0129 MONTEVIDEO  Yes  Yes  Yes  Yes  Yes  Yes  Yes  Ye	CFDA 10.559	17,415				
CFDA 84.186       104,123         CFDA 84.323       22,426         CFDA 84.357       197,531         CFDA 84.358       23,017         CFDA 84.367       96,173         1,198,612       ISD 0118 NORTHLAND COMMUNITY REMER       Yes       Yes         CFDA 10.553       45,499         CFDA 10.555       100,164         CFDA 10.550       10,247         CFDA 10.558       1,766         CFDA 84.010       230,367         CFDA 84.027       135,170         CFDA 84.173       5,357         CFDA 84.186       1,299         CFDA 84.037       6,903         CFDA 84.367       55,380         592,152         ISD 0129 MONTEVIDEO       Yes       Yes	CFDA 84.002	11,164				
CFDA 84.323       22,426         CFDA 84.357       197,531         CFDA 84.358       23,017         CFDA 84.367       96,173         1,198,612       ISD 0118 NORTHLAND COMMUNITY REMER       Yes         CFDA 10.553       45,499         CFDA 10.555       100,164         CFDA 10.550       10,247         CFDA 10.558       1,766         CFDA 84.010       230,367         CFDA 84.027       135,170         CFDA 84.173       5,357         CFDA 84.186       1,299         CFDA 84.037       6,903         CFDA 84.367       55,380         1SD 0129 MONTEVIDEO       Yes       Yes	CFDA 84.010	375,232				
CFDA 84.357       197,531         CFDA 84.358       23,017         CFDA 84.367       96,173         1,198,612       1,198,612         ISD 0118 NORTHLAND COMMUNITY REMER       Yes       Yes         CFDA 10.553       45,499         CFDA 10.555       100,164         CFDA 10.550       10,247         CFDA 10.558       1,766         CFDA 84.010       230,367         CFDA 84.027       135,170         CFDA 84.173       5,357         CFDA 84.186       1,299         CFDA 84.037       6,903         CFDA 84.367       55,380         592,152         ISD 0129 MONTEVIDEO       Yes       Yes	CFDA 84.186	104,123				
CFDA 84.358       23,017         CFDA 84.367       96,173         1,198,612       1,198,612         ISD 0118 NORTHLAND COMMUNITY REMER       Yes       Yes         CFDA 10.553       45,499         CFDA 10.555       100,164         CFDA 10.550       10,247         CFDA 10.558       1,766         CFDA 84.010       230,367         CFDA 84.027       135,170         CFDA 84.173       5,357         CFDA 84.186       1,299         CFDA 84.037       6,903         CFDA 84.367       55,380         592,152    ISD 0129 MONTEVIDEO Yes Yes	CFDA 84.323	22,426				
CFDA 84.367    96,173	CFDA 84.357	197,531				
1,198,612	CFDA 84.358	23,017				
1,198,612	CFDA 84.367	96,173				
CFDA 10.553       45,499         CFDA 10.555       100,164         CFDA 10.550       10,247         CFDA 10.558       1,766         CFDA 84.010       230,367         CFDA 84.027       135,170         CFDA 84.173       5,357         CFDA 84.186       1,299         CFDA 84.037       6,903         CFDA 84.367       55,380         592,152    ISD 0129 MONTEVIDEO Yes Yes						
CFDA 10.555	ISD 0118 NORTHLAND COMMUNI	TY REMER	Yes	Yes		
CFDA 10.550       10,247         CFDA 10.558       1,766         CFDA 84.010       230,367         CFDA 84.027       135,170         CFDA 84.173       5,357         CFDA 84.186       1,299         CFDA 84.037       6,903         CFDA 84.367       55,380         592,152    ISD 0129 MONTEVIDEO Yes Yes	CFDA 10.553	45,499				
CFDA 10.558       1,766         CFDA 84.010       230,367         CFDA 84.027       135,170         CFDA 84.173       5,357         CFDA 84.186       1,299         CFDA 84.037       6,903         CFDA 84.367       55,380         592,152    ISD 0129 MONTEVIDEO Yes Yes						
CFDA 84.010       230,367         CFDA 84.027       135,170         CFDA 84.173       5,357         CFDA 84.186       1,299         CFDA 84.037       6,903         CFDA 84.367       55,380         592,152    ISD 0129 MONTEVIDEO Yes Yes	CFDA 10.550					
CFDA 84.027       135,170         CFDA 84.173       5,357         CFDA 84.186       1,299         CFDA 84.037       6,903         CFDA 84.367       55,380         592,152    ISD 0129 MONTEVIDEO Yes Yes	CFDA 10.558					
CFDA 84.173       5,357         CFDA 84.186       1,299         CFDA 84.037       6,903         CFDA 84.367       55,380         592,152    ISD 0129 MONTEVIDEO Yes Yes	CFDA 84.010					
CFDA 84.186       1,299         CFDA 84.037       6,903         CFDA 84.367       55,380         592,152    ISD 0129 MONTEVIDEO Yes Yes	CFDA 84.027	135,170				
CFDA 84.037	CFDA 84.173	5,357				
$ \begin{array}{c} \text{CFDA 84.367} & \underline{55,380} \\ \underline{592,152} \\ \text{ISD 0129 MONTEVIDEO} & \text{Yes} & \text{Yes} \end{array} $	CFDA 84.186	1,299				
	CFDA 84.037	6,903				
ISD 0129 MONTEVIDEO Yes Yes	CFDA 84.367	55,380				
		592,152				
CFDA 10.550 44,892	ISD 0129 MONTEVIDEO		Yes	Yes		
	CFDA 10.550	44,892				

# Exhibit 4 (Continued)

Adminstering Agency		Audit	Crosscutting Findings		Grant
Entity CFDA Number	Total	Report Acceptable	Non- federal	Federal	Non- compliance
CFDA 10.555	245,840				
CFDA 84.010	146,737				
CFDA 84.011	84,094				
CFDA 84.186	4,002				
CFDA 84.367	60,985				
	586,550				
ISD 0138 NORTH BRANCH		Yes	Yes		
CFDA 10.550	46,612				
CFDA 10.553	53,559				
CFDA 10.555	394,306				
CFDA 84.010	236,814				
CFDA 84.367	84,533				
CFDA 84.298	149				
CFDA 84.186	9,686				
CFDA 84.027	556,405				
CFDA 84.173	13,832				
	1,395,896				
ISD 0152 MOORHEAD		Yes	Yes		
CFDA 10.550	95,883				
CFDA 10.553	122,730				
CFDA 10.556	4,654				
CFDA 10.555	575,061				
CFDA 84.002	39,434				
CFDA 84.010	602,811				
CFDA 84.027	1,392,629				
CFDA 84.173	20,240				
CFDA 84.060	52,376				
CFDA 84.186	12,552				
CFDA 84.196	71,603				
CFDA 84.298	47,528				
CFDA 84.365	51,246				
CFDA 84.367	312,946				
	3,401,693				
ISD 0162 BAGLEY		Yes	Yes		
CFDA 10.553	21,204				
CFDA 10.555	190,345				
CFDA 10.556	718				
CFDA 10.550	28,531				
CFDA 10.559	5,473				
CFDA 84.010	267,119				
CFDA 84.186					

Exhibit 4 (Continued)

Adminstering Agency		Audit	Crosscutting Findings		Grant	
Entity CFDA Number	Total	Report Acceptable	Non- federal	Federal	Non- compliance	
CFDA 84.367	93,330					
	613,586					
ISD 0166 COOK COUNTY		Yes				
CFDA 10.553	23,283	1 60				
CFDA 10.555	58,655					
CFDA 84.010	70,336					
CFDA 84.027	228,954					
CFDA 84.158	5,475					
CFDA 84.181	1,475					
CFDA 84.186	2,109					
CFDA 84.358	28,744					
CFDA 84.367	13,727					
CFDA 84.404 ARRA	190,498					
CFDA 84.048	1,774					
	625,030					
ISD 0181 BRAINERD		Yes	Yes			
CFDA 10.553	230,871	1 05	1 05			
CFDA 10.555	1,060,153					
CFDA 10.550	181,742					
CFDA 84.010	903,487					
CFDA 84.002	8,588					
CFDA 84.027	2,965,347					
CFDA 84.048	53,031					
CFDA 84.173	146,127					
CFDA 84.181	92,902					
CFDA 84.186	21,936					
CFDA 84.298	10,720					
CFDA 84.367	349,248					
=	6,024,152					
ISD 0182 CROSBY		Yes	Yes			
CFDA 10.555	244,468					
CFDA 10.553	64,700					
CFDA 84.010	238,936					
CFDA 84.186	5,075					
CFDA 84.367	87,880					
_	641,059					
ISD 0191 BURNSVILLE-EAGAN-SAVA	GE	Yes				
CFDA 84.027	2,265,542					
CFDA 84.173	81,657					
CFDA 84.010	1,176,409					
CFDA 84.002	42,028					

Exhibit 4 (Continued)

Adminstering Agency		Audit	Crosscutting Findings		Grant	
Entity CFDA Number	Total	Report Acceptable	Non- federal	Federal	Non- compliance	
CFDA 84.367	381,097					
CFDA 84.365	122,517					
CFDA 84.186	28,402					
CFDA 10.558	1,041					
CFDA 10.553	279,546					
CFDA 10.555	1,371,270					
CFDA 10.556	6,723 5,756,232					
ISD 0192 FARMINGTON		Yes	Yes			
CFDA 10.553	21,258					
CFDA 10.555	590,530					
CFDA 10.556	7,830					
CFDA 84.002	14,971					
CFDA 84.010	362,652					
CFDA 84.027	1,002,129					
CFDA 84.173	24,829					
CFDA 84.181	27,270					
CFDA 84.186	11,439					
CFDA 84.365	28,402					
CFDA 84.367	96,901					
	2,188,211					
ISD 0194 LAKEVILLE		Yes				
CFDA 84.027	1,519,450					
CFDA 84.173	54,251					
CFDA 84.367	160,825					
CFDA 84.186	10,674					
CFDA 84.002 CFDA 84.010	16,149					
CFDA 84.010 CFDA 84.365	192,619					
CFDA 84.363 CFDA 10.555	21,006					
CFDA 10.553 CFDA 10.553	863,472 12,212					
CFDA 10.556	17,437					
CIDA 10.550	2,868,095					
ISD 0196 ROSEMOUNT-	APPLE VALLEY-EAG	Yes	Yes			
CFDA 10.553	327,305					
CFDA 10.555	2,484,905					
CFDA 10.556	2,322					
CFDA 84.027	5,174,682					
CFDA 84.173	264,823					
CFDA 84.002	116,523					
CFDA 84.010	801,610					
CFDA 84.048	253,267					

# Exhibit 4 (Continued)

Adminstering Agency		Audit	Crosscutting Findings		Grant
Entity CFDA Number		Report Acceptable	Non- federal	Federal	Non- compliance
CFDA 84.181	55,949				
CFDA 84.186	50,778				
CFDA 84.298	363				
CFDA 84.318	130,282				
CFDA 84.365	164,071				
CFDA 84.367	573,633				
	10,400,513				
ISD 0197 W ST PAUL-MNDTA HO	GTS-EAGAN	Yes	Yes		
CFDA 84.027	1,220,971				
CFDA 84.173	46,245				
CFDA 84.010	445,603				
CFDA 84.365	55,969				
CFDA 84.186	21,714				
CFDA 84.367	165,202				
CFDA 10.555	759,981				
CFDA 10.556	900				
CFDA 10.553	149,194				
	2,865,779				
ISD 0199 INVER GROVE HEIGHT	TS	Yes	Yes		
CFDA 84.027	730,009				
CFDA 84.173	28,679				
CFDA 84.010	412,202				
CFDA 84.186	7,308				
CFDA 84.298	5,658				
CFDA 84.318	73				
CFDA 84.365	6,644				
CFDA 84.367	214,557				
CFDA 10.553	108,697				
CFDA 10.555	509,583				
CFDA 10.556	1,605				
CFDA 10.559	6,710				
	2,031,725				
ISD 0200 HASTINGS		Yes	Yes		
CFDA 84.027	898,522				
CFDA 84.173	31,505				
CFDA 84.010	323,085				
CFDA 84.367	152,324				
CFDA 84.186	11,591				
CFDA 84.002	16,868				
CFDA 84.013	21,476				
CFDA 10.553	39,252				
CFDA 10.555	529,567				

# Exhibit 4 (Continued)

Adminstering Agency	Crosscutting Findings Audit			Grant	
Entity CFDA Number	Total	Report Acceptable	Non- federal	Federal	Non- compliance
CFDA 10.556	582				
	2,024,772				
ISD 0206 ALEXANDRIA		Yes	Yes		
CFDA 10.550	111,962				
CFDA 10.553	67,384				
CFDA 10.555	469,577				
CFDA 84.002	17,834				
CFDA 84.010	416,309				
CFDA 84.027	1,439,022				
CFDA 84.173	53,908				
CFDA 84.181	34,929				
CFDA 84.186	11,534				
CFDA 84.367	148,778				
	2,771,237				
ISD 0241 ALBERT LEA		Yes			
CFDA 84.010	442,320				
CFDA 84.027	731,665				
CFDA 84.173	28,279				
CFDA 84.181	23,841				
CFDA 84.186	10,136				
CFDA 84.298	4,068				
CFDA 84.365	26,540				
CFDA 84.367	164,918				
CFDA 10.555	617,346				
CFDA 10.553	99,751				
CFDA 10.556	886				
	2,149,750				
ISD 0256 RED WING		Yes			
CFDA 10.550	58,156				
CFDA 10.553	31,474				
CFDA 10.555	296,874				
CFDA 84.002	13,911				
CFDA 84.010	325,158				
CFDA 84.186	7,271				
CFDA 84.367	123,045				
CFDA 84.048	27,554				
CFDA 84.027	368,300				
CFDA 84.173	36,427				
	1,288,170				
ISD 0270 HOPKINS		Yes	Yes		
CFDA 10.550	156,493				

Exhibit 4 (Continued)

Adminstering Agency		Audit	Crosscutting Findings		Grant
Entity CFDA Number	Total	Report Acceptable	Non- federal	Federal	Non- compliance
CFDA 10.553	165,034				
CFDA 10.555	784,705				
CFDA 10.556	5,722				
CFDA 10.559	5,520				
CFDA 84.010	651,457				
CFDA 84.013	123,880				
CFDA 84.027	1,653,559				
CFDA 84.281	259,939				
CFDA 84.365	54,604				
CFDA 84.173	48,202				
CFDA 84.186	26,257				
CFDA 84.002	151,658				
CFDA 93.276	108,226				
	4,195,256				
ISD 0271 BLOOMINGTON		Yes	Yes		
CFDA 10.553	400,865	1 03	103		
CFDA 10.555	1,632,150				
CFDA 84.027	1,967,605				
CFDA 84.173	72,869				
CFDA 84.010	1,025,715				
CFDA 84.367	305,312				
CFDA 84.318	70,706				
CFDA 84.365	201,706				
CFDA 84.186	37,029				
CFDA 84.287	130,833				
CFDA 84.298	2,155				
CFDA 84.002	222,682				
CFDA 93.566	31,752				
CFDA 84.181	235,117				
0.12.1. 0.1.101	6,336,496				
ISD 0272 EDEN PRAIRIE		Yes	Yes	Yes	
CFDA 10.550	210,634				
CFDA 10.553	32,554				
CFDA 10.555	662,027				
CFDA 10.556	500				
CFDA 84.010	554,562				
CFDA 84.027	1,676,266				
CFDA 84.181	65,570				
CFDA 84.173	56,180				
CFDA 84.186	30,839				
CFDA 84.367	220,117				

# Exhibit 4 (Continued)

Adminstering Agency		Audit	Cross Find	Grant	
Entity CFDA Number	Total	Report Acceptable	Non- federal	Federal	Non- compliance
CFDA 84.365	66,532				
	3,575,781				
ISD 0273 EDINA		Yes			
CFDA 84.027	1,138,410				
CFDA 84.173	37,188				
CFDA 84.010	174,462				
CFDA 84.298	16,410				
CFDA 84.367	114,380				
CFDA 84.186	13,950				
CFDA 84.365	28,222				
CFDA 94.004	13,000				
CFDA 10.555	327,007				
CFDA 10.553	24,250				
	1,887,279				
ISD 0276 MINNETONKA		Yes	Yes		
CFDA 10.550	159,518				
CFDA 10.555	351,426				
CFDA 10.556	2,582				
CFDA 84.010	176,863				
CFDA 84.027	1,632,918				
CFDA 84.173	49,506				
CFDA 84.186	11,569				
CFDA 84.367	67,682				
CFDA 84.365	10,576				
CFDA 84.002	12,831				
	2,475,471				
ISD 0277 WESTONKA		Yes	Yes		
CFDA 10.555	193,679				
CFDA 10.553	10,581				
CFDA 10.556	958				
CFDA 84.010	176,355				
CFDA 84.027	504,608				
CFDA 84.173	3,255				
CFDA 84.181	12,140				
CFDA 84.318	103,988				
CFDA 84.186	7,186				
CFDA 84.298	1,487				
CFDA 84.367	86,821				
	1,101,058				
ISD 0278 ORONO		Yes			
CFDA 84.027	349,297				

# Exhibit 4 (Continued)

Adminstering Agency		Audit		cutting lings	Grant
Entity CFDA Number	Total	Report Acceptable	Non- federal	Federal	Non- compliance
CFDA 84.173	30,159				
CFDA 84.010	69,306				
CFDA 84.367	43,515				
CFDA 84.186	4,261				
CFDA 10.555	155,213				
	651,751				
ISD 0279 OSSEO		Yes	Yes		
CFDA 84.027	3,601,289				
CFDA 84.173	129,111				
CFDA 84.181	147,386				
CFDA 84.010	1,629,227				
CFDA 84.318	96,268				
CFDA 84.377	99,842				
CFDA 84.367	567,465				
CFDA 84.186	68,095				
CFDA 84.365	240,411				
CFDA 84.002	153,500				
CFDA 84.287	161,413				
CFDA 84.323	35,292				
CFDA 93.576	93,294				
CFDA 10.555	3,502,197				
CFDA 10.556	1,476				
CFDA 10.553	751,244				
CFDA 10.559	66,503				
	11,344,013				
ISD 0280 RICHFIELD	1 1 6 7 2 2 7	Yes			
CFDA 84.027	1,167,227				
CFDA 84.173	29,401				
CFDA 84.010	569,721				
CFDA 84.367 CFDA 84.186	180,604 19,087				
CFDA 84.180 CFDA 84.365	205,414				
CFDA 84.360 CFDA 84.360	74,132				
CFDA 94.500 CFDA 93.576	57,361				
CFDA 493.570 CFDA 10.553	186,185				
CFDA 10.555	839,031				
CI DA 10.555	3,328,163				
ISD 0281 ROBBINSDALE		Yes	Yes		
CFDA 10.555	2,010,191	103	105		
CFDA 10.553	555,357				
CFDA 10.550	105,288				
CFDA 10.558	107,297				

Exhibit 4 (Continued)

Adminstering Agency		Audit		Crosso Find	Grant	
Entity	Number	Total	Report Acceptable	Non- federal	Federal	Non- compliance
CEDA	10.559	10,854				
	84.027	2,377,694				
	84.298	14,086				
	84.010	1,504,798				
	84.186	49,462				
	84.173	82,845				
	84.367	417,712				
	84.318	72,649				
	84.365	220,672				
CFDA		114,512				
	84.287	50,048				
	84.357	130,157				
	84.002	151,251				
	84.213	149,350				
	84.293	80,214				
	15.130	2,901				
	93.576	64,718				
CIDII		8,272,056				
ISD 0383 S	= ST ANTHONY-NEW BRIGHTON		Yes	Yes		
	84.027	229,483	1 68	1 68		
	84.010	89,749				
	84.367	29,358				
	84.298	70				
	84.173	7,474				
	84.186	1,206				
	10.553	6,984				
	10.550	28,734				
	10.556	1,428				
	10.558	2,160				
	10.555	127,761				
CIDA		524,407				
ISD 0283 S	= ST LOUIS PARK		Yes	Yes		
	84.010	457,832				
	84.027	1,115,590				
	84.173	41,490				
CFDA		41,488				
	84.186	7,925				
	84.196	36,800				
CFDA	84.215	255,489				
	84.367	203,619				
	84.361	30,509				
CIDII						

Exhibit 4 (Continued)

Adminstering Agency		Audit	Crosscutting Findings		Grant	
Entity CFDA Number	Total	Report Acceptable	Non- federal	Federal	Non- compliance	
CFDA 10.555	525,605					
CFDA 10.553	111,699					
CFDA 10.559	21,690					
	2,881,294					
ISD 0284 WAYZATA		Yes	Yes			
CFDA 10.550	130,424					
CFDA 10.553	72,638					
CFDA 10.555	660,047					
CFDA 84.010	244,915					
CFDA 84.365	19,811					
CFDA 84.027	1,644,212					
CFDA 84.173	71,933					
CFDA 84.186	27,869					
CFDA 84.367	155,389					
CFDA 84.298	5,797					
	3,033,035					
ISD 0286 BROOKLYN CENTER		Yes	Yes			
CFDA 84.173	13,270					
CFDA 84.027	379,755					
CFDA 84.010	271,458					
CFDA 84.367	87,491					
CFDA 84.060	9,071					
CFDA 84.186	6,340					
CFDA 84.365	27,502					
CFDA 84.287	348,372					
CFDA 84.360	23,325					
CFDA 84.318	145,760					
CFDA 10.553	173,162					
CFDA 10.555	519,986					
CFDA 10.556	1,268					
	2,006,760					
ISD 0309 PARK RAPIDS		Yes	Yes			
CFDA 10.550	46,343					
CFDA 10.559	5,637					
CFDA 10.553	55,179					
CFDA 10.555	259,426					
CFDA 84.010	234,114					
CFDA 84.048	5,930					
CFDA 84.060	19,538					
CFDA 84.181	20,256					
CFDA 84.281	94,013					
CFDA 84.298	2,704					

Exhibit 4 (Continued)

Adminstering Agency		Audit	Crosscutting Findings		Grant	
Entity CFDA Number	Total	Report Acceptable	Non- federal	Federal	Non- compliance	
CFDA 84.186	31,516					
CFDA 84.318	3,290 777,946					
ISD 0316 COLERAINE		Yes	Yes			
CFDA 10.553	70,972	1 65	1 40			
CFDA 10.555	241,860					
CFDA 84.010	291,978					
CFDA 84.013	10,649					
CFDA 84.186	5,000					
CFDA 84.367	45,787					
	666,246					
ICD 0217 DEED DIVED		Vaa	Vac			
ISD 0317 DEER RIVER CFDA 10.550	30,153	Yes	Yes			
CFDA 10.550 CFDA 10.553	67,896					
CFDA 10.555	194,640					
CFDA 10.559	9,112					
CFDA 10.539 CFDA 84.010	374,806					
CFDA 84.010 CFDA 84.013	25,103					
CFDA 84.013 CFDA 84.186	6,419					
CFDA 84.180 CFDA 84.298	3,420					
CFDA 84.258 CFDA 84.358	24,470					
CFDA 84.367	86,237					
CIDA 84.307	822,256					
ISD 0318 GRAND RAPIDS	00.555	Yes				
CFDA 10.550	89,775					
CFDA 10.553	99,494					
CFDA 10.555	495,320					
CFDA 10.559	32,363					
CFDA 84.010	653,191					
CFDA 84.027	727,375					
CFDA 84.173	30,366					
CFDA 84.181	36,260					
CFDA 84.186	13,666					
CFDA 84.298	3,785					
CFDA 84.367	$\frac{200,566}{2,382,161}$					
ISD 0332 MORA		Yes				
CFDA 10.553	41,462	103				
CFDA 10.555	273.661					
CFDA 10.555 CFDA 84.010	273,661 186,081					

Exhibit 4 (Continued)

Adminstering Agency	y Audit				Grant
Entity CFDA Number	Total	Report Acceptable	Non- federal	Federal	Non- compliance
CFDA 84.186	5,141				
CFDA 84.367	93,562 661,907				
ISD 0333 OGILVIE		Yes			
CFDA 10.553	40,205				
CFDA 10.555	125,267				
CFDA 84.010	138,781				
CFDA 84.357	128,884				
CFDA 84.367	47,041				
CFDA 84.027	8,500				
CFDA 84.048	4,240				
CFDA 84.186	8,120				
CFDA 84.358	14,878				
	515,916				
ISD 0345 NEW LONDON-SPICER		Yes	Yes		
CFDA 84.010	116,621				
CFDA 84.186	3,729				
CFDA 84.367	62,729				
CFDA 84.048	8,983				
CFDA 10.553	38,329				
CFDA 10.555	167,741				
CFDA 10.556	719				
CFDA 10.558	55,360				
	454,211				
ISD 0347 WILLMAR		Yes			
CFDA 10.555	778,856				
CFDA 10.556	230				
CFDA 10.553	405,240				
CFDA 10.550	120,913				
CFDA 10.558	1,154				
CFDA 10.582	38,919				
CFDA 84.010	722,766				
CFDA 84.011	5,312				
CFDA 84.013	171,069				
CFDA 84.367	225,980				
CFDA 84.298	42,800				
CFDA 84.365	69,163				
CFDA 84.186	21,211				
CFDA 84.002	47,892				
	2,651,505				

Exhibit 4 (Continued)

Adminstering Agency		Audit		cutting lings	Grant
Entity CFDA Number	Total	Report Acceptable	Non- federal	Federal	Non- compliance
ISD 0361 INTERNATIONAL FALLS		Yes	Yes		
CFDA 10.553	43,561				
CFDA 10.555	180,315				
CFDA 84.010	213,232				
CFDA 84.186	5,251				
CFDA 84.367	102,038				
	544,397				
ISD 0381 LAKE SUPERIOR (TWO HAR	BORS)	Yes	Yes		
CFDA 10.550	28,816	1 05	1 45		
CFDA 10.553	22,563				
CFDA 10.555	150,720				
CFDA 84.010	178,546				
CFDA 84.027	250,090				
CFDA 84.186	3,986				
CFDA 84.367	75,618				
00000	710,339				
ISD 0394 MONTGOMERY-LONSDALE		Yes	Yes		
CFDA 10.550	1,521				
CFDA 10.553	18,223				
CFDA 10.555	102,650				
CFDA 10.556	763				
CFDA 84.010	112,495				
CFDA 84.365	5,771				
CFDA 84.367	44,893				
CFDA 84.027	222,942				
CFDA 84.298	696				
CFDA 84.186	3,541				
CFDA 84.011	41,007				
	554,502				
ISD 0413 MARSHALL		Yes	Yes		
CFDA 84.027	467,568				
CFDA 84.173	12,967				
CFDA 84.181	24,965				
CFDA 84.298	2,194				
CFDA 84.367	84,695				
CFDA 84.186	7,871				
CFDA 84.010	194,835				
CFDA 84.365	19,970				
CFDA 84.002	113,866				
CFDA 10.555	350,927				
CFDA 10.553	29,777				

Exhibit 4 (Continued)

Adminstering Agency		Audit	Crosscutting Findings		Grant	
Entity CFDA Number	Total	Report Acceptable	Non- federal	Federal	Non- compliance	
CFDA 93.566	36,108					
	1,345,743					
ISD 0423 HUTCHINSON		Yes	Yes			
CFDA 84.010	278,965	1 65	1 45			
CFDA 84.027	518,959					
CFDA 84.173	16,352					
CFDA 84.181	39,585					
CFDA 84.186	7,080					
CFDA 84.298	542					
CFDA 84.365	18,955					
CFDA 84.367	101,737					
CFDA 10.550	61,660					
CFDA 10.553	50,268					
CFDA 10.555	339,252					
CFDA 10.556	120					
CFDA 10.558	8,490					
	1,441,965					
ISD 0432 MAHNOMEN		Yes	Yes	Yes		
CFDA 10.553	48,932	1 03	1 03	103		
CFDA 10.555	150,548					
CFDA 10.550	12,596					
CFDA 84.010	257,794					
CFDA 84.186	4,824					
CFDA 84.367	65,647					
CFDA 84.048	6,068					
	546,409					
ISD 0435 WAUBUN		Yes	Yes	Yes		
CFDA 10.553	64,834	res	res	1 68		
CFDA 10.555 CFDA 10.555	164,327					
CFDA 10.555 CFDA 10.559	6,945					
CFDA 84.010	212,693					
CFDA 84.186	3,930					
CFDA 84.367	68,928					
CFDA 84.318	128,119					
CFDA 10.550	23,782					
CI DI 10.550	673,558					
ISD 0465 LITCHFIELD		Yes	Yes			
CFDA 10.550	43,018	103	105			
CFDA 10.558	4,215					
CFDA 10.553	35,775					
CFDA 10.555	243,301					

# Exhibit 4 (Continued)

#### State of Minnesota Office of the State Auditor Statewide Single Audit

Adminstering Agency		Audit			Grant
Entity CFDA Number	Total	Report Acceptable	Non- federal	Federal	Non- compliance
CFDA 84.010	159,216				
CFDA 84.186	4,800				
CFDA 84.367	73,121				
CFDA 84.027	51,605				
CFDA 84.048	217,742				
	832,793				
ISD 0466 DASSEL-COKATO		Yes			
CFDA 10.550	58,760	1 65			
CFDA 10.553	42,054				
CFDA 10.555	278,283				
CFDA 10.556	536				
CFDA 84.010	193,999				
CFDA 84.013	45,923				
CFDA 84.027	54,679				
CFDA 84.186	3,191				
CFDA 84.367	71,532				
CFDA 84.298	778				
CFDA 84.318	39,790				
	789,525				
ISD 0477 PRINCETON		Yes	Yes		
CFDA 10.553	29,326				
CFDA 10.555	481,631				
CFDA 10.556	535				
CFDA 84.010	224,795				
CFDA 84.186	7,795				
CFDA 84.181	1,176				
CFDA 84.298	46				
CFDA 84.367	102,582				
	847,886				
ISD 0480 ONAMIA		Yes	Yes		
CFDA 10.550	19,696				
CFDA 10.553	59,394				
CFDA 10.555	153,411				
CFDA 10.556	153				
CFDA 10.559	4,947				
CFDA 84.010	355,404				
CFDA 84.013	111,862				
CFDA 84.173	2,092				
CFDA 84.186	5,779				
CFDA 84.287	329,852				
CFDA 84.298	304				

Exhibit 4 (Continued)

Adminstering Agency Entity CFDA Number		Audit	Crosscutting Findings		Grant	
	Total	Report Acceptable	Non- federal	Federal	Non- compliance	
CFDA 84.367	80,491					
	1,123,385					
ISD 0482 LITTLE FALLS		Yes	Yes			
CFDA 10.550	62,444					
CFDA 10.553	130,646					
CFDA 10.555	390,433					
CFDA 84.010	328,976					
CFDA 84.027	607,862					
CFDA 84.173	35,464					
CFDA 84.186	6,077					
CFDA 84.367	142,964					
	1,704,866					
ISD 0492 AUSTIN		Yes	Yes			
CFDA 10.550	120,331					
CFDA 10.553	193,729					
CFDA 10.555	900,482					
CFDA 10.559	50,906					
CFDA 84.010	662,091					
CFDA 84.013	33,936					
CFDA 84.027	906,164					
CFDA 84.048	132,629					
CFDA 84.173	35,003					
CFDA 84.181	38,773					
CFDA 84.186	25,962					
CFDA 84.357	219,951					
CFDA 84.365	65,413					
CFDA 84.367	245,654					
	3,631,024					
ISD 0508 ST PETER		Yes	Yes			
CFDA 10.550	22,693					
CFDA 10.553	51,668					
CFDA 10.555	200,927					
CFDA 10.556	1,100					
CFDA 84.010	186,519					
CFDA 84.013	22,892					
CFDA 84.186	6,392					
CFDA 84.298	398					
CFDA 84.365	8,867					
CFDA 84.367	92,963					
	594,419					

# Exhibit 4 (Continued)

Adminstering Agency		Audit		cutting dings	Grant
Entity CFDA Number	Total	Report Acceptable	Non- federal	Federal	Non- compliance
ISD 0518 WORTHINGTON		Yes	Yes	Yes	
CFDA 10.550	48,497				
CFDA 84.002	91,495				
CFDA 84.010	372,088				
CFDA 84.181	24,850				
CFDA 84.186	7,759				
CFDA 84.213	112,334				
CFDA 84.365	27,162				
CFDA 84.367	105,226				
CFDA 84.027	467,191				
CFDA 84.173	18,557				
CFDA 10.553	183,041				
CFDA 10.555	514,261				
	1,972,461				
ISD 0535 ROCHESTER		Yes	Yes		
CFDA 10.553	311,454	1 05	1 05		
CFDA 10.555	1,837,605				
CFDA 10.550	103,670				
CFDA 10.556	15,136				
CFDA 10.558	1,380				
CFDA 10.559	161,381				
CFDA 84.002	168,701				
CFDA 84.010	1,833,674				
CFDA 84.027	3,256,815				
CFDA 84.048	173,549				
CFDA 84.173	62,921				
CFDA 84.181	135,624				
CFDA 84.186	31,425				
CFDA 84.213	144,000				
CFDA 84.287	534,954				
CFDA 84.298	11,659				
CFDA 84.276 CFDA 84.318	104,752				
CFDA 84.357	177,359				
CFDA 84.365	391,577				
CFDA 84.367	583,510				
CFDA 84.307 CFDA 93.576	100,000				
CFDA 93.576 CFDA 93.566	19,950				
CPDA 33.300	10,161,096				
ISD 0544 FERGUS FALLS		Yes			
CFDA 10.550	44,507	1 00			
CFDA 10.553	49,829				

Exhibit 4 (Continued)

Adminstering Agency		Audit		cutting lings	Grant
Entity CFDA Number	Total	Report Acceptable	Non- federal	Federal	Non- compliance
CFDA 10.556	484				
CFDA 84.002	9,008				
CFDA 84.010	294,485				
CFDA 84.186	8,431				
CFDA 84.367	138,927				
	806,490				
ISD 0548 PELICAN RAPIDS		Yes	Yes	Yes	
CFDA 10.550	17,607				
CFDA 10.553	76,390				
CFDA 10.555	166,914				
CFDA 84.010	231,596				
CFDA 84.186	3,441				
CFDA 84.365	30,969				
CFDA 84.367	43,598				
	570,515				
ISD 0549 PERHAM		Yes	Yes		
CFDA 84.010	187,042				
CFDA 84.367	68,867				
CFDA 84.186	5,777				
CFDA 84.027	15,107				
CFDA 10.555	289,890				
CFDA 10.553	120,077				
CFDA 10.556	172				
	686,932				
ISD 0564 THIEF RIVER FALLS		Yes	Yes		
CFDA 84.010	230,447				
CFDA 84.048	8,181				
CFDA 84.181	11,683				
CFDA 84.186	6,866				
CFDA 84.367	106,689				
CFDA 84.027	427,371				
CFDA 84.173	17,430				
CFDA 10.553	50,054				
CFDA 10.555	274,218				
CFDA 10.556	1,634				
CFDA 10.558	3,079				
	1,137,652				
ISD 0578 PINE CITY		Yes			
CFDA 10.553	63,470				
CFDA 10.555	257,703				
CFDA 84.010	212,696				

# Exhibit 4 (Continued)

Adminstering Agency		Audit	Crosscutting Findings		Grant	
Entity CFDA Number	Total	Report Acceptable	Non- federal	Federal	Non- compliance	
CFDA 84.186	5,018					
CFDA 84.367	92,818 631,705					
ISD 0593 CROOKSTON		Yes				
CFDA 10.555	2,595					
CFDA 10.553	41,763					
CFDA 10.555	214,173					
CFDA 84.010	237,487					
CFDA 84.367	74,726					
CFDA 84.186	5,404					
CFDA 84.181	25,455					
CFDA 84.357	241,262					
CFDA 84.027	298,604					
CFDA 84.173	7,608					
	1,149,077					
ISD 0595 EAST GRAND FORKS		Yes	Yes			
CFDA 84.010	184,443	1 03	103			
CFDA 84.186	4,317					
CFDA 84.298	29					
CFDA 84.367	102,690					
CFDA 10.555	263,366					
CFDA 10.553	49,268					
61211 10.000	604,113					
ISD 0621 MOUNDS VIEW		Yes				
CFDA 84.027	1,925,010	105				
CFDA 84.173	97,086					
CFDA 84.181	619,817					
CFDA 84.010	755,979					
CFDA 84.298	9,419					
CFDA 84.367	287,907					
CFDA 84.186	34,457					
CFDA 84.365	50,168					
CFDA 84.002	38,045					
CFDA 10.555	1,081,230					
CFDA 10.556	1,887					
CFDA 10.553	167,748					
-	5,068,753					
ISD 0622 N ST PAUL-MAPLEWOOD-	-OAKDAL	Yes	Yes			
CFDA 84.027	2,323,701					
CFDA 84.173	70,508					
CFDA 84.010	1,044,833					

Exhibit 4 (Continued)

CFDA Number	Adminstering Agency		Audit	Crosscutting Findings		Grant	
CFDA 84,367       283,835         CFDA 84,298       4,838         CFDA 84,048       21,359         CFDA 84,002       168,515         CFDA 84,323       50,000         CFDA 84,337       173,387         CFDA 93,566       86,700         CFDA 10,555       1,808,801         CFDA 10,553       367,717         6,543,899       ISD 0623 ROSEVILLE       Yes       Yes         CFDA 10,553       177,001         CFDA 10,555       881,819         CFDA 10,556       4,467         CFDA 10,559       25,110         CFDA 84,010       547,550         CFDA 84,173       35,866         CFDA 84,173       35,866         CFDA 84,281       20,2492         CFDA 84,181       31,881         CFDA 84,181       31,881         CFDA 84,186       25,689         CFDA 84,002       100,214         CFDA 84,002       100,214         CFDA 84,010       613,552         CFDA 84,173       65,339         CFDA 84,173       65,339         CFDA 84,002       100,214         CFDA 84,002       10,602,994         CFDA 84,1	•	Total	Report		Federal	Non-	
CFDA 84298       4,838         CFDA 84.048       21,359         CFDA 84.02       168,515         CFDA 84.323       50,000         CFDA 84.357       173,387         CFDA 93,566       86,700         CFDA 10,555       1,808,801         CFDA 10,553       367,717         6,543,899       Test of the control of the contr	CFDA 84.186	43,569					
CFDA 84,048       21,359         CFDA 84,002       168,515         CFDA 84,323       50,000         CFDA 93,566       86,700         CFDA 10,555       1,808,801         CFDA 10,553       367,717         6,543,899       Yes         ISD 0623 ROSEVILLE       Yes       Yes         CFDA 10,553       177,001         CFDA 10,555       881,819         CFDA 10,555       881,819         CFDA 10,556       4,467         CFDA 10,559       25,110         CFDA 84,010       547,550         CFDA 84,173       35,866         CFDA 84,173       35,866         CFDA 84,181       31,881         CFDA 84,181       31,881         CFDA 84,186       22,92         CFDA 84,186       25,689         CFDA 84,002       100,214         CFDA 84,002       100,214         CFDA 84,010       613,552         CFDA 84,173       65,339         CFDA 84,010       613,552         CFDA 84,027       1,602,994         CFDA 84,010       613,552         CFDA 84,027       1,602,994         CFDA 84,010       613,552	CFDA 84.367	283,835					
CFDA 84,082       21,359         CFDA 84,002       168,515         CFDA 84,323       50,000         CFDA 93,566       86,700         CFDA 10,555       1,808,801         CFDA 10,553       367,717         6,543,899       Yes         ISD 0623 ROSEVILLE       Yes         CFDA 10,553       177,001         CFDA 10,555       881,819         CFDA 10,555       881,819         CFDA 10,556       4,467         CFDA 10,559       25,110         CFDA 84,010       547,550         CFDA 84,027       1,312,119         CFDA 84,298       2,292         CFDA 84,281       202,492         CFDA 84,181       31,881         CFDA 84,186       25,689         CFDA 84,020       100,214         CFDA 84,036       84,886         CFDA 84,002       100,214         CFDA 84,037       1,602,994         CFDA 84,038       3,488         CFDA 10,550       16,042         ISD 0624 WHITE BEAR LAKE       Yes         CFDA 84,173       65,339         CFDA 84,186       31,223         CFDA 84,186       31,223         CFDA 84,365	CFDA 84.298	4,838					
CFDA 84,002       168,515         CFDA 84,323       50,000         CFDA 93,566       86,700         CFDA 10,555       1,808,801         CFDA 10,553       367,717         6,543,899       ISD 0623 ROSEVILLE       Yes       Yes         CFDA 10,553       177,001         CFDA 10,555       881,819         CFDA 10,556       4,467         CFDA 10,559       25,110         CFDA 84,010       547,550         CFDA 84,173       35,866         CFDA 84,173       35,866         CFDA 84,181       31,881         CFDA 84,181       31,881         CFDA 84,181       31,881         CFDA 84,186       25,689         CFDA 84,002       100,214         CFDA 84,002       100,214         CFDA 84,002       100,214         CFDA 84,173       65,339         CFDA 84,186       31,223         CFDA 84,186       31,223         CFDA 84,186	CFDA 84.365	96,136					
CFDA 84.323       50,000         CFDA 93.566       86,700         CFDA 10.555       1,808,801         267,717       6,543,899         ISD 0623 ROSEVILLE       Yes         CFDA 10.553       177,001         CFDA 10.555       881,819         CFDA 10.556       4,467         CFDA 10.559       25,110         CFDA 84,010       547,550         CFDA 84,027       1,312,119         CFDA 84,173       35,866         CFDA 84,281       202,492         CFDA 84,281       202,492         CFDA 84,181       31,881         CFDA 84,186       25,689         CFDA 84,002       100,214         CFDA 84,002       100,214         CFDA 84,003       100,214         CFDA 84,010       65,339         CFDA 84,010       613,552         CFDA 84,186       31,223         CFDA 84,365       50,764         C	CFDA 84.048						
CFDA 84.357       173,387         CFDA 93.566       86,700         CFDA 10.555       1,808,801         CFDA 10.553       367,717         6,543,899       ISD 0623 ROSEVILLE       Yes       Yes         CFDA 10.555       881,819         CFDA 10.556       4,467         CFDA 10.559       25,110         CFDA 84,010       547,550         CFDA 84,027       1,312,119         CFDA 84,173       35,866         CFDA 84,181       31,881         CFDA 84,181       31,881         CFDA 84,186       25,689         CFDA 84,186       25,689         CFDA 84,020       100,214         CFDA 84,048       83,488         CFDA 10,550       146,048         3,660,922       ISD 0624 WHITE BEAR LAKE       Yes       Yes         CFDA 84,027       1,602,994       Yes       CFDA 84,027         CFDA 84,037       1,602,994       Yes       Yes         CFDA 84,048       33,660,922       Yes       Yes         ISD 0624 WHITE BEAR LAKE       Yes       Yes       Yes         CFDA 84,037       1,602,994       Yes       Yes         CFDA 84,186<							
CFDA 93.566       86,700         CFDA 10.555       1,808,801         CFDA 10.553       367,717         6,543,899       ISD 0623 ROSEVILLE       Yes       Yes         CFDA 10.555       81,819         CFDA 10.555       881,819         CFDA 10.556       4,467         CFDA 10.559       25,110         CFDA 84.010       547,550         CFDA 84.027       1,312,119         CFDA 84.173       35,866         CFDA 84.281       202,492         CFDA 84.281       202,492         CFDA 84.181       31,881         CFDA 84.186       25,689         CFDA 84.020       100,214         CFDA 84.002       100,214         CFDA 84.048       83,488         CFDA 10.550       146,048         3,660,922       1SD 0624 WHITE BEAR LAKE       Yes         CFDA 84.027       1,602,994         CFDA 84.173       65,339         CFDA 84.173       65,339         CFDA 84.173       65,339         CFDA 84.186       31,223         CFDA 84.365       50,764         CFDA 84.365       50,764         CFDA 84.365       50,764	CFDA 84.323	50,000					
CFDA 10.555       1,808,801         367,717       6,543,899         ISD 0623 ROSEVILLE       Yes         CFDA 10.553       177,001         CFDA 10.555       881,819         CFDA 10.556       4,467         CFDA 10.559       25,110         CFDA 84.010       547,550         CFDA 84.027       1,312,119         CFDA 84.173       35,866         CFDA 84.298       2,292         CFDA 84.281       202,492         CFDA 84.186       25,689         CFDA 84.186       25,689         CFDA 84.02       100,214         CFDA 84.048       83,488         CFDA 10.550       416,048         3,660,922       Yes         ISD 0624 WHITE BEAR LAKE       Yes         CFDA 84.173       65,339         CFDA 84.010       613,552         CFDA 84.367       216,614         CFDA 84.366       50,764         CFDA 84.365       50,764         CFDA 10.555       1,029,434         3,783,910       Yes         ISD 0625 ST PAUL       Yes		173,387					
STATE							
ISD 0623 ROSEVILLE	CFDA 10.555	1,808,801					
ISD 0623 ROSEVILLE	CFDA 10.553	367,717					
CFDA 10.553		6,543,899					
CFDA 10.555	ISD 0623 ROSEVILLE		Yes		Yes		
CFDA 10.556       4,467         CFDA 10.559       25,110         CFDA 84.010       547,550         CFDA 84.027       1,312,119         CFDA 84.173       35,866         CFDA 84.298       2,292         CFDA 84.281       202,492         CFDA 84.186       25,689         CFDA 84.365       84,886         CFDA 84.002       100,214         CFDA 84.048       83,488         CFDA 10.550       146,048         3,660,922       1         ISD 0624 WHITE BEAR LAKE       Yes         Yes       Yes         CFDA 84.027       1,602,994         CFDA 84.173       65,339         CFDA 84.010       613,552         CFDA 84.298       12,735         CFDA 84.366       31,223         CFDA 84.365       50,764         CFDA 84.365       50,764         CFDA 10.553       161,255         CFDA 10.555       1,029,434         3,783,910     ISD 0625 ST PAUL  Yes  Yes	CFDA 10.553	177,001					
CFDA 10.559       25,110         CFDA 84.010       547,550         CFDA 84.027       1,312,119         CFDA 84.173       35,866         CFDA 84.298       2,292         CFDA 84.281       202,492         CFDA 84.186       25,689         CFDA 84.365       84,886         CFDA 84.002       100,214         CFDA 84.048       83,488         CFDA 10.550       146,048         3,660,922         ISD 0624 WHITE BEAR LAKE       Yes         CFDA 84.027       1,602,994         CFDA 84.173       65,339         CFDA 84.173       65,339         CFDA 84.010       613,552         CFDA 84.298       12,735         CFDA 84.367       216,614         CFDA 84.365       50,764         CFDA 84.365       50,764         CFDA 10.553       161,255         CFDA 10.555       1,029,434         3,783,910     ISD 0625 ST PAUL  Yes  Yes	CFDA 10.555	881,819					
CFDA 84.010 CFDA 84.027 CFDA 84.173 35,866 CFDA 84.298 2,292 CFDA 84.281 CFDA 84.181 CFDA 84.186 CFDA 84.365 CFDA 84.020 CFDA 84.002 CFDA 84.048 CFDA 10.550  ISD 0624 WHITE BEAR LAKE CFDA 84.173 CFDA 84.010 CFDA 84.050 CFDA 84.365 CFDA 10.553 CFDA 10.555  L1,029,434 3,783,910 ISD 0625 ST PAUL  Yes Yes	CFDA 10.556	4,467					
CFDA 84.027 CFDA 84.173 CFDA 84.298 CFDA 84.281 CFDA 84.281 CFDA 84.181 CFDA 84.186 CFDA 84.365 CFDA 84.365 CFDA 84.002 CFDA 84.048 CFDA 10.550  ISD 0624 WHITE BEAR LAKE  CFDA 84.07 CFDA 84.173 CFDA 84.174 CFDA 84.175 CFDA 84.175 CFDA 84.176 CFDA 84.177 CFDA 84.178 CFDA 84.179 CFDA 84.179 CFDA 84.179 CFDA 84.179 CFDA 84.186 CFDA 84.298 CFDA 84.367 CFDA 84.365 CFDA 10.555  Indeed a Yes  Yes  Yes  Yes	CFDA 10.559	25,110					
CFDA 84.173 CFDA 84.298 CFDA 84.281 CFDA 84.181 CFDA 84.186 CFDA 84.365 CFDA 84.002 CFDA 84.002 CFDA 84.048 CFDA 10.550  ISD 0624 WHITE BEAR LAKE  CFDA 84.173 CFDA 84.010 CFDA 84.298 CFDA 84.298 CFDA 84.367 CFDA 84.366 CFDA 84.366 CFDA 84.365 CFDA 10.553 CFDA 10.555 CFDA 10.555  LD 0625 ST PAUL  Yes Yes	CFDA 84.010	547,550					
CFDA 84.298       2,292         CFDA 84.181       202,492         CFDA 84.186       25,689         CFDA 84.365       84,886         CFDA 84.002       100,214         CFDA 84.048       83,488         CFDA 10.550       146,048         3,660,922          ISD 0624 WHITE BEAR LAKE       Yes       Yes         CFDA 84.027       1,602,994       Yes       Yes         CFDA 84.173       65,339       Yes       Yes         CFDA 84.010       613,552       Yes       Yes         CFDA 84.298       12,735       Yes       Yes         CFDA 84.367       216,614       Yes       Yes         CFDA 84.365       50,764       Yes       Yes         CFDA 10.553       161,255       Yes       Yes         ISD 0625 ST PAUL       Yes       Yes       Yes	CFDA 84.027	1,312,119					
CFDA 84.281       202,492         CFDA 84.181       31,881         CFDA 84.186       25,689         CFDA 84.365       84,886         CFDA 84.002       100,214         CFDA 84.048       83,488         CFDA 10.550       146,048         3,660,922     ISD 0624 WHITE BEAR LAKE  Yes  Yes  Yes  Yes  CFDA 84.027  CFDA 84.173  CFDA 84.173  CFDA 84.173  CFDA 84.100  613,552  CFDA 84.298  12,735  CFDA 84.367  CFDA 84.367  CFDA 84.366  CFDA 84.365  CFDA 84.365  CFDA 10.553  CFDA 10.553  CFDA 10.555  CFDA 10.555  Lj.029,434  3,783,910  ISD 0625 ST PAUL  Yes  Yes  Yes  Yes  Yes  Yes  Yes  Ye	CFDA 84.173	35,866					
CFDA 84.181 CFDA 84.186 CFDA 84.365 CFDA 84.365 CFDA 84.002 CFDA 84.048 CFDA 10.550  ISD 0624 WHITE BEAR LAKE  CFDA 84.027 CFDA 84.173 CFDA 84.173 CFDA 84.010 CFDA 84.298 CFDA 84.367 CFDA 84.367 CFDA 84.367 CFDA 84.366 CFDA 84.365 CFDA 84.365 CFDA 84.365 CFDA 84.365 CFDA 84.365 CFDA 10.553 CFDA 10.555  ISD 0625 ST PAUL  See Yes  Yes  Yes  Yes  Yes  Yes  Yes  Ye	CFDA 84.298	2,292					
CFDA 84.186 CFDA 84.365 CFDA 84.002 CFDA 84.002 CFDA 84.048 CFDA 10.550  ISD 0624 WHITE BEAR LAKE  CFDA 84.027 CFDA 84.173 CFDA 84.010 CFDA 84.010 CFDA 84.298 CFDA 84.367 CFDA 84.367 CFDA 84.365 CFDA 10.553 CFDA 10.555  CFDA 10.555  ISD 0625 ST PAUL  Yes  Yes  Yes  Yes  Yes  Yes  Yes  Ye	CFDA 84.281	202,492					
CFDA 84.365       84,886         CFDA 84.002       100,214         CFDA 84.048       83,488         CFDA 10.550       146,048         3,660,922       3,660,922         ISD 0624 WHITE BEAR LAKE       Yes       Yes         CFDA 84.027       1,602,994       Yes         CFDA 84.173       65,339       Yes         CFDA 84.010       613,552       Yes         CFDA 84.298       12,735       Yes         CFDA 84.367       216,614       Yes         CFDA 84.365       50,764       Yes         CFDA 10.553       161,255       Yes         CFDA 10.555       1,029,434       Yes         ISD 0625 ST PAUL       Yes       Yes	CFDA 84.181	31,881					
CFDA 84.002       100,214         CFDA 84.048       83,488         CFDA 10.550       146,048         3,660,922       3,660,922         ISD 0624 WHITE BEAR LAKE       Yes         CFDA 84.027       1,602,994         CFDA 84.173       65,339         CFDA 84.010       613,552         CFDA 84.298       12,735         CFDA 84.367       216,614         CFDA 84.365       50,764         CFDA 10.553       161,255         CFDA 10.555       1,029,434         3,783,910       Yes    ISD 0625 ST PAUL Yes Yes	CFDA 84.186	25,689					
$ \begin{array}{c} \text{CFDA 84.048} \\ \text{CFDA 10.550} \\ & & 146,048 \\ \hline & & 3,660,922 \\ \hline \\ \text{ISD 0624 WHITE BEAR LAKE} \\ & & \text{Yes} \\ \hline \\ \text{CFDA 84.027} \\ \text{CFDA 84.173} \\ \text{CFDA 84.010} \\ \text{CFDA 84.298} \\ \text{CFDA 84.367} \\ \text{CFDA 84.186} \\ \text{CFDA 84.186} \\ \text{CFDA 84.365} \\ \text{CFDA 10.553} \\ \text{CFDA 10.555} \\ \hline \\ \text{CFDA 10.555} \\ \hline \\ \text{CFDA 10.555} \\ \hline \\ \text{ISD 0625 ST PAUL} \\ \hline \\ \text{Yes} \\ \text{Yes} \\ \hline \\ \text{Yes} \\ \text{Yes} \\ \hline \\ \text{Yes} \\ \text{Yes} \\ \hline \\ \text{Yes} \\ \hline \\ \text{Yes} \\ \text{Yes} \\ \hline \\ \text{Yes} \\ \hline \\ \text{Yes} \\ \text{Yes} \\ \hline \\ \text{Yes} \\ \text{Yes} \\ \hline \\ \text{Yes} \\ \hline \\ \text{Yes} \\ \text{Yes} \\ \hline \\ \text{Yes} \\ \hline \\ \text{Yes} \\ \text{Yes} \\ \hline \\ \text{Yes} \\ \\ \text{Yes} \\ \hline \\ \text{Yes} \\ \\ \text{Yes} \\ \hline \\ \text{Yes} \\ \\ \text{Yes} \\ \hline \\ \text{Yes} \\ \\ \text{Yes} \\ \hline \\ \text{Yes} \\ \\ \text{Yes} \\ \hline \\ \text{Yes} \\ \\$	CFDA 84.365	84,886					
CFDA 10.550       146,048       3,660,922       ISD 0624 WHITE BEAR LAKE     Yes     Yes       CFDA 84.027     1,602,994     CFDA 84.173     65,339       CFDA 84.010     613,552     CFDA 84.298     12,735       CFDA 84.367     216,614     CFDA 84.186     31,223       CFDA 84.365     50,764     CFDA 10.553     161,255       CFDA 10.555     1,029,434     3,783,910       ISD 0625 ST PAUL     Yes     Yes     Yes	CFDA 84.002	100,214					
SD 0624 WHITE BEAR LAKE   Yes   Yes	CFDA 84.048	83,488					
ISD 0624 WHITE BEAR LAKE  CFDA 84.027 CFDA 84.173 CFDA 84.010 CFDA 84.298 CFDA 84.367 CFDA 84.186 CFDA 84.365 CFDA 84.365 CFDA 10.553 CFDA 10.555  ISD 0625 ST PAUL  Yes Yes  Yes  Yes  Yes  Yes  Yes  Yes	CFDA 10.550	146,048					
CFDA 84.027       1,602,994         CFDA 84.173       65,339         CFDA 84.010       613,552         CFDA 84.298       12,735         CFDA 84.367       216,614         CFDA 84.186       31,223         CFDA 84.365       50,764         CFDA 10.553       161,255         CFDA 10.555       1,029,434         3,783,910       Yes		3,660,922					
CFDA 84.173 CFDA 84.010 CFDA 84.298 CFDA 84.367 CFDA 84.186 CFDA 84.365 CFDA 10.553 CFDA 10.555  ISD 0625 ST PAUL  65,339 65,339 613,552 613,752 614 613,552 616,614 617,735 617,744 617,745 618,745 6	ISD 0624 WHITE BEAR LAKE		Yes	Yes			
$ \begin{array}{cccccccccccccccccccccccccccccccccccc$	CFDA 84.027	1,602,994					
CFDA 84.298       12,735         CFDA 84.367       216,614         CFDA 84.186       31,223         CFDA 84.365       50,764         CFDA 10.553       161,255         CFDA 10.555       1,029,434         3,783,910       Yes    Yes	CFDA 84.173	65,339					
$ \begin{array}{cccccccccccccccccccccccccccccccccccc$	CFDA 84.010	613,552					
$ \begin{array}{cccccccccccccccccccccccccccccccccccc$	CFDA 84.298	12,735					
$ \begin{array}{cccccccccccccccccccccccccccccccccccc$	CFDA 84.367	216,614					
$ \begin{array}{cccccccccccccccccccccccccccccccccccc$	CFDA 84.186	31,223					
CFDA 10.555		50,764					
CFDA 10.555	CFDA 10.553	161,255					
3,783,910 ISD 0625 ST PAUL Yes Yes							
CFDA 10.553 3,460,160	ISD 0625 ST PAUL		Yes	Yes			
	CFDA 10.553	3,460,160					

Exhibit 4 (Continued)

Adminstering Agency		Audit	Crosscutting Findings		Grant
Entity CFDA Number		Report	Non-		Non-
	Total	Acceptable	federal	Federal	compliance
OFD A 10 555	12 749 272				
CFDA 10.555	13,748,373				
CFDA 10.559	1,085,700				
CFDA 10.582	62,242				
CFDA 84.002	956,089				
CFDA 84.010	18,059,925				
CFDA 84.027	10,116,104				
CFDA 84.173	282,461				
CFDA 84.048	632,425				
CFDA 84.181	164,725				
CFDA 84.186	379,622				
CFDA 84.196	100,091				
CFDA 84.318	196,710				
CFDA 84.357	797,271				
CFDA 84.360	17,436				
CFDA 84.365	1,668,659				
CFDA 84.367	2,681,246				
CFDA 84.287	1,235,389				
CFDA 93.576	510,372				
CFDA 45.310	14,996				
	56,169,996				
ISD 0659 NORTHFIELD		Yes	Yes		
CFDA 10.550	71,444				
CFDA 10.553	43,922				
CFDA 10.555	326,994				
CFDA 10.559	10,981				
CFDA 10.556	2,101				
CFDA 84.002	142,107				
CFDA 84.010	236,454				
CFDA 84.027	694,525				
CFDA 84.173	11,576				
CFDA 84.186	8,808				
CFDA 84.298	191				
CFDA 84.365	35,397				
CFDA 84.367	131,523				
CFDA 94.004	11,831				
CIBIT 7 oo I	1,727,854				
ISD 0682 ROSEAU		Yes	Yes		
CFDA 84.010	68,181				
CFDA 84.186	2,880				
CFDA 84.298	120				
CFDA 84.367	38,487				

Exhibit 4 (Continued)

Adminstering Agency		Audit	Crosscutting Findings		Grant	
Entity CFDA Number	Total	Report Acceptable	Non- federal	Federal	Non- compliance	
CFDA 84.173	16,322					
CFDA 10.553	16,875					
CFDA 10.555	156,270					
	671,468					
ISD 0690 WARROAD		Yes	Yes			
CFDA 84.010	125,818					
CFDA 84.367	58,697					
CFDA 84.181	11,100					
CFDA 84.186	1,451					
CFDA 84.298	625					
CFDA 84.027	326,868					
CFDA 84.173	12,551					
CFDA 10.553	40,155					
CFDA 10.555	209,796					
CFDA 10.556	361					
CFDA 16.575	35,125					
	822,547					
ISD 0700 HERMANTOWN		Yes	Yes			
CFDA 10.550	32,348					
CFDA 10.555	107,524					
CFDA 84.010	83,525					
CFDA 84.027	254,998					
CFDA 84.367	42,305					
	520,700					
ISD 0701 HIBBING		Yes	Yes	Yes		
CFDA 10.553	83,820	1 00	1 00	2 05		
CFDA 10.555	318,829					
CFDA 84.010	390,069					
CFDA 84.367	147,466					
CFDA 84.027	545,417					
CFDA 84.173	22,205					
CFDA 84.181	11,810					
CFDA 84.048	25,324					
CFDA 84.186	6,453					
CFDA 84.360	24,184					
CFDA 84.002	14,311					
- · · · · · · · · · · ·	1,589,888					
ISD 0704 PROCTOR		Yes	Yes			
CFDA 10.550	39,518		- 40			
CFDA 10.555	164,492					
CFDA 84.010	117,656					

Exhibit 4 (Continued)

Adminstering Agency		Audit	Crosscutting Findings		Grant
Entity CFDA Number	Total	Report Acceptable	Non- federal	Federal	Non- compliance
CFDA 84.186	4,283				
CFDA 84.318	133,356				
CFDA 84.367	63,467				
	522,772				
ISD 0706 VIRGINIA		Yes	Yes	Yes	
CFDA 10.553	37,549				
CFDA 10.555	229,989				
CFDA 10.550	42,769				
CFDA 84.010	197,071				
CFDA 84.048	110,244				
CFDA 84.367	78,198				
CFDA 94.004	12,515				
	708,335				
ISD 0707 NETT LAKE		Yes			
CFDA 10.553	11,169				
CFDA 10.555	24,550				
CFDA 10.558	2,158				
CFDA 84.010	36,257				
CFDA 84.186	521				
CFDA 84.367	7,906				
	82,561				
ISD 0709 DULUTH		Yes	Yes		
CFDA 10.550	199,336				
CFDA 10.553	359,756				
CFDA 10.555	1,208,717				
CFDA 10.559 CFDA 16.540	121,845				
CFDA 16.340 CFDA 84.002	5,000 30,426				
CFDA 84.002 CFDA 84.010	2,478,564				
CFDA 84.010 CFDA 84.048	164,112				
CFDA 84.027	2,769,824				
CFDA 84.173	94,909				
CFDA 84.181	83,303				
CFDA 84.186	62,000				
CFDA 84.196	103,363				
CFDA 84.298	7,789				
CFDA 84.318	15,341				
CFDA 84.323	41,094				
CFDA 84.360	36,777				
CFDA 84.367	780,319				

# Exhibit 4 (Continued)

Adminstering Agency Entity CFDA Number		Audit	Crosscutting Findings		Grant	
	Total	Report Acceptable	Non- federal	Federal	Non- compliance	
CFDA 94.004	12,940					
_	8,575,415					
ISD 0712 MOUNTAIN IRON - BUHL		Yes	Yes			
CFDA 10.550	17,430					
CFDA 10.553	30,010					
CFDA 10.555	82,750					
CFDA 84.010	225,433					
CFDA 84.367	50,514					
CFDA 84.298	1,147					
CFDA 84.186	374					
	407,658					
ISD 0716 BELLE PLAINE		Yes	Yes			
CFDA 10.550	31,367					
CFDA 10.553	15,495					
CFDA 10.555	110,465					
CFDA 84.027	209,991					
CFDA 84.173	2,083					
CFDA 84.010	103,402					
CFDA 84.367	39,905					
CFDA 84.186	8,754					
CFDA 84.298	38					
	521,500					
ISD 0717 JORDAN		Yes	Yes			
CFDA 10.553	18,268					
CFDA 10.555	185,470					
CFDA 10.550	52,702					
CFDA 10.556	154					
CFDA 84.010	64,479					
CFDA 84.027	268,797					
CFDA 84.173	6,905					
CFDA 84.186	3,068					
CFDA 84.367	50,864					
	650,707					
ISD 0719 PRIOR LAKE - SAVAGE		Yes	Yes			
CFDA 10.553	2,375					
CFDA 10.555	324,499					
CFDA 10.556	5,803					
CFDA 10.550	102,549					
CFDA 84.010	191,643					
CFDA 84.298	3,342					
CFDA 84.186	13,454					

Exhibit 4 (Continued)

Adminstering Agency Entity CFDA Number		Audit		cutting lings	Grant	
	Total	Report Acceptable	Non- federal	Federal	Non- compliance	
CFDA 84.367	120,022					
CFDA 84.365	25,126					
CFDA 84.027	973,126					
CFDA 84.173	$\frac{20,834}{1,782,773}$					
ISD 0720 SHAKOPEE		Yes	Yes			
CFDA 84.173	12,899					
CFDA 84.027	1,106,718					
CFDA 84.010	245,929					
CFDA 84.367	104,837					
CFDA 84.298	1,476					
CFDA 84.186	11,687					
CFDA 84.365	100,644					
CFDA 84.181	44,083					
CFDA 10.553	154,295					
CFDA 10.555	933,578					
CFDA 10.556	<u>714</u> 2,716,860					
ISD 0721 NEW PRAGUE		Yes	Yes			
CFDA 10.550	56,832					
CFDA 10.555	179,760					
CFDA 84.010	87,520					
CFDA 84.367	62,654					
CFDA 84.186	8,133					
CFDA 84.298	2,778					
CFDA 84.048	5,918					
CFDA 84.027	822,391					
CFDA 84.181	17,840					
	1,243,826					
ISD 0727 BIG LAKE		Yes	Yes			
CFDA 10.555	441,857					
CFDA 10.556	588					
CFDA 84.010	91,952					
CFDA 84.186	5,014					
CFDA 84.367	31,847					
ICD 0720 ELV DIVED	571,258	V	V			
ISD 0728 ELK RIVER	1.026.006	Yes	Yes			
CFDA 84.027	1,936,986					
CFDA 84.173	58,224					
CFDA 84.010	262,494 104,473					
CFDA 84.367	194,473					

# Exhibit 4 (Continued)

Adminstering Agency		Audit	Crosscutting Findings		Grant	
Entity CFDA Number	Total	Report Acceptable	Non- federal	Federal	Non- compliance	
CFDA 84.298	12,586					
CFDA 84.186	30,751					
CFDA 84.365	48,907					
CFDA 10.553	157,775					
CFDA 10.555	1,198,036					
	3,900,232					
ISD 0740 MELROSE		Yes	Yes			
CFDA 10.550	22,082					
CFDA 10.553	24,941					
CFDA 10.555	194,915					
CFDA 84.010	187,415					
CFDA 84.186	4,650					
CFDA 84.365	18,248					
CFDA 84.367	83,790					
	536,041					
ISD 0742 ST CLOUD		Yes	Yes			
CFDA 10.550	218,199					
CFDA 10.553	285,910					
CFDA 10.555	1,466,478					
CFDA 10.556	7,037					
CFDA 10.582	48,979					
CFDA 84.002	68,667					
CFDA 84.010	1,342,509					
CFDA 84.013	26,342					
CFDA 84.027	2,238,531					
CFDA 84.173	112,186					
CFDA 84.186	42,557					
CFDA 84.196	54,462					
CFDA 84.357	22,098					
CFDA 84.365	172,109					
CFDA 84.366	173,904					
CFDA 84.367	554,078					
CFDA 84.377	53,054					
CFDA 94.006	14,000					
CFDA 84.048	14,710					
	6,915,810					
ISD 0745 ALBANY		Yes	Yes			
CFDA 10.550	51,330					
CFDA 10.555	159,056					
CFDA 10.556	648					
CFDA 84.010	171,937					
CFDA 84.186	4,561					

Exhibit 4 (Continued)

Adminstering Agency		Audit	Crosscutting Findings		Grant	
Entity CFDA Number	Total	Report Acceptable	Non- federal	Federal	Non- compliance	
CFDA 84.367	97,060					
CFDA 84.027	19,396 503,988					
ISD 0748 SARTELL		Yes	Yes			
CFDA 10.555	104,824					
CFDA 10.553	22,687					
CFDA 10.555	258,833					
CFDA 84.010	210,090					
CFDA 84.186	7,180					
CFDA 84.367	68,425					
	672,039					
ISD 0750 ROCORI AREA SCHOOLS		Yes	Yes			
CFDA 10.550	60,681					
CFDA 10.553	33,942					
CFDA 10.555	273,959					
CFDA 10.556	1,029					
CFDA 84.010	149,244					
CFDA 84.048	7,596					
CFDA 84.186	5,633					
CFDA 84.298	5,301					
CFDA 84.367	75,606					
	612,991					
ISD 0761 OWATONNA		Yes	Yes			
CFDA 10.550	105,231					
CFDA 10.553	186,617					
CFDA 10.555	631,482					
CFDA 10.558	6,817					
CFDA 10.559	15,151					
CFDA 84.002	49,553					
CFDA 84.010	392,521					
CFDA 84.011	2,300					
CFDA 84.027	1,387,211					
CFDA 84.048	20,779					
CFDA 84.173	36,186					
CFDA 84.181	22,385					
CFDA 84.186	21,469					
CFDA 84.357	210,369					
CFDA 84.365	32,436					
CFDA 84.367	140,546					
	3,261,053					

# Exhibit 4 (Continued)

Adminstering Agency Entity CFDA Number		Audit	Crosscutting Findings		Grant
	Total	Report Acceptable	Non- federal	Federal	Non- compliance
ISD 0777 BENSON		Yes	Yes		
CFDA 10.500	33,543				
CFDA 10.553	35,501				
CFDA 10.555	111,574				
CFDA 84.010	122,482				
CFDA 84.367	45,943				
CFDA 84.186	3,014				
CFDA 84.048	330				
CFDA 84.027	224,837				
	577,224				
ISD 0829 WASECA		Yes	Yes		
CFDA 10.550	43,358				
CFDA 10.558	7,609				
CFDA 10.553	33,902				
CFDA 10.555	272,260				
CFDA 10.556	601				
CFDA 84.002	16,682				
CFDA 84.010	252,550				
CFDA 84.027	1,023,240				
CFDA 84.048	5,419				
CFDA 84.173	75,602				
CFDA 84.181	20,186				
CFDA 84.186	6,873				
CFDA 84.298	925				
CFDA 84.365	12,688				
CFDA 84.367	80,340				
	1,852,235				
ISD 0831 FOREST LAKE		Yes	Yes		
CFDA 84.173	84,644				
CFDA 84.027	1,314,868				
CFDA 84.323	50,000				
CFDA 84.010	409,668				
CFDA 84.365	4,180				
CFDA 84.367	217,127				
CFDA 84.186	15,844				
CFDA 84.181	212,088				
CFDA 10.553	122,237				
CFDA 10.555	883,264				
	3,313,920				
ISD 0832 MAHTOMEDI		Yes	Yes		
CFDA 10.550	47,613				
CFDA 10.553	9,274				

Exhibit 4 (Continued)

Adminstering Agency	gency Audit		Crosscutting Findings		Grant	
Entity		Report	Non-		Non-	
CFDA Number	Total	Acceptable	federal	Federal	compliance	
CFDA 10.555	170,142					
CFDA 10.556	2,937					
CFDA 84.010	90,170					
CFDA 84.027	561,570					
CFDA 84.173	15,873					
CFDA 84.186	5,411					
CFDA 84.367	62,310					
GIBIT 01.507	965,300					
ISD 0833 SO WASHINGTON COUNTY		Yes	Yes			
CFDA 84.027	2,787,248					
CFDA 84.173	63,011					
CFDA 84.010	363,854					
CFDA 84.367	298,771					
CFDA 84.318	123,559					
CFDA 84.365	70,054					
CFDA 84.048	64,539					
CFDA 84.186	34,279					
CFDA 84.002	21,888					
CFDA 84.181	43,212					
CFDA 10.553	112,031					
CFDA 10.555	1,318,653					
CFDA 10.556	15,057					
	5,316,156					
ISD 0834 STILLWATER CFDA 84.027	1,573,816	Yes				
CFDA 84.173	43,220					
CFDA 84.173 CFDA 84.010	395,480					
CFDA 84.365	11,814					
CFDA 84.367	243,043					
CFDA 84.186	26,378					
CFDA 10.553	51,563					
CFDA 10.555	588,820					
CrDA 10.555	2,934,134					
ISD 0840 ST JAMES		Yes	Yes			
CFDA 10.550	31,170					
CFDA 10.553	48,650					
CFDA 10.555	209,359					
CFDA 84.010	165,275					
CFDA 84.027	115,027					
CFDA 84.048	4,584					
CFDA 84.186	3,976					
CFDA 84.213	65,694					

# Exhibit 4 (Continued)

Adminstering Agency		Audit	Crosscutting Findings		Grant
Entity CFDA Number	Total	Report Acceptable	Non- federal	Federal	Non- compliance
CFDA 84.365	25,181				
CFDA 84.367	65,725				
	734,641				
ISD 0861 WINONA		Yes			
CFDA 10.550	73,397				
CFDA 10.555	460,992				
CFDA 10.553	100,551				
CFDA 84.002	19,948				
CFDA 84.010	525,370				
CFDA 84.013	21,930				
CFDA 84.367	290,421				
CFDA 84.365	8,584				
CFDA 84.186	12,355				
CFDA 84.298	1,541				
CFDA 84.173	15,256				
CFDA 84.027	107,882				
	1,638,227				
ISD 0876 ANNANDALE		Yes	Yes		
CFDA 10.555	215,782				
CFDA 10.553	12,386				
CFDA 10.556	1,560				
CFDA 84.010	203,932				
CFDA 84.186	6,244				
CFDA 84.318	127,737				
CFDA 84.367	69,874				
	637,515				
ISD 0877 BUFFALO-HANOVER-	MONTROSE	Yes	Yes		
CFDA 10.550	165,932				
CFDA 10.553	87,211				
CFDA 10.555	582,273				
CFDA 10.556	3,049				
CFDA 84.010	355,780				
CFDA 84.027	1,115,354				
CFDA 84.173	22,674				
CFDA 84.186	12,922				
CFDA 84.365	11,919				
CFDA 84.367	170,432				
	2,527,546				
ISD 0882 MONTICELLO		Yes	Yes		
CFDA 10.553	22,426				
CFDA 10.555	381,099				

# Exhibit 4 (Continued)

Adminstering Agency		Audit		cutting dings	Grant
Entity		Report	Non-		Non-
CFDA Number	Total	Acceptable	federal	Federal	compliance
CFDA 10.556	5,278				
CFDA 10.550	116,960				
CFDA 84.002	54,252				
CFDA 84.010	124,032				
CFDA 84.027	1,924,165				
CFDA 84.173	82,358				
CFDA 84.181	89,596				
CFDA 84.186	6,755				
CFDA 84.367	110,749				
_	2,917,670				
ISD 0883 ROCKFORD		Yes	Yes		
CFDA 10.550	9,679				
CFDA 10.553	22,461				
CFDA 10.555	168,294				
CFDA 84.010	99,131				
CFDA 84.027	91,415				
CFDA 84.186	3,519				
CFDA 84.367	31,533				
CFDA 84.287	566,234				
CFDA 84.287	992,266				
ICD 0005 CT MICHAEL ALDEDTSHLLE	772,200	V	37		
ISD 0885 ST MICHAEL-ALBERTVILLE CFDA 10.555	317,043	Yes	Yes		
CFDA 10.555 CFDA 10.556	6,951				
CFDA 84.010	95,744				
CFDA 84.010	65,198				
CFDA 84.281	49,008				
CFDA 84.365	20,036				
CFDA 84.186	12,323				
CFDA 84.298	11,375				
=	577,678				
ISD 0912 MILACA		Yes	Yes		
CFDA 84.010	225,289				
CFDA 84.048	10,106				
CFDA 84.186	6,510				
CFDA 84.318	17				
CFDA 84.367	86,927				
CFDA 10.550	57,544				
CFDA 10.553	59,415				
CFDA 10.555	276,945				
CFDA 10.556	251				
<del>-</del>	723,004				

Exhibit 4 (Continued)

Adminstering Agency		Audit	Crosscutting Findings		Grant	
Entity CFDA Number	Total	Report Acceptable	Non- federal	Federal	Non- compliance	
ISD 2142 ST LOUIS COUNTY		Yes	Yes	Yes		
CFDA 10.553	102,101	1 05	1 05	1 05		
CFDA 10.555	336,415					
CFDA 10.550	47,427					
CFDA 84.010	415,130					
CFDA 84.186	8,329					
CFDA 84.367	166,671					
	1,076,073					
ISD 2143 WATERVILLE-ELYSIAN-I	MORRISTO	Yes	Yes			
CFDA 10.553	18,580					
CFDA 10.555	107,679					
CFDA 10.550	23,253					
CFDA 84.010	98,610					
CFDA 84.027	216,463					
CFDA 84.048	2,789					
CFDA 84.173	14,169					
CFDA 84.186	2,276					
CFDA 84.367	49,992					
	533,811					
ISD 2144 CHISAGO LAKES (LINDS)		Yes	Yes			
CFDA 84.010	210,164					
CFDA 84.027	107,529					
CFDA 84.048	18,231					
CFDA 84.186	7,884					
CFDA 84.367	104,819					
CFDA 10.550	55,340					
CFDA 10.553	53,503					
CFDA 10.555	315,982					
CFDA 10.556	4,587					
700 2440 250 250 250 4 250 4 250 4	878,039					
ISD 2149 MINNEWASKA AREA	24.261	Yes	Yes	Yes		
CFDA 10.550	34,361					
CFDA 10.553	74,882					
CFDA 04.010	171,617					
CFDA 84.010	166,891					
CFDA 84.367	74,228					
CFDA 84.186	4,222					
CFDA 84.048	2,419					
CFDA 84.027	152,692					
	681,312					

Exhibit 4 (Continued)

Adminstering Agency		Audit		cutting lings	Grant
Entity		Report	Non-		Non-
CFDA Number	Total	Acceptable	federal	Federal	compliance
ISD 2154 EVELETH-GILBERT		Yes	Yes	Yes	
CFDA 10.553	36,459	1 05	1 05	1 03	
CFDA 10.555	168,345				
CFDA 10.550	32,542				
CFDA 84.010	160,411				
CFDA 84.186	5,831				
CFDA 84.367	73,868				
CI DA 64.507	477,456				
ISD 2155 WADENA-DEER CREEK		Yes	Yes	Yes	
CFDA 10.550	37,533				
CFDA 10.553	134,256				
CFDA 10.555	237,461				
CFDA 10.558	14,484				
CFDA 10.559	16,404				
CFDA 84.002	22,569				
CFDA 84.010	257,781				
CFDA 84.027	13,407				
CFDA 84.186	5,313				
CFDA 84.298	77,932				
CFDA 84.367	1,051				
- -	818,191				
ISD 2164 DILWORTH-GLYNDON-FELTO		Yes	Yes	Yes	
CFDA 10.553	32,713				
CFDA 10.555	130,193				
CFDA 84.010	196,143				
CFDA 84.027	246,743				
CFDA 84.173	5,517				
CFDA 84.186	2,432				
CFDA 84.367	63,184				
CFDA 84.298	698				
CFDA 84.318	5,400				
=	683,023				
ISD 2165 HINCKLEY-FINLAYSON		Yes			
CFDA 10.553	29,545				
CFDA 10.555	159,080				
CFDA 84.002	1,161				
CFDA 84.010	254,509				
CFDA 84.027	61,638				
CFDA 84.041	53,730				
CFDA 84.048	14,804				
CFDA 84.060	21,631				
CFDA 84.186	4,945				

Exhibit 4 (Continued)

Adminstering Agency		Audit	Crosscutting Findings		Grant	
Entity CFDA Number	Total	Report Acceptable	Non- federal	Federal	Non- compliance	
CFDA 84.367	66,041					
	667,084					
ISD 2170 STAPLES - MOTLEY		Yes	Yes			
CFDA 10.550	55,101					
CFDA 10.553	90,477					
CFDA 10.555	295,124					
CFDA 84.010	297,615					
CFDA 84.186	7,180					
CFDA 84.367	127,180					
CFDA 84.298	23					
CFDA 84.027	30,877					
	903,577					
ISD 2174 PINE RIVER - BACKUS		Yes	Yes			
CFDA 10.553	66,943	1 03	1 03			
CFDA 10.555	192,254					
CFDA 10.550	18,561					
CFDA 10.558	5,444					
CFDA 84.010	270,683					
CFDA 84.186	5,820					
CFDA 84.367	91,791					
CI DA 04.507	651,496					
ICD 2104 LINEDNE		<b>3</b> 7	3.7			
ISD 2184 LUVERNE	171 220	Yes	Yes			
CFDA 84.010 CFDA 84.298	171,339 451					
CFDA 84.186	3,775					
CFDA 84.180 CFDA 84.181	4,612					
CFDA 84.181 CFDA 84.367	57,578					
CFDA 84.367 CFDA 10.550	31,382					
CFDA 10.550 CFDA 10.553	29,317					
CFDA 10.555 CFDA 10.555	139,169					
CFDA 10.555	437,623					
	437,023					
ISD 2190 YELLOW MEDICINE EAST		Yes	Yes			
CFDA 84.027	5,693					
CFDA 84.011	2,300					
CFDA 84.186	6,094					
CFDA 84.010	108,685					
CFDA 84.367	44,448					
CFDA 10.555	172,103					
CFDA 10.553	34,974					
	374,297					

Exhibit 4 (Continued)

Adminstering Agency		Audit	Crosscutting Findings		Grant	
Entity CFDA Number	Total	Report Acceptable	Non- federal	Federal	Non- compliance	
ISD 2198 FILLMORE CENTRAL (PF	RESTON)	Yes				
CFDA 84.010	141,516					
CFDA 84.367	50,728					
CFDA 84.186	1,703					
CFDA 84.027	221,838					
CFDA 84.173	10,977					
CFDA 84.181	12,753					
CFDA 84.048	3,087					
CFDA 10.550	20,764					
CFDA 10.553	10,376					
CFDA 10.555	77,469					
	551,211					
ISD 2311 CLEARBROOK-GONVICK		Yes	Yes	Yes		
CFDA 84.002	13,132	1 65	1 68	168		
CFDA 84.010	78,976					
CFDA 84.010 CFDA 84.048	2,765					
CFDA 84.048 CFDA 84.287	131,430					
CFDA 84.287 CFDA 84.367	29,360					
CFDA 84.307 CFDA 10.550	11,010					
CFDA 10.550 CFDA 10.553	24,383					
CFDA 10.555	80,631					
CFDA 10.555	371,687					
ISD 2364 BELGRADE-BROOTEN-E		Yes	Yes			
CFDA 10.555	149,773					
CFDA 10.553	31,167					
CFDA 84.010	227,427					
CFDA 84.011	66,777					
CFDA 84.186	4,550					
CFDA 84.298	119					
CFDA 84.367	44,358					
	524,171					
ISD 2396 ATWATER-COSMOS-GRO		Yes	Yes			
CFDA 10.550	26,977					
CFDA 10.553	49,355					
CFDA 10.555	133,502					
CFDA 84.010	131,354					
CFDA 84.186	3,110					
CFDA 84.298	1,942					
CFDA 84.367	32,455					
	378,695					

# Exhibit 4 (Continued)

Adminstering Agency		Audit		cutting lings	Grant	
Entity CFDA Number	Total	Report Acceptable	Non- federal	Federal	Non- compliance	
ISD 2580 EAST CENTRAL SCHOO	DLS	Yes	Yes			
CFDA 10.553	25,492					
CFDA 10.555	147,656					
CFDA 10.550	23,999					
CFDA 84.027	22,132					
CFDA 84.002	6,501					
CFDA 84.010	201,943					
CFDA 84.186	4,198					
CFDA 84.298	14					
CFDA 84.367	60,717					
CI DA 04.507	492,652					
	<u> </u>					
ISD 2689 PIPESTONE-JASPER		Yes	Yes	Yes		
CFDA 10.550	32,339					
CFDA 10.553	76,371					
CFDA 10.555	196,317					
CFDA 10.556	18,674					
CFDA 10.559	18,674					
CFDA 84.010	138,203					
CFDA 84.173	101					
CFDA 84.181	8,881					
CFDA 84.186	4,588					
CFDA 84.367	57,821					
	551,969					
ISD 2711 MESABI EAST SCHOOL	S (AURORA)	Yes	Yes			
CFDA 10.550	18,861					
CFDA 10.553	29,858					
CFDA 10.555	120,563					
CFDA 84.010	225,734					
CFDA 84.186	4,959					
CFDA 84.367	49,829					
CFDA 84.298	357					
	450,161					
ISD 2752 FAIRMONT AREA SCHO	OOLS	Yes	Yes			
CFDA 10.550	45,530					
CFDA 10.553	59,167					
CFDA 10.555	289,402					
CFDA 10.556	995					
CFDA 84.010	382,836					
CFDA 84.011	2,300					
CFDA 84.186	10,711					
CFDA 84.298	658					
CFDA 84.365	25,623					

Exhibit 4 (Continued)

Adminstering Agency		Audit	Crosscutting Findings		Grant	
Entity		Report	Non-		Non-	
CFDA Number	Total	Acceptable	federal	Federal	compliance	
CFDA 84.367	87,406					
21 211 2 2	904,628					
ISD 2853 LAC QUI PARLE VALLEY		Yes	Yes			
CFDA 10.553	48,344					
CFDA 10.555	134,127					
CFDA 10.558	24,073					
CFDA 84.010	99,485					
CFDA 84.164	53,492					
CFDA 84.186	2,966					
CFDA 84.298	1,201					
	363,688					
ISD 2859 GLENCOE-SILVER LAKE		Yes	Yes			
CFDA 10.550	50,463					
CFDA 10.553	41,626					
CFDA 10.555	242,258					
CFDA 10.558	809					
CFDA 84.010	152,430					
CFDA 84.011	64,975					
CFDA 84.027	175,095					
CFDA 84.173	10,940					
CFDA 84.186	4,112					
CFDA 84.367	50,870					
CFDA 84.365	14,840					
CI DA 64.303	808,418					
ISD 2860 BLUE EARTH AREA SCHOO	LS	Yes	Yes			
CFDA 10.550	39,029					
CFDA 10.553	37,198					
CFDA 10.555	202,068					
CFDA 10.556	744					
CFDA 84.002	12,949					
CFDA 84.010	254,904					
CFDA 84.013	114,369					
CFDA 84.298	63					
CFDA 84.186	5,674					
CFDA 84.160 CFDA 84.367	73,738					
CFDA 64.307	740,736					
ISD 2897 REDWOOD FALLS		Yes	Yes	Yes		
CFDA 10.550	24,544					
CFDA 10.553	67,915					
CFDA 10.555	164,518					
UFDA 10.333						

Exhibit 4 (Continued)

Adminstering Agency	ainstering Agency		Crosscutting Findings		Grant
Entity CFDA Number	Total	Audit Report Acceptable	Non- federal	Federal	Non- compliance
CFDA 84.186	3,049				
CFDA 84.367	57,349				
CFDA 84.298	1,038				
=	439,124				
KOOCHICHING COUNTY		Yes	Yes	Yes	
CFDA 93.596 =	7,886				
KOOTASCA COMM ACTION INC		Yes	Yes		
CFDA 10.558	68,104				
LAKES & PINES COMM ACT COUNCIL		Yes			
CFDA 10.558	22,999				
LAKES COUNTRY SERVICE COOPERAT	ΓIVE	Yes	Yes		
CFDA 84.010	267,561				
CFDA 84.027	613,825				
CFDA 84.048	243,268				
CFDA 84.215	340,019				
CFDA 84.318	20,180				
=	1,484,853				
LAKES INTERNATIONAL LANGUAGE		Yes			
CFDA 84.010	9,279				
CFDA 84.027	42,855				
CFDA 84.293	269,397				
CFDA 84.367	1,082				
=	322,613				
LEARNING FOR LEADERSHIP CHARTE		Yes	Yes		
CFDA 84.354	573,011				
CFDA 84.282	324,666				
CFDA 84.027	20,515 918,192				
LIFETRACK RESOURCES		Yes	Yes		
CFDA 10.558	17,201				
CFDA 84.126	12,012				
<u> </u>	29,213				
MAHUBE COMMUNITY COUNCIL		Yes			
CFDA 10.558	104,410	1 00			
=======================================					

Exhibit 4 (Continued)

minstering Agency		Audit	Crosscutting Findings		Grant
Entity		Report	Non-		Non-
CFDA Number	Total	Acceptable	federal	Federal	compliance
MEENED WOLCHT CRECIAL ED COOR		<b>V</b>			
MEEKER-WRIGHT SPECIAL ED COOP	2 120 505	Yes			
CFDA 84.027	2,130,585				
CFDA 84.173	98,233				
CFDA 84.181	149,399				
=	2,378,217				
METRO TWIN CITIES AREA SERVICE CO	OOP	Yes	Yes	Yes	
CFDA 84.027	1,096,748				
CFDA 84.173	112,674				
CFDA 84.326	170,625				
CFDA 84.010	889,094				
	2,269,141				
MID STATE EDUCATION DISTRICT		Yes	Yes	Yes	
CFDA 84.027	663,157				
CFDA 84.173	59,808				
CFDA 84.048	53,913				
CFDA 84.181	27,337				
	804,215				
MIDWEST SPECIAL ED COOP		Yes	Yes	Yes	
CFDA 84.027	727,910				
CFDA 84.173	41,048				
<del>-</del>	768,958				
MN RIVER VALLEY ED DISTRICT		Yes	Yes		
CFDA 84.027	394,584				
CFDA 84.173	22,708				
CFDA 84.318	83,846				
CFDA 84.365	42,686				
CFDA 84.366	114,776				
_	658,600				
MN RIVER VALLEY SPEC ED COOP		Yes			
CFDA 84.027	769,641				
CFDA 84.173	9,761				
CFDA 84.181	134,402				
	913,804				
MN TRANSITIONS CHARTER SCHOOL		Yes	Yes		
CFDA 84.298	319,829				
CFDA 84.181	312,693				
CFDA 84.276	44,319				
CFDA 84.282	441,590				
CFDA 10.555	255,256				

Exhibit 4 (Continued)

Adminstering Agency	ng Agency Audit		Crosscutting Findings		Grant	
Entity CFDA Number	Total	Report Acceptable	Non- federal	Federal	Non- compliance	
CFDA 10.553	102,975 1,476,662					
MN VALLEY ACTION COUNCIL		Yes				
CFDA 10.557	148,429	2 00				
MN VALLEY EDUCATION DISTRICT		Yes	Yes			
CFDA 84.027	1,177,369					
CFDA 84.048	1,000					
CFDA 84.173	79,478					
CFDA 84.181	43,120 1,300,967					
NATIONAL JOINT POWERS ALLIANCE		Yes	Yes			
CFDA 84.027	1,190,704					
CFDA 84.173	10,000					
	1,200,704					
NAYTAHWAUSH COMMUNITY SCHOOL	,	Yes	Yes			
CFDA 10.553	14,472					
CFDA 10.555	35,262					
CFDA 84.010	30,835					
CFDA 84.367	18,733					
CFDA 84.027	37,426					
CFDA 84.282	377					
	137,105					
NEW CITY SCHOOL		Yes	Yes			
CFDA 84.027	25,357					
CFDA 84.010	31,282					
CFDA 84.367	5,839					
CFDA 84.282	429,224					
CFDA 10.555	26,609					
	518,311					
NEW MILLENNIUM ACADEMY		Yes				
CFDA 10.553	83,138					
CFDA 10.555	143,988					
CFDA 84.010	175,211					
CFDA 84.027	77,219					
CFDA 84.367	12,013					
CFDA 84.365	34,557					
	526,126					
NEW SPIRIT SCHOOLS CHARTER 4029		Yes	Yes		Yes	
CFDA 10.553	54,942					

Exhibit 4 (Continued)

Adminstering Agency		ering Agency Audit			cutting lings	Grant	
Entity			Report	Non-		Non-	
CFDA Nu	mber	Total	Acceptable	federal	Federal	compliance	
CFDA 10.	555	116,314					
CFDA 10.	559	5,559					
CFDA 84.		114,867					
CFDA 84.	367	34,388					
CFDA 84.		19,816					
CFDA 84.		65,545					
CFDA 84.		91,502					
		502,933					
NEW VISION	S SCHOOL		Yes				
CFDA 84.		209,280	1 65				
CFDA 84.		59,003					
CFDA 84.		50,533					
CFDA 84.		27,306					
CFDA 84.		30					
CFDA 84.		24,265					
CFDA 84.		59,957					
CFDA 34. CFDA 10.		62,161					
CFDA 10. CFDA 10.		29,228					
CFDA 10.	.555	521,763					
NODELEACE	GERLHGE GOOR		<b>3</b> 7				
	SERVICE COOP	221 277	Yes				
CFDA 84.		321,277					
CFDA 84.		665,898					
CFDA 84.	318	43,509 1,030,684					
		1,030,084					
	LAKES SP ED COOP		Yes				
CFDA 84.		825,908					
CFDA 84.	173	42,201					
		868,109					
NORTHLAND	LEARNING CENTER, V	IRGINIA	Yes	Yes			
CFDA 10.	553	6,092					
CFDA 10.	555	16,909					
CFDA 84.	027	1,973,739					
CFDA 84.	173	62,749					
CFDA 84.	181	42,834					
CFDA 84.	318	1,500					
CFDA 84.		760					
		2,104,583					
MORTHWEST	COMMUNITY ACTION	INC	Yes				
CFDA 10.		48,664	1 68				
CIDA 10.	.550	40,004					

Exhibit 4 (Continued)

Adminstering Agency	g Agency Audit		Cross Find	Grant	
Entity CFDA Number	Total	Report Acceptable	Non- federal	Federal	Non- compliance
NORTHWEST SERVICE COOPERATIVE		Yes	Yes		
CFDA 84.002	21,325	1 03	1 03		
CFDA 84.010	260,306				
CI DA 64.010	281,631				
=		<b>T</b> 7	<b>3</b> 7		
NW REGIONAL INTERDISTRICT COUN		Yes	Yes		
CFDA 84.181	10,434				
CFDA 84.173	20,487				
CFDA 84.027	551,010				
=	581,931				
OTTERTAIL-WADENA COMM ACT CNO	CL	Yes	Yes		
CFDA 10.550	28,963				
CFDA 14.231	43,348				
CFDA 84.287	225,140				
_	297,451				
PACER CENTER, INC		Yes			
CFDA 84.027	784,297	1 65			
CFDA 84.323	94,117				
CFDA 84.326	12,108				
CFDA 84.181	54,765				
CFDA 84.173	63,664				
	1,008,951				
	1,000,501	37			
PACT 4 FAMILIES COLLABORATIVE	500.556	Yes			
CFDA 84.287 =	500,556				
PARENTS IN COMMUNITY ACTION IN	$\mathbb{C}$	Yes			
CFDA 10.558	1,012,229				
=					
PERSPECTIVES INC		Yes			
CFDA 84.196	43,767	2 05			
CFDA 10.558	20,682				
	64,449				
=	57,777				
PRAIRIE FIVE COMM ACT CNL	101 252	Yes			
CFDA 10.558 =	101,379				
PRIME PROVIDERS INC		Yes	Yes		
CFDA 10.558	1,182,547	103	105		
CFDA 10.550 =	1,102,34/				

Exhibit 4 (Continued)

Adminstering Agency   CFDA Number   Total   Report	Non-		Non-
CFDA 10.558       22,895,098         RAMSEY COUNTY       Yes         CFDA 10.553       62,382         CFDA 10.555       102,324         164,706       Yes         CFDA 10.558       116,891         RIVER BEND EDUCATION DISTRICT       Yes         CFDA 84.027       1,452,634         CFDA 84.173       67,395         CFDA 84.181       62,198         CFDA 84.048       16,266		Federal	compliance
RAMSEY COUNTY  CFDA 10.553 CFDA 10.555  102,324 164,706  REACH-UP INCORPORATED  CFDA 10.558  RIVER BEND EDUCATION DISTRICT  CFDA 84.027 CFDA 84.173 CFDA 84.181 CFDA 84.048  CFDA 84.048  Yes  Yes  4	Yes		
CFDA 10.553       62,382         CFDA 10.555       102,324         164,706       164,706         REACH-UP INCORPORATED       Yes         CFDA 10.558       116,891         RIVER BEND EDUCATION DISTRICT       Yes         CFDA 84.027       1,452,634         CFDA 84.173       67,395         CFDA 84.181       62,198         CFDA 84.048       16,266			
CFDA 10.555 102,324 164,706  REACH-UP INCORPORATED Yes CFDA 10.558 116,891  RIVER BEND EDUCATION DISTRICT Yes CFDA 84.027 1,452,634 CFDA 84.173 67,395 CFDA 84.181 62,198 CFDA 84.048 16,266	Yes		
REACH-UP INCORPORATED CFDA 10.558  RIVER BEND EDUCATION DISTRICT CFDA 84.027 CFDA 84.173 CFDA 84.173 CFDA 84.181 CFDA 84.048  CFDA 84.048  16,266			
CFDA 10.558 116,891 Yes  RIVER BEND EDUCATION DISTRICT Yes  CFDA 84.027 1,452,634  CFDA 84.173 67,395  CFDA 84.181 62,198  CFDA 84.048 16,266			
RIVER BEND EDUCATION DISTRICT  CFDA 84.027  CFDA 84.173  CFDA 84.181  CFDA 84.181  CFDA 84.048  16,266	Yes		
CFDA 84.027 1,452,634 CFDA 84.173 67,395 CFDA 84.181 62,198 CFDA 84.048 16,266			
CFDA 84.173 67,395 CFDA 84.181 62,198 CFDA 84.048 16,266	Yes		
CFDA 84.181 62,198 CFDA 84.048 16,266			
CFDA 84.048 16,266			
· · · · · · · · · · · · · · · · · · ·			
1,370,773			
SCOPE RESOURCE CENTER, INC (PARENT P Yes			
CFDA 10.558 727,802			
SCOTT CARVER DAKOTA CAP AGENCY INC Yes			
CFDA 10.558 186,480			
SCOTT COUNTY Yes	Yes		
CFDA 10.553 5,593			
CFDA 10.555 12,719 18,312			
SEMCAC INC Yes			
CFDA 10.558 132,867			
SOUTH CENTRAL SERVICE COOPERATIVE Yes	Yes		
CFDA 84.010 229,706			
CFDA 84.027 694,470			
CFDA 84.048 266,497 1,190,673			
SOUTHEAST SERVICE COOPERATIVE Yes			
CFDA 84.010 291,000			
CFDA 84.215 257,648			

# Exhibit 4 (Continued)

Adminstering Agency		Audit	Crosscutting Findings		Grant	
Entity CFDA Number	Total	Report Acceptable	Non- federal	Federal	Non- compliance	
CFDA 84.318	11,430					
_	560,078					
SOUTHERN MN SPCL SERVICES COOP		Yes	Yes			
CFDA 84.027	775,648					
CFDA 84.173	17,930					
	793,578					
SOUTHERN PLAINS ED COOP		Yes	Yes		Yes	
CFDA 84.027	907,091	- 40	- 40		- 45	
CFDA 84.173	39,198					
CFDA 84.181	30,938					
	977,227					
SSD 1 MINNEAPOLIS		Yes	Yes			
CFDA 10.550	745,820	1 65	1 45			
CFDA 10.553	2,679,149					
CFDA 10.555	7,621,350					
CFDA 10.559	785,142					
CFDA 84.002	966,216					
CFDA 84.010	25,280,085					
CFDA 84.027	8,699,406					
CFDA 84.048	513,041					
CFDA 84.173	345,532					
CFDA 84.181	559,583					
CFDA 84.184	347,654					
CFDA 84.186	629,635					
CFDA 84.196	83,531					
CFDA 84.287	326,829					
CFDA 84.318	109,628					
CFDA 84.357	1,319,881					
CFDA 84.365	993,501					
CFDA 84.367	6,189,523					
CFDA 93.566	159,726					
CFDA 94.004	11,457 58,366,689					
	38,300,089					
SSD 6 SOUTH ST PAUL	(00.401	Yes	Yes			
CFDA 84.027	622,481					
CFDA 84.173	21,878					
CFDA 84.186 CFDA 84.010	9,281 293,862					
CFDA 84.010 CFDA 84.367	293,802 157,998					
CFDA 84.307 CFDA 84.002	39,462					
CFDA 84.365	31,147					

Exhibit 4 (Continued)

Adminstering Agency	astering Agency Audit		Crosso Find	Grant	
Entity CFDA Number	Total	Report Acceptable	Non- federal	Federal	Non- compliance
CFDA 10.553	131,057				
CFDA 10.555	638,090				
	1,945,256				
ST CROIX RIVER EDUCATION DISTRI	CT	Yes	Yes		
CFDA 84.027	1,074,309				
CFDA 84.173	50,962				
CFDA 84.181	60,859				
CFDA 84.048	78,748				
CFDA 84.357	103,228				
CFDA 84.002	2,650				
,	1,370,756				
SW & WEST CENTRAL SERVICE COOF	P	Yes	Yes		
CFDA 84.010	253,724				
CFDA 84.027	7,738,836				
CFDA 84.048	337,415				
CFDA 84.173	318,345				
CFDA 84.181	139,941				
CFDA 84.215	131,188				
,	8,919,449				
SW MN OPPORTUNITY COUNCIL		Yes			
CFDA 10.558	19,560				
-					
THREE RIVERS COMMUNITY ACTION	I, INC.	Yes			
CFDA 10.558	97,149				
-	<u> </u>				
TODD COUNTY		Yes	Yes		
CFDA 93.575	65,548				
-					
TRI-VALLEY OPPORTUNITY COUNCIL	LINC	Yes			
CFDA 10.558	171,478				
CFDA 10.559	369,929				
CFDA 84.011	486,665				
	1,028,072				
TWIN CITIES INTERNATIONAL ELEM	ENTAR	Yes			Yes
CFDA 84.010	228,382	- 55			- 40
CFDA 84.027	49,456				
CFDA 84.281	26,334				
CFDA 84.365	70,392				
CFDA 10.553	144,449				

Exhibit 4 (Continued)

Adminstering Agency		Audit	Crosscutting Findings		Grant	
Entity CFDA Number	Total	Report Acceptable	Non- federal	Federal	Non- compliance	
CFDA 10.555	232,696					
=	751,709					
WEST CENTRAL EDUCATION DISTRICT	Γ	Yes	Yes			
CFDA 84.027	1,116,507					
CFDA 84.048	1,068					
CFDA 84.173	56,060					
CFDA 84.181	29,914					
_	1,203,549					
WEST METRO EDUCATION PROGRAM		Yes	Yes			
CFDA 84.010	136,470					
CFDA 84.298	14					
CFDA 84.367	47,012					
CFDA 84.186	3,146					
CFDA 84.287	296,030					
CFDA 84.361	617,917					
CFDA 10.555	118,332					
CFDA 10.553	29,859					
	1,248,780					
WESTERN COMMUNITY ACTION INC		Yes				
CFDA 10.558	45,142					
WHITE EARTH RESERVATION		Yes				
CFDA 10.553	14,945	1 03				
CFDA 10.555	33,682					
CFDA 10.558	87,485					
CFDA 84.002	46,252					
	182,364					
WRIGHT COUNTY COMMUNITY ACTION	)N	Yes	Yes			
CFDA 10.558	106,802					
YMCA OF METROPOLITAN MINNEAPO	LIS	Yes	Yes			
CFDA 84.287	653,389	100	103			
=						
ZUMBRO EDUCATION DISTRICT		Yes	Yes	Yes		
CFDA 84.027	2,001,919					
CFDA 84.173	35,984					
CFDA 84.181	42,616					
	2,080,519					

Exhibit 4 (Continued)

Adminstering Agency		Audit	Crosscutting Findings		Grant
Entity CFDA Number	Total	Report Acceptable	Non- federal	Federal	Non- compliance
MN - DEPARTMENT OF EMPLOYMEN	T AND ECONOMIC	C DEVELOPM	IENT		
ANOKA COUNTY		Yes	Yes		
CFDA 17.225	13,970				
CFDA 17.235	169,550				
CFDA 17.258	177,426				
CFDA 17.259	175,908				
CFDA 17.260	507,481				
CFDA 84.126	11,246				
	1,055,581				
ARROWHEAD ECON OPPORTUNIT	ΓY AGCY	Yes			
CFDA 17.235 ARRA	2,054				
CFDA 17.235	101,406				
	103,460				
CARLTON COUNTY		Yes	Yes		
CFDA 14.228	54,119				
CFDA 16.523	10,627				
	64,746				
CASS COUNTY		Yes	Yes		
CFDA 14.219	91,225	100	1 05		
51211 3 11237					
CITY OF ALBANY		Yes	Yes	Yes	
CFDA 14.228	500,000				
CITY OF ALBERT LEA		Yes	Yes		
CFDA 14.228	219,336	1 03	1 03		
61211 1 <b>.22</b> 0					
CITY OF AUSTIN		Yes			
CFDA 14.228	75,480	1 03			
010/11/220					
CITY OF BARRETT		Yes	Yes		
CFDA 14.228	355,069	105	105		
01011 11.000					
CITY OF BEMIDJI		Yes	Yes		
CFDA 14.228	479,040				
CITY OF BRAINERD		Yes	Yes		
CFDA 14.228	875,000	105	1 03		

Exhibit 4 (Continued)

Adminstering Agency		Audit	Crosscutting Findings		Grant
Entity CFDA Number	Total A	Report Acceptable	Non- federal	Federal	Non- compliance
CITY OF COLD SPRING		Yes	Yes		
CFDA 14.228	500,000	1 65	1 68		
CITY OF DALTON		Yes	Yes		
CFDA 14.228	427,329				
CITY OF DULUTH		Yes	Yes		
CFDA 17.258	238,595				
CFDA 17.259	219,497				
CFDA 17.260	103,727				
CFDA 66.458	523,811				
	1,085,630				
CITY OF ELIZABETH		Yes	Yes	Yes	
CFDA 14.228	1,915				
CITY OF ELK RIVER		Yes			
CFDA 14.228	500,000				
CITY OF FORADA		Yes	Yes	Yes	
CFDA 14.228	84,810				
CITY OF HANCOCK		Yes	Yes		
CFDA 14.228	294,638	1 05	1 45		
CITY OF HARRIS		Yes	Yes	Yes	
CFDA 14.219	154,650	1 65	1 45	1 65	
CITY OF HAWLEY		Yes	Yes		
CFDA 14.228	499,376	103	2 05		
CITY OF HUTCHINSON		Yes	Yes		
CFDA 14.228	580,462				
CITY OF INTERNATIONAL FALLS		Yes	Yes		
CFDA 14.228	43,602				

Exhibit 4 (Continued)

Adminstering Agency		Audit	Crosscutting Findings		Grant
Entity CFDA Number	Total	Report Acceptable	Non- federal	Federal	Non- compliance
CITY OF MAHNOMEN		Yes	Yes		
CFDA 14.228	100,000	103	103		
CITY OF MANKATO		Yes			
CFDA 14.238	3,115				
CITY OF MINNEAPOLIS		Yes	Yes		
CFDA 17.258	623,539				
CFDA 17.259	1,051,021				
CFDA 17.260	652,285 2,326,845				
CITY OF MONTEVIDEO		Yes			
CFDA 14.228	199,991				
CITY OF NEW YORK MILLS		Yes	Yes		
CFDA 14.228	266,957				
CITY OF PAYNESVILLE		Yes	Yes		
CFDA 14.228	517,478				
CITY OF PELICAN RAPIDS		Yes	Yes		
CFDA 14.228	517,710				
CITY OF ST HILAIRE		Yes	Yes		
CFDA 14.228	393,485				
CITY OF STURGEON LAKE		Yes	Yes		
CFDA 14.228	183,799				
CITY OF TAYLORS FALLS		Yes	Yes		
CFDA 14.228	29,500				
CITY OF THIEF RIVER FALLS		Yes			
CFDA 14.228	116,197				

Exhibit 4 (Continued)

Adminstering Agency	g Agency Audit			Crosscutting Findings		
Entity CFDA Number	Total	Report Acceptable	Non- federal	Federal	Non- compliance	
CITY OF WADENA		Yes	Yes			
CFDA 14.228	815,440	103	103			
CITY OF WILLMAR		Yes	Yes			
CFDA 14.228	217,408					
CITY OF WINONA		Yes				
CFDA 14.228	317,621					
CROW WING COUNTY		Yes	Yes			
CFDA 14.228	3,800					
DAKOTA COUNTY		Yes	Yes			
CFDA 17.225	9,423					
CFDA 17.258	189,790					
CFDA 17.259	340,055					
CFDA 17.260	875,792					
	1,415,060					
FARIBAULT COUNTY		Yes	Yes			
CFDA 14.228	538,226					
GOODHUE COUNTY		Yes	Yes		Yes	
CFDA 14.228	305,822					
HENNEPIN COUNTY		Yes	Yes	Yes		
CFDA 17.258	188,230					
CFDA 17.259	371,196					
CFDA 17.260	1,092,068					
	1,651,494					
INTER-COUNTY COMMUNITY COUN		Yes				
CFDA 17.235	120,044					
CFDA 17.235	11,469					
	131,513					
KOOCHICHING COUNTY		Yes	Yes	Yes		
CFDA 14.228	35,144					

Exhibit 4 (Continued)

Adminstering Agency		Audit	Crosscutting Findings		Grant
Entity CFDA Number	Total	Report Acceptable	Non- federal	Federal	Non- compliance
LAC QUI PARLE COUNTY		Yes	Yes		Yes
CFDA 14.228	372,434				
LAKE OF THE WOODS COUNTY		Yes	Yes		
CFDA 14.228	100,067				
LINCOLN COUNTY		Yes	Yes		
CFDA 14.228	293,273				
MARSHALL COUNTY		Yes	Yes		
CFDA 14.228	17,850				
MN VALLEY ACTION COUNCIL		Yes			
CFDA 17.200	37,068				
CFDA 17.225	1,024				
CFDA 17.235	507,502				
CFDA 17.258	291,184				
CFDA 17.259	498,515				
CFDA 17.260	608,017				
CFDA 17.267	1,238				
CFDA 17.268	1.044.617				
	1,944,617				
MURRAY COUNTY	25.551	Yes	Yes		
CFDA 14.228	25,771				
NE MN OFFICE OF JOB TRAINING		Yes	Yes		
CFDA 17.225 ARRA	3,865				
CFDA 17.258	972,584				
CFDA 17.258 ARRA	12,390				
CFDA 17.259	720,670				
CFDA 17.259 ARRA	259,496				
CFDA 17.260	518,590				
CFDA 17.260 ARRA	137,745 2,625,340				
NEW ULM PUBLIC UTILITIES COMM		Yes			
CFDA 66.458	1,778,804				

Exhibit 4 (Continued)

Adminstering Agency	gency Audit				Grant
Entity CFDA Number	Total	Report Acceptable	Non- federal	Federal	Non- compliance
NODWAN GOLDETY		37	<b>3</b> 7		
NORMAN COUNTY CFDA 14.228	124,156	Yes	Yes		
CI DA 14.220	=======================================				
NW PRIVATE INDUSTRY COUNCIL		Yes			
CFDA 17.258	346,691				
CFDA 17.258 ARRA	604				
CFDA 17.259	382,171				
CFDA 17.259 ARRA	145,379				
CFDA 17.260	202,254				
CFDA 17.260 ARRA	3,879				
CFDA 17.225	130				
CFDA 17.200	4,583				
2.2	1,085,691				
OTTER TAIL COUNTY		Yes	Yes		
CFDA 14.228	15,231				
PACER CENTER, INC		Yes			
CFDA 93.768	175,000				
PENNINGTON COUNTY		Yes	Yes		
CFDA 14.228	182,640				
PRAIRIE FIVE COMM ACT CNL		Yes			
CFDA 93.568	439,037				
CFDA 81.042	141,334				
	580,371				
RAMSEY COUNTY		Yes	Yes		
CFDA 17.258	818,204				
CFDA 17.259	871,139				
CFDA 17.260	1,005,692				
CFDA 17.267	130,957				
	2,825,992				
RENVILLE COUNTY		Yes	Yes		
CFDA 93.568	94,470				
ROSEAU COUNTY		Yes	Yes		
CFDA 14.228	33,575	1 03	1 03		

Exhibit 4 (Continued)

Adminstering Agency		Audit		cutting dings	Grant
Entity CFDA Number	<u>Total</u>	Report Acceptable	Non- federal	Federal	Non- compliance
RURAL MN CEP INC		Yes			
CFDA 17.200	61,334				
CFDA 17.207	9,724				
CFDA 17.235	157,091				
CFDA 17.258	1,814,927				
CFDA 17.258 ARRA	124,752				
CFDA 17.259 ARRA	738,954				
CFDA 17.259	1,869,277				
CFDA 17.260 ARRA	207,172				
CFDA 17.260	1,693,476				
CFDA 17.274	80,000				
3.2	6,756,707				
9.9.0 mm 9.9.1 mm.					
SCOTT COUNTY		Yes	Yes		
CFDA 17.235	50,853				
SHETEK AREA WATER AND SEWER	COMMI	Yes	Yes		
CFDA 66.458	849,208				
SW MN OPPORTUNITY COUNCIL		Yes			
CFDA 17.235	252,736				
SW MN PIC		Yes	Yes		
CFDA 17.200	56,904				
CFDA 17.225	2,103				
CFDA 17.258	320,952				
CFDA 17.259	568,317				
CFDA 17.260	334,677				
CFDA 17.268	601,615				
55212 57.200	1,884,568				
TRI-COUNTY ACTION PROGRAM, IN	IC	Yes			
CFDA 81.042	202,246	1 00			
WABASHA COUNTY		Yes	Yes		
CFDA 14.228	76,326	105	1 05		
CI DA 17.220					
WASHINGTON COUNTY		Yes	Yes		
CFDA 17.235	61,199				
CFDA 17.258	106,021				
CFDA 17.259	145,857				

Exhibit 4 (Continued)

Adminstering Agency	instering Agency Audit		Crosscutting Findings		Grant
Entity CFDA Number	Total	Report Acceptable	Non- federal	Federal	Non- compliance
CFDA 17.260	702,927				
	1,016,004				
WEST CENTRAL MN COMMUNITIES	ACTION	Yes			
CFDA 14.228	6,061				
WESTERN LAKE SUPERIOR SANITAI	RY DIST	Yes			
CFDA 66.458	1,646,439				
WHITE EARTH RESERVATION		Yes			
CFDA 81.042	33,366				
CFDA 93.568	152,181				
	185,547				
WINONA COUNTY		Yes	Yes		
CFDA 14.228	41,717	1 03	103		
CI BIT 11.220					
WORKFORCE DEVELOPMENT, INC.		Yes			
CFDA 17.259 ARRA	452,408	1 65			
CFDA 17.259 ARRA CFDA 17.259	883,440				
CFDA 17.259 CFDA 17.260 ARRA	178,545				
CFDA 17.259	3,003,953				
CFDA 17.258	535,004				
CFDA 17.258 ARRA	7,798				
CFDA 17.200	9,760				
CFDA 17.225	8,891				
CFDA 17.235	83,760				
CFDA 17.274	76,000				
	5,239,559				
MN - DEPARTMENT OF FINANCE					
BELTRAMI COUNTY		Yes	Yes		
CFDA 10.665	17,507				
CASS COUNTY		Yes	Yes		
CFDA 10.665	250,840				
COOK COUNTY		Yes	Yes		
CFDA 10.665	321,731	- 45	- 45		
CFDA 10.668	757,264				
2227 70.000	1,078,995				

Exhibit 4 (Continued)

Adminstering Agency		Audit	Crosscutting Findings		Grant	
Entity CFDA Number	Total	Report Acceptable	Non- federal	Federal	Non- compliance	
HENNEPIN COUNTY		Yes	Yes	Yes		
CFDA 93.647	58,110					
ITASCA COUNTY		Yes	Yes			
CFDA 10.665	321,015					
KOOCHICHING COUNTY		Yes	Yes	Yes		
CFDA 10.665	104					
LAKE COUNTY		Yes	Yes			
CFDA 10.665 CFDA 10.668	393,411					
CFDA 10.008	887,272 1,280,683					
ST LOUIS COUNTY		Yes	Yes			
CFDA 10.665	376,061					
CFDA 10.668	510,021 886,082					
MN - DEPARTMENT OF HEALTH						
AITKIN COUNTY		Yes	Yes			
CFDA 10.557	78,302					
CFDA 93.283	34,234					
CFDA 93.994	27,304					
	139,840					
ALLINA HEALTH SYSTEM		Yes	Yes			
CFDA 93.301	16,996					
CFDA 93.241	4,575					
	21,571					
AMHERST H. WILDER FOUNDATION		Yes	Yes			
CFDA 93.111	81,166					
ANOKA COUNTY		Yes	Yes			
CFDA 10.557	828,894					
CFDA 93.268	34,360					
CFDA 93.283	468,387					
CFDA 93.558	316,802					
CFDA 93.576	8,002					
CFDA 93.994	275,824					
//	1,932,269					

Exhibit 4 (Continued)

Adminstering Agency		Audit	Crosscutting Findings		Grant
Entity CFDA Number	Total	Report Acceptable	Non- federal	Federal	Non- compliance
BECKER COUNTY		Yes	Yes		
CFDA 10.557	169,969	1 65	1 45		
CFDA 93.283	41,536				
	211,505				
BENTON COUNTY		Yes	Yes		
CFDA 10.557	137,389				
CFDA 93.283	58,324				
CFDA 93.994	38,308				
	234,021				
BLUE EARTH COUNTY		Yes	Yes		
CFDA 10.557	193,492	1 65	1 45		
CFDA 93.268	20,649				
CFDA 93.283	85,593				
CFDA 93.558	77,547				
CFDA 93.994	60,405				
	437,686				
BOIS FORTE RES BUS COMM		Yes	Yes		
CFDA 10.557	13,277				
CFDA 93.283	16,425				
CFDA 93.558	57,244				
CFDA 93.778	83,565				
	170,511				
BROWN COUNTY		Yes	Yes		
CFDA 10.557	106,670				
CFDA 93.283	42,122				
CFDA 93.558	50,322				
CFDA 93.994	31,772				
	230,886				
BROWN NICOLLET HUMAN SERVICE	BOAR	Yes	Yes		
CFDA 10.557	213,656				
CFDA 93.283	73,383				
CFDA 93.558	69,574				
CFDA 93.994	63,542				
	420,155				
CARLTON COOK LAKE ST LOUIS CO	HL BD	Yes	Yes		
CFDA 10.557	842,830				
CFDA 66.032	4,270				
CFDA 93.268	7,480				
CFDA 93.283	338,586				
CFDA 93.558	387,629				

# Exhibit 4 (Continued)

Adminstering Agency	Audit			cutting lings	Grant
Entity CFDA Number	Total	Report Acceptable	Non- federal	Federal	Non- compliance
_					
CFDA 93.778	245,363				
CFDA 93.959	94,408				
CFDA 93.991	1,595				
CFDA 93.994	340,505				
	2,262,666				
CARLTON COUNTY		Yes	Yes		
CFDA 93.283	1,000				
CARVER COUNTY		Yes	Yes		
CFDA 66.032	2,148				
CFDA 93.268	12,592				
CFDA 93.283	102,457				
CFDA 93.994	49,782				
	166,979				
CASS COUNTY		Yes	Yes		
CFDA 10.557	141,003				
CFDA 93.283	37,257				
CFDA 93.994	36,061				
	214,321				
CHANNEL ONE INC		Yes	Yes		
CFDA 10.565	542,628				
CFDA 10.568	129,809				
CFDA 10.569	709,712				
	1,382,149				
CHISAGO COUNTY		Yes	Yes		
CFDA 10.557	142,853				
CFDA 93.283	89,629				
CFDA 93.994	39,682				
	272,164				
CITY OF BLOOMINGTON		Yes	Yes		
CFDA 93.283	141,621				
CFDA 93.994	152,009				
CFDA 93.558	173,895				
CFDA 93.776	4,261				
CFDA 93.243	740				
CFDA 10.557	2,749,301				
	3,221,827				
CITY OF MINNEAPOLIS		Yes	Yes		
CFDA 93.282	597,280				
CFDA 93.283	537,837				

# Exhibit 4 (Continued)

Adminstering Agency		Audit	Crosscutting Findings		Grant	
Entity CFDA Number	Total	Report Acceptable	Non- federal	Federal	Non- compliance	
CFDA 93.558	954,613					
CFDA 93.994	888,452					
	2,978,182					
CITY OF RICHFIELD		Yes	Yes			
CFDA 93.283	63,980					
CITY OF WINONA		Yes				
CFDA 14.900	10,410					
CLAY COUNTY		Yes	Yes			
CFDA 10.557	184,452					
CFDA 93.268	2,400					
CFDA 93.283	81,177					
CFDA 93.558	92,994					
CFDA 93.959	76,118					
CFDA 93.994	72,271 509,412					
CROW WING COUNTY		Yes	Yes			
CFDA 10.557	284,388					
CFDA 93.283	66,467					
CFDA 93.558	75,359					
CFDA 93.958	70,952					
CFDA 93.994	65,874 563,040					
D. I. V. O. D. I. O. D. I. T. V.						
DAKOTA COUNTY	024.701	Yes	Yes			
CFDA 10.557 CFDA 93.185	934,701					
CFDA 93.183 CFDA 93.268	45,809					
CFDA 93.268 CFDA 93.283	25,000 559,486					
CFDA 93.283 CFDA 93.558	325,367					
CFDA 93.538 CFDA 93.576	8,002					
CFDA 93.767	1,239					
CFDA 93.994	284,420					
OIDIT 75.771	2,184,024					
DODGE COUNTY		Yes	Yes			
CFDA 10.557	70,757					
CFDA 93.283	35,592					
CFDA 93.558	9,870					
CFDA 93.994	18,607					
	134,826					

Exhibit 4 (Continued)

Adminstering Agency		Audit	Crosscutting Findings		Grant
Entity CFDA Number	Total Report Acceptable	Non- federal	Federal	Non- compliance	
DOUGLAS COUNTY		Yes	Yes		
CFDA 10.557	187,261				
CFDA 93.268	1,400				
CFDA 93.283	52,119				
CFDA 93.558	43,248				
CFDA 93.991	1,062				
CFDA 93.994	37,805				
	322,895				
FILLMORE COUNTY		Yes	Yes		
CFDA 10.557	77,571				
CFDA 66.032	4,280				
CFDA 93.268	200				
CFDA 93.283	37,891				
CFDA 93.558	21,280				
CFDA 93.994	25,016				
	166,238				
FOND DU LAC BAND OF CHIPPEWA		Yes			
CFDA 10.557	69,841				
FREEBORN COUNTY		Yes	Yes		
CFDA 10.557	173,615				
CFDA 93.268	720				
CFDA 93.283	49,957				
CFDA 93.558	45,095				
CFDA 93.994	38,698				
	308,085				
GOODHUE COUNTY		Yes	Yes		
CFDA 10.557	134,862				
CFDA 93.283	68,659				
CFDA 93.268	600				
CFDA 93.558	47,465				
CFDA 93.994	41,491				
	293,077				
HENNEPIN COUNTY		Yes	Yes	Yes	
CFDA 10.557	3,488,790				
CFDA 66.032	7,500				
CFDA 93.069	17,972				
CFDA 93.268	175,074				
CFDA 93.283	2,304,109				
CFDA 93.558	811,830				
CFDA 93.576	58,384				

Exhibit 4 (Continued)

Adminstering Agency Entity CFDA Number		Audit	Crosscutting Findings		Grant
	Total	Report Acceptable	Non- federal	Federal	Non- compliance
CFDA 93.889	1,260,033				
CFDA 93.940	355,318				
CFDA 93.977	90,485				
CFDA 93.994	599,102				
	9,168,597				
HOUSTON COUNTY		Yes	Yes		
CFDA 10.557	57,907				
CFDA 66.032	151				
CFDA 93.283	31,596				
CFDA 93.558	21,557				
CFDA 93.994	25,325				
	136,536				
HUMAN SERV OF FARIBAULT & M	IARTIN C	Yes	Yes		
CFDA 10.557	138,302	1 65	1 05		
CFDA 93.268	200				
CFDA 93.283	61,235				
CFDA 93.994	46,603				
01211 701771	246,340				
ISANTI COUNTY		Yes	Yes		
CFDA 10.557	165,821	105	1 05		
CFDA 93.268	2,220				
CFDA 93.283	54,012				
CFDA 93.558	42,771				
CFDA 93.991	20,000				
CFDA 93.994	34,729				
	319,553				
ITASCA COUNTY		Yes	Yes		
CFDA 93.558	67,715	1 03	1 03		
CLD/1 75.550					
KANABEC COUNTY		Yes	Yes		
CFDA 93.558	23,814				
KANDIYOHI COUNTY		Yes	Yes		
CFDA 10.557	250,218				
CFDA 93.268	2,000				
CFDA 93.283	253,143				
CFDA 93.558	5,565				
CFDA 93.994	53,604				
CI B/1 75.771					

Exhibit 4 (Continued)

Adminstering Agency	Agency Audit		Cross Find	Grant	
Entity CFDA Number	Total	Report Acceptable	Non- federal	Federal	Non- compliance
KOOCHICHING COUNTY		Yes	Yes	Yes	
CFDA 93.069	2,532				
CFDA 93.268	720				
CFDA 93.283	24,654				
CFDA 93.994	25,290				
=	53,196				
LAKE COUNTY		Yes	Yes		
CFDA 93.283	1,000				
LAO FAMILY COMMUNITY OF MN INC	7	Yes	Yes		
CFDA 93.558	134,540	1 05	1 03		
=					
LIFETRACK RESOURCES		Yes	Yes		
CFDA 93.251 =	135,277				
LINCOLN-LYON-MURRAY-PIPESTONE	E PHS	Yes	Yes		Yes
CFDA 10.557	246,416				
CFDA 66.032	975				
CFDA 93.043	3,960				
CFDA 93.283	146,572				
CFDA 93.558	50,144				
CFDA 93.994	74,152				
_	522,219				
MEEKER COUNTY		Yes	Yes		
CFDA 66.032	2,829				
MEEKER-MCLEOD-SIBLEY CHS		Yes	Yes		
CFDA 10.557	367,654	1 00	2 00		
CFDA 66.032	3,031				
CFDA 93.268	2,500				
CFDA 93.283	89,012				
CFDA 93.558	88,401				
CFDA 93.994	83,058				
=	633,656				
MILLE LACS BAND OF CHIPPEWA IND		Yes	Yes		
CFDA 10.557 =	37,568				
MILLE LACS COUNTY		Yes	Yes		

# Exhibit 4 (Continued)

Adminstering Agency		Audit	Crosscutting Findings		Grant	
Entity CFDA Number	Total	Report Acceptable	Non- federal	Federal	Non- compliance	
CFDA 93.283	35,987					
CFDA 93.558	32,824					
CFDA 93.994	32,971					
	213,656					
MN INSTITUTE OF PUBLIC HEALTH		Yes				
CFDA 93.283	46,000					
CFDA 93.945	36,419					
-	82,419					
MORRISON COUNTY		Yes	Yes			
CFDA 10.557	167,929					
CFDA 93.268	500					
CFDA 93.283	52,083					
CFDA 93.558	42,398					
CFDA 93.994	41,711					
:	304,621					
MOWER COUNTY		Yes	Yes			
CFDA 10.557	215,351					
CFDA 93.268	2,600					
CFDA 93.283	47,539					
CFDA 93.994	44,420					
:	309,910					
MPLS MEDICAL RESEARCH FOUNDA	TION	Yes				
CFDA 93.940	157,587					
NICOLLET COUNTY		Yes	Yes			
CFDA 10.557	122,128					
CFDA 93.268	500					
CFDA 93.283	54,449					
CFDA 93.558	10,578					
CFDA 93.994	29,124					
	216,779					
NORTH COUNTRY CHS		Yes				
CFDA 10.557	405,191					
CFDA 93.268	400					
CFDA 93.283	161,981					
CFDA 93.558	87,281					
CFDA 93.994	107,008					
-	761,861					
OLMSTED COUNTY		Yes	Yes			
CFDA 10.557	524,447					

Exhibit 4 (Continued)

Adminstering Agency		Audit	Crosscutting Findings		Grant	
Entity		Report	Non-		Non-	
CFDA Number	Total	Acceptable	federal	Federal	compliance	
CFDA 10.572	2,050					
CFDA 66.032	2,084					
CFDA 93.116	5,000					
CFDA 93.268	3,200					
CFDA 93.283	437,415					
CFDA 93.558	151,446					
CFDA 93.576	8,002					
CFDA 93.994	132,388					
CIDA 93.994	1,266,032					
OTTER TAIL COUNTY		Yes	Yes			
CFDA 10.557	239,013	1 60	1 65			
CFDA 93.268	3,350					
CFDA 93.283	60,575					
CFDA 93.558	56,877					
CFDA 93.994	66,290					
CI DA 75.574	426,105					
PACER CENTER, INC		Yes				
CFDA 93.110	50,910					
PLANNED PARENTHOOD OF MN N		Yes				
CFDA 93.977	105,000					
POLK COUNTY		Yes	Yes			
CFDA 10.557	163,604	1 65	1 65			
CFDA 10.557 CFDA 93.268	420					
CFDA 93.288	38,152					
CFDA 93.283 CFDA 93.558	49,517					
CFDA 93.538 CFDA 93.994	45,331					
CrDA 93.994	297,024					
POPE COUNTY		Yes	Yes			
CFDA 10.557	59,998					
CFDA 93.268	200					
CFDA 93.283	26,943					
	87,141					
QUIN COUNTY COMM HEALTH SE	ERVICE	Yes				
CFDA 10.557	283,858					
CFDA 93.268	1,400					
GED + 02 202						
CFDA 93.283	179,126					

# Exhibit 4 (Continued)

Adminstering Agency		Audit		Crosscutting Findings		
Entity CFDA Number	Total	Report Acceptable	Non- federal	Federal	Grant Non- compliance	
CFDA 93.994	73,740					
	563,719					
RAMSEY COUNTY		Yes	Yes			
CFDA 10.557	2,334,371					
CFDA 10.561	4,946,862					
CFDA 14.900	10,237					
CFDA 66.032	949					
CFDA 93.116	50,383					
CFDA 93.185	61,175					
CFDA 93.217	6,745					
CFDA 93.268	135,224					
CFDA 93.283	1,212,225					
CFDA 93.558	994,765					
CFDA 93.576	18,000					
CFDA 93.919	7,740					
CFDA 93.977	100,798					
CFDA 93.994	869,577					
	10,749,051					
REDWOOD COUNTY		Yes	Yes			
CFDA 10.557	94,540					
CFDA 93.283	32,592					
CFDA 93.558	35,221					
CFDA 93.994	18,383					
	180,736					
RICE COUNTY	<del></del>	Yes	Yes			
CFDA 10.561	196,096					
CFDA 10.557	214,271					
CFDA 66.032	3,530					
CFDA 93.283	89,217					
CFDA 93.558	54,173					
CFDA 93.994	55,640					
	612,927					
SCOTT CARVER DAKOTA CAP	AGENCY INC	Yes				
CFDA 10.557	2,120,268					
SCOTT COUNTY		Yes	Yes			
CFDA 93.268	18,728					
CFDA 93.283	193,660					
CFDA 93.994	66,933					
	279,321					

Exhibit 4 (Continued)

Adminstering Agency		Audit	Crosscutting Findings		Grant
Entity CFDA Number	Total	Report Acceptable	Non- federal	Federal	Non- compliance
SECOND HARVEST HEARTLAND		Yes	Yes		
CFDA 10.565	2,876,350				
SEMCAC INC		Yes			
CFDA 93.260	24,227				
SHERBURNE COUNTY		Yes	Yes		
CFDA 10.557	250,075				
CFDA 66.032	7,221				
CFDA 93.268	2,020				
CFDA 93.283	118,891				
CFDA 93.558	51,573				
CFDA 93.994	53,509				
	483,289				
SIBLEY COUNTY		Yes	Yes		
CFDA 10.557	84,315				
STEARNS COUNTY		Yes	Yes		
CFDA 10.557	407,144				
CFDA 93.268	35,738				
CFDA 93.283	153,175				
CFDA 93.558	196,429				
CFDA 93.994	136,041				
	928,527				
STEELE COUNTY		Yes	Yes		
CFDA 10.557	187,349				
CFDA 93.268	560				
CFDA 93.283	58,332				
CFDA 93.994	37,750				
	283,991				
SW MN HOUSING PARTNERSHIP		Yes	Yes		
CFDA 14.900	102,095				
TODD COUNTY		Yes	Yes		
CFDA 93.558	208,764				
WABASHA COUNTY		Yes	Yes		
CFDA 10.557	73,457				
CI B11 10.55 /	13,731				

Exhibit 4 (Continued)

Adminstering Agency		Audit		Crosscutting Findings		
Entity CFDA Number	Total	Report Acceptable	Non- federal	Federal	Grant Non- compliance	
CFDA 93.268	1,000					
CFDA 93.283	31,255					
CFDA 93.558	23,223					
CFDA 93.994	24,365					
=	156,300					
WASECA COUNTY		Yes	Yes	Yes		
CFDA 10.557	171,694					
CFDA 93.283	80,851					
CFDA 93.558	57,900					
CFDA 93.994	46,893					
=	357,338					
WASHINGTON COUNTY		Yes	Yes			
CFDA 10.557	402,274					
CFDA 93.268	25,113					
CFDA 93.283	358,163					
CFDA 93.558	223,055					
CFDA 93.994	159,556					
=	1,168,161					
WATONWAN COUNTY		Yes	Yes			
CFDA 10.557	77,800					
CFDA 93.283	32,835					
CFDA 93.558	21,177					
CFDA 93.994	18,512					
=	150,324					
WHITE EARTH RESERVATION		Yes				
CFDA 10.557	145,493					
CFDA 93.283	3,736					
CFDA 93.558	185,615					
=	334,844					
WINONA COUNTY		Yes	Yes			
CFDA 10.557	152,588					
CFDA 93.268	1,100					
CFDA 93.283	50,537					
CFDA 93.558	59,003					
CFDA 93.994	51,577					
=	314,805					
WRIGHT COUNTY COMMUNITY ACTIO		Yes	Yes			
CFDA 10.557	340,609					

Exhibit 4 (Continued)

Adminstering Agency	Agency Audit			Crosscutting Findings		
Entity CFDA Number	Total	Report Acceptable	Non- federal	Federal	Non- compliance	
MN - DEPARTMENT OF HUMAN SERVICES						
AFRICAN COMMUNITY SERVICES		Yes	Yes			
CFDA 93.566	675,792					
AITKIN COUNTY		Yes	Yes			
CFDA 10.561	99,033					
CFDA 93.556	5,014					
CFDA 93.558	266,373					
CFDA 93.563	425,443					
CFDA 93.566	102					
CFDA 93.575	10,541					
CFDA 93.596	2,301					
CFDA 93.658	159,787					
CFDA 93.667	120,663					
CFDA 93.674	2,749					
CFDA 93.767	262					
CFDA 93.778	454,879					
CFDA 93.958	4,004					
	1,551,151					
AMHERST H. WILDER FOUNDATION		Yes	Yes			
CFDA 93.575	52,100					
CFDA 93.590	136,184					
CFDA 93.778	431,710					
	619,994					
ANOKA COUNTY		Yes	Yes			
CFDA 10.561	2,332,894					
CFDA 93.150	20,234					
CFDA 93.556	228,676					
CFDA 93.558	4,357,125					
CFDA 93.563	554,419					
CFDA 93.658	1,235,730					
CFDA 93.667	1,414,084					
CFDA 93.674	11,790					
CFDA 93.767	9,688					
CFDA 93.778	3,424,834					
CFDA 93.958	29,928					
CFDA 93.563	5,481,954					
CFDA 93.566	14,231					
CFDA 93.575	4,352,517					
	23,468,104					

Exhibit 4 (Continued)

Adminstering Agency		Audit	Crosscutting Findings		Grant
Entity CFDA Number	Total	Report Acceptable	Non- federal	Federal	Non- compliance
ANOKA COUNTY COMM ACTION PRO	OG INC	Yes	Yes		
CFDA 14.231	25,906				
CFDA 93.575	156,241				
CFDA 93.558	15,135				
CFDA 93.569	178,507				
	375,789				
ARROWHEAD ECON OPPORTUNITY A	AGCY	Yes			
CFDA 14.231	70,830				
CFDA 93.658	121,663				
	192,493				
ARROWHEAD REG DEVELOP COMM		Yes	Yes		
CFDA 93.043	35,429				
CFDA 93.044	534,788				
CFDA 93.045	712,686				
CFDA 93.048	29,078				
CFDA 93.053	256,884				
CFDA 93.779	224,719				
CFDA 93.051	21,161				
CFDA 93.052	194,890				
	2,009,635				
BECKER COUNTY		Yes	Yes		
CFDA 10.561	220,846				
CFDA 93.556	147,238				
CFDA 93.558	613,680				
CFDA 93.563	809,018				
CFDA 93.566	553				
CFDA 93.575	192,736				
CFDA 93.596	82,424				
CFDA 93.658	491,302				
CFDA 93.667	363,413				
CFDA 93.674	16,788				
CFDA 93.767	825				
CFDA 93.778	1,315,423				
CFDA 93.958 CFDA 93.994	14,582				
Crda 75.774	42,591 4,311,419				
DELTDAMI COLDUNA	1,511,717	<b>V</b>	37		
BELTRAMI COUNTY CFDA 10.561	399,202	Yes	Yes		
CFDA 10.561 CFDA 93.556	399,202 40,947				
CFDA 93.558	1,552,332				
CFDA 93.568 CFDA 93.563	798,595				

Exhibit 4 (Continued)

Adminstering Agency	Audit		Crosso Find	Grant	
Entity CFDA Number	Total	Report Acceptable	Non- federal	Federal	Non- compliance
CFDA 93.566	1,037				
CFDA 93.575	62,651				
CFDA 93.590	39,173				
CFDA 93.596	18,466				
CFDA 93.645	999				
CFDA 93.658	938,181				
CFDA 93.667	326,151				
CFDA 93.674	18,522				
CFDA 93.767	743				
CFDA 93.778	1,998,686				
CFDA 93.958	8,451				
<del>-</del>	6,204,136				
BENTON COUNTY		Yes	Yes		
CFDA 10.561	245,097				
CFDA 93.556	23,495				
CFDA 93.558	483,260				
CFDA 93.575	391,214				
CFDA 93.563	650,130				
CFDA 93.566	554				
CFDA 93.596	161,405				
CFDA 93.658	58,322				
CFDA 93.667	206,640				
CFDA 93.674	4,660				
CFDA 93.767	794				
CFDA 93.778	1,572,315				
CFDA 93.958	6,046				
	3,803,932				
BI-COUNTY COMM ACTION COUNCIL		Yes	Yes		
CFDA 93.569	317,474				
CFDA 14.231	7,819				
_	325,293				
BIG STONE COUNTY		Yes	Yes		
CFDA 10.561	61,513				
CFDA 93.556	4,148				
CFDA 93.558	67,142				
CFDA 93.563	87,782				
CFDA 93.566	159				
CFDA 93.575	15,365				
CFDA 93.596	6,949				
CFDA 93.658	42,344				
CFDA 93.667	57,744				
CFDA 93.674	1,586				

Exhibit 4 (Continued)

Adminstering Agency		Audit	Crosscutting Findings		Grant	
Entity CFDA Number	Total	Report Acceptable	Non- federal	Federal	Non- compliance	
CFDA 93.767	174					
CFDA 93.778	176,862					
CFDA 93.958	3,064					
	524,832					
BLUE EARTH COUNTY		Yes	Yes			
CFDA 10.561	290,405					
CFDA 93.556	29,082					
CFDA 93.558	944,247					
CFDA 93.563	908,542					
CFDA 93.566	697					
CFDA 93.575	661,266					
CFDA 93.596	293,761					
CFDA 93.658	313,136					
CFDA 93.667	394,015					
CFDA 93.674	6,772					
CFDA 93.767	770					
CFDA 93.778	790,348					
CFDA 93.958	14,724					
	4,647,765					
BROWN COUNTY		Yes	Yes			
CFDA 10.561	153,920					
CFDA 93.556	111,389					
CFDA 93.558	188,038					
CFDA 93.563	406,738					
CFDA 93.566	336					
CFDA 93.575	14,975					
CFDA 93.596	52,778					
CFDA 93.658	95,418					
CFDA 93.667	165,727					
CFDA 93.674	4,180					
CFDA 93.767	357					
CFDA 93.778	575,600					
CFDA 93.958	14,101					
	1,783,557					
BROWN NICOLLET HUMAN SERVIO	CE BOAR	Yes	Yes			
CFDA 93.778	38,850					
CAP OF SUBURBAN HENNEPIN		Yes	Yes			
CFDA 10.558	30,915					
CFDA 93.569	186,960					
	217,875					

# Exhibit 4 (Continued)

Adminstering Agency Entity CFDA Number		Audit		Crosscutting Findings	
	Total	Report Acceptable	Non- federal	Federal	Non- compliance
CAP RAMSEY & WASHINGTON	N COUNTIES	Yes			Yes
CFDA 93.045	433,422	1 65			1 05
CFDA 93.053	173,378				
CFDA 93.569	1,762,137				
5.2	2,368,937				
CARLTON COUNTY		Yes	Yes		
CFDA 10.561	231,132				
CFDA 93.556	29,636				
CFDA 93.558	370,597				
CFDA 93.563	984,107				
CFDA 93.566	602				
CFDA 93.575	22,043				
CFDA 93.596	6,172				
CFDA 93.658	501,071				
CFDA 93.667	288,563				
CFDA 93.674	3,749				
CFDA 93.767	581				
CFDA 93.778	877,776				
CFDA 93.958	14,707				
	3,330,736				
CARVER COUNTY		Yes	Yes		
CFDA 10.561	268,390				
CFDA 93.556	42,023				
CFDA 93.558	397,146				
CFDA 93.563	1,240,665				
CFDA 93.556	565				
CFDA 93.596	46,933				
CFDA 93.658	360,285				
CFDA 93.667	311,247				
CFDA 93.674	5,752				
CFDA 93.767	6,280				
CFDA 93.778	1,183,163				
CFDA 93.958	16,179				
	3,878,628				
CASS COUNTY		Yes	Yes		
CFDA 10.561	219,399				
CFDA 93.563	523,171				
CFDA 93.556	26,770				
CFDA 93.558	596,403				
CFDA 93.566	529				
CFDA 93.590	27,151				
CFDA 93.575	35,579				

# Exhibit 4 (Continued)

Adminstering Agency		Audit	Crosscutting Findings		Grant	
Entity CFDA Number	Total	Report Acceptable	Non- federal	Federal	Non- compliance	
CFDA 93.596	8,189					
CFDA 93.658	193,616					
CFDA 93.667	241,237					
CFDA 93.674	1,786					
CFDA 93.767	585					
CFDA 93.778	648,940					
CFDA 93.958	11,348					
	2,534,703					
CENTRAL MN COUNCIL ON AGING		Yes	Yes			
CFDA 93.044	985,351					
CFDA 93.043	23,406					
CFDA 93.045	860,609					
CFDA 93.052	224,344					
CFDA 93.053	307,511					
	2,401,221					
CHILD CARE CHOICES INC		Yes	Yes	Yes		
CFDA 93.575	107,904					
CHILD CARE RESOURCE & REFERR	AL INC	Yes				
CFDA 10.558	3,032,763					
CFDA 93.575	987,652					
CFDA 93.778	278,376					
	4,298,791					
CHIPPEWA COUNTY		Yes	Yes			
CFDA 10.560	110,551					
CFDA 10.561	10,138					
CFDA 93.556	13,218					
CFDA 93.558	114,630					
CFDA 93.575	59,214					
CFDA 93.563	260,454					
CFDA 93.566	312					
CFDA 93.767	358					
CFDA 93.658	45,257					
CFDA 93.667	98,478					
CFDA 93.674	110					
CFDA 93.778	379,511					
CFDA 93.958	4,324					
	1,096,555					
CHISAGO COUNTY		Yes	Yes			
CFDA 10.561 CFDA 93.556	235,105 88,328					

Exhibit 4 (Continued)

Adminstering Agency		Audit	Crosscutting Findings		Grant	
Entity CFDA Number	Total 4	Report Acceptable	Non- federal	Federal	Non- compliance	
CFDA 93.558	481,546					
CFDA 93.563	998,560					
CFDA 93.566	652					
CFDA 93.575	9,766					
CFDA 93.596	12,587					
CFDA 93.658	84,227					
CFDA 93.667	242,623					
CFDA 93.669	1,177					
CFDA 93.674	12,098					
CFDA 93.767	831					
CFDA 93.778	728,904					
CFDA 93.958	19,766					
	2,916,170					
CITY OF INTERNATIONAL FALLS		Yes	Yes			
CFDA 93.241	10,000					
CITY OF ORTONVILLE		Yes	Yes			
CFDA 93.778	1,657					
CLAY COUNTY	255.011	Yes	Yes			
CFDA 10.561	255,911					
CFDA 93.150	36,175					
CFDA 93.556	46,380					
CFDA 93.558	866,510					
CFDA 93.563	901,494					
CFDA 93.596	9,877					
CFDA 93.575	50,431					
CFDA 93.658	469,254					
CFDA 93.667	380,223					
CFDA 93.674	10,229					
CFDA 93.767	629					
CFDA 93.778	1,003,522					
CFDA 93.958	42,968					
CFDA 93.959	21,127					
CFDA 93.566	725 4,095,455					
CLEADWATED COLDITY	4,093,433	V	V			
CLEARWATER COUNTY	105.604	Yes	Yes			
CFDA 10.561	105,694					
CFDA 93.556	36,807					
CFDA 93.558	177,430					
CFDA 93.575	95,852					

# Exhibit 4 (Continued)

Adminstering Agency		Audit		cutting dings	Grant	
Entity CFDA Number	Total	Report Acceptable	Non- federal	Federal	Non- compliance	
CFDA 93.596	38,402					
CFDA 93.658	49,298					
CFDA 93.667	78,063					
CFDA 93.674	2,700					
CFDA 93.767	279					
CFDA 93.778	624,006					
61211 /61/16	1,208,531					
COOK COUNTY		Yes	Yes			
CFDA 10.561	34,544					
CFDA 93.556	3,113					
CFDA 93.558	17,261					
CFDA 93.563	93,863					
CFDA 93.566	100					
CFDA 93.575	9,302					
CFDA 93.596	3,060					
CFDA 93.658	28,523					
CFDA 93.667	40,270					
CFDA 93.674	2,525					
CFDA 93.767	116					
CFDA 93.778	131,856					
	364,533					
COTTONWOOD COUNTY		Yes	Yes			
CFDA 10.561	80,321					
CFDA 93.556	7,711					
CFDA 93.558	81,902					
CFDA 93.563	198,254					
CFDA 93.566	210					
CFDA 93.575	4,946					
CFDA 93.596	1,407					
CFDA 93.658	57,446					
CFDA 93.667	119,747					
CFDA 93.674	10,204					
CFDA 93.767	195					
CFDA 93.778	235,274					
CFDA 93.958	7,051					
	804,668					
CROW WING COUNTY		Yes	Yes			
CFDA 10.561	384,658					
CFDA 93.556	73,778					
CFDA 93.558	891,872					
CFDA 93.563	977,873					
CFDA 93.566	1,056					

# Exhibit 4 (Continued)

Adminstering Agency		Audit	Crosscutting Findings		Grant
Entity CFDA Number	Total	Report Acceptable	Non- federal	Federal	Non- compliance
CFDA 93.590	34,446				
CFDA 93.575	833,578				
CFDA 93.596	329,035				
CFDA 93.658	396,208				
CFDA 93.667	391,001				
CFDA 93.674	24,326				
CFDA 93.767	1,013				
CFDA 93.778	890,732 5,229,576				
DAKOTA COUNTY		Yes	Yes		
CFDA 10.561	1,781,122				
CFDA 93.556	201,707				
CFDA 93.558	2,847,134				
CFDA 93.563	7,529,773				
CFDA 93.566	1,712				
CFDA 93.575	5,598,344				
CFDA 93.590	59,399				
CFDA 93.658	1,291,506				
CFDA 93.667	1,418,611				
CFDA 93.674	86,815				
CFDA 93.778	5,613,524				
CFDA 93.958	279,110				
CFDA 93.959	51,626				
	26,760,383				
DODGE COUNTY	<b>-</b> 4.0-0	Yes	Yes		
CFDA 10.561	71,850				
CFDA 93.556	45,541				
CFDA 93.558	93,166				
CFDA 93.563	319,901				
CFDA 93.566	180				
CFDA 93.575	175,962				
CFDA 93.596	46,700				
CFDA 93.658	34,563				
CFDA 93.667	101,301				
CFDA 93.674	691				
CFDA 93.767	209				
CFDA 93.778	273,003				
CFDA 93.958	$\frac{6,189}{1,169,256}$				
D 01101 1 0 0 0 0 0 0 0 0 0 0 0 0 0 0 0	1,109,230				
DOUGLAS COUNTY	222.007	Yes	Yes		
CFDA 10.561	232,087				
CFDA 93.556	21,789				

Exhibit 4 (Continued)

Adminstering Agency		Audit	Crosscutting Findings		Grant
Entity CFDA Number	Total	Report Acceptable	Non- federal	Federal	Non- compliance
CFDA 93.558	255,245				
CFDA 93.563	540,326				
CFDA 93.566	592				
CFDA 93.575	292,241				
CFDA 93.596	139,778				
CFDA 93.658	93,092				
CFDA 93.667	196,706				
CFDA 93.674	12,403				
CFDA 93.767	622				
CFDA 93.778	651,810				
CFDA 93.958	7,180				
<del>-</del>	2,443,871				
FILLMORE COUNTY		Yes	Yes		
CFDA 10.561	102,464				
CFDA 10.580	5,000				
CFDA 93.556	19,992				
CFDA 93.558	125,530				
CFDA 93.563	263,876				
CFDA 93.566	302				
CFDA 93.575	10,611				
CFDA 93.658	62,008				
CFDA 93.667	131,684				
CFDA 93.674	2,283				
CFDA 93.767	282				
CFDA 93.778	293,772				
CFDA 93.958	3,861				
_	1,021,665				
FOND DU LAC BAND OF CHIPPEWA		Yes			
CFDA 93.958	198,467				
CFDA 93.569	49,253				
_	247,720				
FREEBORN COUNTY		Yes	Yes		
CFDA 10.561	186,697				
CFDA 10.580	4,700				
CFDA 93.556	14,250				
CFDA 93.558	443,349				
CFDA 93.563	505,290				
CFDA 93.566	514				
CFDA 93.575	231,974				
CFDA 93.596	115,758				
CFDA 93.658	234,602				
CFDA 93.667	224,037				

Exhibit 4 (Continued)

Adminstering Agency		Audit		cutting lings	Grant
Entity CFDA Number	Total	Report Acceptable	Non- federal	Federal	Non- compliance
CFDA 93.674	3,791				
CFDA 93.767	691				
CFDA 93.778	577,402				
CFDA 93.958	4,440				
	2,547,495				
GOODHUE COUNTY		Yes	Yes		
CFDA 10.561	125,971				
CFDA 93.575	17,539				
CFDA 93.596	11,460				
CFDA 93.958	7,400				
CFDA 93.674	13,390				
CFDA 93.563	843,736				
CFDA 93.556	16,809				
CFDA 93.658	212,678				
CFDA 93.778	540,040				
CFDA 93.566	397				
CFDA 93.667	228,070				
CFDA 93.767	431				
CFDA 93.558	336,430				
	2,354,351				
GRANT COUNTY		Yes	Yes		
CFDA 10.561	85,118				
CFDA 93.556	3,000				
CFDA 93.558	64,111				
CFDA 93.563	139,744				
CFDA 93.566	213				
CFDA 93.575	21,046				
CFDA 93.596	11,614				
CFDA 93.658	19,278				
CFDA 93.667	70,020				
CFDA 93.767	281				
CFDA 93.778	204,550				
	618,975				
HEARTLAND COMMUNITY AC		Yes			
CFDA 10.580	27,392				
CFDA 14.231	7,237				
CFDA 93.569	194,239				
CFDA 93.575	73,269				
	302,137				
HENNEPIN COUNTY		Yes	Yes	Yes	
CFDA 10.561	12,359,389				

# Exhibit 4 (Continued)

Adminstering Agency		Audit	Crosscutting Findings		Grant
Entity		Report	Non-		Non-
CFDA Number	Total	Acceptable	federal	Federal	compliance
CFDA 93.116	111,052				
CFDA 93.150	262,135				
CFDA 93.556	795,646				
CFDA 93.558	28,498,080				
CFDA 93.563	19,111,883				
CFDA 93.566	199,717				
CFDA 93.575	22,327,484				
CFDA 93.584	234,117				
CFDA 93.596	11,311,541				
CFDA 93.658	11,704,413				
CFDA 93.659	18,861				
CFDA 93.667	7,643,366				
CFDA 93.674	169,861				
CFDA 93.767	55,190				
CFDA 93.778	24,784,300				
CFDA 93.779	104,820				
CFDA 93.917	1,421,998				
CFDA 93.919	36,414				
CFDA 93.958	948,284				
CFDA 93.959	153,519				
CIDA 75.757	142,252,070				
HOUSTON COUNTY		Yes	Yes		
CFDA 10.561	75,886				
CFDA 93.556	13,997				
CFDA 93.558	120,431				
CFDA 93.563	230,080				
CFDA 93.566	196				
CFDA 93.575	112,123				
CFDA 93.596	16,794				
CFDA 93.658	169,499				
CFDA 93.667	111,565				
CFDA 93.674	6,353				
CFDA 93.767	178				
CFDA 93.778	321,417				
CFDA 93.958	11,882				
	1,190,401				
HUBBARD COUNTY		Yes	Yes		
CFDA 10.551	415				
CFDA 10.561	117,164				
CFDA 93.556	9,781				
CFDA 93.558	200,952				
CFDA 93.563	236,039				

# Exhibit 4 (Continued)

Adminstering Agency		Audit	Crosscutting Findings		Grant
Entity CFDA Number	Total	Report Acceptable	Non- federal	Federal	Non- compliance
CFDA 93.566	344				
CFDA 93.575	274,240				
CFDA 93.596	37,487				
CFDA 93.658	69,227				
CFDA 93.667	128,110				
CFDA 93.674	12,877				
CFDA 93.767	319				
CFDA 93.778	1,084,282				
CFDA 93.958	$\frac{4,051}{2,175,288}$				
HUMAN SERV OF FARIBAUL	T & MARTIN C	Yes	Yes		
CFDA 10.561	191,613				
CFDA 93.556	37,042				
CFDA 93.558	410,234				
CFDA 93.563	635,829				
CFDA 93.560	486				
CFDA 93.575	19,669				
CFDA 93.590	92,204				
CFDA 93.596	8,590				
CFDA 93.658	214,976				
CFDA 93.667	273,138				
CFDA 93.674	10,271				
CFDA 93.767	621				
CFDA 93.778	1,952,249				
CFDA 93.958	15,500 3,862,422				
HUNGER SOLUTIONS MINNE		Yes			
CFDA 10.568	832,734	103			
INTER-COUNTY COMMUNIT		Yes			
CFDA 14.231	43,092				
CFDA 14.235	5,419				
CFDA 10.551	15,085				
CFDA 93.569	<u>110,736</u> 174,332				
ISANTI COUNTY		Yes	Yes		
CFDA 10.561	213,729				
CFDA 93.556	17,120				
CFDA 93.558	663,859				
CFDA 93.563	903,106				
CFDA 93.566	494				

# Exhibit 4 (Continued)

Adminstering Agency		Audit	Crosscutting Findings		Grant
Entity CFDA Number	Total	Report Acceptable	Non- federal	Federal	Non- compliance
CFDA 93.575	323,327				
CFDA 93.596	94,461				
CFDA 93.658	124,387				
CFDA 93.667	181,810				
CFDA 93.674	6,102				
CFDA 93.767	697				
CFDA 93.778	647,910				
CFDA 93.958	6,684				
CFDA 93.959	75,889 3,259,575				
ISD 0241 ALBERT LEA		Yes			
CFDA 93.778	82,641				
ISD 0625 ST PAUL		Yes	Yes		
CFDA 93.959	93,324				
CFDA 94.004	16,580 109,904				
ISD 2144 CHISAGO LAKES (LINDSTRO	OM)	Yes	Yes		
CFDA 93.778	412,471				
ITASCA COUNTY		Yes	Yes		Yes
CFDA 10.561	290,346				
CFDA 93.556	30,569				
CFDA 93.558	551,173				
CFDA 93.563	933,533				
CFDA 93.566	762				
CFDA 93.575	24,248				
CFDA 93.596	5,921				
CFDA 93.643	128,826				
CFDA 93.658	68,356				
CFDA 93.667	323,399				
CFDA 93.674	10,185				
CFDA 93.767	1,145				
CFDA 93.778	1,193,491				
CFDA 93.958	53,743 3,615,697				
JACKSON COUNTY		Yes	Yes	Yes	
CFDA 10.561	64,820				
CFDA 93.558	73,525				
CFDA 93.336	13,343				
CFDA 93.563	248,830				

Exhibit 4 (Continued)

CFDA Number	tering Agency		Audit	Crosscutting Findings		Grant	
CFDA 93.556       9,116         CFDA 93.667       116,172         CFDA 93.667       138         CFDA 93.674       3,690         CFDA 93.778       257,611         CFDA 93.788       2,205         848,278       848,278         KANABEC COUNTY       Yes         CFDA 93.556       14,008         CFDA 93.556       14,008         CFDA 93.556       221,313         CFDA 93.566       232         CFDA 93.566       232         CFDA 93.575       66,779         CFDA 93.588       67,381         CFDA 93.667       12,691         CFDA 93.667       107,141         CFDA 93.674       8,112         CFDA 93.778       702,286         CFDA 93.778       702,286         CFDA 93.781       702,286         CFDA 93.959       583,416         CFDA 93.556       3,723         CFDA 93.556       36,299         CFDA 93.556       36,299         CFDA 93.558       717,626         CFDA 93.558       717,626         CFDA 93.558       717,626         CFDA 93.563       726,601         CFDA 93.566       3,778 <th>Entity</th> <th>Total</th> <th>Report</th> <th></th> <th>Federal</th> <th>Non- compliance</th>	Entity	Total	Report		Federal	Non- compliance	
CFDA 93.556       9,116         CFDA 93.667       116,172         CFDA 93.667       138         CFDA 93.674       3,690         CFDA 93.778       257,611         CFDA 93.788       2,205         848,278       848,278         KANABEC COUNTY       Yes         CFDA 93.556       14,008         CFDA 93.556       14,008         CFDA 93.556       221,313         CFDA 93.566       232         CFDA 93.566       232         CFDA 93.575       66,779         CFDA 93.588       67,381         CFDA 93.667       12,691         CFDA 93.667       107,141         CFDA 93.674       8,112         CFDA 93.778       702,286         CFDA 93.778       702,286         CFDA 93.781       702,286         CFDA 93.959       583,416         CFDA 93.556       3,723         CFDA 93.556       36,299         CFDA 93.556       36,299         CFDA 93.558       717,626         CFDA 93.558       717,626         CFDA 93.558       717,626         CFDA 93.563       726,601         CFDA 93.566       3,778 <td></td> <td></td> <td></td> <td></td> <td></td> <td></td>							
CFDA 93.658       62,830         CFDA 93.667       116,172         CFDA 93.767       138         CFDA 93.778       257,611         CFDA 93.958       2,205         848,278       848,278         KANABEC COUNTY       Yes       Yes         CFDA 93.958       22,03         KANABEC COUNTY       Yes       Yes         CFDA 93.561       19,081         CFDA 93.558       221,313         CFDA 93.563       315,302         CFDA 93.563       315,302         CFDA 93.566       232         CFDA 93.575       66,779         CFDA 93.596       12,691         CFDA 93.667       107,141         CFDA 93.674       8,112         CFDA 93.675       335         CFDA 93.78       702,286         CFDA 93.958       3,723         CFDA 93.959       583,416         CFDA 93.959       583,416         CFDA 93.56       36,299         CFDA 93.56       36,299         CFDA 93.56       37,78         CFDA 93.56       37,78         CFDA 93.56       37,78							
CFDA 93.667       116,172         CFDA 93.674       3,690         CFDA 93.778       257,611         CFDA 93.778       257,611         CFDA 93.958       2,205         848,278       848,278         KANABEC COUNTY       Yes         CFDA 10.561       99,891         CFDA 93.556       14,008         CFDA 93.556       14,008         CFDA 93.563       315,302         CFDA 93.566       232         CFDA 93.575       66,779         CFDA 93.676       12,691         CFDA 93.677       335         CFDA 93.678       107,141         CFDA 93.778       702,286         CFDA 93.778       702,286         CFDA 93.958       3,723         CFDA 93.959       583,416         CFDA 93.044       19,656         2,222,266         KANDIYOHI COUNTY       Yes         CFDA 93.558       717,626         CFDA 93.563       726,601         CFDA 93.566       3,778         CFDA 93.575       380,311         CFDA 93.596       177,878         CFDA 93.667       329,667         CFDA 93.674       13,700							
CFDA 93.767       138         CFDA 93.674       3,690         CFDA 93.778       257,611         CFDA 93.958       2,205         848,278       848,278         KANABEC COUNTY       Yes         CFDA 10.561       99,891         CFDA 93.556       14,008         CFDA 93.558       221,313         CFDA 93.563       315,302         CFDA 93.566       232         CFDA 93.575       66,779         CFDA 93.596       12,691         CFDA 93.658       67,381         CFDA 93.674       8,112         CFDA 93.677       335         CFDA 93.778       702,286         CFDA 93.78       702,286         CFDA 93.959       583,416         CFDA 93.959       583,416         CFDA 93.596       17,656         CEDA 93.558       71,626         CFDA 93.558       717,626         CFDA 93.563       726,601         CFDA 93.575       380,311         CFDA 93.596       177,878         CFDA 93.667       329,667         CFDA 93.674       313,700         CFDA 93.674       13,700         CFDA 93.767       909 <td></td> <td></td> <td></td> <td></td> <td></td> <td></td>							
CFDA       93.674       3,690         CFDA       93.778       257,611         CFDA       93.958       2,205         848,278       Xes         KANABEC COUNTY       Yes       Yes         CFDA       10.561       99,891         CFDA       93.556       14,008         CFDA       93.558       221,313         CFDA       93.563       315,302         CFDA       93.563       315,302         CFDA       93.566       232         CFDA       93.575       66,779         CFDA       93.596       12,691         CFDA       93.668       67,381         CFDA       93.667       107,141         CFDA       93.767       335         CFDA       93.778       702,286         CFDA       93.778       702,286         CFDA       93.959       583,416         CFDA       93.959       583,416         CFDA       93.556       36,299         CFDA       93.556       36,299         CFDA       93.558       717,626         CFDA       93.558       717,626         CFDA       93.575							
CFDA 93.778       2.7611         CFDA 93.958       2.205         848.278         KANABEC COUNTY       Yes       Yes         CFDA 10.561       99.891       CFDA 93.556       14,008         CFDA 93.556       14,008       1							
CFDA 93.958   2,205   848,278							
SANABEC COUNTY   Yes   Yes							
Yes   Yes   Yes   CFDA   10.561   99,891   14,008   CFDA   93.556   14,008   CFDA   93.558   221,313   CFDA   93.563   315,302   CFDA   93.566   232   CFDA   93.566   232   CFDA   93.596   12,691   CFDA   93.658   67,381   CFDA   93.667   107,141   CFDA   93.674   8,112   CFDA   93.674   8,112   CFDA   93.778   702,286   CFDA   93.958   3,723   CFDA   93.959   583,416   CFDA   93.959   583,416   CFDA   93.044   19,656   2,222,266	CFDA 93.958						
CFDA 10.561 99,891 CFDA 93.556 14,008 CFDA 93.558 221,313 CFDA 93.563 315,302 CFDA 93.566 232 CFDA 93.575 66,779 CFDA 93.596 12,691 CFDA 93.658 67,381 CFDA 93.667 107,141 CFDA 93.674 8,112 CFDA 93.674 3355 CFDA 93.778 702,286 CFDA 93.959 583,416 CFDA 93.044 19,656 2,222,266  KANDIYOHI COUNTY Yes Yes  CFDA 93.556 36,299 CFDA 93.556 36,299 CFDA 93.563 726,601 CFDA 93.564 3,778 CFDA 93.565 380,311 CFDA 93.575 380,311 CFDA 93.596 177,878 CFDA 93.658 292,462 CFDA 93.667 CFDA 93.667 329,667 CFDA 93.667 CFDA 93.667 329,667 CFDA 93.674 13,700 CFDA 93.674 13,700 CFDA 93.674 13,700 CFDA 93.677 909		848,278					
CFDA 93.556       14,008         CFDA 93.558       221,313         CFDA 93.563       315,302         CFDA 93.566       232         CFDA 93.575       66,779         CFDA 93.596       12,691         CFDA 93.658       67,381         CFDA 93.667       107,141         CFDA 93.674       8,112         CFDA 93.778       702,286         CFDA 93.778       702,286         CFDA 93.958       3,723         CFDA 93.959       583,416         CFDA 93.044       19,656         2,222,266         KANDIYOHI COUNTY       Yes         CFDA 93.556       36,299         CFDA 93.556       36,299         CFDA 93.563       726,601         CFDA 93.566       3,778         CFDA 93.575       380,311         CFDA 93.596       177,878         CFDA 93.667       329,462         CFDA 93.674       13,700         CFDA 93.677       909			Yes	Yes			
CFDA 93.558       221,313         CFDA 93.563       315,302         CFDA 93.566       232         CFDA 93.575       66,779         CFDA 93.596       12,691         CFDA 93.658       67,381         CFDA 93.667       107,141         CFDA 93.674       8,112         CFDA 93.778       702,286         CFDA 93.958       3,723         CFDA 93.959       583,416         CFDA 93.044       19,656         2,222,266         KANDIYOHI COUNTY       Yes         CFDA 93.556       36,299         CFDA 93.558       717,626         CFDA 93.556       36,299         CFDA 93.556       36,299         CFDA 93.575       380,311         CFDA 93.575       380,311         CFDA 93.658       292,462         CFDA 93.667       329,667         CFDA 93.674       13,700         CFDA 93.675       909							
CFDA 93.563       315,302         CFDA 93.566       232         CFDA 93.575       66,779         CFDA 93.596       12,691         CFDA 93.658       67,381         CFDA 93.667       107,141         CFDA 93.674       8,112         CFDA 93.778       702,286         CFDA 93.958       3,723         CFDA 93.959       583,416         CFDA 93.044       19,656         €,222,266         KANDIYOHI COUNTY       Yes         CFDA 93.556       36,299         CFDA 93.558       717,626         CFDA 93.563       726,601         CFDA 93.575       380,311         CFDA 93.596       177,878         CFDA 93.658       292,462         CFDA 93.667       329,667         CFDA 93.674       13,700         CFDA 93.767       909							
CFDA 93.566 232 CFDA 93.575 66,779 CFDA 93.596 12,691 CFDA 93.658 67,381 CFDA 93.667 107,141 CFDA 93.674 8,112 CFDA 93.767 335 CFDA 93.778 702,286 CFDA 93.958 3,723 CFDA 93.959 583,416 CFDA 93.044 19,656 2,222,266  KANDIYOHI COUNTY Yes Yes  CFDA 10.561 276,100 CFDA 93.556 36,299 CFDA 93.558 717,626 CFDA 93.563 726,601 CFDA 93.566 3,778 CFDA 93.575 380,311 CFDA 93.658 292,462 CFDA 93.667 CFDA 93.667 329,667 CFDA 93.674 13,700 CFDA 93.674 CFDA 93.674 13,700 CFDA 93.767							
CFDA 93.575 CFDA 93.596 CFDA 93.658 CFDA 93.667 CFDA 93.667 CFDA 93.674 CFDA 93.777 CFDA 93.778 CFDA 93.958 CFDA 93.959 CFDA 93.044  CFDA 93.044  CFDA 93.044  CFDA 93.056  KANDIYOHI COUNTY Yes Yes  CFDA 93.556 CFDA 93.556 CFDA 93.558 CFDA 93.558 CFDA 93.556 CFDA 93.575 CFDA 93.575 CFDA 93.575 CFDA 93.563 CFDA 93.566 CFDA 93.566 CFDA 93.566 CFDA 93.566 CFDA 93.575 CFDA 93.575 CFDA 93.667 CFDA 93.667 CFDA 93.667 CFDA 93.667 CFDA 93.667 CFDA 93.667 CFDA 93.674 CFDA 93.767 OFDA 93.767							
CFDA 93.596 12,691 CFDA 93.658 67,381 CFDA 93.667 107,141 CFDA 93.674 8,112 CFDA 93.767 335 CFDA 93.778 702,286 CFDA 93.958 3,723 CFDA 93.959 583,416 CFDA 93.044 19,656 2,222,266  KANDIYOHI COUNTY Yes Yes  CFDA 10.561 276,100 CFDA 93.556 36,299 CFDA 93.558 717,626 CFDA 93.558 717,626 CFDA 93.556 3,778 CFDA 93.575 380,311 CFDA 93.575 380,311 CFDA 93.596 177,878 CFDA 93.568 292,462 CFDA 93.667 329,667 CFDA 93.674 13,700 CFDA 93.674 13,700 CFDA 93.767 909							
CFDA 93.658 67,381 CFDA 93.667 107,141 CFDA 93.674 8,112 CFDA 93.767 335 CFDA 93.778 702,286 CFDA 93.958 3,723 CFDA 93.959 583,416 CFDA 93.044 19,656 2,222,266  KANDIYOHI COUNTY Yes Yes CFDA 10.561 276,100 CFDA 93.556 36,299 CFDA 93.558 717,626 CFDA 93.563 726,601 CFDA 93.566 3,778 CFDA 93.575 380,311 CFDA 93.596 177,878 CFDA 93.596 177,878 CFDA 93.596 177,878 CFDA 93.658 292,462 CFDA 93.667 CFDA 93.667 329,667 CFDA 93.674 13,700 CFDA 93.767 909							
CFDA 93.667 CFDA 93.674 CFDA 93.767 CFDA 93.778 CFDA 93.778 CFDA 93.958 CFDA 93.959 CFDA 93.044  19,656  2,222,266   KANDIYOHI COUNTY Yes Yes  CFDA 93.556 CFDA 93.558 T17,626 CFDA 93.563 CFDA 93.566 CFDA 93.575 CFDA 93.575 S80,311 CFDA 93.596 T77,878 CFDA 93.658 CFDA 93.667 CFDA 93.667 CFDA 93.667 CFDA 93.674 CFDA 93.677 P09							
CFDA 93.674       8,112         CFDA 93.767       335         CFDA 93.778       702,286         CFDA 93.958       3,723         CFDA 93.959       583,416         CFDA 93.044       19,656         2,222,266         KANDIYOHI COUNTY       Yes       Yes         CFDA 10.561       276,100         CFDA 93.556       36,299         CFDA 93.558       717,626         CFDA 93.563       726,601         CFDA 93.575       380,311         CFDA 93.596       177,878         CFDA 93.658       292,462         CFDA 93.667       329,667         CFDA 93.674       13,700         CFDA 93.767       909	CFDA 93.658	67,381					
CFDA 93.767       335         CFDA 93.778       702,286         CFDA 93.958       3,723         CFDA 93.959       583,416         CFDA 93.044       19,656         2,222,266       2,222,266         KANDIYOHI COUNTY       Yes         Yes       Yes         CFDA 10.561       276,100         CFDA 93.556       36,299         CFDA 93.563       726,601         CFDA 93.566       3,778         CFDA 93.575       380,311         CFDA 93.596       177,878         CFDA 93.658       292,462         CFDA 93.667       329,667         CFDA 93.674       13,700         CFDA 93.767       909	CFDA 93.667	107,141					
CFDA 93.778       702,286         CFDA 93.958       3,723         CFDA 93.959       583,416         CFDA 93.044       19,656         2,222,266       2,222,266         KANDIYOHI COUNTY       Yes         CFDA 10.561       276,100         CFDA 93.556       36,299         CFDA 93.558       717,626         CFDA 93.563       726,601         CFDA 93.575       380,311         CFDA 93.596       177,878         CFDA 93.658       292,462         CFDA 93.667       329,667         CFDA 93.674       13,700         CFDA 93.767       909	CFDA 93.674	8,112					
$ \begin{array}{cccccccccccccccccccccccccccccccccccc$	CFDA 93.767	335					
CFDA 93.959       583,416         CFDA 93.044       19,656         2,222,266       2,222,266         KANDIYOHI COUNTY       Yes       Yes         CFDA 10.561       276,100       CFDA 93.556       36,299         CFDA 93.558       717,626       CFDA 93.563       726,601         CFDA 93.566       3,778       CFDA 93.575       380,311         CFDA 93.596       177,878       CFDA 93.658       292,462         CFDA 93.667       329,667       CFDA 93.674       13,700         CFDA 93.767       909       909	CFDA 93.778	702,286					
$ \begin{array}{c ccccccccccccccccccccccccccccccccccc$	CFDA 93.958	3,723					
Z,222,266       KANDIYOHI COUNTY     Yes     Yes       CFDA 10.561     276,100       CFDA 93.556     36,299       CFDA 93.558     717,626       CFDA 93.563     726,601       CFDA 93.566     3,778       CFDA 93.575     380,311       CFDA 93.596     177,878       CFDA 93.658     292,462       CFDA 93.667     329,667       CFDA 93.674     13,700       CFDA 93.767     909	CFDA 93.959	583,416					
KANDIYOHI COUNTY       Yes       Yes         CFDA 10.561       276,100         CFDA 93.556       36,299         CFDA 93.558       717,626         CFDA 93.563       726,601         CFDA 93.566       3,778         CFDA 93.575       380,311         CFDA 93.596       177,878         CFDA 93.658       292,462         CFDA 93.667       329,667         CFDA 93.674       13,700         CFDA 93.767       909	CFDA 93.044	19,656					
CFDA 10.561 276,100 CFDA 93.556 36,299 CFDA 93.558 717,626 CFDA 93.563 726,601 CFDA 93.566 3,778 CFDA 93.575 380,311 CFDA 93.596 177,878 CFDA 93.658 292,462 CFDA 93.667 329,667 CFDA 93.674 13,700 CFDA 93.767 909		2,222,266					
CFDA 93.556 CFDA 93.558 CFDA 93.563 CFDA 93.566 CFDA 93.575 CFDA 93.575 CFDA 93.596 CFDA 93.658 CFDA 93.667 CFDA 93.667 CFDA 93.674 CFDA 93.767  36,299 717,626 726,601 726,601 727,878 726,601 727,878 729,462 729,46	NDIYOHI COUNTY		Yes	Yes			
CFDA 93.558 CFDA 93.563 CFDA 93.566 CFDA 93.575 CFDA 93.575 CFDA 93.596 CFDA 93.658 CFDA 93.667 CFDA 93.667 CFDA 93.674 CFDA 93.767 CFDA 93.767 CFDA 93.767  Popport	CFDA 10.561	276,100					
CFDA 93.563 726,601 CFDA 93.566 3,778 CFDA 93.575 380,311 CFDA 93.596 177,878 CFDA 93.658 292,462 CFDA 93.667 329,667 CFDA 93.674 13,700 CFDA 93.767 909	CFDA 93.556	36,299					
CFDA 93.566 CFDA 93.575 380,311 CFDA 93.596 177,878 CFDA 93.658 292,462 CFDA 93.667 CFDA 93.674 CFDA 93.767 909	CFDA 93.558	717,626					
CFDA 93.575 380,311 CFDA 93.596 177,878 CFDA 93.658 292,462 CFDA 93.667 329,667 CFDA 93.674 13,700 CFDA 93.767 909	CFDA 93.563	726,601					
CFDA 93.596 177,878 CFDA 93.658 292,462 CFDA 93.667 329,667 CFDA 93.674 13,700 CFDA 93.767 909	CFDA 93.566	3,778					
CFDA 93.658 292,462 CFDA 93.667 329,667 CFDA 93.674 13,700 CFDA 93.767 909	CFDA 93.575	380,311					
CFDA 93.667 CFDA 93.674 CFDA 93.767  329,667 13,700 PFDA 93.767  909	CFDA 93.596	177,878					
CFDA 93.667 CFDA 93.674 CFDA 93.767  329,667 13,700 PFDA 93.767  909	CFDA 93.658						
CFDA 93.674 13,700 CFDA 93.767 909	CFDA 93.667						
CFDA 93.767 909							
CFDA 93.778 1,205,717		1,205,717					
CFDA 93.958 13,886							
4,174,934							

Exhibit 4 (Continued)

Adminstering Agency		Audit		cutting dings	Grant	
Entity CFDA Number	Total	Report Acceptable	Non- federal	Federal	Non- compliance	
KITTSON COUNTY		Yes	Yes			
CFDA 10.561	32,498					
CFDA 93.556	1,521					
CFDA 93.558	42,922					
CFDA 93.563	68,460					
CFDA 93.566	83					
CFDA 93.575	6,723					
CFDA 93.596	6,844					
CFDA 93.658	8,801					
CFDA 93.667	62,830					
CFDA 93.674	202					
CFDA 93.767	93					
CFDA 93.778	213,378					
CFDA 93.958	251					
	444,606					
KOOCHICHING COUNTY		Yes	Yes	Yes		
CFDA 10.557	35,699					
CFDA 93.556	4,367					
CFDA 93.558	231,669					
CFDA 93.658	87,246					
CFDA 93.667	158,602					
CFDA 93.674	8,721					
CFDA 93.958	1,733					
	528,037					
KOOTASCA COMM ACTION INC		Yes	Yes			
CFDA 93.569	115,516	105	105			
CFDA 14.231	35,491					
	151,007					
LAC QUI PARLE COUNTY		Yes	Yes			
CFDA 10.561	52,690	103	1 05			
CFDA 93.556	4,669					
CFDA 93.558	41,371					
CFDA 93.563	76,367					
CFDA 93.566	138					
CFDA 93.575	28,960					
CFDA 93.596	15,562					
CFDA 93.658	34,863					
CFDA 93.667	74,161					
CFDA 93.607 CFDA 93.674	112					
CFDA 93.074 CFDA 93.767	148					
CFDA 93.778	181,196					

Exhibit 4 (Continued)

Adminstering Agency		Audit	Crosscutting Findings		Grant
Entity		Report	Non-		Non-
CFDA Number	Total	Acceptable	federal	Federal	compliance
CFDA 93.958	2,337				
CIDA 75.756	512,574				
LAKE COUNTY		Yes	Yes		
CFDA 10.561	101,532				
CFDA 93.556	4,358				
CFDA 93.558	66,088				
CFDA 93.563	171,820				
CFDA 93.566	263				
CFDA 93.575	4,514				
CFDA 93.596	1,201				
CFDA 93.658	45,645				
CFDA 93.667	101,202				
CFDA 93.674	925				
CFDA 93.767	257				
CFDA 93.778	297,487				
CFDA 93.778 CFDA 93.958	1,104				
CFDA 33.336	796,396				
=	790,390				
LAKE OF THE WOODS COUNTY		Yes	Yes		
CFDA 10.561	19,485				
CFDA 93.556	5,292				
CFDA 93.558	30,780				
CFDA 93.563	96,978				
CFDA 93.566	72				
CFDA 93.575	1,846				
CFDA 93.596	419				
CFDA 93.658	21,580				
CFDA 93.667	40,698				
CFDA 93.767	140				
CFDA 93.778	274,407				
CFDA 93.958	588				
CFDA 93.959	3,296				
_	495,581				
LAKES & PINES COMM ACT COUNCIL		Yes			
CFDA 93.569	345,040				
LAO FAMILY COMMUNITY OF MN INC		Yes	Yes		
CFDA 93.566	486,020				
CFDA 93.959	56,414				
_	542,434				
LE SUEUR COUNTY	·	Yes	Yes	Yes	
CFDA 10.557	99,366	1 03	1 65	105	
01211 10.337	77,300				

Exhibit 4 (Continued)

Adminstering Agency		Audit		cutting lings	Grant
Entity		Report	Non-		Non-
CFDA Number	Total	Acceptable	federal	Federal	compliance
CFDA 10.561	119,803				
CFDA 10.501 CFDA 93.556	7,220				
CFDA 93.558	206,130				
CFDA 93.563	413,930				
CFDA 93.566	276				
CFDA 93.575	11,837				
CFDA 93.658	85,648				
CFDA 93.667	156,698				
CFDA 93.674	3,236				
CFDA 93.767	525				
CFDA 93.958	6,641				
CFDA 93.283	44,159				
CFDA 93.778	361,417				
CFDA 93.994	32,483				
CI BIT 75.571	1,549,369				
LIFETRACK RESOURCES		Yes	Yes		
CFDA 93.558	62,786	1 03	1 03		
CFDA 93.566	711,758				
CFDA 93.778	232,000				
CI DI 133.770	1,006,544				
LINCOLN LYON MURRAY HUM		Yes	Yes		
CFDA 10.561	236,215				
CFDA 93.556	101,544				
CFDA 93.558	237,065				
CFDA 93.563	527,621				
CFDA 93.566	628				
CFDA 93.575	23,120				
CFDA 93.596	5,584				
CFDA 93.658	137,681				
CFDA 93.667	281,604				
CFDA 93.674	32,496				
CFDA 93.767	569				
CFDA 93.778	833,901				
CFDA 93.958	17,856				
	2,435,884				
LINCOLN-LYON-MURRAY-PIPI		Yes	Yes		
CFDA 93.778	36,716				
LYON COUNTY		Yes	Yes		
CFDA 10.561	7,064				
CFDA 93.558	1,998				

Exhibit 4 (Continued)

CFDA Number	Adminstering Agency		Audit	Crosscutting Findings		Grant	
CFDA 93.566       20         CFDA 93.678       247         CFDA 93.778       10,324         30,269       30,269         MAHNOMEN COUNTY       Yes         CFDA 10,561       85,933         CFDA 93.556       3,551         CFDA 93.558       156,561         CFDA 93.563       188,949         CFDA 93.566       205         CFDA 93.575       4,686         CFDA 93.596       786         CFDA 93.658       88,484         CFDA 93.667       80,046         CFDA 93.674       2,411         CFDA 93.787       220,599         CFDA 93.788       23,429         EFDA 93.575       86,683         CFDA 93.575       80,683         CFDA 93.576       10,90         CFDA 93.577       208,326         MARSHALL COUNTY       Yes         Yes       Yes         CFDA 93.566       272         CFDA 93.567       298         CFDA 93.566       12,734         CFDA 93	Entity	<u>Total</u>	Report		Federal	Non-	
CFDA 93.678       247         CFDA 93.778       10,324         30,269       30,269         MAHNOMEN COUNTY       Yes         CFDA 10.561       85,933         CFDA 93.556       3,551         CFDA 93.558       156,561         CFDA 93.563       188,949         CFDA 93.575       4,686         CFDA 93.575       4,686         CFDA 93.576       786         CFDA 93.674       2,411         CFDA 93.674       2,411         CFDA 93.778       220,599         CFDA 93.958       23,429         855,839       88,908         CFDA 93.575       86,683         CFDA 93.575       80,683         CFDA 93.576       298         CFDA 93.576       298         CFDA 93.566       272         CFDA 93.566       272         CFDA 93.566       272         CFDA 93.566       272         CFDA 93.567       19,153         CFDA 93.566       272         CFDA 93.566	CFDA 93.563	10,589					
CFDA 93.767       27         CFDA 93.778       10,324         30,269         MAHNOMEN COUNTY       Yes         CFDA 10.561       85,933         CFDA 93.556       3,551         CFDA 93.558       156,561         CFDA 93.563       188,949         CFDA 93.566       205         CFDA 93.575       4,686         CFDA 93.567       786         CFDA 93.667       80,046         CFDA 93.667       199         CFDA 93.778       220,599         CFDA 93.778       220,599         CFDA 93.575       86,683         CFDA 93.575       86,683         CFDA 93.578       220,599         CFDA 93.579       298         CFDA 93.575       86,683         CFDA 93.575       86,683         CFDA 93.575       86,683         CFDA 93.576       298         CFDA 10.561       107,067         CFDA 93.576       298         CFDA 93.566       272         CFDA 93.567       298         CFDA 93.667       91,153         CFDA 93.667       91,153         CFDA 93.674       5,422         CFDA 93.675 <t< td=""><td>CFDA 93.566</td><td>20</td><td></td><td></td><td></td><td></td></t<>	CFDA 93.566	20					
MAHNOMEN COUNTY	CFDA 93.658	247					
MAHNOMEN COUNTY	CFDA 93.767	27					
MAHNOMEN COUNTY	CFDA 93.778						
CFDA 10.561		30,269					
CFDA 10.561	MAHNOMEN COUNTY		Yes	Yes			
CFDA 93.556       3,551         CFDA 93.563       188,949         CFDA 93.566       205         CFDA 93.575       4,686         CFDA 93.596       786         CFDA 93.658       88,484         CFDA 93.667       80,046         CFDA 93.674       2,411         CFDA 93.778       220,599         CFDA 93.78       220,599         CFDA 93.595       23,429         MAHUBE COMMUNITY COUNCIL       Yes         CFDA 93.575       86,683         CFDA 14.231       32,735         ZCFDA 10.561       107,067         CFDA 93.566       272         CFDA 93.767       298         CFDA 93.667       91,153         CFDA 93.667       91,153         CFDA 93.667       91,153         CFDA 93.668       12,734         CFDA 93.658       61,201         CFDA 93.658       61,201         CFDA 93.578       277,093         CFDA 93.596       13,743         CFDA 93.596       13,743         CFDA 93.558       81,621		85,933					
CFDA 93.558       156,561         CFDA 93.563       188,949         CFDA 93.566       205         CFDA 93.575       4,686         CFDA 93.596       786         CFDA 93.688       88,484         CFDA 93.667       80,046         CFDA 93.674       2,411         CFDA 93.778       220,599         CFDA 93.778       220,599         CFDA 93.958       23,429         855,839       86,683         CFDA 93.569       88,908         CFDA 93.575       86,683         CFDA 14.231       32,735         208,326         MARSHALL COUNTY       Yes         CFDA 93.566       272         CFDA 93.667       298         CFDA 93.77       298         CFDA 93.667       291,153         CFDA 93.667       91,153         CFDA 93.667       91,153         CFDA 93.667       91,153         CFDA 93.668       61,201         CFDA 93.563       180,284         CFDA 93.563       180,284         CFDA 93.578       277,093         CFDA 93.596       13,743         CFDA 93.596       13,743         CFDA 93.598 </td <td></td> <td></td> <td></td> <td></td> <td></td> <td></td>							
CFDA 93.563							
CFDA 93.566 CFDA 93.575 CFDA 93.575 CFDA 93.596 CFDA 93.596 CFDA 93.658 R8,484 CFDA 93.667 CFDA 93.667 CFDA 93.674 CFDA 93.777 CFDA 93.787 CFDA 93.958  MAHUBE COMMUNITY COUNCIL CFDA 93.575 R6,683 CFDA 14.231 Z08,326  MARSHALL COUNTY Yes  CFDA 93.767 CFDA 93.767 CFDA 93.767 CFDA 93.566 Z72 CFDA 93.767 CFDA 93.666 Z72 CFDA 93.674 CFDA 93.676 CFDA 93.667 CFDA 93.676 CFDA 93.667 CFDA 93.667 CFDA 93.667 CFDA 93.668 CFDA 93.668 CFDA 93.667 CFDA 93.668 CFDA 93.668 CFDA 93.667 CFDA 93.668 CFDA 93.667 CFDA 93.668 CFDA 93.668 CFDA 93.668 CFDA 93.667 CFDA 93.668 CFDA 93.667 CFDA 93.668 CFDA 93.563 R80.284 CFDA 93.563 CFDA 93.778 CFDA 93.575 CFDA 93.576 CFDA 93.576 CFDA 93.576 CFDA 93.576 CFDA							
CFDA 93.575							
CFDA 93.596 CFDA 93.668 CFDA 93.667 CFDA 93.667 CFDA 93.674 CFDA 93.767 CFDA 93.778 CFDA 93.788 220,599 CFDA 93.958  MAHUBE COMMUNITY COUNCIL CFDA 93.569 CFDA 93.575 S66,683 CFDA 14.231 32,735 208,326  MARSHALL COUNTY Yes  CFDA 93.566 CFDA 93.566 CFDA 93.575 CFDA 93.566 CFDA 93.576 CFDA 93.566 CFDA 93.576 CFDA 93.566 12,734 CFDA 93.563 180,284 CFDA 93.565 CFDA 93.575 CFDA 93.558 S1,621							
CFDA 93.667       80,046         CFDA 93.674       2,411         CFDA 93.767       199         CFDA 93.778       220,599         CFDA 93.958       23,429         855,839       855,839         MAHUBE COMMUNITY COUNCIL       Yes         CFDA 93.569       88,908         CFDA 93.575       86,683         CFDA 14.231       32,735         208,326         MARSHALL COUNTY       Yes         CFDA 10.561       107,067         CFDA 93.566       272         CFDA 93.767       298         CFDA 93.667       91,153         CFDA 93.674       5,422         CFDA 93.556       12,734         CFDA 93.563       180,284         CFDA 93.658       61,201         CFDA 93.778       277,093         CFDA 93.596       13,743         CFDA 93.558       81,621							
CFDA 93.667       80,046         CFDA 93.674       2,411         CFDA 93.767       199         CFDA 93.778       220,599         CFDA 93.958       23,429         855,839       855,839         MAHUBE COMMUNITY COUNCIL       Yes         CFDA 93.569       88,908         CFDA 93.575       86,683         CFDA 14.231       32,735         208,326         MARSHALL COUNTY       Yes         CFDA 10.561       107,067         CFDA 93.566       272         CFDA 93.767       298         CFDA 93.667       91,153         CFDA 93.674       5,422         CFDA 93.556       12,734         CFDA 93.563       180,284         CFDA 93.658       61,201         CFDA 93.778       277,093         CFDA 93.596       13,743         CFDA 93.558       81,621							
CFDA 93.674 CFDA 93.767 CFDA 93.778 CFDA 93.778 CFDA 93.958  MAHUBE COMMUNITY COUNCIL  CFDA 93.569 CFDA 93.575 SFDA 14.231  MARSHALL COUNTY SFDA 93.566 CFDA 93.566 CFDA 93.677 CFDA 93.958  CFDA 93.566 CFDA 93.958 CFDA 93.958 CFDA 93.958 CFDA 93.958 CFDA 93.958 CFDA 93.667 CFDA 93.674 CFDA 93.674 CFDA 93.556 CFDA 93.556 CFDA 93.556 CFDA 93.556 CFDA 93.556 12,734 CFDA 93.556 CFDA 93.556 12,734 CFDA 93.555 CFDA 93.575 CFDA 93.575 CFDA 93.575 CFDA 93.575 CFDA 93.575 CFDA 93.596 CFDA 93.596 CFDA 93.596 CFDA 93.596 CFDA 93.596 CFDA 93.558 81,621							
CFDA 93.767       199         CFDA 93.778       220,599         CFDA 93.958       23,429         855,839       855,839         MAHUBE COMMUNITY COUNCIL       Yes         CFDA 93.569       88,908         CFDA 93.575       86,683         CFDA 14.231       32,735         208,326         MARSHALL COUNTY       Yes         CFDA 93.561       107,067         CFDA 93.566       272         CFDA 93.767       298         CFDA 93.958       19,209         CFDA 93.667       91,153         CFDA 93.674       5,422         CFDA 93.556       12,734         CFDA 93.563       180,284         CFDA 93.778       277,093         CFDA 93.575       50,796         CFDA 93.558       13,743         CFDA 93.558       81,621							
CFDA 93.958       23,429         MAHUBE COMMUNITY COUNCIL       Yes         CFDA 93.569       88,908         CFDA 93.575       86,683         CFDA 14.231       32,735         208,326         MARSHALL COUNTY       Yes       Yes         CFDA 93.561       107,067         CFDA 93.566       272         CFDA 93.958       19,209         CFDA 93.674       5,422         CFDA 93.656       12,734         CFDA 93.563       180,284         CFDA 93.778       277,093         CFDA 93.575       50,796         CFDA 93.596       13,743         CFDA 93.558       81,621							
CFDA 93.958       23,429         MAHUBE COMMUNITY COUNCIL       Yes         CFDA 93.569       88,908         CFDA 93.575       86,683         CFDA 14.231       32,735         208,326         MARSHALL COUNTY       Yes       Yes         CFDA 93.561       107,067         CFDA 93.566       272         CFDA 93.958       19,209         CFDA 93.674       5,422         CFDA 93.668       12,734         CFDA 93.563       180,284         CFDA 93.778       277,093         CFDA 93.575       50,796         CFDA 93.596       13,743         CFDA 93.558       81,621	CFDA 93.778	220,599					
MAHUBE COMMUNITY COUNCIL       Yes         CFDA 93.569       88,908         CFDA 93.575       86,683         CFDA 93.575       32,735         208,326         MARSHALL COUNTY       Yes         CFDA 10.561       107,067         CFDA 93.566       272         CFDA 93.767       298         CFDA 93.958       19,209         CFDA 93.667       91,153         CFDA 93.674       5,422         CFDA 93.556       12,734         CFDA 93.563       180,284         CFDA 93.678       61,201         CFDA 93.778       277,093         CFDA 93.575       50,796         CFDA 93.596       13,743         CFDA 93.558       81,621	CFDA 93.958						
CFDA 93.569       88,908         CFDA 93.575       86,683         CFDA 14.231       32,735         208,326         MARSHALL COUNTY       Yes         CFDA 10.561       107,067         CFDA 93.566       272         CFDA 93.767       298         CFDA 93.958       19,209         CFDA 93.667       91,153         CFDA 93.674       5,422         CFDA 93.556       12,734         CFDA 93.563       180,284         CFDA 93.658       61,201         CFDA 93.778       277,093         CFDA 93.555       50,796         CFDA 93.558       13,743         CFDA 93.558       81,621		855,839					
CFDA 93.569       88,908         CFDA 93.575       86,683         CFDA 14.231       32,735         208,326         MARSHALL COUNTY       Yes         CFDA 10.561       107,067         CFDA 93.566       272         CFDA 93.767       298         CFDA 93.958       19,209         CFDA 93.667       91,153         CFDA 93.674       5,422         CFDA 93.556       12,734         CFDA 93.563       180,284         CFDA 93.658       61,201         CFDA 93.778       277,093         CFDA 93.555       50,796         CFDA 93.558       13,743         CFDA 93.558       81,621	MAHURE COMMUNITY COUNCIL		Ves				
CFDA 93.575       86,683         CFDA 14.231       32,735         208,326         MARSHALL COUNTY       Yes         CFDA 10.561       107,067         CFDA 93.566       272         CFDA 93.767       298         CFDA 93.958       19,209         CFDA 93.667       91,153         CFDA 93.674       5,422         CFDA 93.556       12,734         CFDA 93.658       61,201         CFDA 93.778       277,093         CFDA 93.575       50,796         CFDA 93.558       13,743         CFDA 93.558       81,621		88 908	1 65				
CFDA 14.231     32,735       208,326       MARSHALL COUNTY     Yes     Yes       CFDA 10.561     107,067     CFDA 93.566     272       CFDA 93.767     298       CFDA 93.958     19,209       CFDA 93.667     91,153       CFDA 93.674     5,422       CFDA 93.556     12,734       CFDA 93.563     180,284       CFDA 93.658     61,201       CFDA 93.778     277,093       CFDA 93.575     50,796       CFDA 93.596     13,743       CFDA 93.558     81,621							
208,326       MARSHALL COUNTY     Yes     Yes       CFDA 10.561     107,067     107,067       CFDA 93.566     272     272       CFDA 93.767     298     298       CFDA 93.958     19,209     298       CFDA 93.667     91,153     298       CFDA 93.674     5,422     298       CFDA 93.556     12,734     2734       CFDA 93.563     180,284       CFDA 93.658     61,201       CFDA 93.778     277,093       CFDA 93.575     50,796       CFDA 93.596     13,743       CFDA 93.558     81,621							
MARSHALL COUNTY       Yes       Yes         CFDA 10.561       107,067       107,067         CFDA 93.566       272       22         CFDA 93.767       298       298         CFDA 93.958       19,209       298         CFDA 93.667       91,153       298         CFDA 93.674       5,422       22         CFDA 93.556       12,734       2734         CFDA 93.563       180,284       61,201         CFDA 93.778       277,093       277,093         CFDA 93.575       50,796       50,796         CFDA 93.596       13,743       277,093         CFDA 93.558       81,621	C1511 1 1.251						
CFDA 10.561 107,067 CFDA 93.566 272 CFDA 93.767 298 CFDA 93.958 19,209 CFDA 93.667 91,153 CFDA 93.674 5,422 CFDA 93.556 12,734 CFDA 93.563 180,284 CFDA 93.658 61,201 CFDA 93.778 277,093 CFDA 93.575 50,796 CFDA 93.596 13,743 CFDA 93.558 81,621	MARCHALL COLDUTY		<b>3</b> 7	3.7			
CFDA 93.566       272         CFDA 93.767       298         CFDA 93.958       19,209         CFDA 93.667       91,153         CFDA 93.556       12,734         CFDA 93.563       180,284         CFDA 93.658       61,201         CFDA 93.575       50,796         CFDA 93.596       13,743         CFDA 93.558       81,621		107.067	Y es	Y es			
CFDA 93.767 CFDA 93.958 CFDA 93.667 CFDA 93.667 CFDA 93.674 CFDA 93.556 CFDA 93.556 12,734 CFDA 93.563 CFDA 93.658 CFDA 93.778 CFDA 93.778 CFDA 93.575 CFDA 93.596 CFDA 93.596 CFDA 93.558 81,621							
CFDA 93.958 19,209 CFDA 93.667 91,153 CFDA 93.674 5,422 CFDA 93.556 12,734 CFDA 93.563 180,284 CFDA 93.658 61,201 CFDA 93.778 277,093 CFDA 93.575 50,796 CFDA 93.596 13,743 CFDA 93.558 81,621							
CFDA 93.667 91,153 CFDA 93.674 5,422 CFDA 93.556 12,734 CFDA 93.563 180,284 CFDA 93.658 61,201 CFDA 93.778 277,093 CFDA 93.575 50,796 CFDA 93.596 13,743 CFDA 93.558 81,621							
CFDA 93.674       5,422         CFDA 93.556       12,734         CFDA 93.563       180,284         CFDA 93.658       61,201         CFDA 93.778       277,093         CFDA 93.575       50,796         CFDA 93.596       13,743         CFDA 93.558       81,621							
CFDA 93.556 12,734 CFDA 93.563 180,284 CFDA 93.658 61,201 CFDA 93.778 277,093 CFDA 93.575 50,796 CFDA 93.596 13,743 CFDA 93.558 81,621							
CFDA 93.563 180,284 CFDA 93.658 61,201 CFDA 93.778 277,093 CFDA 93.575 50,796 CFDA 93.596 13,743 CFDA 93.558 81,621							
CFDA 93.658 61,201 CFDA 93.778 277,093 CFDA 93.575 50,796 CFDA 93.596 13,743 CFDA 93.558 81,621							
CFDA 93.778 277,093 CFDA 93.575 50,796 CFDA 93.596 13,743 CFDA 93.558 81,621							
CFDA 93.575 50,796 CFDA 93.596 13,743 CFDA 93.558 81,621							
CFDA 93.596 13,743 CFDA 93.558 81,621							
CFDA 93.558 81,621							
	CIDIT 75.550	900,893					

Exhibit 4 (Continued)

Adminstering Agency		Audit	Crosscutting Findings		Grant
Entity CFDA Number	Total	Report Acceptable	Non- federal	Federal	Non- compliance
MC LEOD COUNTY		Yes	Yes		
CFDA 10.561	134,064				
CFDA 93.556	9,850				
CFDA 93.558	287,011				
CFDA 93.575	3,295				
CFDA 93.596	14,072				
CFDA 93.563	489,002				
CFDA 93.566	44				
CFDA 93.658	194,214				
CFDA 93.667	192,248				
CFDA 93.674	1,981				
CFDA 93.767	344				
CFDA 93.778	640,985				
CFDA 93.958	7,086				
	1,974,196				
MEEKER COUNTY		Yes	Yes		
CFDA 10.561	112,665	1 03	1 03		
CFDA 93.556	14,319				
CFDA 93.558	173,826				
CFDA 93.563	316,821				
CFDA 93.566	295				
CFDA 93.575	7,960				
CFDA 93.596	1,728				
CFDA 93.590 CFDA 93.667	124,260				
CFDA 93.607 CFDA 93.674	3,283				
CFDA 93.767	294				
CFDA 93.707 CFDA 93.778					
	421,042				
CFDA 93.889	5,242				
CFDA 93.958	3,061				
CFDA 93.658	53,852				
	1,238,648				
MEEKER-MCLEOD-SIBLEY CHS		Yes	Yes		
CFDA 93.778	77,563				
MILLE LACS BAND OF CHIPPEWA	INDIANS	Yes	Yes		
CFDA 93.569	21,974				
MILLE LACS COUNTY		Yes	Yes		
CFDA 10.561	156,576				
01211 10.001					
CFDA 93.556	64,332				

# Exhibit 4 (Continued)

Adminstering Agency		Audit	Crosscutting Findings		Grant
Entity		Report	Non-		Non-
CFDA Number	Total	Acceptable	federal	Federal	compliance
CFDA 93.563	385,775				
CFDA 93.566	464				
CFDA 93.575	10,734				
CFDA 93.596	2,749				
CFDA 93.658	153,567				
CFDA 93.667	207,625				
CFDA 93.674	11,431				
CFDA 93.767	416				
CFDA 93.778	518,933				
CFDA 93.958	5,060				
G1 B.1. 75.750	1,851,761				
MN ADOPTION RESOURCE NETWORK		Yes			
CFDA 93.556	345,766				
CFDA 93.652	233,362				
CFDA 93.645	98,166				
	677,294				
MN CHILD CARE RESOURCE & REFEI		Yes			
CFDA 93.575	2,217,059				
MN INSTITUTE OF PUBLIC HEALTH		Yes			
CFDA 93.276	42,808				
CFDA 93.959	1,184,347				
	1,227,155				
MN VALLEY ACTION COUNCIL		Yes			
CFDA 14.235	62,782				
CFDA 93.569	309,932				
	372,714				
MORRISON COUNTY CFDA 10.561	201,109	Yes	Yes		
CFDA 10.301 CFDA 93.556	59,900				
	266,199				
CFDA 93.558					
CFDA 93.563	585,417 522				
CFDA 93.566					
CFDA 93.575	149,676				
CFDA 93.596	86,434				
CFDA 93.658	197,205				
CFDA 93.674	5,500				
CFDA 93.767	823				
CFDA 93.778	568,868				
CFDA 93.958	11,348				
CFDA 93.959	150,453				

# Exhibit 4 (Continued)

Adminstering Agency	Audit		Crosscutting Findings		Grant
Entity CFDA Number	Total	Report Acceptable	Non- federal	Federal	Non- compliance
CFDA 93.667	217,243				
_	2,500,697				
MOWER COUNTY		Yes	Yes		
CFDA 10.561	273,461				
CFDA 93.556	25,214				
CFDA 93.558	509,027				
CFDA 93.563	824,005				
CFDA 93.566	549				
CFDA 93.575	36,476				
CFDA 93.596	10,597				
CFDA 93.658	129,844				
CFDA 93.667	259,089				
CFDA 93.674	7,167				
CFDA 93.767	558				
CFDA 93.778	1,117,425				
CFDA 93.958	3,669				
	3,197,081				
MPLS AMERICAN INDIAN CENTER, INC		Yes	Yes		
CFDA 93.959	145,264	1 68	1 68		
CFDA 93.939 CFDA 93.044	17,465				
CFDA 93.044	162,729				
_	102,729				
NICOLLET COUNTY		Yes	Yes		
CFDA 10.561	138,352				
CFDA 93.556	5,123				
CFDA 93.558	354,240				
CFDA 93.563	700,247				
CFDA 93.566	346				
CFDA 93.575	17,460				
CFDA 93.596	4,731				
CFDA 93.645	1,364				
CFDA 93.658	155,112				
CFDA 93.667	154,887				
CFDA 93.674	5,747				
CFDA 93.767	350				
CFDA 93.778	592,037				
CFDA 93.958	8,863				
CFDA 93.959	25,000				
	2,163,859				
NOBLES COUNTY		Yes	Yes		
CFDA 10.561	138,487				
CFDA 93.556	6,537				

Exhibit 4 (Continued)

Adminstering Agency			Audit	Crosscutting Findings		Grant
Entity	Number	Total	Report Acceptable	Non- federal	Federal	Non- compliance
CFDA	93.558	223,428				
CFDA	93.563	272,811				
CFDA	93.566	364				
CFDA	93.575	53,828				
CFDA	93.596	32,905				
	93.658	82,652				
CFDA	93.667	126,536				
CFDA	93.674	624				
CFDA	93.767	356				
CFDA	93.778	847,740				
CFDA	93.958	4,665 1,790,933				
NORMAN	COUNTY		Yes	Yes		
CFDA	10.561	50,971				
CFDA	93.556	15,252				
CFDA	93.558	64,380				
CFDA	93.563	51,653				
CFDA	93.566	142				
CFDA	93.575	52,405				
CFDA	93.596	28,378				
CFDA	93.658	37,400				
CFDA	93.667	85,969				
CFDA	93.674	3,000				
CFDA	93.767	144				
	93.778	187,470				
CFDA	93.958	2,587				
		579,751				
NORTHW	EST COMMUNITY ACTION	INC	Yes			
	10.580	21,306				
	14.231	8,991				
CFDA	93.569	74,957				
		105,254				
NW REGI	ONAL DEVELOPMENT COM	MMISSIO	Yes			
CFDA	93.044	745,251				
CFDA	93.045	969,719				
CFDA	93.052	246,451				
CFDA	93.779	19,076				
CFDA	93.043	21,264				
CFDA	93.048	7,032				
CFDA	93.053	383,098				
		2,391,891				

Exhibit 4 (Continued)

Adminstering Agency		Audit	Crosscutting Findings		Grant	
Entity CFDA Number	Total	Report Acceptable	Non- federal	Federal	Non- compliance	
OLMSTED COUNTY		Yes	Yes			
CFDA 10.561	679,431					
CFDA 10.580	61,470					
CFDA 93.556	88,862					
CFDA 93.558	1,479,554					
CFDA 93.563	1,928,481					
CFDA 93.566	9,288					
CFDA 93.568	277,763					
CFDA 93.569	112,506					
CFDA 93.575	2,786,262					
CFDA 93.596	704,797					
CFDA 93.590	32,667					
CFDA 93.645	169,023					
CFDA 93.658	1,009,826					
CFDA 93.667	715,678					
CFDA 93.674	17,410					
CFDA 93.767	1,709					
CFDA 93.778	2,512,027					
CFDA 93.958	26,166					
CFDA 93.959	132,884					
CFDA 93.982	371,363					
	13,117,167					
OTTER TAIL COUNTY		Yes	Yes			
CFDA 10.561	377,367					
CFDA 93.556	59,979					
CFDA 93.558	585,335					
CFDA 93.563	975,809					
CFDA 93.566	1,324					
CFDA 93.596	118,702					
CFDA 93.575	265,924					
CFDA 93.645	28,445					
CFDA 93.658	205,943					
CFDA 93.667	407,320					
CFDA 93.674	5,568					
CFDA 93.767	1,124					
CFDA 93.778	1,393,761					
CFDA 93.958	174,549					
	4,601,150					
OTTERTAIL-WADENA COMM ACT		Yes	Yes			
CFDA 93.575	82,164					
CFDA 10.580	13,163					

Exhibit 4 (Continued)

Adminstering Agency	Audit		Cross Find	Grant	
Entity CFDA Number	Total	Report Acceptable	Non- federal	Federal	Non- compliance
CFDA 93.569	144,153				
=	239,480				
PACT 4 FAMILIES COLLABORATIVE	<b>5</b> 0.004	Yes			
CFDA 93.958	70,984				
CFDA 93.958	418,134 489,118				
= PENNINGTON COUNTY	105,110	Yes	Yes		
CFDA 10.561	87,176	i es	res		
CFDA 10.501 CFDA 93.556	1,443				
CFDA 93.558	102,191				
CFDA 93.563	293,975				
CFDA 93.566	257				
CFDA 93.575	111,252				
CFDA 93.596	38,707				
CFDA 93.645	2,170				
CFDA 93.658	54,344				
CFDA 93.667	137,837				
CFDA 93.674	3,594				
CFDA 93.767	234				
CFDA 93.778	502,818				
CFDA 93.958	1,432				
= PERCHECTH FO DIC	1,337,430	<b>3</b> 7			
PERSPECTIVES INC	00.001	Yes			
CFDA 93.590 =	98,901				
PINE COUNTY		Yes	Yes		
CFDA 10.561	143,312	105	105		
CFDA 93.558	524,028				
CFDA 93.563	532,914				
CFDA 93.566	367				
CFDA 93.575	19,783				
CFDA 93.596	4,335				
CFDA 93.645	12,034				
CFDA 93.658	138,332				
CFDA 93.667	192,223				
CFDA 93.674	3,130				
CFDA 93.767	515				
CFDA 93.778	772,846				
CFDA 93.958	11,125 2,354,944				

# Exhibit 4 (Continued)

Adminstering Agency		Audit		cutting dings	Grant
Entity CFDA Number	Total	Report Acceptable	Non- federal	Federal	Non- compliance
PIPESTONE COUNTY		Yes	Yes		
CFDA 10.561	72,632				
CFDA 93.558	82,892				
CFDA 93.563	156,868				
CFDA 93.566	197				
CFDA 93.575	7,003				
CFDA 93.596	1,564				
CFDA 93.645	6,848				
CFDA 93.658	17,812				
CFDA 93.667	79,180				
CFDA 93.674	8,626				
CFDA 93.767	198				
CFDA 93.778	211,294				
CFDA 93.958	746				
	645,860				
POLK COUNTY		Yes	Yes		
CFDA 10.551	761				
CFDA 10.561	262,492				
CFDA 93.150	44,698				
CFDA 93.556	26,466				
CFDA 93.558	553,444				
CFDA 93.563	614,489				
CFDA 93.566	37,194				
CFDA 93.575	194,993				
CFDA 93.590	13,546				
CFDA 93.596	96,593				
CFDA 93.645	57,586				
CFDA 93.658	228,614				
CFDA 93.667	335,279				
CFDA 93.674	14,330				
CFDA 93.767	941				
CFDA 93.778	2,039,338				
CFDA 93.958	20,889				
CFDA 93.959	120,803				
	4,662,456				
POPE COUNTY		Yes	Yes		
CFDA 10.561	77,624				
CFDA 93.556	1,417				
CFDA 93.558	64,948				
CFDA 93.563	141,601				
CFDA 93.566	195				
CFDA 93.575	40,947				

# Exhibit 4 (Continued)

Adminstering Agency		Audit	Crosscutting Findings		Grant
Entity CFDA Number	Total	Report Acceptable	Non- federal	Federal	Non- compliance
CFDA 93.596	22,955				
CFDA 93.645	2,577				
CFDA 93.658	34,008				
CFDA 93.667	80,821				
CFDA 93.674	1,000				
CFDA 93.767	208				
CFDA 93.778	376,026				
CFDA 93.958	5,008				
	849,335				
PRAIRIE FIVE COMM ACT CNL		Yes			
CFDA 14.231	3,004				
CFDA 93.569	101,123				
	104,127				
RAMSEY COUNTY		Yes	Yes		
CFDA 93.150	152,963				
CFDA 93.556	899,838				
CFDA 93.558	21,246,237				
CFDA 93.563	10,316,205				
CFDA 93.566	15,360				
CFDA 93.575	15,180,214				
CFDA 93.584	29,964				
CFDA 93.590	29,004				
CFDA 93.599	42,549				
CFDA 93.645	273,171				
CFDA 93.658	5,244,623				
CFDA 93.667	4,151,934				
CFDA 93.669	1,296				
CFDA 93.670	76,066				
CFDA 93.674	85,397				
CFDA 93.767	4,159				
CFDA 93.768	32,715				
CFDA 93.778	6,750,576				
CFDA 93.958	162,306				
CFDA 93.959	666,637				
	65,361,214				
REDWOOD COUNTY		Yes	Yes		
CFDA 10.561	84,253				
CFDA 93.558	126,826				
CFDA 93.563	463,139				
CFDA 93.566	205				
CFDA 93.575	6,864				
CFDA 93.596	1,379				

Exhibit 4 (Continued)

Adminstering Agency		Audit	Crosscutting Findings		Grant	
Entity CFDA Number	Total	Report Acceptable	Non- federal	Federal	Non- compliance	
CFDA 93.645	12,762					
CFDA 93.658	17,101					
CFDA 93.667	145,736					
CFDA 93.674	12,842					
CFDA 93.767	222					
CFDA 93.778	296,878					
CFDA 93.958	4,353					
=	1,172,560					
RENVILLE COUNTY		Yes	Yes			
CFDA 10.561	131,443					
CFDA 93.558	192,904					
CFDA 93.563	228,436					
CFDA 93.566	325					
CFDA 93.575	5,496					
CFDA 93.645	3,000					
CFDA 93.658	37,662					
CFDA 93.667	110,805					
CFDA 93.674	6,200					
CFDA 93.767	400					
CFDA 93.778	440,664					
CFDA 93.958	6,722					
=	1,164,057					
RESOURCE INC		Yes		Yes		
CFDA 93.959	1,247,218					
RESOURCES FOR CHILD CARING INC		Yes				
CFDA 93.575	3,212,204					
DICE COLINTY		Vac	Vac			
RICE COUNTY CFDA 93.558	583,110	Yes	Yes			
CFDA 93.563	696,220					
CFDA 93.566	5,952					
CFDA 93.500 CFDA 93.575	31,617					
CFDA 93.575 CFDA 93.645	34,863					
CFDA 93.658	231,474					
CFDA 93.667	320,557					
CFDA 93.674	12,316					
CFDA 93.767 CFDA 93.767	6,641					
CFDA 93.778	590,289					

# Exhibit 4 (Continued)

Adminstering Agency		Audit	Crosscutting Findings		Grant
Entity CFDA Number	Total	Report Acceptable	Non- federal	Federal	Non- compliance
			-		
ROCK COUNTY		Yes	Yes		
CFDA 10.561	80,869				
CFDA 93.558	68,458				
CFDA 93.563	137,942				
CFDA 93.566	204				
CFDA 93.575	5,207				
CFDA 93.645	6,848				
CFDA 93.658	44,057				
CFDA 93.667	72,555				
CFDA 93.674	1,873				
CFDA 93.767	228				
CFDA 93.778	192,497				
CFDA 93.958	1,076				
CI BIT 75.500	611,814				
DOGE ALL GOLD WITH		• •	<b>T</b> 7		
ROSEAU COUNTY	02.017	Yes	Yes		
CFDA 10.561	92,917				
CFDA 93.556	10,708				
CFDA 93.558	61,718				
CFDA 93.563	286,640				
CFDA 93.566	227				
CFDA 93.575	65,906				
CFDA 93.596	31,667				
CFDA 93.658	55,643				
CFDA 93.667	84,161				
CFDA 93.674	2,101				
CFDA 93.767	235				
CFDA 93.778	483,483				
CFDA 93.958	5,290				
CFDA 93.959	251,687				
	1,432,383				
SCOTT CARVER DAKOTA CAP AGEN	NCY INC	Yes			
CFDA 10.561	13,921				
CFDA 14.231	3,396				
CFDA 93.569	322,372				
CFDA 93.575	75,875				
	415,564				
SCOTT COUNTY		Yes	Yes		
CFDA 10.561	321,489				
CFDA 93.556	161,870				
CFDA 93.558	536,926				
CFDA 93.563	1,564,983				
CFDA 93.303					

# Exhibit 4 (Continued)

Adminstering Agency		Audit	Crosscutting Findings		Grant	
Entity CFDA Number		Report Acceptable	Non- federal	Federal	Non- compliance	
CFDA 93.575	100,876					
CFDA 93.645	34,241					
CFDA 93.658	337,167					
CFDA 93.667	404,160					
CFDA 93.674	4,735					
CFDA 93.767	1,572					
CFDA 93.778	1,327,291					
CFDA 93.958	13,653 4,809,680					
SE MN AREA AGY ON AGING		Yes				
CFDA 93.044	742,240					
CFDA 93.045	713,886					
CFDA 93.043	49,640					
CFDA 93.052	202,500					
CFDA 93.048	11,081					
CFDA 93.779	26,681					
CFDA 93.053	221,162					
	1,967,190					
SECOND HARVEST HEARTLAND		Yes	Yes			
CFDA 10.568	382,628					
CFDA 10.569	2,308,038					
	2,690,666					
SEMCAC INC		Yes				
CFDA 10.580	102,893					
CFDA 14.231	27,612					
CFDA 93.569	259,826					
	390,331					
SHERBURNE COUNTY		Yes	Yes			
CFDA 10.561	259,156					
CFDA 93.556	33,015					
CFDA 93.558	396,731					
CFDA 93.563	1,144,702					
CFDA 93.566	536					
CFDA 93.575	565,475					
CFDA 93.596	171,419					
CFDA 93.590	770					
CFDA 93.645	9,626					
CFDA 93.658	275,461					
CFDA 93.667	231,011					
CFDA 93.674 CFDA 93.767	9,800					
CFDA 95./0/	686					

# Exhibit 4 (Continued)

Adminstering Agency		Audit	Crosscutting Findings		Grant	
Entity CFDA Number	Total	Report Acceptable	Non- federal	Federal	Non- compliance	
CFDA 93.778	908,950					
CFDA 93.958	56,453					
	4,063,791					
SIBLEY COUNTY		Yes	Yes			
CFDA 10.561	82,941					
CFDA 66.032	737					
CFDA 93.558	130,339					
CFDA 93.566	210					
CFDA 93.575	6,107					
CFDA 93.596	1,185					
CFDA 93.563	252,002					
CFDA 93.767	228					
CFDA 93.645	6,226					
CFDA 93.658	79,469					
CFDA 93.674	804					
CFDA 93.778	303,735					
CFDA 93.958	2,447					
CFDA 93.667	100,222					
CIBIL 75.007	966,652					
SSD 1 MINNEAPOLIS		Yes	Yes			
CFDA 93.590	104,767	1 05	105			
CFDA 93.778	583,292					
CFDA 93.959	61,161					
	749,220					
ST LOUIS COUNTY		Yes	Yes			
CFDA 10.561	1,795,204	1 05	1 03			
CFDA 93.150	64,160					
CFDA 93.556	215,756					
CFDA 93.558	4,842,276					
CFDA 93.563	3,349,355					
CFDA 93.575	257,563					
CFDA 93.596	12,067					
CFDA 93.645	60,491					
CFDA 93.658	635,719					
CFDA 93.667	1,801,389					
CFDA 93.674	32,400					
CFDA 93.778	4,160,455					
CFDA 93.958	81,572					
5	17,308,407					
STEARNS COUNTY		Yes	Yes			
CFDA 10.561	1,008,395	2 05	2 00			
	, ,					

# Office of the State Auditor **Statewide Single Audit**

### Exhibit 4 (Continued)

# Summary of Expenditures of Federal Awards by Adminstering Agency For the Year Ended June 30, 2009

**State of Minnesota** 

Adminstering Agency		Audit	Crosscutting Findings		Grant
Entity CFDA Number	Total	Report Acceptable	Non- federal	Federal	Non- compliance
CFDA 93.150	34,687				
CFDA 93.150 CFDA 93.556	24,616				
CFDA 93.558	1,129,648				
CFDA 93.563	1,822,396				
CFDA 93.566	7,766				
CFDA 93.575	7,700				
CFDA 93.596	456,602				
CFDA 93.590 CFDA 93.645	28,949				
CFDA 93.643 CFDA 93.658	222,535				
CFDA 93.667	619,316				
CFDA 93.607 CFDA 93.674	5,707				
CFDA 93.074 CFDA 93.778	1,808,843				
CFDA 93.778 CFDA 93.958	9,918				
CFDA 93.938	7,958,663				
STEELE COUNTY		Yes	Yes		
CFDA 10.561	184,035				
CFDA 93.556	141,637				
CFDA 93.558	383,814				
CFDA 93.563	533,279				
CFDA 93.566	454				
CFDA 93.575	30,195				
CFDA 93.596	14,389				
CFDA 93.645	24,902				
CFDA 93.658	104,908				
CFDA 93.667	195,577				
CFDA 93.674	4,238				
CFDA 93.767	564				
CFDA 93.778	1,061,914				
CFDA 93.958	5,689				
	2,685,595				
STEVENS COUNTY		Yes	Yes		
CFDA 10.561	53,076				
CFDA 93.558	21,628				
CFDA 93.563	90,784				
CFDA 93.566	348				
CFDA 93.596	25,454				
CFDA 93.575	53,957				
CFDA 93.645	3,113				
CFDA 93.658	30,196				
CFDA 93.667	80,952				
CFDA 93.674	758				
CFDA 93.767	138				

# Exhibit 4 (Continued)

Adminstering Agency		Audit		cutting lings	Grant
Entity		Report	Non-		Non-
CFDA Number	Total	Acceptable	federal	Federal	compliance
CFDA 93.778	172,289				
CFDA 93.958	3,012				
CIDA 93.936	535,705				
SW MN OPPORTUNITY COUNCI	L	Yes			
CFDA 14.231	9,137				
CFDA 93.569	29,997				
CFDA 93.658	134,749				
CFDA 93.575	95,733				
CFDA 93.778	65,903				
	335,519				
SWIFT COUNTY		Yes	Yes		
CFDA 10.561	84,261				
CFDA 93.558	73,686				
CFDA 93.563	204,209				
CFDA 93.566	209				
CFDA 93.575	31,347				
CFDA 93.596	19,340				
CFDA 93.645	4,980				
CFDA 93.658	30,202				
CFDA 93.667	82,980				
CFDA 93.674	5,254				
CFDA 93.767	230				
CFDA 93.778	569,170				
CFDA 93.958	1,870				
	1,107,738				
THREE RIVERS COMMUNITY A		Yes			
CFDA 10.580	3,508				
CFDA 93.569	148,970				
CFDA 93.778	10,101				
	162,579				
TODD COUNTY		Yes	Yes		
CFDA 10.561	161,098				
TRAVERSE COUNTY		Yes	Yes		
CFDA 10.561	44,187				
CFDA 93.558	47,088				
CFDA 93.563	57,588				
CFDA 93.566	134				
CFDA 93.575	10,343				
CFDA 93.596	8,727				
CFDA 93.645	6,226				

Exhibit 4 (Continued)

Adminstering Agency		Audit Report Acceptable	Crosscutting Findings		Grant	
Entity CFDA Number	Total A		Non- federal	Federal	Non- compliance	
CFDA 93.658	46,245					
CFDA 93.667	52,689					
CFDA 93.767	120					
CFDA 93.778	127,613					
CFDA 93.958	1,078					
_	402,038					
TRI-COUNTY ACTION PROGRAM, INC		Yes				
CFDA 93.569	321,046	1 03				
=						
TRI-COUNTY COMMUNITY ACTION, IN		Yes				
CFDA 93.568	237,740					
CFDA 93.569	279,900					
CFDA 10.558	109,260					
_	626,900					
TRI-VALLEY OPPORTUNITY COUNCIL	INC	Yes				
CFDA 10.580	67,530					
CFDA 93.569	61,981					
CFDA 93.575	593,581					
_	723,092					
WABASHA COUNTY		Yes	Yes			
CFDA 10.561	78,323					
CFDA 93.556	1,844					
CFDA 93.558	111,258					
CFDA 93.563	258,347					
CFDA 93.566	217					
CFDA 93.575	84,569					
CFDA 93.596	31,187					
CFDA 93.645	8,716					
CFDA 93.658	68,674					
CFDA 93.667	124,995					
CFDA 93.674	14,069					
CFDA 93.778	237,387					
CFDA 93.767	241					
CFDA 93.958	5,942					
_	1,025,769					
WADENA COUNTY		Yes	Yes			
CFDA 10.561	118,774					
CFDA 93.558	258,551					
CFDA 93.563	287,849					
CFDA 93.566	306					
CFDA 93.575	74,384					

# (Continued)

Exhibit 4

### **State of Minnesota** Office of the State Auditor **Statewide Single Audit**

Adminstering Agency		Audit		cutting dings	Grant	
Entity CFDA Number	Total	Report Acceptable	Non- federal	Federal	Non- compliance	
CED 4 02 50 (	21.540					
CFDA 93.596	31,548					
CFDA 93.645	9,650					
CFDA 93.658	141,628					
CFDA 93.667	122,540					
CFDA 93.674	2,793					
CFDA 93.767	348					
CFDA 93.778	405,766					
CFDA 93.958	3,868					
CFDA 93.959	259,416					
	1,717,421					
WASECA COUNTY		Yes	Yes	Yes		
CFDA 10.561	109,685					
CFDA 93.556	12,868					
CFDA 93.558	303,426					
CFDA 93.645	13,385					
CFDA 93.658	126,322					
CFDA 93.667	162,182					
CFDA 93.674	9,147					
CFDA 93.575	7,552					
CFDA 93.596	6,019					
CFDA 93.563	392,866					
CFDA 93.778	290,594					
CFDA 93.958	13,647					
	1,447,693					
WASHINGTON COUNTY		Yes	Yes			
CFDA 10.561	717,999					
CFDA 93.150	11,563					
CFDA 93.558	1,918,551					
CFDA 93.563	1,073,372					
CFDA 93.575	158,653					
CFDA 93.596	39,485					
CFDA 93.645	77,197					
CFDA 93.658	619,998					
CFDA 93.667	810,571					
CFDA 93.669	2,433					
CFDA 93.674	21,522					
CFDA 93.767	202					
CFDA 93.776	176					
CFDA 93.778	5,116,130					
CFDA 93.958	74,038					
	10,641,890					

Exhibit 4 (Continued)

Adminstering Agency		Audit		cutting dings		
Entity CFDA Number		Report	Non-		Non-	
	Total	Acceptable	federal	Federal	compliance	
WATONWAN COUNTY		Yes	Yes			
CFDA 10.561	103,715					
CFDA 93.556	25					
CFDA 93.558	133,937					
CFDA 93.563	210,269					
CFDA 93.566	315					
CFDA 93.575	4,045					
CFDA 93.658	106,966					
CFDA 93.667	91,033					
CFDA 93.607 CFDA 93.674	25,507					
CFDA 93.074 CFDA 93.767	25,307					
CFDA 93.767 CFDA 93.778						
	335,389					
CFDA 93.958	2,329					
=	1,013,697					
WEST CENTRAL MN COMMUNITIES A	CTION	Yes				
CFDA 93.569	96,768					
CFDA 10.580	29,888					
CFDA 94.002	66,786					
<del>-</del>	193,442					
WESTERN COMMUNITY ACTION INC		Yes				
CFDA 10.580	1,603					
CFDA 14.231	22,452					
CFDA 93.569	237,365					
_	261,420					
WHITE EARTH RESERVATION		Yes				
CFDA 10.570	20,762					
CFDA 93.556	49,849					
CFDA 93.569	33,209					
CFDA 93.658	17,277					
CFDA 93.674	11,618					
CFDA 93.778	259,609					
CFDA 93.958	151,419					
<del>-</del>	543,743					
WILKIN COUNTY		Yes	Yes			
CFDA 10.561	32,884					
CFDA 93.558	89,798					
CFDA 93.563	173,860					
CFDA 93.566	94					
CFDA 93.575	44,772					
CFDA 93.596	15,146					
CFDA 93.645	4,358					

Exhibit 4 (Continued)

Adminstering Agency			Audit	Crosscutting Findings		Grant	
Entity CFDA Number	Total	Report Acceptable	Non- federal	Federal	Non- compliance		
CFDA	93.658	32,875					
CFDA		59,775					
CFDA		4,238					
CFDA		83					
CFDA		137,434					
CFDA		2,141					
		597,458					
WINONA	COUNTY		Yes	Yes			
CFDA	10.561	279,074					
CFDA	10.580	10,000					
CFDA	93.556	111,278					
CFDA	93.558	354,299					
CFDA	93.563	648,289					
CFDA	93.566	5,979					
CFDA	93.575	29,983					
CFDA	93.596	76,523					
CFDA	93.645	21,472					
CFDA		184,297					
CFDA		268,988					
CFDA		1,295					
CFDA		1,785					
CFDA		1,509					
CFDA		873,589					
CFDA	93.958	<u>14,257</u> 2,882,617					
WDICHT			Yes	Yes			
CFDA	COUNTY COMMUNITY A	91,526	i es	res			
CIDA	93.309	=======================================					
YELLOW	MEDICINE COUNTY		Yes	Yes			
CFDA		82,278					
CFDA	93.558	59,035					
CFDA	93.563	192,020					
CFDA	93.566	203					
CFDA		41,194					
CFDA	93.596	16,893					
CFDA	93.645	7,159					
CFDA	93.658	26,140					
CFDA		90,474					
CFDA		425					
CFDA		226					
CEDA	93.778	285,204					

Exhibit 4 (Continued)

Adminstering Agency		Audit	Crosscutting Findings		Grant	
Entity CFDA Number	Total	Report Acceptable	Non- federal	Federal	Non- compliance	
CFDA 93.958	10,427 811,678					
MN - DEPARTMENT OF LABOR AND IN	NDUSTRY					
CLAY COUNTY		Yes	Yes			
CFDA 17.503	4,095					
PENNINGTON COUNTY		Yes	Yes			
CFDA 17.503	1,865					
MN - DEPARTMENT OF NATURAL RES	OURCES					
AITKIN COUNTY		Yes	Yes			
CFDA 97.012	28,959					
ANOKA COUNTY		Yes	Yes			
CFDA 20.219	15,000					
CFDA 97.012	41,781 56,781					
BECKER COUNTY		Yes	Yes			
CFDA 97.012	23,979	2.02				
BELTRAMI COUNTY		Yes	Yes			
CFDA 97.012	23,376	2 00				
BENTON COUNTY		Yes	Yes			
CFDA 20.205	784,500					
CFDA 97.012	6,984					
	791,484					
BROWN COUNTY		Yes	Yes			
CFDA 97.012	2,395					
CARLTON COUNTY		Yes	Yes			
CFDA 11.419	89,100					
CFDA 20.219	82,286					
CFDA 97.012	6,443 177,829					
CARVER COUNTY		Yes	Yes			
CFDA 97.012	40,998					

# Exhibit 4 (Continued)

Adminstering Agency		Audit		cutting dings	Grant
Entity CFDA Number	Total	Report Acceptable	Non- federal	Federal	Non- compliance
CASS COUNTY		Yes	Yes		
CFDA 97.012	36,454				
CITY OF DALTON		Yes	Yes		
CFDA 10.664	1,014				
CITY OF DULUTH		Yes	Yes		
CFDA 11.419	69,500				
CITY OF HAWLEY		Yes	Yes		
CFDA 10.664	9,884				
CITY OF NEW ULM		Yes			
CFDA 10.664	500				
CITY OF ST PAUL		Yes	Yes		
CFDA 20.219	37,168				
CITY OF TWIN VALLEY		Yes	Yes		
CFDA 10.664	2,500				
CLEARWATER COUNTY		Yes	Yes		
CFDA 97.012	3,705				
COOK COUNTY	4= 004	Yes	Yes		
CFDA 10.664 CFDA 11.419	17,996 32,056				
CFDA 20.219	56,083				
CFDA 97.012	33,709 139,844				
COTTONWOOD COUNTY		Yes	Yes		
CFDA 97.012	1,336				
DOUGLAS COUNTY		Yes	Yes		
CFDA 20.219 CFDA 97.012	20,625 10,378				
	31,003				

Exhibit 4 (Continued)

Adminstering Agency	tering Agency Audi				Grant
Entity CFDA Number	Total	Report Acceptable	Non- federal	Federal	Non- compliance
EN LA CONTENTA		T.7	<b>T</b> 7		
FILLMORE COUNTY	2.202	Yes	Yes		
CFDA 97.012	2,202				
CFDA 97.036	11,430				
CFDA 97.042	2,972				
CFDA 97.067	17,399 34,003				
	34,003				
FREEBORN COUNTY		Yes	Yes		
CFDA 97.012	6,042				
GOODHUE COUNTY		Yes	Yes		
CFDA 20.219	10,450				
GRANT COUNTY		Yes	Yes		
CFDA 97.012	6,729				
HENNEPIN COUNTY		Yes	Yes	Yes	
CFDA 97.012	65,134				
HOUSTON COUNTY		Yes	Yes		
CFDA 97.012	5,000				
HUBBARD COUNTY		Yes	Yes		
CFDA 97.012	5,734	1 00	1 00		
ISD 0704 PROCTOR		Yes	Yes		
CFDA 11.419	11,360				
ITASCA COUNTY		Yes	Yes		
CFDA 10.664	99,660				
CFDA 20.219	76,878				
CFDA 97.012	78,556 255,094				
KANABEC COUNTY	<u> </u>	Yes	Yes		
CFDA 97.012	6,621				
KANDIYOHI COUNTY		Yes	Yes		
CFDA 15.611	138				

# Exhibit 4 (Continued)

Adminstering Agency	Audit			cutting lings	Grant
Entity CFDA Number	Total	Report Acceptable	Non- federal	Federal	Non- compliance
CFDA 97.012	31,779 31,917				
LAKE COUNTY	= 31,517	Yes	Yes		
CFDA 20.219	87,930	105	103		
LAKE OF THE WOODS COUNTY		Yes	Yes		
CFDA 97.012	7,364	2 00			
MEEKER COUNTY		Yes	Yes		
CFDA 97.012	3,480	2 00			
MILLE LACS COUNTY		Yes	Yes		
CFDA 97.012	13,800				
MORRISON COUNTY		Yes	Yes		
CFDA 97.012	4,223				
NOBLES COUNTY		Yes	Yes		
CFDA 97.012 CFDA 97.067	1,900 15,853 17,753				
NORMAN COUNTY		Yes	Yes		
CFDA 20.219	<del>377</del>	2 00			
OLMSTED COUNTY		Yes	Yes		
CFDA 97.012 CFDA 97.045	31,066 28,091 59,157				
OTTER TAIL COUNTY		Yes	Yes		
CFDA 20.219 CFDA 97.012	9,625 29,819 39,444				
PINE COUNTY		Yes	Yes		
CFDA 10.664 CFDA 97.012	62,278 24,024 86,302				
POLK COUNTY		Yes	Yes		
CFDA 20.219	655				

Exhibit 4 (Continued)

Adminstering Agency Entity CFDA Number		Audit		cutting dings	Grant
	Total	Report Acceptable	Non- federal	Federal	Non- compliance
CFDA 97.012	7,243 7,898				
POPE COUNTY		Yes	Yes		
CFDA 97.012	10,002				
RAMSEY COUNTY		Yes	Yes		
CFDA 97.012	45,000				
RICE COUNTY		Yes	Yes		
CFDA 97.012	32,790				
ROSEAU COUNTY		Yes	Yes		
CFDA 97.012	1,231				
SCOTT COUNTY		Yes	Yes		
CFDA 97.012	8,529				
SHERBURNE COUNTY		Yes	Yes		
CFDA 10.664	1,260				
CFDA 97.012	6,658 7,918				
ST LOUIS COUNTY		Yes	Yes		
CFDA 10.664 CFDA 11.419 CFDA 20.219 CFDA 97.012	11,526 50,000 100,000 15,000 176,526				
STEARNS COUNTY		Yes	Yes		
CFDA 20.219	40,392				
CFDA 97.012	9,988 50,380				
SWIFT COUNTY		Yes	Yes		
CFDA 97.012	14,856				
TODD COUNTY		Yes	Yes		
CFDA 97.012	2,376				

Exhibit 4 (Continued)

Adminstering Agency		Audit		Crosscutting Findings	
Entity CFDA Number	Report Acceptabl		Non- federal	Federal	Non- compliance
TRAVERSE COUNTY		Yes	Yes		
CFDA 97.012	10,637	1 03	1 03		
01511 97.012					
WABASHA COUNTY		Yes	Yes		
CFDA 97.036	8,434				
WESTERN LAKE SUPERIOR SANITAR	Y DIST	Yes			
CFDA 11.419	17,546	1 03			
erzir iii.i.	=======================================				
MN - DEPARTMENT OF PUBLIC SAFETY					
AITKIN COUNTY		Yes	Yes		
CFDA 97.067	2,913				
AMHERST H. WILDER FOUNDATION		Yes	Yes		
CFDA 16.575	4,328				
CFDA 16.588	4,329				
CFDA 93.674	4,327				
	12,984				
ANOKA COUNTY		Yes	Yes		
CFDA 16.523	26,121				
CFDA 16.575	33,692				
CFDA 16.727	1,260				
CFDA 20.608	39,243				
CFDA 97.039	3,189				
CFDA 97.042	134,298				
	237,803				
BECKER COUNTY		Yes	Yes		
CFDA 20.600	13,393				
CFDA 20.608	3,000				
CFDA 20.703	18,514				
CFDA 97.042	14,750				
	49,657				
BELTRAMI COUNTY		Yes	Yes		
CFDA 16.609	84,289				
CFDA 20.608	3,097				
CFDA 97.067	3,782				
	91,168				
BENTON COUNTY		Yes	Yes		
CFDA 16.727	900				

# Exhibit 4 (Continued)

Adminstering Agency Entity CFDA Number		Audit	Crosscutting Findings		Grant	
	Total	Report Acceptable	Non- federal	Federal	Non- compliance	
CFDA 97.042	24,181					
CFDA 97.067	$\frac{4,258}{29,339}$					
BIG STONE COUNTY		Yes	Yes			
CFDA 97.012	4,385					
CFDA 97.067	27,637 32,022					
BLUE EARTH COUNTY		Yes	Yes			
CFDA 16.575	10,590					
CFDA 20.600	30,456					
CFDA 20.601	20,645					
CFDA 20.608	9,954					
CFDA 97.067	5,157					
	76,802					
BROWN COUNTY		Yes	Yes			
CFDA 16.540	60,000					
CFDA 97.042	11,235 71,235					
CARLTON COUNTY		Yes	Yes			
CFDA 16.607	1,080					
CFDA 20.600	4,767					
CFDA 20.608	4,639					
CFDA 97.042	9,177					
CFDA 97.067	1,598					
	21,261					
CARVER COUNTY		Yes	Yes			
CFDA 16.523	12,584					
CFDA 20.600	6,406					
CFDA 20.703	4,053					
CFDA 97.042	47,381					
CFDA 97.045	8,675					
	79,099					
CASS COUNTY		Yes	Yes			
CFDA 16.523	2,668					
CFDA 20.600	14,666					
CFDA 20.608	24,461					
CFDA 97.042	9,004					
	50,799					
CHIPPEWA COUNTY		Yes	Yes			
CFDA 97.024	1,833					

# Exhibit 4 (Continued)

Adminstering Agency Entity CFDA Number		Audit		cutting dings	Grant
	Total	Report Acceptable	Non- federal	Federal	Non- compliance
CED A 07.077	0.012				
CFDA 97.067	8,912 10,745				
CHISAGO COUNTY		Yes	Yes		
CFDA 16.738	47,451				
CFDA 97.067	29,095				
	76,546				
CITY OF AUSTIN		Yes			
CFDA 97.017	87,229				
CFDA 97.036	227,489				
CFDA 20.600	6,093				
CFDA 20.608	6,190				
	327,001				
CITY OF BEMIDJI		Yes	Yes		
CFDA 20.600	11,735				
CFDA 20.601	2,922				
	14,657				
CITY OF BLOOMINGTON		Yes	Yes		
CFDA 97.067	110,124				
CFDA 20.608	47,964				
	158,088				
CITY OF BLUE EARTH		Yes			
CFDA 20.600	2,181				
CITY OF BRAINERD		Yes	Yes		
CFDA 20.600	7,946				
CITY OF BUFFALO		Yes	Yes		
CFDA 20.608	2,098				
CITY OF BURNSVILLE		Yes			
CFDA 20.600	7,714				
CFDA 20.608	2,958				
CFDA 97.067	13,518				
CFDA 97.036	3,959				
CFDA 16.579	69,836				
	97,985				
CITY OF DULUTH		Yes	Yes		
CFDA 16.579	70,870				
CFDA 20.601	25,876				

# Exhibit 4 (Continued)

Adminstering Agency Entity CFDA Number		Audit	Crosscutting Findings		Grant
	Total	Report Acceptable	Non- federal	Federal	Non- compliance
CFDA 20.608	6,951				
CFDA 97.006	28,968				
CFDA 97.067	172,142				
	304,807				
CITY OF EAST GRAND FORKS		Yes	Yes		
CFDA 20.600	8,780				
CFDA 20.608	8,215				
	16,995				
CITY OF EDEN PRAIRIE		Yes	Yes		
CFDA 20.600	12,548				
CFDA 20.608	4,401				
CFDA 97.067	46,978				
	63,927				
CITY OF ELK RIVER		Yes			
CFDA 20.608	30,825				
CFDA 20.703	2,160				
	32,985				
CITY OF FARIBAULT		Yes			
CFDA 20.608	2,658				
CFDA 20.600	34,998				
	37,656				
CITY OF HAWLEY		Yes	Yes		
CFDA 97.036	10,000				
CITY OF HUTCHINSON		Yes	Yes		
CFDA 16.607	4,383				
CITY OF MANKATO		Yes			
CFDA 97.067	63,705				
CFDA 20.608	5,097				
CFDA 16.004	344				
CFDA 16.007	3,359				
CFDA 16.727	2,500				
CFDA 20.600	3,000				
CFDA 20.601	5,374				
	83,379				
CITY OF MINNEAPOLIS		Yes	Yes		
CFDA 16.523	71,542				
CFDA 16.560	309,438				

Exhibit 4 (Continued)

Adminstering Agency Entity CFDA Number		Audit	Crosscutting Findings		Grant
		Report Acceptable	Non- federal	Federal	Non- compliance
CFDA 16.579	163,133				
CFDA 16.727	3,918				
CFDA 20.600	15,670				
CFDA 20.608	25,785				
CFDA 97.036	181,447				
CFDA 97.067	2,424,777				
CFDA 97.078	100,013 3,295,723				
CITY OF MOORHEAD		Yes	Yes		
CFDA 16.595	15,650				
CFDA 16.607	1,402				
CFDA 16.738	1,996				
CFDA 20.600	46,978				
CFDA 97.067	16,634				
	82,660				
CITY OF NEW ULM		Yes			
CFDA 16.727	780				
CFDA 20.600	14,863				
CFDA 20.608	21,119				
	36,762				
CITY OF ORTONVILLE		Yes	Yes		
CFDA 20.600	3,000				
CITY OF OWATONNA		Yes	Yes	Yes	
CFDA 97.036	72,262				
CITY OF PLYMOUTH		Yes	Yes		
CFDA 20.600	13,838				
CFDA 20.608	5,443				
CFDA 97.067	73,338				
	92,619				
CITY OF RICHFIELD		Yes	Yes		
CFDA 97.036	2,642				
CFDA 20.608	5,066				
	7,708				
CITY OF ROCHESTER		Yes			
CFDA 20.601	30,438				
CFDA 20.608	4,708				

# Exhibit 4 (Continued)

Adminstering Agency Entity CFDA Number		Audit	Crosscutting Findings		Grant
	Total	Report Acceptable	Non- federal	Federal	Non- compliance
CFDA 97.067	101,617				
	136,763				
CITY OF ST CLOUD		Yes	Yes		
CFDA 20.600	32,987				
CFDA 20.608	25,413				
CFDA 97.067	37,041				
CFDA 97.083	174,084				
	269,525				
CITY OF ST FRANCIS		Yes			
CFDA 20.608	6,748				
CITY OF ST PAUL		Yes	Yes		
CFDA 16.523	23,462				
CFDA 16.548	60,000				
CFDA 16.579	137,503				
CFDA 16.727	2,500				
CFDA 20.608	12,835				
CFDA 20.601	48,409				
CFDA 97.067	1,534,621				
CFDA 97.078	103,289				
	1,922,619				
CITY OF THIEF RIVER FALLS		Yes			
CFDA 20.600	1,320				
CITY OF TWIN VALLEY		Yes	Yes		
CFDA 97.036	96,213	1 65	1 45		
CFDA 97.039	42,741				
	138,954				
CITY OF WINONA		Yes			
CFDA 16.727	2,500				
CLAY COUNTY		Yes	Yes		
CFDA 16.523	12,676	103	1 05		
CFDA 16.579	11,000				
CFDA 16.738	1,303				
CFDA 97.039	2,295				
CFDA 97.042	23,831				
CFDA 97.067	208,291				
	259,396				

# Exhibit 4 (Continued)

Adminstering Agency		Audit	Crosscutting Findings		Grant
Entity CFDA Number	Total	Report Acceptable	Non- federal	Federal	Non- compliance
CLEARWATER COUNTY		Yes	Yes		
CFDA 20.600	2,947				
CFDA 20.608	2,662				
CFDA 20.703	1,842				
CFDA 97.067	26,095				
	33,546				
COOK COUNTY		Yes	Yes		
CFDA 97.036	291,802				
CFDA 97.067	15,147				
	306,949				
COTTONWOOD COUNTY		Yes	Yes		
CFDA 16.727	360				
CFDA 20.608	360				
CFDA 20.703	3,091				
CFDA 97.042	21,086				
	24,897				
CROW WING COUNTY		Yes	Yes		
CFDA 20.600	25,079				
CFDA 20.601	3,570				
CFDA 97.004	67,591				
CFDA 97.012	54,073				
CFDA 97.017	284				
	150,597				
DAKOTA COUNTY		Yes	Yes		
CFDA 16.523	96,623				
CFDA 20.608	8,453				
CFDA 20.600	3,587				
CFDA 97.012	12,130				
CFDA 97.067	$\frac{1,023,870}{1,144,663}$				
DODGE GOLDIEV	1,144,003	<b>3</b> 7	<b>T</b> 7		
DODGE COUNTY	5 400	Yes	Yes		
CFDA 20.600	5,499				
CFDA 20.608 CFDA 97.039	4,469				
CrDA 97.039	8,528 18,496				
DOUGLAS COUNTY		Yes	Yes		
CFDA 16.004	1,613	100	1 03		
CFDA 16.738	1,454				
CFDA 20.600	29,142				
	32,209				

Exhibit 4 (Continued)

Adminstering Agency		Audit	Crosscutting Findings		Grant
Entity CFDA Number	Total	Report Acceptable	Non- federal	Federal	Non- compliance
FARIBAULT COUNTY		Yes	Yes		
CFDA 97.036	39,043				
CFDA 97.042	2,693				
	41,736				
FILLMORE COUNTY		Yes	Yes		
CFDA 20.600	13,402				
CFDA 20.608	5,287				
CFDA 97.036	355,084				
CFDA 97.039	90,647				
	464,420				
FOND DU LAC BAND OF CHIPPEWA		Yes			
CFDA 16.575	115,244				
FREEBORN COUNTY		Yes	Yes		
CFDA 16.575	94,218				
CFDA 20.600	49,612				
CFDA 20.703	5,536				
CFDA 97.036	231,161				
CFDA 97.042	11,015				
CFDA 97.067	40,891				
	432,433				
GOODHUE COUNTY		Yes	Yes		
CFDA 97.012	50,366				
CFDA 97.042	30,488				
CFDA 97.004	2,844				
CFDA 97.067	78,686				
	162,384				
GRANT COUNTY		Yes	Yes		
CFDA 97.067	30,694				
HENNEPIN COUNTY		Yes	Yes	Yes	
CFDA 97.036	318,101				
CFDA 97.042	258,198				
CFDA 97.067	704,424				
CFDA 16.523	201,901				
CFDA 16.540	49,803				
CFDA 16.579	31,313				
	1,563,740				
HOUSTON COUNTY		Yes	Yes		
CFDA 16.727	1,000				

# Exhibit 4 (Continued)

Adminstering Agency Entity CFDA Number		Audit	Crosscutting Findings		Grant
	Total	Report Acceptable	Non- federal	Federal	Non- compliance
CFDA 20.600	6,747				
CFDA 97.036	2,326,006				
CFDA 97.039	66,856				
CFDA 97.042	15,118				
	2,415,727				
ISANTI COUNTY		Yes	Yes		
CFDA 16.588	11,246				
CFDA 97.042	21,596				
	32,842				
ITASCA COUNTY		Yes	Yes		
CFDA 16.588	100,194	1 05	1 03		
CFDA 97.042	28,706				
CFDA 97.067	50,000				
CI B.11 77.007	178,900				
JACKSON COUNTY		Yes	Yes	Yes	
CFDA 97.012	2,579	1 03	1 05	1 05	
CFDA 97.036	14,902				
CFDA 97.042	16,061				
	33,542				
KANABEC COUNTY		Yes	Yes		
CFDA 20.600	6,155				
CFDA 20.608	4,239				
CFDA 97.042	10,946				
CFDA 97.067	299,999				
	321,339				
KANDIYOHI COUNTY		Yes	Yes		
CFDA 20.600	10,908				
CFDA 20.608	38,839				
CFDA 97.042	22,259				
	72,006				
KITTSON COUNTY		Yes	Yes		
CFDA 16.575	16,740				
CFDA 97.036	58,840				
CFDA 97.042	10,058				
	85,638				
KOOCHICHING COUNTY		Yes	Yes	Yes	
CFDA 20.600	3,316				
CFDA 97.012	3,949				
CFDA 97.042	13,351				

Exhibit 4 (Continued)

Adminstering Agency Entity CFDA Number		Audit		cutting dings	Grant
		Report Acceptable	Non- federal	Federal	Non- compliance
CFDA 97.067	91,970				
LAC QUI PARLE COUNTY		Yes	Yes		
CFDA 20.600	2,806	1 03	1 03		
CFDA 20.608	2,893				
CFDA 20.703	1,500				
CFDA 97.012	17,500				
CFDA 97.042	11,380				
	36,079				
LAKE COUNTY		Yes	Yes		
CFDA 97.012	4,070				
CFDA 97.042	16,230				
CFDA 97.067	294,754				
	315,054				
LAKE OF THE WOODS COUNTY		Yes	Yes		
CFDA 97.004	3,005				
CFDA 97.042	7,608				
	10,613				
LE SUEUR COUNTY		Yes	Yes	Yes	
CFDA 97.012	38,807				
CFDA 97.042	10,207				
	49,014				
LINCOLN COUNTY		Yes	Yes		
CFDA 20.600	49,992				
CFDA 97.042	5,285				
CFDA 97.067	2,144				
	57,421				
LYON COUNTY		Yes	Yes		
CFDA 97.042	17,106				
MAHNOMEN COUNTY		Yes	Yes		
CFDA 20.600	3,443	- 40			
CFDA 20.608	2,017				
CFDA 97.067	8,500				
•	13,960				
MAHUBE COMMUNITY COUNCIL		Yes			
CFDA 20.600	75,000	1 05			

# Exhibit 4 (Continued)

Adminstering Agency		Audit	Crosscutting Findings		Grant	
Entity CFDA Number	Total	Total Report Acceptable	Non- federal	Federal	Non- compliance	
MARSHALL COUNTY		Yes	Yes			
CFDA 16.575	20,627	1 03	1 05			
CFDA 97.042	14,980					
CI DI 171.012	35,607					
MC LEOD COUNTY		Yes	Yes			
CFDA 20.600	5,252	1 03	1 05			
CFDA 97.042	23,926					
CI DIT 77.042	29,178					
MEEKER COUNTY		Yes	Yes			
CFDA 16.727	1,487	ies	res			
CFDA 16.727 CFDA 20.600	7,696					
CFDA 20.600 CFDA 20.608	10,278					
CFDA 20.008 CFDA 97.067	28,620					
CFDA 97.007	48,081					
	40,001					
METROPOLITAN COUNCIL		Yes	Yes			
CFDA 97.075	267,649					
MILLE LACS COUNTY		Yes	Yes			
CFDA 20.600	10,035					
CFDA 20.608	31,005					
CFDA 97.067	3,137					
	44,177					
MN INSTITUTE OF PUBLIC HEALTH		Yes				
CFDA 16.727	73,787					
MORRISON COUNTY		Yes	Yes			
CFDA 20.600	9,753					
CFDA 97.042	22,828					
	32,581					
MOWER COUNTY		Yes	Yes			
CFDA 16.523	10,675					
CFDA 97.036	143,601					
CFDA 97.039	7,638					
	161,914					
MPLS AMERICAN INDIAN CENTER, I	NC	Yes	Yes			
CFDA 16.540	60,758					
MUDDAY COUNTY		Vac	Vaa			
MURRAY COUNTY CFDA 97.012	35,215	Yes	Yes			
CIDA 37.012	33,213					

Exhibit 4 (Continued)

Adminstering Agency		Audit	Crosscutting Findings		Grant
Entity CFDA Number	Total	Report Acceptable	Non- federal	Federal	Non- compliance
CFDA 97.042	12,907				
CFDA 97.067	2,376 50,498				
NICOLLET COUNTY		Yes	Yes		
CFDA 20.600	1,000				
CFDA 97.042	19,041 20,041				
NORMAN COUNTY		Yes	Yes		
CFDA 16.575	13,833				
CFDA 97.067	2,171 16,004				
NW REGIONAL DEVELOPMENT CO	MMISSIO	Yes			
CFDA 97.067	24,606				
CFDA 97.039	12,322 36,928				
OLMSTED COUNTY		Yes	Yes		
CFDA 16.523	15,221	105	1 05		
CFDA 16.588	9,081				
CFDA 16.593	41,422				
CFDA 16.738	16,669				
CFDA 16.575	120,059				
CFDA 20.600	2,378				
CFDA 20.601	5,703				
CFDA 20.608	35,523				
CFDA 97.039	38,373				
CFDA 97.042	61,168				
CFDA 97.067	546,615 892,212				
OTTER TAIL COUNTY		Yes	Yes		
CFDA 20.600	32,171				
CFDA 20.601	1,367				
CFDA 20.608	6,709				
CFDA 97.039	3,876				
CFDA 97.067	46,981 91,104				
PENNINGTON COUNTY		Yes	Yes		
CFDA 16.575	108,018				
CFDA 97.067	2,409 110,427				

Exhibit 4 (Continued)

Adminstering Agency		Audit	Crosscutting Findings		Grant
Entity CFDA Number	Total	Report Acceptable	Non- federal	Federal	Non- compliance
PINE COUNTY		Yes	Yes		
CFDA 20.600	3,381				
CFDA 97.042	30,658				
	34,039				
PIPESTONE COUNTY		Yes	Yes		
CFDA 20.601	862				
CFDA 97.042	14,805				
	15,667				
POLK COUNTY		Yes	Yes		
CFDA 16.575	31,965				
CFDA 97.042	18,209				
CFDA 97.067	118,333				
	168,507				
POPE COUNTY		Yes	Yes		
CFDA 97.039	9,570				
CFDA 97.042	15,923				
	<u>25,493</u>				
RAMSEY COUNTY		Yes	Yes		
CFDA 16.523	171,450				
CFDA 16.575	105,109				
CFDA 16.744	33,763				
CFDA 20.205	13,045				
CFDA 20.608	148,217				
CFDA 97.067	193,997				
	665,581				
REDWOOD COUNTY	• • • • • • • • • • • • • • • • • • • •	Yes	Yes		
CFDA 20.600	2,000				
CFDA 20.608	560				
CFDA 97.042	17,508				
	20,068				
RENVILLE COUNTY	2.000	Yes	Yes		
CFDA 27.042	3,000				
CFDA 97.042	13,313				
	<u>16,313</u>				
RESOURCE INC	(0.000	Yes		Yes	
CFDA 16.540	60,000				
CFDA 16.579	60,281				
	120,281				

# Exhibit 4 (Continued)

Adminstering Agency		Audit	Crosscutting Findings		Grant
Entity CFDA Number	Total	Report Acceptable	Non- federal	Federal	Non- compliance
RICE COUNTY		Yes	Yes		
CFDA 16.523	1,467	1 03	1 03		
CFDA 16.575	42,683				
CFDA 97.042	47,024				
015/1 57.0.2	91,174				
ROCK COUNTY		Yes	Yes		
CFDA 20.600	3,000				
CFDA 20.601	4,286				
CFDA 97.067	12,866				
	20,152				
ROSEAU COUNTY		Yes	Yes		
CFDA 16.575	62,397				
CFDA 20.703	2,763				
CFDA 97.036	903,132				
CFDA 97.067	16,363				
	984,655				
SCOTT COUNTY		Yes	Yes		
CFDA 20.601	34,763				
CFDA 97.042	17,519				
CFDA 97.067	60,359				
	112,641				
SHERBURNE COUNTY		Yes	Yes		
CFDA 20.600	39,679				
CFDA 20.608	5,726				
CFDA 20.703	1,500				
CFDA 97.042	43,858				
CFDA 97.067	10,420				
	101,183				
SIBLEY COUNTY		Yes	Yes		
CFDA 97.042	11,097				
ST LOUIS COUNTY		Yes	Yes		
CFDA 16.738	17,306	2 00	2 00		
CFDA 20.600	10,644				
CFDA 20.601	2,765				
CFDA 97.042	76,161				
CFDA 97.067	2,084,679				
	2,191,555				
STEARNS COUNTY		Yes	Yes		
CFDA 16.523	8,056				

# Exhibit 4 (Continued)

Adminstering Agency		Audit	Crosscutting Findings		Grant
Entity CFDA Number	Total	Report Acceptable	Non- federal	Federal	Non- compliance
CFDA 16.575	1,433				
CFDA 16.579	7,766				
CFDA 16.738	16,074				
CFDA 20.600	64,225				
CFDA 20.608	59,849				
CFDA 97.042	61,104				
CFDA 97.067	141,692				
	360,199				
STEELE COUNTY		Yes	Yes		
CFDA 20.600	6,075				
CFDA 20.608	6,464				
CFDA 20.703	3,372				
CFDA 97.012	1,560				
CFDA 97.067	3,574				
	21,045				
STEVENS COUNTY		Yes	Yes		
CFDA 16.004	2,092				
CFDA 20.600	1,000				
CFDA 97.039	6,191				
CFDA 97.067	2,352				
	11,635				
SW MN PIC		Yes	Yes		
CFDA 16.523	10,105				
SW REG DEVELOP COMM		Yes			
CFDA 97.039	66,812				
SWIFT COUNTY		Yes	Yes		
CFDA 97.067	2,451				
TODD COUNTY		Yes	Yes		
CFDA 20.600	2,350				
CFDA 97.042	19,399				
CFDA 97.067	2,452				
	24,201				
TRAVERSE COUNTY		Yes	Yes		
CFDA 97.039	6,371				

Exhibit 4 (Continued)

Adminstering Agency Entity CFDA Number		Audit	Crosscutting Findings		Grant
	Total	Report Acceptable	Non- federal	Federal	Non- compliance
WABASHA COUNTY		Yes	Yes		
CFDA 16.738	74,999	1 68	1 68		
CFDA 10.738 CFDA 20.600	3,500				
CFDA 20.000 CFDA 97.039					
	47,011				
CFDA 97.042	19,440 144,950				
WADENA COUNTY		Yes	Yes		
CFDA 20.600	55,474				
CFDA 97.067	37,159				
	92,633				
WASECA COUNTY		Yes	Yes	Yes	
CFDA 97.012	3,206				
CFDA 97.042	17,505				
	20,711				
WASHINGTON COUNTY		Yes	Yes		
CFDA 16.004	551				
CFDA 16.540	85,377				
CFDA 16.575	12,678				
CFDA 20.600	78,061				
CFDA 20.608	80,951				
CFDA 97.012	140,104				
CFDA 97.056	69,068				
CFDA 97.067	108,082				
	574,872				
WATONWAN COUNTY		Yes	Yes		
CFDA 97.067	2,427				
WHITE EARTH RESERVATION		Yes			
CFDA 16.575	68,632				
CFDA 16.582	4,963				
CFDA 16.738	4,641				
CFDA 93.991	22,023				
	100,259				
WILKIN COUNTY		Yes	Yes		
CFDA 16.727	150				
CFDA 20.600	19,520				
CFDA 20.608	3,680				
CFDA 97.039	11,616				
CFDA 97.067	2,238				
	37,204				

Exhibit 4 (Continued)

Adminstering Agency		Audit	Crosscutting Findings		Grant
Entity CFDA Number	Total	Report Acceptable	Non- federal	Federal	Non- compliance
WINONA COUNTY		Yes	Yes		
CFDA 16.588	7,559				
CFDA 16.727	2,000				
CFDA 20.600	185,937				
CFDA 20.608	11,800				
CFDA 97.012	19,410				
CFDA 97.036	788,138				
CFDA 97.039	175,178				
CFDA 97.042	27,904				
CFDA 97.067	583				
_	1,218,509				
YELLOW MEDICINE COUNTY		Yes	Yes		
CFDA 97.012	18,900	1 05	1 05		
CFDA 97.042	15,475				
CI DIT 77.042	34,375				
=					
MN - DEPARTMENT OF TRANSPORTATION	<b>\</b>	37	<b>V</b>		
AITKIN COUNTY	1 570 400	Yes	Yes		
CFDA 20.205	1,570,400				
CFDA 20.600	1,780				
=	1,572,180				
ANOKA COUNTY		Yes	Yes		
CFDA 20.205	8,022,541				
=					
ARROWHEAD ECON OPPORTUNITY AG	GCY	Yes			
CFDA 20.500	347,010				
CFDA 20.509	1,903,937				
CFDA 20.516	186,745				
	2,437,692				
ARROWHEAD REG DEVELOP COMM		Yes	Yes		
CFDA 20.205	649,499	- 00	- 40		
=					
BECKER COUNTY		Yes	Yes		
CFDA 20.205	919,452	103	1 03		
CFDA 20.203 CFDA 20.509	134,000				
CIDA 20.30)	1,053,452				
=	1,033,432				
BELTRAMI COUNTY		Yes	Yes		
CFDA 20.205	147,076				

Exhibit 4 (Continued)

Adminstering Agency			Crosscutting Findings		Grant
Entity CFDA Number	Total Report Acceptable	Report Acceptable	Non- federal	Federal	Non- compliance
BIG STONE COUNTY		Yes	Yes		
CFDA 20.205	147,491				
BLUE EARTH COUNTY		Yes	Yes		
CFDA 20.205	1,543,052				
BROWN COUNTY		Yes	Yes		
CFDA 20.205	236,005				
CFDA 20.509	262,814 498,819				
CARLTON COUNTY		Yes	Yes		
CFDA 20.106	61,443				
CFDA 20.205	246,932				
	308,375				
CARVER COUNTY		Yes	Yes		
CFDA 20.509	88,100	1 05	1 05		
01211 <b>2</b> 01007					
CASS COUNTY		Yes	Yes		
CFDA 20.205	2,782,530				
CHIPPEWA COUNTY		Yes	Yes		
CFDA 20.205	49,992				
CHISAGO COUNTY		Yes	Yes		
CFDA 20.205	2,713,444				
CHISHOLM HIBBING AIRPORT COMN	MISSION	Yes	Yes		Yes
CFDA 20.106	1,756,914				
CITY OF ALBERT LEA		Yes	Yes		
CFDA 20.106	1,593,937	103	103		
<b></b>					
CITY OF AUSTIN		Yes			
CFDA 20.106	18,929				
CFDA 20.205	758,784				
	777,713				
CITY OF BEMIDJI		Yes	Yes		
CFDA 20.205	155,807	1 65	1 05		

Exhibit 4 (Continued)

Adminstering Agency		Audit	Crosscutting Findings		Grant	
Entity CFDA Number	Total	Report Acceptable	Non- federal	Federal	Non- compliance	
CFDA 20.106	1,738,310 1,894,117					
CITY OF BLOOMINGTON		Yes	Yes			
CFDA 20.205	622,011					
CITY OF BRAINERD CFDA 20.509 CFDA 20.106	358,587 2,541,695 2,900,282	Yes	Yes			
CITY OF BUFFALO		Yes	Yes			
CFDA 20.106 CFDA 20.205	93,100 1,393,650 1,486,750					
CITY OF BURNSVILLE		Yes				
CFDA 20.205	626,094					
CITY OF CAMBRIDGE		Yes				
CFDA 20.106	301,429					
CITY OF COLD SPRING		Yes	Yes			
CFDA 20.608	6,778					
CITY OF DULUTH		Yes	Yes			
CFDA 20.205	1,934,378					
CITY OF EAST GRAND FORKS		Yes	Yes			
CFDA 20.205	231,088					
CITY OF FARIBAULT		Yes				
CFDA 20.509	104,541					
CITY OF GLENWOOD		Yes	Yes	Yes		
CFDA 20.106	1,262,394					
CITY OF HAWLEY		Yes	Yes			
CFDA 20.106	164,225					

Exhibit 4 (Continued)

Adminstering Agency		Audit	Crosscutting Findings		Grant
Entity CFDA Number	Total	Report Acceptable	Non- federal	Federal	Non- compliance
CITY OF HUTCHINSON		Yes	Yes		
CFDA 20.106	82,736				
CITY OF INTERNATIONAL FALLS		Yes	Yes		
CFDA 20.106	803,414				
CITY OF ISANTI		Yes			
CFDA 20.601	17,285				
CITY OF LE SUEUR		Yes	Yes	Yes	
CFDA 20.509 CFDA 20.106	111,440 746,951				
CFDA 20.600	1,000				
	859,391				
CITY OF LUVERNE		Yes	Yes		
CFDA 20.106	855,710				
CITY OF MANKATO		Yes			
CFDA 20.106	216,106				
CFDA 20.509	588,212				
	804,318				
CITY OF MINNEAPOLIS		Yes	Yes		Yes
CFDA 20.205	1,858,336				
CITY OF MONTEVIDEO		Yes			
CFDA 20.106	808,152				
CFDA 20.509	39,429				
	847,581				
CITY OF MOORHEAD		Yes	Yes		
CFDA 20.509	1,006				
CFDA 20.106	70,475				
CFDA 20.205	4,122,809				
CFDA 20.521	4,666				
CFDA 20.516	17,765 4,216,721				
CITY OF NEW PRAGUE		Yes	Yes		
CFDA 20.205	197,600				

Exhibit 4 (Continued)

Adminstering Agency Entity CFDA Number		Audit	Crosscutting Findings		Grant
	Total	Report Acceptable	Non- federal	Federal	Non- compliance
CITY OF ORTONVILLE		Yes	Yes		
CFDA 20.106	10,000				
CITY OF OWATONNA		Yes	Yes	Yes	
CFDA 20.106	2,361,579				
CITY OF PAYNESVILLE		Yes	Yes		
CFDA 20.106	68,467				
CITY OF PLYMOUTH		Yes	Yes		
CFDA 20.205	116,312				
CITY OF RICHFIELD		Yes	Yes		
CFDA 20.205	8,493,444				
CITY OF ROCHESTER		Yes			
CFDA 20.106 CFDA 20.205	1,080,837 1,335,179				
	2,416,016				
CITY OF ST CLOUD		Yes	Yes		
CFDA 20.106	1,902,765				
CFDA 20.205	2,026,334 3,929,099				
CITY OF ST PAUL		Yes	Yes		
CFDA 20.205	1,252,139				
CFDA 20.500	1,021,436				
	2,273,575				
CITY OF THIEF RIVER FALLS	12 (04	Yes			
CFDA 20.106	13,604				
CFDA 20.205	847,420 861,024				
CITY OF WHEATON		Yes	Yes	Yes	
CFDA 20.106	155,813				
CITY OF WILLMAR		Yes	Yes		
CFDA 20.106	86,187				

Exhibit 4 (Continued)

Adminstering Agency		Audit	Crosscutting Findings		Grant
Entity CFDA Number	Total	Report Acceptable	Non- federal	Federal	Non- compliance
	_				
CITY OF WINONA		Yes			
CFDA 20.509	143,688				
CFDA 20.106	11,040				
	154,728				
CLAY COUNTY		Yes	Yes		
CFDA 20.205	1,304,085				
CFDA 20.509	134,473				
	1,438,558				
COOK COUNTY		Yes	Yes		
CFDA 20.106	125,983				
COTTONWOOD COUNTY		Yes	Yes		
CFDA 20.205	566,620				
CFDA 20.509	37,840				
	604,460				
CROW WING COUNTY		Yes	Yes		Yes
CFDA 20.205	1,294,932				
DAKOTA COUNTY		Yes	Yes		
CFDA 20.205	9,602,606				
DODGE COUNTY		Yes	Yes		
CFDA 20.600	95,016				
DOUGLAS COUNTY		Yes	Yes		
CFDA 20.205	49,976				
CFDA 20.703	4,048				
	54,024				
DULUTH AIRPORT AUTHORITY		Yes	Yes		
CFDA 20.106	1,773,687				
DULUTH TRANSIT AUTHORITY		Yes	Yes		
CFDA 20.509	3,976				
CFDA 20.516	196,240				
	200,216				
FARIBAULT COUNTY		Yes	Yes		
CFDA 20.509	62,383		- 40		

Exhibit 4 (Continued)

Adminstering Agency Entity CFDA Number		Audit	Crosscutting Findings		Grant	
	Total A	Report Acceptable	Non- federal	Federal	Non- compliance	
FILLMORE COUNTY		Yes	Yes			
CFDA 20.106	1,588	1 05	1 03			
CFDA 20.100 CFDA 20.205	623,694 625,282					
FOND DU LAC BAND OF CHIPPEWA		Yes				
CFDA 20.509	58,650					
GRANT COUNTY		Yes	Yes			
CFDA 20.509	82,487					
HENNEPIN COUNTY		Yes	Yes	Yes		
CFDA 20.205	3,712,676					
HOUSTON COUNTY		Yes	Yes			
CFDA 20.106	4,385					
CFDA 20.205	533,360 537,745					
HRA OF CITY OF SAINT PAUL		Yes	Yes			
CFDA 20.205	1,186,100					
HUBBARD COUNTY		Yes	Yes			
CFDA 20.205	6,747					
CFDA 20.509	67,323 74,070					
ISANTI COUNTY		Yes	Yes			
CFDA 20.500	241,688					
CFDA 20.509	387,494					
CFDA 20.516	26,880 656,062					
ITASCA COUNTY		Yes	Yes			
CFDA 20.205	357,738					
CFDA 20.219	218,942 576,680					
JACKSON COUNTY		Yes	Yes	Yes		
CFDA 20.205	585,961					

Exhibit 4 (Continued)

Adminstering Agency		Audit	Crosscutting Findings		Grant	
Entity CFDA Number	Total	Report Acceptable	Non- federal	Federal	Non- compliance	
KANABEC COUNTY		Yes	Yes			
CFDA 20.205	194,582					
KANDIYOHI COUNTY		Yes	Yes			
CFDA 20.205	1,825,260					
KOOCHICHING COUNTY		Yes	Yes	Yes		
CFDA 20.205	785,910					
LAC QUI PARLE COUNTY		Yes	Yes			
CFDA 20.205	97,076					
LAKE COUNTY		Yes	Yes			
CFDA 20.205	209,264					
LAKE OF THE WOODS COUNTY		Yes	Yes			
CFDA 20.205	11,494					
LINCOLN COUNTY		Yes	Yes			
CFDA 20.205	684,000					
CFDA 20.509	64,348					
	748,348					
LYON COUNTY		Yes	Yes			
CFDA 20.205	1,086,966					
CFDA 20.600	1,496					
	1,088,462					
MAHNOMEN COUNTY		Yes	Yes			
CFDA 20.106	346,180					
CFDA 20.509	60,711					
CFDA 20.703	2,207					
	409,098					
MARSHALL COUNTY		Yes	Yes			
CFDA 20.205	229,994					
MC LEOD COUNTY		Yes	Yes			
CFDA 20.205	1,775,238					

Exhibit 4 (Continued)

Adminstering Agency		Audit	Crosscutting Findings		Grant	
Entity CFDA Number		Report Acceptable	Non- federal	Federal	Non- compliance	
MEEKER COUNTY		Yes	Yes			
CFDA 20.205	703,231					
METRO AIRPORTS COMMISSION		Yes				
CFDA 20.106	16,920,314					
METROPOLITAN COUNCIL		Yes	Yes			
CFDA 20.106	38,660					
CFDA 20.205	2,959,754					
CFDA 20.507	20,001,478 22,999,892					
MILLE LACS COUNTY		Yes	Yes			
CFDA 20.205	397,911	1 00	1 00			
MINNEAPOLIS PARK & RECREATION	N BD	Yes	Yes			
CFDA 20.205	766,247					
MN VALLEY TRANSIT AUTHORITY		Yes	Yes			
CFDA 20.500	545,559					
MORRISON COUNTY		Yes	Yes			
CFDA 20.205	1,318,266					
MOWER COUNTY		Yes	Yes			
CFDA 20.219	416,000					
CFDA 20.500	495,014 911,014					
MURRAY COUNTY		Yes	Yes			
CFDA 20.205	1,285,327					
CFDA 20.509	28,550 1,313,877					
NICOLLET COUNTY		Yes	Yes			
CFDA 20.205	109,935					
NORMAN COUNTY		Yes	Yes			
CFDA 20.205	1,238,760	200	2 05			

Exhibit 4 (Continued)

Adminstering Agency		Audit		Crosscutting Findings	
Entity CFDA Number	Total	Report Acceptable	Non- federal	Federal	Grant Non- compliance
NORTHSTAR CORRIDOR DEVELOP AU	тц	Yes			
CFDA 20.500	7,638,714	1 68			
CFDA 20.500 CFDA 20.507	382,346				
_	8,021,060				
OLMSTED COUNTY		Yes	Yes		
CFDA 97.036 =	277,793				
OTTER TAIL COUNTY		Yes	Yes		
CFDA 20.205	701,566				
PENNINGTON COUNTY		Yes	Yes		
CFDA 20.205	157,822	2 22			
=					
PINE COUNTY		Yes	Yes		
CFDA 20.205	28,474				
PIPESTONE COUNTY		Yes	Yes		
CFDA 20.205	75,045				
CFDA 20.509	155,388				
=	230,433				
POLK COUNTY		Yes	Yes		
CFDA 20.205	2,251,038				
POPE COUNTY		Yes	Yes		
CFDA 20.205	547,410				
RAMSEY COUNTY		Yes	Yes		
CFDA 20.205	3,289,528	1 00	1 45		
CFDA 20.522	65,554				
	3,355,082				
RENVILLE COUNTY		Yes	Yes		
CFDA 20.205	850,147				
CFDA 20.509	119,250				
=	969,397				
RICE COUNTY		Yes	Yes		
CFDA 20.205	99,902				
CFDA 20.608	6,016				
=	105,918				

Exhibit 4 (Continued)

Adminstering Agency		Audit	Crosscutting Findings		Grant
Entity CFDA Number	Total	Report Acceptable	Non- federal	Federal	Non- compliance
ROCK COUNTY		Yes	Yes		
CFDA 20.205	547,370				
CFDA 20.509	162,484				
	709,854				
SCOTT COUNTY		Yes	Yes		
CFDA 20.205	275,552				
CFDA 20.509	98,700				
	374,252				
SEMCAC INC		Yes			
CFDA 20.509	118,268				
SHERBURNE COUNTY		Yes	Yes		
CFDA 20.205	276,957	1 03	1 05		
0.200	=======================================				
SOUTHWEST METRO TRANSIT COM	IMISSIO	Yes	Yes		
CFDA 20.507	551,423				
CFDA 20.521	54,024				
CFDA 20.200	177,202				
	782,649				
ST LOUIS COUNTY		Yes	Yes		
CFDA 20.205	3,203,867				
STEARNS COUNTY		Yes	Yes		
CFDA 20.205	3,325,138				
STEELE COUNTY		Yes	Yes		
CFDA 20.509	213,346				
SW MN OPPORTUNITY COUNCIL		Yes			
CFDA 20.509	246,991				
SWIFT COUNTY		Yes	Yes		
CFDA 20.205	684,705				
THREE RIVERS COMMUNITY ACTIO		Yes			
CFDA 20.509	430,465				

Exhibit 4 (Continued)

Adminstering Agency		Audit	Crosscutting Findings		Grant	
Entity CFDA Number		Report Acceptable	Non- federal	Federal	Non- compliance	
TODD COUNTY		Yes	Yes			
CFDA 20.205	766,088					
TRAVERSE COUNTY		Yes	Yes			
CFDA 20.205	755,030					
TRI-COUNTY ACTION PROGRAM, INC		Yes				
CFDA 20.509	359,735					
CFDA 20.521	156,139 515,874					
TRI-VALLEY OPPORTUNITY COUNCIL	L INC	Yes				
CFDA 20.509	438,596					
CFDA 20.521	86,400					
	524,996					
WABASHA COUNTY		Yes	Yes			
CFDA 20.600	135,778					
WADENA COUNTY		Yes	Yes			
CFDA 20.205	895,231					
CFDA 20.509	184,294					
	1,079,525					
WASHINGTON COUNTY		Yes	Yes			
CFDA 20.205	8,929,368					
CFDA 20.500	34,628					
	8,963,996					
WATONWAN COUNTY		Yes	Yes			
CFDA 20.205	351,902					
CFDA 20.509	103,108					
	455,010					
WESTERN COMMUNITY ACTION INC		Yes				
CFDA 20.509	369,156					
WINONA COUNTY		Yes	Yes			
CFDA 20.205	204,193					
YELLOW MEDICINE COUNTY		Yes	Yes			
	830	103	1 03			
CFDA 20.600	830					

Exhibit 4 (Continued)

Adminstering Agency		Audit	Crosscutting Findings		Grant	
Entity CFDA Number	Total	Report Acceptable	Non- federal	Federal	Non- compliance	
MN - HIGHER EDUCATION SERVICES OF	FICE					
ISD 0625 ST PAUL		Yes	Yes			
CFDA 84.334	265,095					
YMCA OF METROPOLITAN MINNEAR	POLIS	Yes	Yes			
CFDA 84.334	115,421					
MN - HISTORICAL SOCIETY						
CITY OF MINNEAPOLIS		Yes	Yes			
CFDA 15.904	20,000					
MN - HOUSING FINANCE AGENCY						
ARROWHEAD ECON OPPORTUNITY		Yes				
CFDA 14.239						
BECKER COUNTY		Yes	Yes			
CFDA 14.239	8,316					
DAKOTA CO COMMUNITY DEVELPM		Yes				
CFDA 14.228	74,257					
CFDA 21.000	155,245 229,502					
INTER-COUNTY COMMUNITY COUN	CIL	Yes				
CFDA 14.239	11,192					
KOOTASCA COMM ACTION INC		Yes	Yes			
CFDA 14.239	5,732					
CFDA 93.558	252,984 258,716					
METROPOLITAN COUNCIL		Yes	Yes			
CFDA 14.241	387,258					
NORTHWEST COMMUNITY ACTION		Yes				
CFDA 21.000	15,016					
NORTHWEST MN MULTI COUNTY HI	RA	Yes				
CFDA 14.239	282,077					

Exhibit 4 (Continued)

Adminstering Agency		Audit	Crosscutting Findings		Grant
Entity CFDA Number	Total	Report Acceptable	Non- federal	Federal	Non- compliance
OTTERTAIL-WADENA COMM ACT C		Yes	Yes		
CFDA 21.000	9,334				
SW MN HOUSING PARTNERSHIP		Yes	Yes		
CFDA 14.169	18,547				
TRI-VALLEY OPPORTUNITY COUNC	IL INC	Yes			
CFDA 93.558	225,132				
WEST CENTRAL MN COMMUNITIES	ACTION	Yes			
CFDA 93.569	6,620	1 65			
CFDA 14.231	47,279 53,899				
MN - OFFICE OF THE SECRETARY OF ST	TATE				
ANOKA COUNTY		Yes	Yes		
CFDA 90.401	28,276				
BIG STONE COUNTY		Yes	Yes		
CFDA 90.401	17,139				
CITY OF BROOTEN		Yes	Yes		
CFDA 93.617	342				
CITY OF PLYMOUTH		Yes	Yes		
CFDA 93.617	4,190				
CITY OF TWIN VALLEY		Yes	Yes		
CFDA 93.617	1,040				
CLEARWATER COUNTY		Yes	Yes		
CFDA 90.401	24,466				
FILLMORE COUNTY		Yes	Yes		
CFDA 90.401	11,179				

Exhibit 4 (Continued)

Adminstering Agency		Audit	Crosscutting Findings		Grant
Entity CFDA Number	Total	Report Acceptable	Non- federal	Federal	Non- compliance
HENNEPIN COUNTY		Yes	Yes	Yes	
CFDA 90.401	8,321				
ISANTI COUNTY		Yes	Yes		
CFDA 90.401	772				
KITTSON COUNTY		Yes	Yes		
CFDA 90.401	21,749				
KOOCHICHING COUNTY		Yes	Yes	Yes	
CFDA 90.401	11,615				
LINCOLN COUNTY		Yes	Yes		
CFDA 90.401	10,319				
MARSHALL COUNTY		Yes	Yes		
CFDA 90.401	16,659				
MOWER COUNTY		Yes	Yes		
CFDA 90.401	567				
MURRAY COUNTY		Yes	Yes		
CFDA 90.401	8,205				
OLMSTED COUNTY		Yes	Yes		
CFDA 90.401	28,810				
OTTER TAIL COUNTY		Yes	Yes		
CFDA 90.401	30,868				
PENNINGTON COUNTY		Yes	Yes		
CFDA 90.401	15,271				
PINE COUNTY		Yes	Yes		
CFDA 90.401	6,681				

Exhibit 4 (Continued)

Adminstering Agency		Audit	Crosscutting Findings		Grant
Entity CFDA Number		Report Acceptable	Non- federal	Federal	Non- compliance
PIPESTONE COUNTY		Yes	Yes		
CFDA 90.401	2,972				
ROSEAU COUNTY		Yes	Yes		
CFDA 90.401	861				
ST LOUIS COUNTY CFDA 90.401	167,982	Yes	Yes		
STEVENS COUNTY		Yes	Yes		
CFDA 90.401	7,800				
WASHINGTON COUNTY		Yes	Yes		
CFDA 90.401	57,400				
MN - POLLUTION CONTROL AGENCY					
BLUE EARTH COUNTY		Yes	Yes		
CFDA 10.664	5,808				
BROWN NICOLLET HUMAN SERVICE	E BOAR	Yes	Yes		
CFDA 66.460	43,225				
CARVER COUNTY		Yes	Yes		
CFDA 66.460	186,497				
CHIPPEWA COUNTY		Yes	Yes		
CFDA 66.460	110,091				
CITY OF DULUTH		Yes	Yes		
CFDA 66.460	15,169				
COOK COUNTY		Yes	Yes		
CFDA 66.469	4,000				
DAKOTA COUNTY		Yes	Yes		
CFDA 66.460	129,946				

Exhibit 4 (Continued)

Adminstering Agency		Audit	Crosscutting Findings		Grant
Entity CFDA Number	I	Report Acceptable	Non- federal	Federal	Non- compliance
DOUGLAS COUNTY		Yes	Yes		
CFDA 66.032	5,260	1 00	1 00		
FILLMORE COUNTY		Yes	Yes		
CFDA 66.460	113,589				
LAC QUI PARLE COUNTY		Yes	Yes		
CFDA 66.460	95,213				
LAKE COUNTY		Yes	Yes		
CFDA 66.472	5,000				
OLMSTED COUNTY		Yes	Yes		
CFDA 66.460	5,623				
RENVILLE COUNTY		Yes	Yes		
CFDA 66.460	247,297				
STEELE COUNTY		Yes	Yes		
CFDA 66.460	6,600				
WASHINGTON COUNTY		Yes	Yes		
CFDA 66.032	3,464				
WESTERN LAKE SUPERIOR SANITAI		Yes			
CFDA 66.469	24,055				
MN - PUBLIC FACILITIES AUTHORITY					
CITY OF ALBANY		Yes	Yes	Yes	
CFDA 66.468	324,778				
CITY OF ANNANDALE		Yes	Yes		
CFDA 66.458	7,970,168				
CITY OF AURORA		Yes	Yes	Yes	
CFDA 66.458	1,140,525				

Exhibit 4 (Continued)

Adminstering Agency		Audit	Crosscutting Findings		Grant
Entity CFDA Number	Total	Report Acceptable	Non- federal	Federal	Non- compliance
CITY OF BEAVER BAY		Yes	Yes		
CFDA 66.468	668,263				
CITY OF BLUE EARTH		Yes			
CFDA 66.468 CFDA 66.458	55,159 245,076 300,235				
CITY OF BROOTEN		Yes	Yes		
CFDA 66.458	1,739,075				
CITY OF CLEARWATER		Yes	Yes		
CFDA 66.468	2,988,883				
CITY OF COLD SPRING		Yes	Yes		
CFDA 66.458	23,635				
CITY OF DALTON		Yes	Yes		
CFDA 66.468	317,545				
CITY OF DASSEL		Yes	Yes	Yes	
CFDA 66.468	3,436,000				
CITY OF EAST GRAND FORKS		Yes	Yes		
CFDA 66.458	1,923,788				
CITY OF ELIZABETH		Yes	Yes	Yes	
CFDA 66.468	669,815				
CITY OF EVELETH		Yes	Yes	Yes	
CFDA 66.468	1,983,283				
CITY OF GOODVIEW		Yes	Yes		
CFDA 66.468	2,278,919				
CITY OF GROVE CITY		Yes	Yes		
CFDA 66.468	930,303				

Exhibit 4 (Continued)

Adminstering Agency		Audit	Crosscutting Findings		Grant
Entity CFDA Number	Total	Report Acceptable	Non- federal	Federal	Non- compliance
CITY OF HARRIS		Yes	Yes	Yes	
CFDA 66.468	421,504	103	103	1 03	
CITY OF HAWLEY		Yes	Yes		
CFDA 66.468	227,579				
CITY OF HENDERSON		Yes	Yes	Yes	
CFDA 66.458	1,654,859				
CITY OF HUTCHINSON		Yes	Yes		
CFDA 66.458 CFDA 66.468	6,366,710 253,094 6,619,804				
CITY OF ISANTI		Yes			
CFDA 66.468	2,493,066				
CITY OF LE SUEUR		Yes	Yes	Yes	
CFDA 66.458	7,187,869				
CITY OF MAHNOMEN		Yes	Yes		
CFDA 66.468	1,057,191				
CITY OF MANKATO		Yes			
CFDA 66.468	10,092,964				
CITY OF MINNEAPOLIS CFDA 66.468	3,267,519	Yes	Yes		
CITY OF MOORHEAD		Yes	Yes		
CFDA 66.458	7,418,211				
CITY OF NEW PRAGUE		Yes	Yes		
CFDA 66.458	6,025,049				
CITY OF NEW ULM		Yes			
CFDA 66.458	1,778,804				

Exhibit 4 (Continued)

Adminstering Agency	Audit			cutting lings	Grant
Entity CFDA Number	Total	Report Acceptable	Non- federal	Federal	Non- compliance
CITY OF NEW YORK MILLS		Yes	Yes		
CFDA 66.458	244,108	103	103		
CITY OF ORTONVILLE		Yes	Yes		Yes
CFDA 66.458	471,836				
CITY OF PELICAN RAPIDS		Yes	Yes		
CFDA 66.458 CFDA 66.468	952,493 208,364 1,160,857				
CITY OF ST FRANCIS		Yes			
CFDA 66.468	6,922,513				
CITY OF ST HILAIRE		Yes	Yes		
CFDA 66.458	394,662				
CITY OF STURGEON LAKE		Yes	Yes		
CFDA 66.458	681,853				
CITY OF TAYLORS FALLS		Yes	Yes		
CFDA 66.468	479,729				
CITY OF WILLMAR		Yes	Yes		
CFDA 66.458	10,235,670				
CLEAR LAKE/CLEARWATER SEWER	AUTHO	Yes	Yes		
CFDA 66.468	3,328,143				
KOOCHICHING COUNTY		Yes	Yes	Yes	
CFDA 66.458	161,363				
METROPOLITAN COUNCIL		Yes	Yes		
CFDA 15.808 CFDA 66.458	25,000 44,987,205 45,012,205				

Exhibit 4 (Continued)

dminstering Agency		Audit	Cross Find	Grant	
Entity CFDA Number	Total	Report Acceptable	Non- federal	Federal	Non- compliance
MN - STATE COLLEGES AND UNIVERSITIE	ES				
CITY OF MINNEAPOLIS		Yes	Yes		
CFDA 16.580 =	125,988				
INTERMEDIATE SCHOOL DISTRICT 91	6	Yes			
CFDA 84.048	58,510				
CFDA 84.243	10,523 69,033				
= ISD 0077 MANKATO	07,033	Yes	Yes		
CFDA 84.002	154,351	2 00			
ISD 0347 WILLMAR		Yes			
CFDA 84.048	33,551				
ISD 0423 HUTCHINSON		Yes	Yes		
CFDA 84.048 =	16,485				
ISD 0728 ELK RIVER		Yes	Yes		
CFDA 84.048	52,806				
ISD 2170 STAPLES - MOTLEY		Yes	Yes		
CFDA 84.243	131				
PACER CENTER, INC		Yes			
CFDA 84.048 =	34,756				
MN CHIPPEWA TRIBE					
BOIS FORTE RES BUS COMM		Yes	Yes		
CFDA 10.561	48,776				
CFDA 11.303	2,783				
CFDA 66.926	18,333				
CFDA 93.045	8,753				
CFDA 93.047	71,326 149,971				
= ISD 0011 ANOKA-HENNEPIN		Yes	Yes		
CFDA 15.130	6,882				

Exhibit 4 (Continued)

Adminstering Agency		Audit		cutting lings	Grant	
Entity CFDA Number	Total	Report Acceptable	Non- federal	Federal	Non- compliance	
ISD 0038 RED LAKE		Yes	Yes			
CFDA 15.130	27,280	1 00	1 40			
ISD 0361 INTERNATIONAL FALLS		Yes	Yes			
CFDA 15.130	878					
ISD 0625 ST PAUL		Yes	Yes			
CFDA 15.130	46,057					
ISD 0706 VIRGINIA		Yes	Yes	Yes		
CFDA 15.130	612					
WHITE EARTH RESERVATION		Yes				
CFDA 11.302	11,481					
CFDA 93.045	87,126 98,607					
MN DIVERSIFIED INDUSTRIES						
PACER CENTER, INC		Yes				
CFDA 84.234	3,516					
MN HOME OWNERSHIP CENTER						
HEARTLAND COMMUNITY ACTION	AGCY	Yes				
CFDA 10.446	22,361					
CFDA 21.000	24,445					
	46,806					
SW MN HOUSING PARTNERSHIP		Yes	Yes			
CFDA 10.446	10,729					
WEST CENTRAL MN COMMUNITIES	ACTION	Yes				
CFDA 14.169	8,014					
MN HOUSING PARTNERSHIP						
KOOTASCA COMM ACTION INC		Yes	Yes			
CFDA 14.169	14,009					
SW MN HOUSING PARTNERSHIP		Yes	Yes			
CFDA 14.169	32,276					

Exhibit 4 (Continued)

Adminstering Agency		Audit	Crosscutting Findings		Grant	
Entity CFDA Number	Total	Report Acceptable	Non- federal	Federal	Non- compliance	
WEST CENTRAL MN COMMUNITIES A	CTION	Yes				
CFDA 10.446	26,012					
MN HUMANITIES COMMISSION						
ISD 0625 ST PAUL		Yes	Yes			
CFDA 84.215	46,700					
MN LITERACY COUNCIL INC						
KOOTASCA COMM ACTION INC		Yes	Yes			
CFDA 94.006	66,387					
MN RIVER AREA AGENCY ON AGING						
CITY OF MONTEVIDEO		Yes				
CFDA 93.044	5,186					
SW REG DEVELOP COMM		Yes				
CFDA 93.044	276,643					
CFDA 93.052	76,784					
CFDA 93.779	137,217					
CFDA 93.051	14,989 505,633					
MN RIVER VALLEY ED DISTRICT						
ISD 2853 LAC QUI PARLE VALLEY		Yes	Yes			
CFDA 84.027	147,145					
MN RIVER VALLEY SPEC ED COOP						
ISD 0112 EASTERN CARVER CO (CHAS	SKA)	Yes	Yes			
CFDA 84.173	36,610					
ISD 0719 PRIOR LAKE - SAVAGE		Yes	Yes			
CFDA 84.181	16,725					
MN VALLEY EDUCATION DISTRICT						
ISD 0394 MONTGOMERY-LONSDALE		Yes	Yes			

Exhibit 4 (Continued)

Adminstering Agency		Audit		cutting dings	Grant	
Entity CFDA Number	Total	Report Acceptable	Non- federal	Federal	Non- compliance	
ISD 0508 ST PETER		Yes	Yes			
CFDA 84.027	96,646	103	103			
MORRISON COUNTY						
TODD COUNTY		Yes	Yes			
CFDA 10.557	121,127	i es	1 65			
MORRISON-TODD-WADENA COMMUNIT	Y HEALTH BO	ARD				
WADENA COUNTY		Yes	Yes			
CFDA 10.557	76,599					
CFDA 66.032	1,825					
CFDA 93.558	36,930					
CFDA 93.283	29,290					
CFDA 93.276	14,385					
CFDA 93.994	22,344 181,373					
MOTIVATION EDUCATION & TRAINING,	INC.					
MAHUBE COMMUNITY COUNCIL		Yes				
CFDA 14.235	5,522					
NORTHWEST COMMUNITY ACTION I	INC	Yes				
CFDA 14.235	1,432					
TRI-VALLEY OPPORTUNITY COUNCI	L INC	Yes				
CFDA 14.235	1,895					
MPLS MEDICAL RESEARCH FOUNDATIO	N					
ALLINA HEALTH SYSTEM	-11	Yes	Yes			
CFDA 93.943	160,117	2 00				
MPLS YOUTH COORDINATING BD						
MN CHILD CARE RESOURCE & REFEI	RRAI	Yes				
CFDA 93.577	8,358	1 65				
MURRAY COUNTY						
SW MN HOUSING PARTNERSHIP		Yes	Yes		Yes	
CFDA 14.228	207,620					

Exhibit 4 (Continued)

Adminstering Agency	g Agency Audit		Crosscutting Findings		Grant	
Entity CFDA Number	Total	Report Acceptable	Non- federal	Federal	Non- compliance	
NATIONAL ASSOC OF COUNTY AND CITY	Y HEALTH OFF	FICIALS				
ANOKA COUNTY		Yes	Yes			
CFDA 93.008	193					
CARVER COUNTY		Yes	Yes			
CFDA 93.008	3,820					
RAMSEY COUNTY		Yes	Yes			
CFDA 93.008	10,000					
SCOTT COUNTY		Yes	Yes			
CFDA 93.008	5,000					
NATIONAL CENTER FOR HEALTHY HOU	SING					
SW MN HOUSING PARTNERSHIP		Yes	Yes			
CFDA 66.034	9,383					
NATIONAL CONGRESS OF AMERICAN IN	DIANS					
WHITE EARTH RESERVATION	21110	Yes				
CFDA 16.726	43,076	1 00				
NATIONAL JOINT POWERS ALLIANCE						
BENTON-STEARNS EDUCATION DIST	RICT	Yes	Yes			
CFDA 84.027	35,222					
NATIONAL KIDNEY FOUNDATION						
MPLS MEDICAL RESEARCH FOUNDA		Yes				
CFDA 93.068	91,668					
NEIGHBORHOOD HOUSE ASSN						
ISD 0625 ST PAUL		Yes	Yes			
CFDA 84.287	57,181					
CFDA 16.609	4,960 62,141					
NEIGHBORHOOD REINVESTMENT CORP	(NEIGHBORW					
CITY OF ST PAUL		Yes	Yes			
CFDA 21.000	252,450					

Exhibit 4 (Continued)

Adminstering Agency		Audit		Crosscutting Findings	
Entity CFDA Number	Total	Report Acceptable	Non- federal	Federal	Non- compliance
SW MN HOUSING PARTNERSHIP		Yes	Yes		
CFDA 21.000	1,896,816				
WRIGHT COUNTY COMMUNITY ACTI	ON	Yes	Yes		
CFDA 21.000	37,034				
NICOLLET COUNTY					
MN VALLEY ACTION COUNCIL		Yes			
CFDA 10.551	4,732				
CFDA 93.558	299,059 303,791				
NOBLES COUNTY					
SW MN OPPORTUNITY COUNCIL		Yes			
CFDA 93.778	86,994	103			
NORTH COUNTRY CHS					
CLEARWATER COUNTY		Yes	Yes		
CFDA 10.557	5,870				
CFDA 84.181	200				
CFDA 93.283	30,931				
CFDA 93.558	15,326				
CFDA 93.563	260,665				
CFDA 93.566	321				
CFDA 93.994	15,432				
	328,745				
- NORTH COUNTRY VOCATIONAL CENTER	₹				
ISD 0031 BEMIDJI		Yes			
CFDA 84.243	34,102				
ISD 0036 KELLIHER		Yes	Yes		
CFDA 84.048	3,205	- •0	- 40		
=					
ISD 0038 RED LAKE		Yes	Yes		
CFDA 84.048	5,638				
CFDA 84.181	11,007				
_	16,645				

Exhibit 4 (Continued)

NORTH DAKOTA - DEPARTMENT OF HEALTH	Adminstering Agency	Agency Audit		Crosscutting Findings		Grant	
HENNEPIN COUNTY	•	Total			Federal	Non- compliance	
NORTH DAKOTA - DEPARTMENT OF PUBLIC INSTRUCTION     TRI-VALLEY OPPORTUNITY COUNCIL INC	NORTH DAKOTA - DEPARTMENT OF HE	CALTH					
NORTH DAKOTA - DEPARTMENT OF PUBLIC INSTRUCTION   TRI-VALLEY OPPORTUNITY COUNCIL INC	HENNEPIN COUNTY		Yes	Yes	Yes		
TRI-VALLEY OPPORTUNITY COUNCIL INC	CFDA 93.283	40,263					
CFDA 10.559       42,261         CFDA 84.011       44,956         87,217         NORTHEAST SERVICE COOP         ISD 0706 VIRGINIA       Yes       Yes       Yes         CFDA 10.855       8,371       Yes       Yes       Yes         ISD 2142 ST LOUIS COUNTY       Yes       Yes       Yes       Yes         CFDA 10.855       82,998       Yes       Yes       Yes         ISD 2154 EVELETH-GILBERT       Yes       Yes       Yes         CFDA 10.855       11,374       Yes       Yes         NORTHLAND LEARNING CENTER, VIRGINIA         ISD 0361 INTERNATIONAL FALLS       Yes       Yes         CFDA 84.027       218,734       Yes       Yes         CFDA 84.181       6,717       233,203       Yes       Yes         ISD 0706 VIRGINIA       Yes       Yes       Yes       Yes         CFDA 84.027       418,545       Yes       Yes       Yes         CFDA 84.027       21,876       Yes       Yes       Yes         ISD 2142 ST LOUIS COUNTY       Yes       Yes       Yes         CFDA 84.027       403,189       22,205         ISD 2142 ST LOUIS COUNTY       Yes	NORTH DAKOTA - DEPARTMENT OF PU	BLIC INSTRUC	ΓΙΟΝ				
CFDA 84.011	TRI-VALLEY OPPORTUNITY COUNC	CIL INC	Yes				
S7,217   NORTHEAST SERVICE COOP     ISD 0706 VIRGINIA	CFDA 10.559	42,261					
ISD 0706 VIRGINIA	CFDA 84.011						
SECONDATION   SECONDATY   SECONDATY   SECONDATE   SE	NORTHEAST SERVICE COOP						
ISD 2142 ST LOUIS COUNTY			Yes	Yes	Yes		
SECOND   S	CFDA 10.855	8,371					
ISD 2154 EVELETH-GILBERT	ISD 2142 ST LOUIS COUNTY		Yes	Yes	Yes		
NORTHLAND LEARNING CENTER, VIRGINIA   ISD 0361 INTERNATIONAL FALLS   Yes   Yes   Yes   CFDA 84.027   218,734   6,110   219,296	CFDA 10.855	82,998					
NORTHLAND LEARNING CENTER, VIRGINIA  ISD 0361 INTERNATIONAL FALLS  CFDA 84.027  CFDA 84.173  CFDA 84.181  SPECIAL STREET	ISD 2154 EVELETH-GILBERT		Yes	Yes	Yes		
ISD 0361 INTERNATIONAL FALLS	CFDA 10.855	11,374					
CFDA 84.027       218,734         CFDA 84.173       7,752         CFDA 84.181       6,717         233,203       Yes       Yes         ISD 0706 VIRGINIA       Yes       Yes         CFDA 84.027       418,545       418,545         CFDA 84.173       2,961       421,506         ISD 0707 NETT LAKE       Yes       Yes         CFDA 84.027       21,876       21,876         CFDA 84.173       329       22,205         ISD 2142 ST LOUIS COUNTY       Yes       Yes       Yes         CFDA 84.027       403,189       403,189       409,299         ISD 2154 EVELETH-GILBERT       Yes       Yes       Yes	NORTHLAND LEARNING CENTER, VIRO	GINIA					
CFDA 84.173       7,752         CFDA 84.181       6,717         233,203       Yes       Yes         ISD 0706 VIRGINIA       Yes       Yes         CFDA 84.027       418,545       418,545         CFDA 84.173       2,961       421,506         ISD 0707 NETT LAKE       Yes       Yes         CFDA 84.027       21,876       22,205         CFDA 84.173       329       22,205         ISD 2142 ST LOUIS COUNTY       Yes       Yes       Yes         CFDA 84.027       403,189       409,299         CFDA 84.173       6,110       409,299         ISD 2154 EVELETH-GILBERT       Yes       Yes       Yes	ISD 0361 INTERNATIONAL FALLS		Yes	Yes			
CFDA 84.181       6,717         233,203       Yes Yes Yes         ISD 0706 VIRGINIA       Yes Yes         CFDA 84.027       418,545         CFDA 84.173       2,961         421,506       Yes         CFDA 84.027       21,876         CFDA 84.173       329         22,205       ISD 2142 ST LOUIS COUNTY       Yes Yes Yes         CFDA 84.027       403,189         CFDA 84.173       6,110         409,299       ISD 2154 EVELETH-GILBERT       Yes Yes Yes	CFDA 84.027	218,734					
SD 0706 VIRGINIA   Yes   Yes   Yes   Yes		7,752					
ISD 0706 VIRGINIA	CFDA 84.181	6,717					
CFDA 84.027       418,545         CFDA 84.173       2,961         ISD 0707 NETT LAKE       Yes         CFDA 84.027       21,876         CFDA 84.173       329         22,205       22,205         ISD 2142 ST LOUIS COUNTY       Yes       Yes       Yes         CFDA 84.027       403,189       6,110         CFDA 84.173       6,110       409,299         ISD 2154 EVELETH-GILBERT       Yes       Yes       Yes		233,203					
CFDA 84.027       418,545         CFDA 84.173       2,961         ISD 0707 NETT LAKE       Yes         CFDA 84.027       21,876         CFDA 84.173       329         22,205       22,205         ISD 2142 ST LOUIS COUNTY       Yes       Yes       Yes         CFDA 84.027       403,189       6,110         CFDA 84.173       6,110       409,299         ISD 2154 EVELETH-GILBERT       Yes       Yes       Yes	ISD 0706 VIRGINIA		Ves	Ves	Ves		
CFDA 84.173       2,961 / 421,506         ISD 0707 NETT LAKE       Yes         CFDA 84.027       21,876 / 329 / 22,205         CFDA 84.173       329 / 22,205         ISD 2142 ST LOUIS COUNTY       Yes       Yes       Yes         CFDA 84.027 / CFDA 84.173       403,189 / 6,110 / 409,299         ISD 2154 EVELETH-GILBERT       Yes       Yes       Yes		418 545	1 03	100	105		
SD 0707 NETT LAKE   Yes		*					
CFDA 84.027       21,876         CFDA 84.173       329         22,205       22,205         ISD 2142 ST LOUIS COUNTY       Yes       Yes       Yes         CFDA 84.027       403,189       6,110         CFDA 84.173       6,110       409,299         ISD 2154 EVELETH-GILBERT       Yes       Yes       Yes	CIBIL 61.175						
CFDA 84.027       21,876         CFDA 84.173       329         22,205       22,205         ISD 2142 ST LOUIS COUNTY       Yes       Yes       Yes         CFDA 84.027       403,189       6,110         CFDA 84.173       6,110       409,299         ISD 2154 EVELETH-GILBERT       Yes       Yes       Yes	ISD 0707 NETT LAKE		Yes				
CFDA 84.173       329 / 22,205         ISD 2142 ST LOUIS COUNTY       Yes       Yes       Yes         CFDA 84.027 / CFDA 84.173       403,189 / 6,110 / 409,299         ISD 2154 EVELETH-GILBERT       Yes       Yes       Yes	CFDA 84.027	21,876					
22,205	CFDA 84.173						
$ \begin{array}{cccccccccccccccccccccccccccccccccccc$							
			Yes	Yes	Yes		
ISD 2154 EVELETH-GILBERT Yes Yes Yes	CFDA 84.027	403,189					
ISD 2154 EVELETH-GILBERT Yes Yes Yes	CFDA 84.173	6,110					
		409,299					
	ISD 2154 EVELETH-GILBERT		Yes	Yes	Yes		
	CFDA 84.027	199,174	1 03	1 63	103		

Exhibit 4 (Continued)

Adminstering Agency		Audit	Crosscutting Findings		Grant
Entity CFDA Number	Total	Report Acceptable	Non- federal	Federal	Non- compliance
CFDA Number	Total			reuciai	Сотринес
CFDA 84.173	307				
_	199,481				
NORTHRUP GRUMMAN					
WHITE EARTH RESERVATION		Yes			
CFDA 93.271 =	62,303				
NORTHWEST AREA AGENCY ON AGING					
CLEARWATER COUNTY		Yes	Yes		
CFDA 93.044	3,000	1 03	1 03		
=	3,000				
NORTHWEST COMMUNITY ACTION INC					
INTER-COUNTY COMMUNITY COUNCI	IL	Yes			
CFDA 21.000	15,144				
NORTHWEST HEALTH SCIENCES UNIVERS	SITV				
MPLS MEDICAL RESEARCH FOUNDAT		Yes			
CFDA 93.212	37,654	1 03			
=					
NORTHWEST SERVICE COOPERATIVE					
ISD 0593 CROOKSTON		Yes			
CFDA 84.215	5,034	100			
=					
NORTHWEST SUBURBAN INTEGRATION D	ISTRICT				
ISD 0014 FRIDLEY		Yes	Yes	Yes	
CFDA 84.165	1,078,296				
ISD 0279 OSSEO		Yes	Yes		
CFDA 84.165 =	1,053,982				
ISD 0286 BROOKLYN CENTER		Yes	Yes		
CFDA 84.165	1,193,036				
NW PRIVATE INDUSTRY COUNCIL					
INTER-COUNTY COMMUNITY COUNCI	Π.	Yes			

Exhibit 4 (Continued)

Adminstering Agency		Audit		cutting dings	Grant
Entity CFDA Number	Total	Report Acceptable	Non- federal	Federal	Non- compliance
NW REGIONAL DEVELOPMENT COMMIS	SION				
KITTSON COUNTY		Yes	Yes		
CFDA 93.044	2,611				
PENNINGTON COUNTY		Yes	Yes		
CFDA 93.044	6,695				
ROSEAU COUNTY		Yes	Yes		
CFDA 93.044	3,419				
TRI-VALLEY OPPORTUNITY COUNCIL		Yes			
CFDA 93.044	27,043				
OLMSTED COUNTY					
CHANNEL ONE INC		Yes	Yes		
CFDA 97.024	6,500				
CHILD CARE RESOURCE & REFERRAL		Yes			
CFDA 93.596	5,878,879				
ORELENA HAWKS PUCKETT INSTITUTE					
PACER CENTER, INC		Yes			
CFDA 84.326	50,000				
CFDA 17.720	48,770				
	98,770				
PACT 4 FAMILIES COLLABORATIVE					
ISD 2396 ATWATER-COSMOS-GROVE	CITY	Yes	Yes		
CFDA 84.287	53,516				
-					
PAUL BUNYAN EDUCATION DISTRICT					
ISD 2174 PINE RIVER - BACKUS		Yes	Yes		
CFDA 84.048	8,106				
PILLSBURY UNITED COMMUNITIES					
CITY OF MINNEAPOLIS		Yes	Yes		
CFDA 16.595	79,276				

Exhibit 4 (Continued)

Adminstering Agency		Audit	Crosscutting Findings		Grant	
Entity CFDA Number	Total	Report Acceptable	Non- federal	Federal	Non- compliance	
PINE TO PRAIRIE EDUCATION DIST						
ISD 0593 CROOKSTON		Yes				
CFDA 84.048	7,181					
ISD 0595 EAST GRAND FORKS		Yes	Yes			
CFDA 84.048	8,975					
PINE TO PRAIRIE VOCATIONAL CENTEI	R					
ISD 0162 BAGLEY		Yes	Yes			
CFDA 84.048	7,008					
PLANNED PARENTHOOD OF MN ND & SI	D					
OTTERTAIL-WADENA COMM ACT C		Yes	Yes			
CFDA 93.217	53,671					
SEMCAC INC		Yes				
CFDA 93.260	21,300					
SW MN OPPORTUNITY COUNCIL		Yes				
CFDA 93.217	50,000					
PLYMOUTH NEIGHBORHOOD FOUNDAT	ΓΙΟΝ					
RESOURCE INC		Yes		Yes		
CFDA 14.235	<u>171,752</u>					
POWDERHORN PARK NEIGHBORHOOD						
CITY OF MINNEAPOLIS		Yes	Yes			
CFDA 16.595	36,671					
MINNEAPOLIS PARK & RECREATION		Yes	Yes			
CFDA 16.595	4,000					
RAMSEY COUNTY						
CITY OF ST PAUL		Yes	Yes			
CFDA 16.738	85,000					

Exhibit 4 (Continued)

Adminstering Agency		Audit	Crosscutting Findings		Grant
Entity CFDA Number	Total	Report Acceptable	Non- federal	Federal	Non- compliance
ISD 0621 MOUNDS VIEW		Yes			
CFDA 93.045	78,210	1 03			
ISD 0624 WHITE BEAR LAKE		Yes	Yes		
CFDA 93.045	62,364				
ISD 0625 ST PAUL		Yes	Yes		
CFDA 93.283	179,236				
LIFETRACK RESOURCES		Yes	Yes		Yes
CFDA 93.556	195,371				
CFDA 93.558	2,369,386				
=	2,564,757				
RESOURCE INC		Yes		Yes	
CFDA 17.258	311,686				
CFDA 17.259	92,941				
CFDA 93.558	1,818,306				
-	2,222,933				
RESOURCES FOR CHILD CARING INC		Yes			
CFDA 93.596	286,790	1 65			
CI DA 75.570	200,770				
READING IS FUNDAMENTAL, INC.					
OTTERTAIL-WADENA COMM ACT CN	CL	Yes	Yes		
CFDA 84.357	1,363				
RED LAKE BAND OF CHIPPEWA INDIANS					
ISD 0031 BEMIDJI		Yes			
CFDA 15.130 =	20,460				
ISD 0690 WARROAD		Yes	Yes		
CFDA 15.130 =	13,640				
RED LAKE COUNTY					
	TT.	3.7			
INTER-COUNTY COMMUNITY COUNC	CIL	Yes			

Exhibit 4 (Continued)

Adminstering Agency		Audit		cutting dings	Grant	
Entity CFDA Number	Total	Report Acceptable	Non- federal	Federal	Non- compliance	
REDWOOD COUNTY						
RENVILLE COUNTY		Yes	Yes			
CFDA 10.557	79,983					
CFDA 93.271	39,391					
CFDA 93.283	25,751					
CFDA 93.558	11,198					
CFDA 93.778	43,334					
RENVILLE COUNTY						
HEARTLAND COMMUNITY ACTION	AGCY	Yes				
CFDA 97.024	2,294					
CW AND HOLIGING DARTNERGHID		<b>V</b>	<b>3</b> 7		V	
SW MN HOUSING PARTNERSHIP CFDA 14.228	115	Yes	Yes		Yes	
CFDA 14.228	115					
RESOURCE INC						
LIFETRACK RESOURCES		Yes	Yes			
CFDA 17.259	25,931					
ROCHESTER OLMSTED COUNCIL OF GO	OVTS					
OLMSTED COUNTY	J . 12	Yes	Yes			
CFDA 20.505	318,655	1 05	1 05			
CFDA 20.600	429,275					
	747,930					
ROCK COUNTY						
SW MN OPPORTUNITY COUNCIL		Yes				
CFDA 93.778	7,219	105				
CIBIT 95.770						
RUM RIVER SPECIAL EDUCATION COO	P					
ISD 0477 PRINCETON		Yes	Yes			
CFDA 84.027	163,020					
CFDA 84.173	2,182					
	165,202					
RURAL MN CEP INC						
WEST CENTRAL MN COMMUNITIES		Yes				
CFDA 93.558	9,670					

Exhibit 4 (Continued)

Adminstering Agency	Audit		Cross Find	Grant	
Entity CFDA Number	Total	Report Acceptable	Non- federal	Federal	Non- compliance
SALVATION ARMY		***			
ARROWHEAD ECON OPPORTUNITY A		Yes			
CFDA 14.235	122,283				
SANFORD MEDICAL CENTER					
HENNEPIN COUNTY		Yes	Yes	Yes	
CFDA 93.069	90,744				
SCOTT COUNTY					
SCOTT CARVER DAKOTA CAP AGENO	CY INC	Yes			
CFDA 14.238	110,708				
SE MN AREA AGY ON AGING					
CITY OF WINONA		Vaa			
	22.200	Yes			
CFDA 93.044	22,288				
GOODHUE COUNTY		Yes	Yes		
CFDA 93.044	7,487				
SEMCAC INC		Yes			
CFDA 93.044	65,138				
CFDA 93.045	654,778				
CFDA 93.052	45,452				
CFDA 93.053	203,855				
=	969,223				
THREE RIVERS COMMUNITY ACTION	, INC.	Yes			
CFDA 93.044	6,206				
CFDA 93.045	44,141				
CFDA 93.052	39,313				
CFDA 93.053	15,717				
=	105,377				
SE MN WATER RESOURCES BOARD					
DODGE COUNTY	=	Yes	Yes		
CFDA 66.460	14,763				
WABASHA COUNTY		Yes	Yes		

Exhibit 4 (Continued)

Adminstering Agency		Audit	Crosscutting Findings		Grant
Entity CFDA Number	Total	Report Acceptable	Non- federal	Federal	Non- compliance
WINONA COUNTY		Yes	Yes		
CFDA 66.460	22,750				
SENIOR SERVICE AMERICA INC					
CITY OF DULUTH		Yes	Yes		
CFDA 17.235	372,302				
SENSERA, INC.					
MPLS MEDICAL RESEARCH FOUNDA	ATION	Yes			
CFDA 12.420	35,999				
SERVEMINNESOTA!					
ISD 0709 DULUTH		Yes	Yes		
CFDA 94.006	646,976				
SSD 1 MINNEAPOLIS		Yes	Yes		
CFDA 84.334	301,336				
SHARED HEALTH SERVICES CORP					
ALLINA HEALTH SYSTEM		Yes	Yes		
CFDA 93.889	29,887				
SIBLEY COUNTY					
MN VALLEY ACTION COUNCIL		Yes			
CFDA 10.551	5,477				
CFDA 93.558	112,584				
	118,061				
SOUTH CENTRAL SERVICE COOPERATI	VE				
ISD 0508 ST PETER		Yes	Yes		
CFDA 84.048	5,231				
SOUTHEAST MINNESOTA WATERSHED I	DISTRICT				
MOWER COUNTY		Yes	Yes		
CFDA 66.460	9,155				
ST CROIX RIVER EDUCATION DISTRICT					
ISD 2580 EAST CENTRAL SCHOOLS		Yes	Yes		
CFDA 84.027	9,296				

Exhibit 4 (Continued)

Adminstering Agency		Audit	Crosscutting Findings		Grant	
Entity CFDA Number	Total	Report Acceptable	Non- federal	Federal	Non- compliance	
CFDA 84.048	4,610					
ST LOUIS COUNTY						
ARROWHEAD ECON OPPORTUNITY A	AGCY	Yes				
CFDA 14.218 CFDA 14.231 CFDA 14.239	747,350 33,484 561,458 1,342,292					
CITY OF AURORA		Yes	Yes	Yes		
CFDA 14.218	108,451	- 02				
CITY OF EVELETH		Yes	Yes	Yes		
CFDA 14.218	266,000					
KANABEC COUNTY		Yes	Yes			
CFDA 97.067	53,746					
KOOTASCA COMM ACTION INC		Yes	Yes			
CFDA 14.239	342,747	2 00				
ST PAUL COMMUNITY LITERACY CONS	ORTIUM					
LAO FAMILY COMMUNITY OF MN IN	IC .	Yes	Yes			
CFDA 93.576	25,800					
CFDA 84.002	81,207 107,007					
ST PAUL RAMSEY CHILDREN'S INITIATI	VE					
CAP RAMSEY & WASHINGTON COUN	NTIES	Yes				
CFDA 93.658	2,079					
STEARNS COUNTY						
CITY OF ST CLOUD		Yes	Yes			
CFDA 16.738	7,001					
SW & WEST CENTRAL SERVICE COOP						
ISD 0129 MONTEVIDEO		Yes	Yes			
CFDA 84.027 CFDA 84.173	144,362 5,598 149,960					

Exhibit 4 (Continued)

Adminstering Agency	tering Agency Audit		Cross Find	Grant	
Entity CFDA Number	Total	Report Acceptable	Non- federal	Federal	Non- compliance
ICD 0245 NEW LONDON CRICED		V	<b>V</b>		
ISD 0345 NEW LONDON-SPICER	115 172	Yes	Yes		
CFDA 84.027	115,172				
ISD 2184 LUVERNE		Yes	Yes		
CFDA 84.027	113,298				
ISD 2689 PIPESTONE-JASPER		Yes	Yes	Yes	
CFDA 84.027	20,550				
CFDA 84.048	7,375				
	27,925				
ISD 2897 REDWOOD FALLS		Yes	Yes	Yes	
CFDA 84.027	299,383				
CFDA 84.173	12,392				
	311,775				
SW MN HOUSING PARTNERSHIP					
WESTERN COMMUNITY ACTION INC		Yes			
CFDA 14.228	94,742				
SW MN OPPORTUNITY COUNCIL					
HEARTLAND COMMUNITY ACTION A	GCY	Yes			
CFDA 14.235	21,428				
=					
WESTERN COMMUNITY ACTION INC		Yes			
CFDA 14.235	43,348				
SYSTEMS TECHNOLOGY INCORPORATED	•				
ALLINA HEALTH SYSTEM		Yes	Yes		
CFDA 93.000	26,296	1 05	103		
=					
THREE RIVERS COMMUNITY ACTION, IN	C <b>.</b>				
SEMCAC INC		Yes			
CFDA 14.235 =	35,067				
TRI-VALLEY OPPORTUNITY COUNCIL IN	C				
		Yes			
NORTHWEST COMMUNITY ACTION IN	10	1 03			

Exhibit 4 (Continued)

Adminstering Agency		Audit	Crosscutting Findings		Grant	
Entity CFDA Number	Total	Report Acceptable	Non- federal	Federal	Non- compliance	
TWIN STAR MEDICAL						
MPLS MEDICAL RESEARCH FOUNDA	ATION	Yes				
CFDA 12.420	<u>875</u>					
U.S CORP FOR NATL AND COMM SERV	TCE					
ANOKA COUNTY		Yes	Yes			
CFDA 94.002	36,637					
ARROWHEAD ECON OPPORTUNITY	AGCY	Yes				
CFDA 94.002	170,628					
BIG STONE COUNTY		Yes	Yes			
CFDA 94.002	45,881					
CITY OF ST CLOUD		Yes	Yes			
CFDA 94.002	109,284					
CITY OF ST PAUL		Yes	Yes			
CFDA 94.013	208,560					
MAHUBE COMMUNITY COUNCIL		Yes				
CFDA 94.002	56,206					
OTTERTAIL-WADENA COMM ACT C	NCL	Yes	Yes			
CFDA 94.002	77,203					
SEMCAC INC		Yes				
CFDA 94.002	46,611					
SSD 1 MINNEAPOLIS		Yes	Yes			
CFDA 94.006	652,251					
CFDA 94.013	279,931 932,182					
SW REG DEVELOP COMM		Yes				
CFDA 94.002	372,915					

Exhibit 4 (Continued)

Adminstering Agency	ring Agency Audit			Crosscutting Findings	
Entity CFDA Number	Total	Report Acceptable	Non- federal	Federal	Non- compliance
TRI-VALLEY OPPORTUNITY COUNCI	L INC	Yes			
CFDA 94.011	281,358				
U.S DEPARTMENT OF AGRICULTURE					
ARROWHEAD ECON OPPORTUNITY A	AGCY	Yes			
CFDA 10.433	35,740				
BOIS FORTE RES BUS COMM		Yes	Yes		
CFDA 10.565	60,546				
CFDA 10.567	103,812				
CFDA 10.770	53,444				
CFDA 10.766	27,276				
	245,078				
CASS COUNTY		Yes	Yes		
CFDA 10.664	13,500				
CHISAGO COUNTY		Yes	Yes		
CFDA 10.762	80,508				
	<u> </u>				
CITY OF BLUE EARTH		Yes			
CFDA 10.766	240,470				
CITY OF DALTON		Yes	Yes		
CFDA 10.760	83,388				
CITY OF FORADA		Yes	Yes	Yes	
CFDA 10.760	441,928				
CITY OF GROVE CITY		Yes	Yes		
CFDA 10.766	60,000				
CITY OF HANCOCK		Yes	Yes		
CFDA 10.760	1,745,511				
CITY OF TWIN VALLEY		Yes	Yes		
CFDA 10.760	364,762				

Exhibit 4 (Continued)

Adminstering Agency	ring Agency Audit			cutting lings	Grant
Entity CFDA Number	Total	Report Acceptable	Non- federal	Federal	Non- compliance
CITY OF WHEATON		Yes	Yes	Yes	
CFDA 10.767	881,573	103	1 03	1 03	
COOK COUNTY		Yes	Yes		
CFDA 10.000	23,000				
CFDA 10.664	22,395 45,395				
DAKOTA COUNTY		Yes	Yes		
CFDA 10.913	397,438				
FARIBAULT COUNTY		Yes	Yes		
CFDA 10.770	44,301				
FARWELL KENSINGTON SANITARY	DISTRI	Yes	Yes		
CFDA 10.760	591,391				
FILLMORE COUNTY		Yes	Yes		
CFDA 10.069	2,069				
FOND DU LAC BAND OF CHIPPEWA		Yes			
CFDA 10.222	125,943				
CFDA 10.227	7,871				
CFDA 10.570	33,312				
CFDA 10.567	199,989				
CFDA 10.903	12,240				
	379,355				
ISD 0115 CASS LAKE - BENA		Yes	Yes		
CFDA 10.555	30,546				
CFDA 10.665	86,974 117,520				
ISD 0166 COOK COUNTY		Yes			
CFDA 10.550	13,995				
ISD 0332 MORA		Yes			
CFDA 10.550	37,633				

Exhibit 4 (Continued)

Adminstering Agency	stering Agency Audit			cutting lings	Grant
Entity CFDA Number		Report Acceptable	Non- federal	Federal	Non- compliance
ICD 0222 OCH VIE		<b>3</b> 7			
ISD 0333 OGILVIE CFDA 10.550	12,551	Yes			
ISD 0578 PINE CITY		Yes			
CFDA 10.550	43,269				
ISD 0593 CROOKSTON		Yes			
CFDA 10.555	26,850				
ISD 0701 HIBBING		Yes	Yes	Yes	
CFDA 10.550	52,123				
ISD 2165 HINCKLEY-FINLAYSON		Yes			
CFDA 10.550	34,010				
ISD 2853 LAC QUI PARLE VALLEY		Yes	Yes		
CFDA 10.055	3,420				
KANDIYOHI COUNTY		Yes	Yes		
CFDA 10.069	7,908				
KOOTASCA COMM ACTION INC		Yes	Yes		
CFDA 10.427	17,585				
LAKE COUNTY		Yes	Yes		
CFDA 10.000	27,000				
MILLE LACS BAND OF CHIPPEWA IN	NDIANS	Yes	Yes		
CFDA 10.567	83,921				
NORTHEAST SERVICE COOP		Yes			
CFDA 10.855	145,520				
NORTHWEST COMMUNITY ACTION		Yes			
CFDA 10.773	19,710				

Exhibit 4 (Continued)

Adminstering Agency		Audit		cutting lings	Grant
Entity CFDA Number	Total	Report Acceptable	Non- federal	Federal	Non- compliance
NORTHWEST MN MULTI COUNTY HRA	A	Yes			
CFDA 10.433 =	2,050				
RAMSEY COUNTY		Yes	Yes		
CFDA 10.914 CFDA 10.550	2,429 13,683 16,112				
RURAL MN CEP INC		Yes			
CFDA 10.561 =	13,946				
SHERBURNE COUNTY		Yes	Yes		
CFDA 10.069 =	2,429				
SW MN HOUSING PARTNERSHIP		Yes	Yes		
CFDA 10.433	66,646	2 00	1 65		
WHITE EARTH RESERVATION		Yes			
CFDA 10.025	42,221				
CFDA 10.567	486,545				
CFDA 10.766	2,255,784 2,784,550				
U.S DEPARTMENT OF COMMERCE					
ARROWHEAD REG DEVELOP COMM		Yes	Yes		
CFDA 11.302	60,844				
CFDA 11.307	760,174 821,018				
CITY OF BEMIDJI		Yes	Yes		
CFDA 11.300 =	900,251				
DULUTH AIRPORT AUTHORITY		Yes	Yes		
CFDA 11.300	15,938				
KOOCHICHING COUNTY		Yes	Yes	Yes	
CFDA 11.616 =	12,000				
NW REGIONAL DEVELOPMENT COMM	MISSIO	Yes			
CFDA 11.307	3,208,663				

Exhibit 4 (Continued)

Adminstering Agency	ng Agency Audit		Crosscutting Findings		Grant
Entity CFDA Number	Rep	Report Acceptable	Non- federal	Federal	Non- compliance
CFDA 11.302	52,628 3,261,291				
SW REG DEVELOP COMM		Yes			
CFDA 11.302 CFDA 11.307	180,725 1,700,811 1,881,536				
U.S DEPARTMENT OF DEFENSE					
ALLINA HEALTH SYSTEM		Yes	Yes		
CFDA 12.000	13,810				
CITY OF AURORA		Yes	Yes	Yes	
CFDA 12.113	286,286				
CITY OF DULUTH		Yes	Yes		
CFDA 12.000	1,680	- 02			
CITY OF STURGEON LAKE		Yes	Yes		
CFDA 12.113	561,863				
DULUTH AIRPORT AUTHORITY		Yes	Yes		
CFDA 12.401	1,008,805				
ISD 0625 ST PAUL		Yes	Yes		
CFDA 12.000	429,436				
ISD 0709 DULUTH		Yes	Yes		
CFDA 12.000	24,953				
KOOCHICHING COUNTY		Yes	Yes	Yes	
CFDA 12.113	11,294				
MILLE LACS BAND OF CHIPPEWA II	NDIANS	Yes	Yes		
CFDA 12.106	1,575				
MPLS MEDICAL RESEARCH FOUND	ATION	Yes			
CFDA 12.420	112,192				

Exhibit 4 (Continued)

Adminstering Agency		Audit	Crosso Find	Grant	
Entity CFDA Number	Total	Report Acceptable	Non- federal	Federal	Non- compliance
U.S DEPARTMENT OF EDUCATION					
DAKOTA COUNTY		Yes	Yes		
CFDA 84.181 =	103,388				
FOND DU LAC BAND OF CHIPPEWA		Yes			
CFDA 84.120	40,000				
CFDA 84.101	216,762				
CFDA 84.031	307,362				
CFDA 84.060	81,440				
_	645,564				
INTERMEDIATE SCHOOL DISTRICT 287	7	Yes			
CFDA 84.215	246,918				
ISD 0011 ANOKA-HENNEPIN	105000	Yes	Yes		
CFDA 84.060 =	105,829				
ISD 0012 CENTENNIAL		Yes			
CFDA 84.060 =	22,329				
ISD 0014 FRIDLEY		Yes	Yes	Yes	
CFDA 84.060	50,473				
ISD 0015 ST FRANCIS		Yes			
CFDA 84.060	9,257	1 68			
CFDA 84.000 =	9,231				
ISD 0022 DETROIT LAKES		Yes	Yes		
CFDA 84.060 =	81,638				
ISD 0023 FRAZEE		Yes	Yes	Yes	
CFDA 84.060	17,910				
ISD 0025 PINE POINT (PONSFORD)		Yes	Yes	Yes	
CFDA 84.041	364,301	1 68	1 68	1 68	
CFDA 84.041 CFDA 84.060	17,189				
CFDA 84.000 CFDA 84.364	22,168				
CFDA 04.304	403,658				
ISD 0031 BEMIDJI	<u> </u>	Yes			
CFDA 84.041	46,084				
	•				

Exhibit 4 (Continued)

Adminstering Agency		Audit		cutting lings	Grant
Entity CFDA Number	Total	Report Acceptable	Non- federal	Federal	Non- compliance
CFDA 04010	106.075				
CFDA 84.010	196,075 242,159				
ISD 0036 KELLIHER		Yes	Yes		
CFDA 84.041	188,287				
CFDA 84.060	16,514				
CFDA 84.358	8,353				
	213,154				
ISD 0038 RED LAKE		Yes	Yes		
CFDA 84.041	8,059,839				
CFDA 84.060	337,257				
	8,397,096				
ISD 0094 CLOQUET		Yes	Yes		
CFDA 84.040	145,162	1 05	1 05		
CFDA 84.060	95,363				
CFDA 84.351	335,236				
31 2 1 2 1 W 2 2	575,761				
ISD 0115 CASS LAKE - BENA		Yes	Yes		
CFDA 84.041	3,840,383	1 03	1 03		
CFDA 84.060	231,661				
CFDA 84.299	171,447				
CFDA 84.364	337				
CFDA 84.404	188,426				
	4,432,254				
ISD 0118 NORTHLAND COMMUNIT	ΓY REMER	Yes	Yes		
CFDA 84.041	9,746				
CFDA 84.060	21,981				
	31,727				
ISD 0152 MOORHEAD		Yes	Yes		
CFDA 84.213	132,639				
ISD 0162 BAGLEY		Yes	Yes		
CFDA 84.041	185,694	- ••	- 40		
CFDA 84.060	49,542				
22-22-3	235,236				
ISD 0196 ROSEMOUNT-APPLE VAI	LLEY-EAG	Yes	Yes		
CFDA 84.060	33,725				
CFDA 84.165	1,724,554				
	1,758,279				

Exhibit 4 (Continued)

Adminstering Agency		Audit	Crosscutting Findings		Grant
Entity CFDA Number	Total	Report Acceptable	Non- federal	Federal	Non- compliance
ISD 0197 W ST PAUL-MNDTA HGTS-I	EAGAN	Yes	Yes		
CFDA 84.215	400,000				
ISD 0199 INVER GROVE HEIGHTS		Yes	Yes		
CFDA 84.060	7,034				
ISD 0256 RED WING		Yes			
CFDA 84.060	24,568				
ISD 0271 BLOOMINGTON		Yes	Yes		
CFDA 84.060	19,770				
ISD 0279 OSSEO		Yes	Yes		
CFDA 84.060	25,934				
CFDA 84.184	30,950 56,884				
ISD 0281 ROBBINSDALE		Yes	Yes		
CFDA 84.060	30,702				
CFDA 84.215	517,759				
	548,461				
ISD 0316 COLERAINE		Yes	Yes		
CFDA 84.060	39,075	1 65	1 00		
ISD 0317 DEER RIVER		Yes	Yes		
CFDA 84.041	601,486	2 00	2 00		
CFDA 84.060	68,614				
CFDA 84.364	7,283				
	677,383				
ISD 0318 GRAND RAPIDS		Yes			
CFDA 84.060	69,079	1 03			
61211 61.000					
ISD 0347 WILLMAR		Yes			
CFDA 84.293	53,829				
ISD 0361 INTERNATIONAL FALLS		Yes	Yes		
CFDA 84.060	30,086	- ••	- 40		

Exhibit 4 (Continued)

Adminstering Agency		Audit	Crosscutting Findings		Grant	
Entity CFDA Number	Total	Report Acceptable	Non- federal	Federal	Non- compliance	
ISD 0432 MAHNOMEN		Yes	Yes	Yes		
CFDA 84.041	1,293,427					
CFDA 84.060	96,991					
	1,390,418					
ISD 0435 WAUBUN		Yes	Yes	Yes		
CFDA 84.041	675,568					
CFDA 84.060	104,201					
	779,769					
ISD 0480 ONAMIA		Yes	Yes			
CFDA 84.377	92,790					
CFDA 84.041	461,926					
CFDA 84.060	56,701					
	611,417					
ISD 0492 AUSTIN		Yes	Yes			
CFDA 84.184	218,174					
ISD 0518 WORTHINGTON		Yes	Yes	Yes		
CFDA 84.215	54,405					
ISD 0564 THIEF RIVER FALLS		Yes	Yes			
CFDA 84.060	16,979					
ISD 0593 CROOKSTON		Yes				
CFDA 84.060	6,048					
ISD 0621 MOUNDS VIEW		Yes				
CFDA 84.060	27,337					
ISD 0623 ROSEVILLE		Yes		Yes		
CFDA 84.184	1,888,318					
ISD 0625 ST PAUL		Yes	Yes			
CFDA 84.060	191,957					
CFDA 84.165	2,348,434					
CFDA 84.293	264,893					
CFDA 84.359	1,096,471					
CFDA 84.215	669,981					
	4,571,736					

Exhibit 4 (Continued)

Adminstering Agency Entity CFDA Number		Audit	Crosscutting Findings		Grant
	Total	Report Acceptable	Non- federal	Federal	Non- compliance
ISD 0682 ROSEAU		Yes	Yes		
CFDA 84.358	18,968	1 65	1 65		
ISD 0690 WARROAD		Yes	Yes		
CFDA 84.060	26,272				
CFDA 84.358	7,878				
	34,150				
ISD 0701 HIBBING		Yes	Yes	Yes	
CFDA 84.060	400				
ISD 0706 VIRGINIA		Yes	Yes	Yes	
CFDA 84.060	20,155				
ISD 0707 NETT LAKE		Yes			
CFDA 84.041	618,286				
CFDA 84.060	21,398				
CFDA 84.358	12,278				
	651,962				
ISD 0709 DULUTH		Yes	Yes		
CFDA 84.060	147,928				
CFDA 84.184	3,117,899				
CFDA 84.351	36,183				
CFDA 84.359	1,596,093				
	4,898,103				
ISD 0720 SHAKOPEE		Yes	Yes		
CFDA 84.060	29,539				
ISD 0728 ELK RIVER		Yes	Yes		
CFDA 84.060	18,144				
ISD 0742 ST CLOUD	45.055	Yes	Yes		
CFDA 84.184	45,052				
CFDA 84.215	848,285 893,337				
IOD 0000 GO WAGYINGTON GOVERN		<b>3</b> 7	**		
ISD 0833 SO WASHINGTON COUNTY CFDA 84.293	188,499	Yes	Yes		
CFDA 84.293 CFDA 84.215	188,499 280,077				
CIDA 04.213	468,576				

Exhibit 4 (Continued)

Adminstering Agency		Audit		cutting dings	Grant
Entity CFDA Number	Total	Report Acceptable	Non- federal	Federal	Non- compliance
ISD 0834 STILLWATER		Yes			
CFDA 84.060	6,048				
ISD 2142 ST LOUIS COUNTY		Yes	Yes	Yes	
CFDA 84.041 CFDA 84.060	121,346 91,176 212,522				
ISD 2190 YELLOW MEDICINE EAST		Yes	Yes		
CFDA 84.060 CFDA 84.041	26,980 141,686 168,666				
ISD 2198 FILLMORE CENTRAL (PRES	TON)	Yes			
CFDA 84.358	4,901				
ISD 2311 CLEARBROOK-GONVICK		Yes	Yes	Yes	
CFDA 84.041 CFDA 84.060	141,756 18,375 160,131				
ISD 2580 EAST CENTRAL SCHOOLS		Yes	Yes		
CFDA 84.041 CFDA 84.060	29,149 13,766 42,915				
ISD 2897 REDWOOD FALLS		Yes	Yes	Yes	
CFDA 84.041 CFDA 84.060	72,300 46,561 118,861				
LAKES INTERNATIONAL LANGUAGE	E ACAD	Yes			
CFDA 84.282	500,000				
MILLE LACS BAND OF CHIPPEWA IN	IDIANS	Yes	Yes		
CFDA 84.060 CFDA 84.173	54,998 9,091 64,089				
MN INSTITUTE OF PUBLIC HEALTH		Yes			
CFDA 84.184	15,649				
NAYTAHWAUSH COMMUNITY SCHO		Yes	Yes		
CFDA 84.060	17,444				

Exhibit 4 (Continued)

Adminstering Agency		Audit		cutting lings	Grant
Entity CFDA Number	Total	Report Acceptable	Non- federal	Federal	Non- compliance
CFDA 84.041	390,570				
=	408,014				
NORTHWEST SERVICE COOPERATIVE		Yes	Yes		
CFDA 84.215 =	502,149				
PACER CENTER, INC		Yes			
CFDA 84.328	1,315,872				
CFDA 84.310	616,205				
CFDA 84.235	231,008				
- -	2,163,085				
RESOURCE INC		Yes		Yes	
CFDA 84.243	223,551				
SSD 1 MINNEAPOLIS		Yes	Yes		
CFDA 84.060	248,495				
CFDA 84.083	91,104				
CFDA 84.165	6,725				
CFDA 84.206	35,139				
CFDA 84.215	1,710,589				
CFDA 84.293	202,763				
CFDA 84.299	265,322				
CFDA 84.326	290,944				
CFDA 84.351	102,410				
CFDA 84.359	118,301				
CFDA 93.576	126,555				
CFDA 84.364	734,919				
- -	3,933,266				
WHITE EARTH RESERVATION		Yes			
CFDA 84.060	23,021				
CFDA 84.250	529,539				
CFDA 84.250	19,026				
CFDA 84.258	177,264 748,850				
U.S DEPARTMENT OF ENERGY	· · · · · · · · · · · · · · · · · · ·				
CITY OF MOORHEAD		Yes	Yes		
CFDA 81.052	11,985				

Exhibit 4 (Continued)

Entity   CFDA Number   Total   Acceptable   Non-federal   Federal   Non-compliance	Adminstering Agency		Audit	Crosscutting Findings		Grant
CFDA 81.087	Entity	Total	Report		Federal	Non-
CFDA 81.087	WHITE EADTH DESERVATION		Vac			
U.S DEPARTMENT OF HEALTH & HUMAN SERVICES  AMHERST H. WILDER FOUNDATION  CFDA 93.600  ANOKA COUNTY COMM ACTION PROG INC  CFDA 93.600  ARROWHEAD ECON OPPORTUNITY AGCY  CFDA 93.600  CFDA 93.052  CFDA 93.052  CFDA 93.052  CFDA 93.053  SP.SES  CFDA 93.210  CFDA 93.210  CFDA 93.210  CFDA 93.411  CFDA 93.441  CFDA 93.441  CFDA 93.460  CFDA 93.575  CFDA 93.596  CFDA 93.575  CFDA 93.596  CFDA 93.596  CFDA 93.596  CFDA 93.596  CFDA 93.612  CFDA 93.612  CFDA 93.612  CFDA 93.674  CFDA 93.674  CFDA 93.678  CFDA 93.678  CFDA 93.678  CFDA 93.678  CFDA 93.679  CFDA 93.670  CFDA 93.6		16.013	1 68			
AMHERST H. WILDER FOUNDATION CFDA 93.600  S0,267  ANOKA COUNTY COMM ACTION PROG INC CFDA 93.600  3,910,614 CFDA 93.596  113,100  4,023,714  ARROWHEAD ECON OPPORTUNITY AGCY CFDA 93.600  CFDA 93.600  CFDA 93.647  184,882  2,834,085  BI-COUNTY COMM ACTION COUNCIL CFDA 93.600  CFDA 93.600  CFDA 93.600  CFDA 93.600  CFDA 93.001  CFDA 93.003  CFDA 93.005  BOIS FORTE RES BUS COMM CFDA 93.052  CFDA 93.052  CFDA 93.052  CFDA 93.053  CFDA 93.210  CFDA 93.210  CFDA 93.237  116,701  CFDA 93.411  111,736  CFDA 93.411  111,736  CFDA 93.569  11,139  CFDA 93.575  60,928  CFDA 93.575  60,928  CFDA 93.575  CFDA 93.600  444,179  CFDA 93.600  444,179  CFDA 93.612  229,618  CFDA 93.612  229,618  CFDA 93.612  229,618  CFDA 93.654  110,348  4,332,017  CAP RAMSEY & WASHINGTON COUNTIES  Yes	CFDA 81.067	=======================================				
ANOKA COUNTY COMM ACTION PROG INC  CFDA 93.600  3.910,614  CFDA 93.596  113,100  4,023,714  ARROWHEAD ECON OPPORTUNITY AGCY  CFDA 93.600  CFDA 93.647  BI-COUNTY COMM ACTION COUNCIL  CFDA 93.600  CFDA 93.600  CFDA 93.040  CFDA 93.052  CFDA 93.052  CFDA 93.053  CFDA 93.053  CFDA 93.210  CFDA 93.237  116,701  CFDA 93.237  116,701  CFDA 93.569  11,139  CFDA 93.575  60,928  CFDA 93.596  CFDA 93.596  CFDA 93.596  CFDA 93.596  CFDA 93.600  CFDA 93.612  CFDA 93.612  CFDA 93.645  CFDA 93.658  CFDA 93.674  CFDA 93.674  CFDA 93.674  CFDA 93.675  CFDA 93.674  CFDA 93.598  110,348  4,332,017  CAP RAMSEY & WASHINGTON COUNTIES  Yes  Yes  Yes  Yes  Yes  Yes  Yes  Ye	U.S DEPARTMENT OF HEALTH & HUMA	AN SERVICES				
ANOKA COUNTY COMM ACTION PROG INC  CFDA 93.600 3,910,614 CFDA 93.596 113,100 4,023,714  ARROWHEAD ECON OPPORTUNITY AGCY CFDA 93.600 2,649,203 CFDA 93.647 184,882 2,834,085  BI-COUNTY COMM ACTION COUNCIL CFDA 93.600 2,615,475  BOIS FORTE RES BUS COMM CFDA 93.053 CFDA 93.053 CFDA 93.053 CFDA 93.210 CFDA 93.210 CFDA 93.210 CFDA 93.210 CFDA 93.441 111,736 CFDA 93.441 111,736 CFDA 93.59 CFDA 93.596 11,139 CFDA 93.596 CFDA 93.596 CFDA 93.596 CFDA 93.596 CFDA 93.600 11,139 CFDA 93.600 11,139 CFDA 93.612 CFDA 93.612 CFDA 93.612 CFDA 93.658 CFDA 93.612 CFDA 93.958 110,348 4,332,017  CAP RAMSEY & WASHINGTON COUNTIES Yes	AMHERST H. WILDER FOUNDATION		Yes	Yes		
CFDA 93.600       3,910,614         CFDA 93.596       113,100         4,023,714         ARROWHEAD ECON OPPORTUNITY AGCY       Yes         CFDA 93.600       2,649,203         CFDA 93.647       184,882         2,834,085       2,834,085         BI-COUNTY COMM ACTION COUNCIL       Yes       Yes         CFDA 93.600       2,615,475         BOIS FORTE RES BUS COMM       Yes       Yes         CFDA 93.043       2,101         CFDA 93.052       30,185         CFDA 93.053       9,585         CFDA 93.210       3,100,776         CFDA 93.237       116,701         CFDA 93.441       111,736         CFDA 93.575       60,928         CFDA 93.575       60,928         CFDA 93.575       60,928         CFDA 93.696       75,836         CFDA 93.612       229,618         CFDA 93.645       1,878         CFDA 93.674       27,007         CFDA 93.674       27,007         CFDA 93.958       110,348         4,332,017	CFDA 93.600	50,267				
CFDA 93.596       113,100         4,023,714       4,023,714         ARROWHEAD ECON OPPORTUNITY AGCY       Yes         CFDA 93.600       2,649,203         CFDA 93.647       184,882         2,834,085         BI-COUNTY COMM ACTION COUNCIL       Yes       Yes         CFDA 93.600       2,615,475         BOIS FORTE RES BUS COMM       Yes       Yes         CFDA 93.043       2,101         CFDA 93.052       30,185         CFDA 93.053       9,585         CFDA 93.210       3,100,776         CFDA 93.237       116,701         CFDA 93.596       11,139         CFDA 93.596       75,836         CFDA 93.596       75,836         CFDA 93.600       444,179         CFDA 93.612       229,618         CFDA 93.674       27,007         CFDA 93.958       110,348         4,332,017 <td>ANOKA COUNTY COMM ACTION PRO</td> <td>OG INC</td> <td>Yes</td> <td>Yes</td> <td></td> <td></td>	ANOKA COUNTY COMM ACTION PRO	OG INC	Yes	Yes		
ARROWHEAD ECON OPPORTUNITY AGCY   Yes						
ARROWHEAD ECON OPPORTUNITY AGCY  CFDA 93.600  CFDA 93.647  184,882  2,834,085  BI-COUNTY COMM ACTION COUNCIL  CFDA 93.600  2,615,475  BOIS FORTE RES BUS COMM  CFDA 93.043  CFDA 93.052  CFDA 93.052  CFDA 93.053  CFDA 93.210  CFDA 93.210  CFDA 93.210  CFDA 93.237  116,701  CFDA 93.441  CFDA 93.596  CFDA 93.575  CFDA 93.575  CFDA 93.575  CFDA 93.596  CFDA 93.596  CFDA 93.600  444,179  CFDA 93.612  CFDA 93.612  CFDA 93.645  CFDA 93.674  CFDA 93.958  CFDA 93.958  CFDA 93.674  CFDA 93.958  110,348  4,332,017  CAP RAMSEY & WASHINGTON COUNTIES  Yes	CFDA 93.596					
CFDA 93.600       2,649,203         CFDA 93.647       184,882         2,834,085       Yes         BI-COUNTY COMM ACTION COUNCIL CFDA 93.600       Yes         CFDA 93.600       2,615,475         BOIS FORTE RES BUS COMM       Yes         CFDA 93.043       2,101         CFDA 93.052       30,185         CFDA 93.053       9,585         CFDA 93.210       3,100,776         CFDA 93.237       116,701         CFDA 93.441       111,736         CFDA 93.575       60,928         CFDA 93.596       75,836         CFDA 93.600       444,179         CFDA 93.612       229,618         CFDA 93.645       1,878         CFDA 93.674       27,007         CFDA 93.958       110,348         4,332,017		4,023,714				
Section   Sect	ARROWHEAD ECON OPPORTUNITY A	AGCY	Yes			
2,834,085	CFDA 93.600	2,649,203				
BI-COUNTY COMM ACTION COUNCIL CFDA 93.600  2,615,475  BOIS FORTE RES BUS COMM  CFDA 93.043  2,101  CFDA 93.052  30,185  CFDA 93.053  9,585  CFDA 93.210  CFDA 93.221  CFDA 93.237  116,701  CFDA 93.441  111,736  CFDA 93.569  11,139  CFDA 93.575  60,928  CFDA 93.596  75,836  CFDA 93.600  444,179  CFDA 93.612  CFDA 93.645  CFDA 93.645  CFDA 93.674  27,007  CFDA 93.958  110,348  4,332,017  CAP RAMSEY & WASHINGTON COUNTIES  Yes  Yes  Yes	CFDA 93.647	184,882				
BOIS FORTE RES BUS COMM   Yes   Yes		2,834,085				
BOIS FORTE RES BUS COMM   Yes   Yes	BI-COUNTY COMM ACTION COUNCIL	L	Yes	Yes		
CFDA 93.043 2,101 CFDA 93.052 30,185 CFDA 93.053 9,585 CFDA 93.210 3,100,776 CFDA 93.237 116,701 CFDA 93.441 111,736 CFDA 93.569 11,139 CFDA 93.575 60,928 CFDA 93.596 75,836 CFDA 93.690 444,179 CFDA 93.612 229,618 CFDA 93.645 1,878 CFDA 93.674 27,007 CFDA 93.958 110,348 4,332,017  CAP RAMSEY & WASHINGTON COUNTIES Yes	CFDA 93.600	2,615,475				
CFDA 93.043 2,101 CFDA 93.052 30,185 CFDA 93.053 9,585 CFDA 93.210 3,100,776 CFDA 93.237 116,701 CFDA 93.441 111,736 CFDA 93.569 11,139 CFDA 93.575 60,928 CFDA 93.596 75,836 CFDA 93.600 444,179 CFDA 93.612 229,618 CFDA 93.645 1,878 CFDA 93.674 27,007 CFDA 93.958 110,348 4,332,017  CAP RAMSEY & WASHINGTON COUNTIES Yes						
CFDA 93.052 30,185 CFDA 93.053 9,585 CFDA 93.210 3,100,776 CFDA 93.237 116,701 CFDA 93.441 111,736 CFDA 93.569 11,139 CFDA 93.575 60,928 CFDA 93.596 75,836 CFDA 93.690 444,179 CFDA 93.612 229,618 CFDA 93.645 1,878 CFDA 93.645 1,878 CFDA 93.674 27,007 CFDA 93.958 110,348 4,332,017  CAP RAMSEY & WASHINGTON COUNTIES Yes	BOIS FORTE RES BUS COMM		Yes	Yes		
CFDA 93.053 CFDA 93.210 3,100,776 CFDA 93.237 116,701 CFDA 93.441 111,736 CFDA 93.569 11,139 CFDA 93.575 60,928 CFDA 93.596 75,836 CFDA 93.600 444,179 CFDA 93.612 229,618 CFDA 93.645 1,878 CFDA 93.645 CFDA 93.674 CFDA 93.958 110,348 4,332,017  CAP RAMSEY & WASHINGTON COUNTIES Yes	CFDA 93.043	2,101				
CFDA 93.210	CFDA 93.052					
CFDA 93.237						
CFDA 93.441 111,736 CFDA 93.569 11,139 CFDA 93.575 60,928 CFDA 93.596 75,836 CFDA 93.600 444,179 CFDA 93.612 229,618 CFDA 93.645 1,878 CFDA 93.674 27,007 CFDA 93.958 110,348 4,332,017  CAP RAMSEY & WASHINGTON COUNTIES Yes						
CFDA 93.569 11,139 CFDA 93.575 60,928 CFDA 93.596 75,836 CFDA 93.600 444,179 CFDA 93.612 229,618 CFDA 93.645 1,878 CFDA 93.674 27,007 CFDA 93.958 110,348 4,332,017  CAP RAMSEY & WASHINGTON COUNTIES Yes						
CFDA 93.575 60,928 CFDA 93.596 75,836 CFDA 93.600 444,179 CFDA 93.612 229,618 CFDA 93.645 1,878 CFDA 93.674 27,007 CFDA 93.958 110,348 4,332,017  CAP RAMSEY & WASHINGTON COUNTIES Yes						
CFDA 93.596 75,836 CFDA 93.600 444,179 CFDA 93.612 229,618 CFDA 93.645 1,878 CFDA 93.674 27,007 CFDA 93.958 110,348 4,332,017  CAP RAMSEY & WASHINGTON COUNTIES Yes						
CFDA 93.600 444,179 CFDA 93.612 229,618 CFDA 93.645 1,878 CFDA 93.674 27,007 CFDA 93.958 110,348 4,332,017  CAP RAMSEY & WASHINGTON COUNTIES Yes						
CFDA 93.612 229,618 CFDA 93.645 1,878 CFDA 93.674 27,007 CFDA 93.958 110,348 4,332,017  CAP RAMSEY & WASHINGTON COUNTIES Yes						
CFDA 93.645 CFDA 93.674 CFDA 93.958 110,348 4,332,017  CAP RAMSEY & WASHINGTON COUNTIES Yes						
CFDA 93.674 27,007 CFDA 93.958 110,348 4,332,017  CAP RAMSEY & WASHINGTON COUNTIES Yes						
CFDA 93.958 $\frac{110,348}{4,332,017}$ CAP RAMSEY & WASHINGTON COUNTIES Yes						
A,332,017  CAP RAMSEY & WASHINGTON COUNTIES  Yes						
CAP RAMSEY & WASHINGTON COUNTIES Yes	CI DA 75.750					
	CAP RAMSEY & WASHINGTON COUN		Yes			
	CFDA 93.600	7,754,636				

Exhibit 4 (Continued)

Adminstering Agency		Audit	Crosscutting Findings		Grant	
Entity CFDA Number	Total	Report Acceptable	Non- federal	Federal	Non- compliance	
CASS COUNTY		Yes	Yes			
CFDA 93.912	118,463					
CENTRAL MN COUNCIL ON AGING		Yes	Yes			
CFDA 93.048	129,691					
CFDA 93.969	10,196					
CFDA 93.779	25,463 165,350					
CHILD CARE RESOURCE & REFERRA		Yes				
CFDA 93.600	2,095,136					
CITY OF BLOOMINGTON		Yes	Yes			
CFDA 93.276	25,253					
CITY OF FARIBAULT		Yes				
CFDA 93.044	10,200					
CITY OF MINNEAPOLIS		Yes	Yes			
CFDA 93.110	221,913					
CFDA 93.926	876,944					
CFDA 93.974	218,243					
	1,317,100					
DAKOTA COUNTY		Yes	Yes			
CFDA 93.550	104,652					
FOND DU LAC BAND OF CHIPPEWA		Yes				
CFDA 93.210	11,227,457					
CFDA 93.237	438,395					
CFDA 93.442	317,715					
CFDA 93.284	85,196					
CFDA 93.671	3,018					
CFDA 93.556	5,212					
CFDA 93.576	261,486					
CFDA 93.047	118,710					
CFDA 93.052	44,604					
CFDA 93.600	1,545,201					
CFDA 93.283	240,647					
	14,287,641					

Exhibit 4 (Continued)

Adminstering Agency		Audit	Crosscutting Findings		Grant
Entity CFDA Number	Total	Report Acceptable	Non- federal	Federal	Non- compliance
HEARTLAND COMMUNITY ACTION A	GCY	Yes			
CFDA 93.600	1,888,460				
HENNEPIN COUNTY		Yes	Yes	Yes	
CFDA 93.008	5,000				
CFDA 93.224	1,775,153				
CFDA 93.253	447,681				
CFDA 93.286	146,852				
CFDA 93.889	2,474,436				
CFDA 93.914	4,691,801 9,540,923				
INTER-COUNTY COMMUNITY COUNC	IL	Yes			
CFDA 93.600	1,298,428				
ISD 0535 ROCHESTER		Yes	Yes		
CFDA 93.855	19,223				
ISD 0625 ST PAUL		Yes	Yes		
CFDA 93.576 =	41,359				
ISD 0709 DULUTH		Yes	Yes		
CFDA 93.600 =	1,805,651				
KOOTASCA COMM ACTION INC		Yes	Yes		
CFDA 93.600	1,830,307				
LAKES & PINES COMM ACT COUNCIL		Yes			
CFDA 93.600 =	2,389,049				
LAO FAMILY COMMUNITY OF MN INC		Yes	Yes		
CFDA 93.576 =	115,967				
MAHUBE COMMUNITY COUNCIL		Yes			
CFDA 93.600 =	3,198,719				
MEEKER-MCLEOD-SIBLEY CHS		Yes	Yes		
CFDA 93.276	75,000				

Exhibit 4 (Continued)

Adminstering Agency		Audit	Crosscutting Findings		Grant	
Entity CFDA Number	Total	Report Acceptable	Non- federal	Federal	Non- compliance	
MILLE LACS BAND OF CHIPPEWA IND	IANS	Yes	Yes			
CFDA 93.556	32,946					
CFDA 93.575	92,804					
CFDA 93.600	766,399					
CFDA 93.655	66,955					
CFDA 93.237	537,035					
CFDA 93.047	8,281					
CFDA 93.052	4,654					
CFDA 93.563	129,897					
CFDA 93.210	3,665,964					
CFDA 93.645	12,579					
=	5,317,514					
MN INSTITUTE OF PUBLIC HEALTH		Yes				
CFDA 93.000	2,388,206					
CFDA 93.441	78,195					
CFDA 93.988	12,000					
=	2,478,401					
MN VALLEY ACTION COUNCIL		Yes				
CFDA 93.600	2,772,170					
=						
MPLS AMERICAN INDIAN CENTER, INC	C	Yes	Yes			
CFDA 93.612	277,514					
=						
MPLS MEDICAL RESEARCH FOUNDAT	ION	Yes				
CFDA 93.135	618,760					
CFDA 93.918	587,004					
CFDA 93.867	96,867					
CFDA 93.242	152,944					
CFDA 93.847	3,162,971					
CFDA 93.213	114,669					
CFDA 93.233	3,328,119					
CFDA 93.278	34,406					
CFDA 93.848	320,176					
CFDA 93.866	137,338					
CFDA 93.846	228,215					
CFDA 93.849	59,517					
CFDA 93.279	764,820					
CFDA 93.837	240,792					
_	9,846,598					

Exhibit 4 (Continued)

Adminstering Agency		Audit	Crosscutting Findings		Grant	
Entity CFDA Number	Total	Report Acceptable	Non- federal	Federal	Non- compliance	
NORTHWEST COMMUNITY ACTION I		Yes				
CFDA 93.600	2,125,502					
OTTERTAIL-WADENA COMM ACT CN	ICL	Yes	Yes		Yes	
CFDA 93.600	1,240,338					
PACER CENTER, INC		Yes				
CFDA 93.110	101,438					
PARENTS IN COMMUNITY ACTION IN	IC .	Yes				
CFDA 93.600	14,013,912					
PLANNED PARENTHOOD OF MN ND &	& SD	Yes				
CFDA 93.217	2,894,418					
POLK COUNTY		Yes	Yes			
CFDA 93.104	1,347,628					
CFDA 93.276	106,890 1,454,518					
PRAIRIE FIVE COMM ACT CNL		Yes				
CFDA 93.600	1,364,260	1 00				
RAMSEY COUNTY		Yes	Yes			
CFDA 93.217	336,543					
CFDA 93.576	70,217					
CFDA 93.670	158,308 565,068					
REACH-UP INCORPORATED		Yes	Yes			
CFDA 93.600	3,951,739					
RESOURCE INC		Yes		Yes		
CFDA 93.086	251,451					
CFDA 93.243	421,189					
CFDA 93.576	20,866 693,506					
RURAL MN CEP INC		Yes				
CFDA 93.558	5,531,783					

Exhibit 4 (Continued)

Adminstering Agency		Audit		cutting lings	Grant
Entity CFDA Number	Total	Report Acceptable	Non- federal	Federal	Non- compliance
SCOTT CARVER DAKOTA CAP AGEN	CY INC	Yes			
CFDA 93.600	1,912,344				
SEMCAC INC		Yes			
CFDA 93.600	2,169,702				
SSD 1 MINNEAPOLIS		Yes	Yes		
CFDA 93.995	358,042				
SW MN OPPORTUNITY COUNCIL		Yes			
CFDA 93.600	994,698				
THREE RIVERS COMMUNITY ACTION	N, INC.	Yes			
CFDA 93.600	1,280,313				
TRI-COUNTY COMMUNITY ACTION,	INC.	Yes			
CFDA 93.600	2,851,337				
TRI-VALLEY OPPORTUNITY COUNCI		Yes			
CFDA 93.600	6,926,270				
WEST CENTRAL MN COMMUNITIES		Yes			
CFDA 93.602 CFDA 93.600	414,581 1,653,033				
C1211 35.000	2,067,614				
WESTERN COMMUNITY ACTION INC		Yes			
CFDA 93.600	1,377,835				
WHITE EARTH RESERVATION		Yes			
CFDA 66.419	138,045				
CFDA 93.047	85,315				
CFDA 93.053	4,946				
CFDA 93.054	13,648				
CFDA 93.087	201,343				
CFDA 93.284	12,642				
CFDA 93.441	3,564,197				
CFDA 93.556	39,691				
CFDA 93.563	331,192				
CFDA 93.575	211,039				

Exhibit 4 (Continued)

Adminstering Agency	gency Audit		Crosscutting Findings		Grant
Entity CFDA Number	Total	Report Acceptable	Non- federal	Federal	Non- compliance
CFDA 93.576	177,530				
CFDA 93.596	196,011				
CFDA 93.600	1,449,231				
CFDA 93.645	14,024				
CFDA 93.671	38,715				
CFDA 93.210	3,262				
CFDA 93.237	679,521				
=	7,160,352				
WILKIN COUNTY		Yes	Yes		
CFDA 93.276	75,379				
WRIGHT COUNTY COMMUNITY ACTION		Yes	Yes		
CFDA 93.600	1,514,093				
_					
U.S DEPARTMENT OF HOMELAND SECU	RITY				
ALLINA HEALTH SYSTEM		Yes	Yes		
CFDA 97.067	29,166				
_					
ANOKA COUNTY COMM ACTION PRO	G INC	Yes	Yes		
CFDA 97.024	44,936				
=					
ARROWHEAD ECON OPPORTUNITY A	GCY	Yes			
CFDA 97.024	27,714				
CFDA 97.114 ARRA	220				
=	27,934				
BI-COUNTY COMM ACTION COUNCIL		Yes	Yes		
CFDA 97.024	50,461				
=					
CITY OF BEMIDJI		Yes	Yes		
CFDA 97.044	263,619				
=					
CITY OF BLOOMINGTON		Yes	Yes		
CFDA 97.036	54,221				
=					
CITY OF BROOTEN		Yes	Yes		
CFDA 97.044	44,508	- 40	- 45		

Exhibit 4 (Continued)

Adminstering Agency		Audit	Crosscutting Findings		Grant
Entity CFDA Number	Total A	Report Acceptable	Non- federal	Federal	Non- compliance
CITY OF BURNSVILLE		Yes			
CFDA 97.044	88,551				
CITY OF CLEARWATER		Yes	Yes		
CFDA 97.044	800				
CITY OF DULUTH		Yes	Yes		
CFDA 97.044	191,933				
CFDA 97.056	275,846 467,779				
CITY OF EAST GRAND FORKS		Yes	Yes		
CFDA 97.044	60,538				
CITY OF ELK RIVER		Yes			
CFDA 97.044	20,250				
CITY OF GLENWOOD		Yes	Yes	Yes	
CFDA 93.044	24,653				
CITY OF HARRIS		Yes	Yes	Yes	
CFDA 97.044	115,039				
CITY OF HAWLEY		Yes	Yes		
CFDA 97.044	95,643				
CITY OF INTERNATIONAL FALLS		Yes	Yes		
CFDA 97.090	65,511				
CITY OF MONTEVIDEO		Yes			
CFDA 97.044	56,715				
CITY OF MOORHEAD		Yes	Yes		
CFDA 97.044	48,827				
CITY OF ORTONVILLE		Yes	Yes		
CFDA 97.044	56,634				

Exhibit 4 (Continued)

Adminstering Agency		Audit	Crosscutting Findings		Grant
Entity CFDA Number	Total	Report Acceptable	Non- federal	Federal	Non- compliance
CITY OF PAYNESVILLE		Yes	Yes		
CFDA 97.044	61,614	103	103		
CITY OF PLYMOUTH		Yes	Yes		
CFDA 97.109	33,494				
CITY OF RICHFIELD		Yes	Yes		
CFDA 97.044	12,291				
CITY OF ROCHESTER		Yes			
CFDA 97.083 CFDA 97.036 CFDA 97.042	60,000 284,291 19,618				
CFDA 97.042 CFDA 97.044	53,280				
CITY OF STURGEON LAKE		Yes	Yes		
CFDA 97.044	153,090				
CITY OF THIEF RIVER FALLS		Yes			
CFDA 97.090	20,615				
CITY OF WHEATON		Yes	Yes	Yes	
CFDA 97.044	84,987				
CITY OF WILLMAR		Yes	Yes		
CFDA 97.044	889,510				
CITY OF WINONA		Yes			
CFDA 97.044	190,455				
CLEARWATER COUNTY		Yes	Yes		
CFDA 97.024	9,189				
DULUTH AIRPORT AUTHORITY		Yes	Yes		
CFDA 97.060	195,821				

Exhibit 4 (Continued)

Adminstering Agency		Audit		cutting lings	Grant
Entity CFDA Number	Total	Report Acceptable	Non- federal	Federal	Non- compliance
KITTSON COUNTY		Yes	Yes		
CFDA 97.067	23,073	i es	ies		
LE SUEUR COUNTY		Yes	Yes	Yes	
CFDA 97.024	4,800				
MAHUBE COMMUNITY COUNCIL		Yes			
CFDA 97.024	40,599				
MN VALLEY ACTION COUNCIL		Yes			
CFDA 97.024	20,589				
MOWER COUNTY		Yes	Yes		
CFDA 97.042	23,490				
NORTHWEST COMMUNITY ACTION I	NC	Yes			
CFDA 97.024	15,621				
OLMSTED COUNTY		Yes	Yes		
CFDA 97.024	805				
PRAIRIE FIVE COMM ACT CNL		Yes			
CFDA 97.024	1,774				
RAMSEY COUNTY		Yes	Yes		
CFDA 97.008	197,329				
SEMCAC INC		Yes			
CFDA 97.024	23,848				
SHERBURNE COUNTY		Yes	Yes		
CFDA 97.045	18,492				
ST LOUIS COUNTY		Yes	Yes		
CFDA 97.056	24,999				

Exhibit 4 (Continued)

Adminstering Agency		Audit	Crosscutting Findings		Grant
Entity CFDA Number	Total A	Report Acceptable	Non- federal	Federal	Non- compliance
STEVENS COUNTY		Yes	Yes		
CFDA 97.044	79,144	103	1 05		
SW MN OPPORTUNITY COUNCIL		Yes			
CFDA 97.024	19,464	103			
THREE RIVERS COMMUNITY ACTION	N, INC.	Yes			
CFDA 97.024	20,393				
TODD COUNTY		Yes	Yes		
CFDA 97.024	4,825				
WEST CENTRAL MN COMMUNITIES	ACTION	Yes			
CFDA 97.024	33,026				
WESTERN COMMUNITY ACTION INC		Yes			
CFDA 97.024	25,641				
WRIGHT COUNTY COMMUNITY ACT	TION	Yes	Yes		
CFDA 97.024	3,724				
S DEPARTMENT OF HOUSING & URB	AN DEVELOPM	<b>1ENT</b>			
AMHERST H. WILDER FOUNDATION	027.042	Yes	Yes		
CFDA 14.195 CFDA 14.317 ARRA	927,043 60,599				
CFDA 14.237 ARRA CFDA 14.235	1,594,750				
CFDA 14.191	73,785				
CFDA 14.103	134,921				
	2,791,098				
ANOKA COUNTY		Yes	Yes		
CFDA 14.218	1,512,689				
ANOKA COUNTY COMM ACTION PRO	OG INC	Yes	Yes		
CFDA 14.169	45,439				
ARROWHEAD ECON OPPORTUNITY A	AGCY	Yes			
CFDA 14.169	49,083				

## Exhibit 4 (Continued)

Adminstering Agency		Audit	Crosscutting Findings		Grant
Entity CFDA Number	Total	Report Acceptable	Non- federal	Federal	Non- compliance
CFDA 14.235	100,856				
=	149,939				
BECKER COUNTY		Yes	Yes		
CFDA 14.850	65,705				
CFDA 14.871	330,156				
CFDA 14.872	46,233				
=	442,094				
BI-COUNTY COMM ACTION COUNCIL		Yes	Yes		
CFDA 14.235	135,362				
CFDA 14.243	197,319				
_	332,681				
BLUE EARTH COUNTY		Yes	Yes		
CFDA 14.238	57,832				
=	<u> </u>				
BOIS FORTE RES BUS COMM		Yes	Yes		Yes
CFDA 14.867	1,090,655	1 65	1 00		1 05
=					
CAP OF SUBURBAN HENNEPIN		Yes	Yes		
CFDA 14.169	34,467	1 03	1 05		
=					
CITY OF BLOOMINGTON		Yes	Yes		
CFDA 14.850	39,698	1 03	1 05		
CFDA 14.872	45,568				
CFDA 14.871	4,141,023				
CFDA 14.218	504,869				
_	4,731,158				
= CITY OF CAMBRIDGE	· · · · · ·	Yes			
CFDA 14.850	79,120	1 03			
CFDA 14.872	29,431				
CFDA 14.871	296,895				
CFDA 14.871 CFDA 14.228	14,599				
C1 D11 1T.220	420,045				
= CITY OF DULUTH	-,-	Yes	Yes		
CFDA 14.218	3,094,391	1 68	1 68		
CFDA 14.218 CFDA 14.231	135,249				
CFDA 14.231 CFDA 14.239					
	943,058				
CFDA 14.401					
CFDA 14.401	128,500 4,301,198				

Exhibit 4 (Continued)

Adminstering Agency		Audit	Crosscutting Findings		Grant
Entity CFDA Number	Total	Report Acceptable	Non- federal	Federal	Non- compliance
CITY OF EAST GRAND FORKS		Yes	Yes		
CFDA 14.871	1,314,253				
CITY OF EDEN PRAIRIE		Yes	Yes		
CFDA 14.218	1,011,455				
CITY OF EVELETH		Yes	Yes	Yes	
CFDA 14.850	89,204				
CFDA 14.872	33,512 122,716				
CITY OF FARIBAULT		Yes			
CFDA 14.850	148,475				
CFDA 14.872	59,712				
	208,187				
CITY OF HUTCHINSON		Yes	Yes		
CFDA 14.850	163,962				
CFDA 14.872	117,920				
	281,882				
CITY OF MANKATO		Yes			
CFDA 14.850	173,387				
CFDA 14.871	2,296,650				
CFDA 14.872	350,912				
	2,820,949				
CITY OF MINNEAPOLIS		Yes	Yes		
CFDA 14.218	15,147,588				
CFDA 14.231	254,320				
CFDA 14.239	4,204,265				
CFDA 14.241	988,355				
CFDA 14.244	896,357				
CFDA 14.246	35,376				
CFDA 14.866 CFDA 14.900	176,444 2,039				
CFDA 14.900 CFDA 14.901	357,411				
CFDA 14.906	2,039				
CI DIT 11.700	22,064,194				
CITY OF MOORHEAD		Yes	Yes		
CFDA 14.218	27,584				

Exhibit 4 (Continued)

Adminstering Agency	g Agency Audit			cutting lings	Grant
Entity CFDA Number	Total	Report Acceptable	Non- federal	Federal	Non- compliance
CITY OF NEW ULM		Yes			
CFDA 14.850	62,985				
CFDA 14.871	381,757				
CFDA 14.872	132,116				
	576,858				
CITY OF OWATONNA		Yes	Yes	Yes	
CFDA 14.871	467,936				
CITY OF PLYMOUTH		Yes	Yes		
CFDA 14.871	3,289,295				
CFDA 14.218	398,226				
CFDA 14.181	107,018				
	3,794,539				
CITY OF RICHFIELD		Yes	Yes		
CFDA 14.871	1,410,027				
CITY OF ROCHESTER		Yes			
CFDA 14.218	550,217				
CITY OF ST CLOUD		Yes	Yes		
CFDA 14.218	525,201	1 05	1 05		
61 <i>5</i> 11 1.1. <b>2</b> 10					
CITY OF ST PAUL		Yes	Yes		
CFDA 14.218	8,667,909	1 03	1 05		
CFDA 14.231	338,726				
CFDA 14.246	300,641				
CFDA 14.251	148,500				
	9,455,776				
DAKOTA CO COMMUNITY DEVELPM	MT AGC	Yes			
CFDA 14.871	14,956,499	105			
CFDA 14.850	360,698				
CFDA 14.872	1,020,813				
CFDA 14.872 ARRA	20,818				
CFDA 14.169	42,340				
CFDA 14.238	159,519				
	16,560,687				
DAKOTA COUNTY		Yes	Yes		
CFDA 14.218	1,580,620				
CFDA 14.235	411,502				

Exhibit 4 (Continued)

Adminstering Agency Entity CEDA Number	m . 1	Audit		Crosscutting Findings	
CFDA Number	ty CFDA Number Total	Report Acceptable	Non- federal	Federal	Grant Non- compliance
CFDA 14.239	726,352 2,718,474				
FOND DU LAC BAND OF CHIPPEWA		Yes			Yes
CFDA 14.867	3,594,694				
GRANT COUNTY		Yes	Yes		
CFDA 14.238	51,919				
HENNEPIN COUNTY		Yes	Yes	Yes	
CFDA 14.218	3,426,807				
CFDA 14.231	123,771				
CFDA 14.235	1,062,621				
CFDA 14.238	185,344				
CFDA 14.239	2,461,984				
CFDA 14.900	489,449				
CFDA 14.901	1,389				
CFDA 14.905	2,595,856 10,347,221				
HRA OF CITY OF SAINT PAUL		Yes	Yes		
CFDA 14.169	47,539				
CFDA 14.238	48,010				
CFDA 14.239	1,002,484				
_	1,098,033				
KOOTASCA COMM ACTION INC		Yes	Yes		
CFDA 14.235	27,681				
LAKES & PINES COMM ACT COUNCIL		Yes			
CFDA 14.231 ===	31,395				
METROPOLITAN COUNCIL		Yes	Yes		
CFDA 14.238	1,776,985				
CFDA 14.850	256,795				
CFDA 14.871	47,482,793				
CFDA 14.872	167,567				
	49,684,140				
MILLE LACS BAND OF CHIPPEWA INDIA	ANS	Yes	Yes		
CFDA 14.862	127,063				
CFDA 14.867	1,272,166				
<u> </u>	1,399,229				

Exhibit 4 (Continued)

Adminstering Agency		Audit	Crosscutting Findings		Grant
Entity CFDA Number	Report Total Acceptable		Non- federal	Federal	Non- compliance
MPLS AMERICAN INDIAN CENTER, IN	IC	Yes	Yes		
CFDA 14.246	175,005				
NORTHWEST MN MULTI COUNTY HR	A	Yes			
CFDA 14.850	243,991				
CFDA 14.872	132,090				
CFDA 14.871	2,151,047				
	2,527,128				
OLMSTED COUNTY		Yes	Yes		
CFDA 14.238	131,152				
PERSPECTIVES INC		Yes			
CFDA 14.235	363,201				
CFDA 14.238	68,462				
	431,663				
RAMSEY COUNTY		Yes	Yes		
CFDA 14.218	1,361,713				
CFDA 14.235	419,589				
CFDA 14.900	3,176				
=	1,784,478				
RESOURCE INC		Yes		Yes	
CFDA 14.235	564,657				
RICE COUNTY		Yes	Yes		
CFDA 14.871	1,823,815				
SCOTT CARVER DAKOTA CAP AGENO	CV INC	Yes			
CFDA 14.235	55,680	103			
CFDA 14.233 CFDA 14.871	378,475				
CIDA 17.0/1	434,155				
-	434,133				
SCOTT COUNTY		Yes	Yes		
CFDA 14.238	135,346				
SSD 1 MINNEAPOLIS		Yes	Yes		
CFDA 14.244	50,000				
CFDA 14.218	75,680				
•	125,680				

Exhibit 4 (Continued)

Adminstering Agency		Audit	Crosscutting Findings		Grant	
Entity CFDA Number	Total	Report Acceptable	Non- federal	Federal	Non- compliance	
ST LOUIS COUNTY		Yes	Yes			
CFDA 14.218	2,629,008					
CFDA 14.231	119,927					
CFDA 14.239	1,006,033					
	3,754,968					
SW MN OPPORTUNITY COUNCIL		Yes				
CFDA 14.235	85,775					
=						
THREE RIVERS COMMUNITY ACTION	. INC.	Yes				
CFDA 14.235	293,749					
=						
TRI-COUNTY ACTION PROGRAM, INC		Yes				
CFDA 14.169	50,000					
=						
WASHINGTON COUNTY		Yes	Yes			
CFDA 14.218	728,010					
CFDA 14.239	250,523					
	978,533					
= WHITE EARTH RESERVATION	370,000	Yes				
CFDA 14.862	772,161	1 03				
CFDA 14.002	772,101					
YMCA OF METROPOLITAN MINNEAPO	OLIS	Yes	Yes			
CFDA 14.235	7,567	1 60	1 45			
=	7,507					
J.S DEPARTMENT OF INTERIOR						
ANOKA COUNTY		Yes	Yes			
CFDA 15.000	13,500					
=						
ARROWHEAD REG DEVELOP COMM		Yes	Yes			
CFDA 15.020	90,041					
CFDA 15.809	50,000					
=	140,041					
BOIS FORTE RES BUS COMM		Yes	Yes			
CFDA 15.224	3,273					
CFDA 15.638	59,841					
CFDA 15.904	72,768					
CFDA 15.922	2,616					
CFDA 15.022	2,039,279					
CFDA 15.033	474,776					

Exhibit 4 (Continued)

Adminstering Agency		Audit	Crosscutting Findings		Grant
Entity CFDA Number	DA Number Total	Report Acceptable	Non- federal	Federal	Non- compliance
CFDA 15.228	43,112 2,695,665				
BROWN NICOLLET HUMAN SERVICE	E BOAR	Yes	Yes		
CFDA 15.631	1,107				
CASS COUNTY		Yes	Yes		
CFDA 15.226	<u>273,227</u>				
CITY OF BEMIDJI		Yes	Yes		
CFDA 15.904	4,500				
CLAY COUNTY		Yes	Yes		
CFDA 15.608	25,000				
COOK COUNTY		Yes	Yes		
CFDA 15.226	188,474				
FOND DU LAC BAND OF CHIPPEWA		Yes			
CFDA 15.022	1,678,914				
CFDA 15.035	16,135				
CFDA 15.042	4,699,001				
CFDA 15.639	94,771 6,488,821				
ISD 0014 FRIDLEY		Yes	Yes	Yes	
CFDA 15.130	2,832				
ISD 0701 HIBBING		Yes	Yes	Yes	
CFDA 15.130	15,119				
ISD 2311 CLEARBROOK-GONVICK		Yes	Yes	Yes	
CFDA 15.130	13,640				
ITASCA COUNTY		Yes	Yes		
CFDA 15.226	361,037				

Exhibit 4 (Continued)

Adminstering Agency	Total	Audit	Crosscutting Findings		Grant
Entity CFDA Number		Report Acceptable	Non- federal	Federal	Non- compliance
KOOCHICHING COUNTY		Yes	Yes	Yes	
CFDA 15.226	9,457				
LAKE COUNTY		Yes	Yes		
CFDA 15.226	232,749				
MILLE LACS BAND OF CHIPPEWA	INDIANS	Yes	Yes		
CFDA 15.042	4,247,838				
CFDA 15.022	4,792,939				
CFDA 15.904	66,158				
	9,106,935				
MINNEAPOLIS PARK & RECREATION	ON BD	Yes	Yes		
CFDA 15.929	141,283				
PINE COUNTY		Yes	Yes		
CFDA 15.226	4,704	1 65	1 05		
61211 101 <b>22</b> 0					
ST LOUIS COUNTY		Yes	Yes		
CFDA 15.226	1,186,997				
WHITE EARTH RESERVATION		Yes			
CFDA 15.021	3,273,392				
CFDA 15.030	193,791				
CFDA 15.033	217,140				
CFDA 15.035	282,056				
CFDA 15.040	551,686				
CFDA 15.042	508,499				
CFDA 15.044	223,775				
CFDA 15.046	187,085				
CFDA 15.062	20,988				
CFDA 15.108	275,976				
CFDA 15.130	106,174				
CFDA 15.639	27,178				
CFDA 15.904	93,766				
CFDA 20.205	4,728,819				
CFDA 20.600	42,272				
CFDA 84.010	194,130				
CFDA 84.027	575,677				
CFDA 84.173	207,924				
CFDA 84.186	25,200				

Exhibit 4 (Continued)

Adminstering Agency		Audit	Crosscutting Findings		Grant
Entity CFDA Number	Total	Report Acceptable	Non- federal	Federal	Non- compliance
CFDA 84.318	6,200				
CFDA 84.336	70,619				
CFDA 84.358	5,400				
CFDA 15.047	276,929				
	12,094,676				
U.S DEPARTMENT OF JUSTICE					
ANOKA COUNTY		Yes	Yes		
CFDA 16.607	2,719				
CFDA 16.738	8,424				
	11,143				
BELTRAMI COUNTY		Yes	Yes		
CFDA 16.540	30,000	1 05	1 03		
CFDA 16.609	26,158				
CI DA 10.007	56,158				
BENTON COUNTY		Yes	Yes		
CFDA 16.606	8,980				
CFDA 16.607	2,988				
	11,968				
BLUE EARTH COUNTY		Yes	Yes		
CFDA 16.585	229,270				
BOIS FORTE RES BUS COMM		Yes	Yes		
CFDA 16.587	46,372				
CFDA 16.710	200,000				
	246,372				
CARVER COUNTY		Yes	Yes		
CFDA 16.607	1,725	1 03	1 03		
01511 10.007					
CACC COLDITY		<b>3</b> 7	3.7		
CASS COUNTY CFDA 16.607	2 (20	Yes	Yes		
CFDA 16.60/	3,638				
CHISAGO COUNTY		Yes	Yes		
CFDA 16.607	2,852				
	<del></del>				
CITY OF BLOOMINGTON		Yes	Yes		
CFDA 16.592	32,840				
CFDA 16.607	10,513				
	43,353				

Exhibit 4 (Continued)

Adminstering Agency		Audit	Crosscutting Findings		Grant
Entity CFDA Number	Total	Report Acceptable	Non- federal	Federal	Non- compliance
CITY OF BURNSVILLE		Yes			
CFDA 16.607	990	103			
CITY OF DULUTH		Yes	Yes		
CFDA 16.590	146,186				
CFDA 16.592	22,954				
CFDA 16.607	6,092				
CFDA 16.744	8,300				
	183,532				
CITY OF EAST GRAND FORKS		Yes	Yes		
CFDA 16.607	364				
CITY OF EDEN PRAIRIE		Yes	Yes		
CFDA 16.607	30,884				
CITY OF ELK RIVER		Yes			
CFDA 16.607	2,353				
CITY OF GLENWOOD		Yes	Yes	Yes	
CFDA 16.607	1,050				
CITY OF MINNEAPOLIS		Yes	Yes		
CFDA 16.590	365,548				
CFDA 16.710	52,344				
CFDA 16.737	405				
CFDA 16.753	7,908 426,205				
CITY OF OWATONNA		Yes	Yes	Yes	
CFDA 16.607	1,589				
CITY OF PLYMOUTH		Yes	Yes		
CFDA 16.607	2,368				
CITY OF RICHFIELD		Yes	Yes		
CFDA 16.607	2,644				

Exhibit 4 (Continued)

Adminstering Agency Entity CFDA Number	Total	Audit	Crosscutting Findings		Grant
		Report Acceptable	Non- federal	Federal	Non- compliance
CITY OF ROCHESTER		Yes			
CFDA 16.579	24,414				
CITY OF ST PAUL		Yes	Yes		
CFDA 16.320	212,019				
CFDA 16.543	395,375				
CFDA 16.560	89,382				
CFDA 16.580	39,417,062				
CFDA 16.590	74,687				
CFDA 16.607	10,664				
CFDA 16.710	210,370				
CFDA 16.737	116,561				
CFDA 16.738	465,542				
CFDA 16.742	46,418				
61211 101/ 1 <u>2</u>	41,038,080				
CITY OF WINONA		Yes			
CFDA 16.607	518	1 65			
01211 10000					
CLAY COUNTY		Yes	Yes		
CFDA 16.579	47,391				
CROW WING COUNTY		Yes	Yes		
CFDA 16.607	9,743				
CFDA 16.738	12,731				
	22,474				
DAKOTA COUNTY		Yes	Yes		
CFDA 16.710	1,419				
CFDA 16.606	49,283				
CFDA 16.579	110,596				
	161,298				
DOUGLAS COUNTY		Yes	Yes		
CFDA 16.607	455				
FOND DU LAC BAND OF CHIPPEWA		Yes			
CFDA 16.580	150,095				
CFDA 16.710	117,546				
CFDA 16.607	2,800				
CFDA 16.731	52,296				
	322,737				

Exhibit 4 (Continued)

Adminstering Agency		Audit	Crosscutting Findings		Grant	
Entity CFDA Number	Total	Report Acceptable	Non- federal	Federal	Non- compliance	
GOODHUE COUNTY		Yes	Yes			
CFDA 16.606	15,070					
CFDA 16.607	8,097					
	23,167					
HENNEPIN COUNTY		Yes	Yes	Yes		
CFDA 16.541	34,066					
CFDA 16.560	361,166					
CFDA 16.580	2,099,836					
CFDA 16.601	8,382					
CFDA 16.606	302,586					
CFDA 16.710	19,750					
CFDA 16.727	1,410					
CFDA 16.738	675,649					
CFDA 16.741	54,759					
CFDA 16.742	$\frac{12,737}{3,570,341}$					
ISD 0115 CASS LAKE - BENA		Yes	Yes			
CFDA 16.737	1,908					
ITASCA COUNTY		Yes	Yes			
CFDA 16.527	167,894					
CFDA 16.590	194,073					
CFDA 16.710	374,120					
CFDA 16.736	55,293					
	791,380					
JACKSON COUNTY		Yes	Yes	Yes		
CFDA 16.607	600	100	1 05	105		
25222 25007						
MC LEOD COUNTY		Yes	Yes			
CFDA 16.606	15,235					
MEEKER COUNTY		Yes	Yes			
CFDA 16.607	1,874					
MILLE LACS BAND OF CHIPPEWA	A INDIANS	Yes	Yes			
CFDA 16.710	138,844					
CFDA 16.608	27,053					
CFDA 16.731	25,746					

Exhibit 4 (Continued)

Adminstering Agency		Audit	Crosscutting Findings		Grant	
Entity CFDA Number	Total	Report Acceptable	Non- federal	Federal	Non- compliance	
CFDA 16.587	141,368 333,011					
MORRISON COUNTY		Yes	Yes			
CFDA 16.607	1,252					
MOWER COUNTY		Yes	Yes			
CFDA 16.527	107,248					
MPLS AMERICAN INDIAN CENTER, IN		Yes	Yes			
CFDA 16.736	88,898					
MPLS MEDICAL RESEARCH FOUNDA		Yes				
CFDA 16.582	201,385					
OLMSTED COUNTY		Yes	Yes			
CFDA 16.541	31,111					
CFDA 16.606	93,289					
-	124,400					
RAMSEY COUNTY		Yes	Yes			
CFDA 16.527	248,952					
CFDA 16.579	13,926					
CFDA 16.606	264,562 527,440					
SCOTT COUNTY		Yes	Yes			
CFDA 16.606	63,740					
CFDA 16.710	4,000					
	67,740					
ST LOUIS COUNTY		Yes	Yes			
CFDA 16.527	50,635					
CFDA 16.607	2,467					
CFDA 16.710	2,393 55,495					
STEARNS COUNTY		Yes	Yes			
CFDA 16.606	32,013					
CFDA 16.738	14,001					
_	46,014					

Exhibit 4 (Continued)

Adminstering Agency	Total	Audit Report Acceptable	Crosscutting Findings		Grant
Entity CFDA Number			Non- federal	Federal	Non- compliance
WABASHA COUNTY		Yes	Yes		
CFDA 16.607	1,050	1 65	1 00		
WADENA COUNTY		Yes	Yes		
CFDA 16.607	2,713				
WASHINGTON COUNTY		Yes	Yes		
CFDA 16.607	8,112				
CFDA 16.710	33,903 42,015				
WHITE EARTH RESERVATION		Yes			
CFDA 16.587	88,090				
CFDA 16.608	59,587				
CFDA 16.710	96,681				
CFDA 16.731	104,559				
CFDA 16.737	67,470				
	416,387				
U.S DEPARTMENT OF LABOR					
BI-COUNTY COMM ACTION COUNCIL		Yes	Yes		
CFDA 17.274 =	153,071				
BOIS FORTE RES BUS COMM		Yes	Yes		
CFDA 17.265	32,408	105	1 05		
=					
FOND DU LAC BAND OF CHIPPEWA		Yes			
CFDA 17.265	162,644				
MPLS AMERICAN INDIAN CENTER, INC		Yes	Yes		
CFDA 17.265	328,888				
RESOURCE INC		Yes		Yes	
CFDA 17.720	55,845	1 00		2 05	
CFDA 17.802	708,804				
CFDA 17.261	234,057				
CFDA 17.260	15,000				
_	1,013,706				

Exhibit 4 (Continued)

Adminstering Agency Entity CFDA Number  Total  Audit Report Acceptable Federal  Federal  U.S DEPARTMENT OF TRANSPORTATION  ARROWHEAD REG DEVELOP COMM CFDA 20.215  1,883,756  1,883,756	Non- compliance
ARROWHEAD REG DEVELOP COMM Yes Yes	-
CFDA 20.215	
BOIS FORTE RES BUS COMM Yes Yes	
CFDA 20.205 966	
CITY OF BLUE EARTH Yes	
CFDA 20.106 170,229	
CITY OF EAST GRAND FORKS Yes Yes	
CFDA 20.507 75,374	
CITY OF FARIBAULT Yes	
CFDA 20.106 215,670	
CITY OF MOORHEAD Yes Yes	
CFDA 20.507559,638	
CITY OF ROCHESTER Yes	
CFDA 20.507 <u>2,279,560</u>	
DULUTH TRANSIT AUTHORITY Yes Yes	Yes
CFDA 20.500 1,070,552	
CFDA 20.507 1,985,693 3,056,245	
HENNEPIN COUNTY Yes Yes Yes	
CFDA 20.514 373,586	
CFDA 20.601 81,423	
CFDA 20.608 54,395 509,404	
METROPOLITAN COUNCIL Yes Yes	
CFDA 20.205 512,128	
CFDA 20.500 37,690,247	
CFDA 20.507 73,314,354	
CFDA 20.516	
<u>112,884,362</u>	

Exhibit 4 (Continued)

Adminstering Agency		Audit	Crosscutting Findings		Grant	
Entity CFDA Number	Total	Report Acceptable	Non- federal	Federal	Non- compliance	
WHITE EARTH RESERVATION		Yes				
CFDA 20.500	617,361					
U.S DEPARTMENT OF TREASURY						
WEST CENTRAL MN COMMUNITIES A	ACTION	Yes				
CFDA 21.000	61,858					
U.S ENVIRONMENTAL PROTECTION AC	GENCY					
BOIS FORTE RES BUS COMM		Yes	Yes			
CFDA 66.034	121,872					
CFDA 66.424	623,401					
CFDA 66.473	50,868					
CFDA 66.605	569,067					
	1,365,208					
CITY OF BLUE EARTH		Yes				
CFDA 66.458	4,563					
CITY OF BRAINERD		Yes	Yes			
CFDA 66.458	1,965,098					
CITY OF DULUTH		Yes	Yes			
CFDA 66.818	56,347					
CITY OF MINNEAPOLIS		Yes	Yes			
CFDA 66.818	1,983					
CITY OF MOORHEAD		Yes	Yes			
CFDA 66.818	114,953					
CROW WING COUNTY		Yes	Yes			
CFDA 66.202	102,263					
FOND DU LAC BAND OF CHIPPEWA		Yes				
CFDA 66.605	507,938					
CFDA 66.034	140,055					
CFDA 66.463	2,976					
CFDA 66.473	10,048					

Exhibit 4 (Continued)

Adminstering Agency	Total	Audit	Crosscutting Findings		Grant
Entity CFDA Number		Report Acceptable	Non- federal	Federal	Non- compliance
CFDA 66.817	40,023				
CFDA 00.817	701,040				
HENNEPIN COUNTY		Yes	Yes	Yes	
CFDA 66.818	109,827				
ISD 0704 PROCTOR		Yes	Yes		
CFDA 66.951	44,446				
MILLE LACS BAND OF CHIPPEWA IN	IDIANS	Yes	Yes		
CFDA 66.001	78,373				
CFDA 66.605	370,386				
CFDA 66.473	1,225				
CFDA 66.808	1,463				
	451,447				
MINNEAPOLIS PARK & RECREATION	N BD	Yes	Yes		
CFDA 66.818	175				
SW MN HOUSING PARTNERSHIP		Yes	Yes		
CFDA 66.716	17,170				
TODD COUNTY		Yes	Yes		
CFDA 66.032	465				
WHITE EARTH RESERVATION		Yes			
CFDA 66.473	29,215				
CFDA 66.605	316,581 345,796				
U.S EQUAL EMPLOYMENT OPPORTUN		ON			
BOIS FORTE RES BUS COMM		Yes	Yes		
CFDA 30.009	26,000	2 00			
FOND DU LAC BAND OF CHIPPEWA		Yes			
CFDA 30.009	26,000				
WHITE EARTH RESERVATION		Yes			
CFDA 30.009	26,000				

Exhibit 4 (Continued)

Adminstering Agency	Total	Audit	Crosscutting Findings		Grant	
Entity CFDA Number		Report Acceptable	Non- federal	Federal	Non- compliance	
U.S NATIONAL ARCHIVES & RECORD A	DMINISTRATI	ON				
CITY OF ST CLOUD		Yes	Yes			
CFDA 15.929	19,489					
U.S NATIONAL ENDOWMENT FOR THE	ARTS & HUMA	ANITIES				
CITY OF ROCHESTER		Yes				
CFDA 45.025	5,100					
INTERMEDIATE SCHOOL DISTRICT 2	87	Yes				
CFDA 45.024	9,956					
U.S NATIONAL SCIENCE FOUNDATION						
FOND DU LAC BAND OF CHIPPEWA		Yes				
CFDA 47.050	2,388					
SSD 1 MINNEAPOLIS		Yes	Yes			
CFDA 47.076	89,051					
UNITED WAY OF AMERICA						
BIG STONE COUNTY		Yes	Yes			
CFDA 97.024	2,526					
BROWN COUNTY		Yes	Yes			
CFDA 97.024	1,600					
LAC QUI PARLE COUNTY		Yes	Yes			
CFDA 97.024	2,928					
MOWER COUNTY		Yes	Yes			
CFDA 97.024	1,500					
OTTERTAIL-WADENA COMM ACT CN	ICL	Yes	Yes			
CFDA 97.024	9,274					
SCOTT CARVER DAKOTA CAP AGEN		Yes				
CFDA 97.024	24,059					

Exhibit 4 (Continued)

Adminstering Agency Entity CFDA Number		Audit	Crosscutting Findings		Grant
	Total	Report Acceptable	Non- federal	Federal	Non- compliance
SECOND HARVEST HEARTLAND		Yes	Yes		
CFDA 97.024	5,141				
TRI-COUNTY ACTION PROGRAM, INC	C	Yes			
CFDA 97.024	53,000				
TRI-VALLEY OPPORTUNITY COUNCI	L INC	Yes			
CFDA 97.024	5,080				
YELLOW MEDICINE COUNTY		Yes	Yes		
CFDA 97.024	4,123				
UNIVERSITY OF ARKANSAS					
MPLS MEDICAL RESEARCH FOUNDA	TION	Yes			
CFDA 93.279	78,542				
UNIVERSITY OF CALIFORNIA					
MPLS MEDICAL RESEARCH FOUNDA	TION	Yes			
CFDA 93.847	106,781				
UNIVERSITY OF MEDICINE & DENTISTR	Y OF NEW JER	SEY			
MPLS MEDICAL RESEARCH FOUNDA	TION	Yes			
CFDA 93.839	24,629				
UNIVERSITY OF MINNESOTA					
ALLINA HEALTH SYSTEM		Yes	Yes		
CFDA 93.395	3,663				
CFDA 93.855	33,422				
	37,085				
AMHERST H. WILDER FOUNDATION		Yes	Yes		
CFDA 93.778	274,948				
FOND DU LAC BAND OF CHIPPEWA		Yes			
CFDA 10.500	816				
CFDA 84.310	18,712				
CI D11 01.510					

Exhibit 4 (Continued)

Adminstering Agency		Audit Report Acceptable	Crosscutting Findings		Grant
Entity CFDA Number	Total		Non- federal	Federal	Non- compliance
MN CHILD CARE RESOURCE & RE	EFERRAL	Yes			
CFDA 84.349	13,682				
MPLS MEDICAL RESEARCH FOUN	IDATION	Yes			
CFDA 93.856	66,674				
CFDA 93.865	117,259				
CFDA 93.855	236,114				
CFDA 93.361	226				
CFDA 93.279	454,835				
CFDA 93.849	113,805				
CFDA 93.121	188,081				
CFDA 93.837	10,265				
CFDA 93.389	2,998				
CFDA 93.000	10,000				
CFDA 12.420	159,011				
CFDA 10.561	99,093				
	1,458,361				
DED CDE CTIVE CINC		37			
PERSPECTIVES INC	2 422	Yes			
CFDA 93.279	2,432				
SSD 1 MINNEAPOLIS		Yes	Yes		
CFDA 84.324	20,015				
UNIVERSITY OF NORTH CAROLINA					
PACER CENTER, INC		Yes			
CFDA 84.326	18,000	100			
UNIVERSITY OF OFFICE					
UNIVERSITY OF OREGON					
PACER CENTER, INC	- A	Yes			
CFDA 84.324	13,665				
UNIVERSITY OF VERMONT					
PACER CENTER, INC		Yes			
CFDA 84.324	35,000				
UNIVERSITY OF WISCONSIN					
ALLINA HEALTH SYSTEM		Yes	Yes		
CFDA 93.301	8,498	1 68	1 65		
CFDA 75.501					

Exhibit 4 (Continued)

Adminstering Agency		Audit	Crosscutting Findings		Grant
Entity CFDA Number		Report	Non-		Non- compliance
	Total	Acceptable	federal	Federal	
UPPER MN VALLEY REG DEVELOP COM	ММ				
PRAIRIE FIVE COMM ACT CNL		Yes			
CFDA 10.558	336,647				
CFDA 93.633	213,153				
CFDA 93.052	30,709				
	580,509				
WAKE FOREST UNIVERSITY					
MPLS MEDICAL RESEARCH FOUND	ATION	Yes			
CFDA 93.399	2,743				
WASECA COUNTY  MN VALLEY ACTION COUNCIL		Yes			
CFDA 10.551	9,284	1 65			
CFDA 93.558	156,484				
CIDA 93.336	165,768				
WATONWAN COUNTY					
MN VALLEY ACTION COUNCIL		Yes			
CFDA 10.551	3,393				
CFDA 93.558	83,411				
	86,804				
WEST CENTRAL AREA AGENCY ON AG	ING				
DOUGLAS COUNTY		Yes	Yes		
CFDA 93.044	31,500				
OTTER TAIL COUNTY		Yes	Yes		
CFDA 93.044	47,500				
POPE COUNTY		Yes	Yes		
CFDA 93.044	16,450				
WEST CENTRAL MN COMMUNITIES		Yes			
CFDA 93.044	1,313				
CFDA 93.043	3,356				
CFDA 93.044	18,669				
	23,338				
WILKIN COUNTY		Yes	Yes		
CFDA 93.044	15,250				

Exhibit 4 (Continued)

Entity   CFDA Number	Adminstering Agency	Total		Crosscutting Findings		Grant
CAP OF SUBURBAN HENNEPIN   Yes   Yes   Yes   CFDA 93.602   46,750   46,750	Entity				Federal	
CFDA 93.602	WEST CENTRAL MN COMMUNITIES ACT	ΓΙΟΝ				
WEST CENTRAL MN EMS CORPORATION   DOUGLAS COUNTY	CAP OF SUBURBAN HENNEPIN		Yes	Yes		
DOUGLAS COUNTY	CFDA 93.602	46,750				
CFDA 97.047 CFDA 97.067  38,254  50,504  OTTER TAIL COUNTY CFDA 97.067  25,000  STEVENS COUNTY CFDA 97.067  25,526  TRAVERSE COUNTY CFDA 97.067  27,629  WILKIN COUNTY CFDA 97.067  27,629  WILKIN COUNTY CFDA 97.067  15,012  WEST METRO EDUCATION PROGRAM ISD 0280 RICHFIELD CFDA 84.361  26,450  WHITE EARTH RESERVATION ISD 0025 PINE POINT (PONSFORD) CFDA 15.130  1,566  WILLMAR HRA HEARTLAND COMMUNITY ACTION AGCY CFDA 14.181 CFDA 14.872  26,756 CFDA 14.872  26,756 CFDA 14.872  39,549  WRIGHT VOCATIONAL CENTER ISD 0742 ST CLOUD Yes Yes Yes Yes Yes Yes	WEST CENTRAL MN EMS CORPORATION	N				
STEVENS COUNTY	DOUGLAS COUNTY		Yes	Yes		
S0,504   Yes   Y	CFDA 97.047	12,250				
OTTER TAIL COUNTY CFDA 97.067  25,000  STEVENS COUNTY CFDA 97.067  25,526  TRAVERSE COUNTY CFDA 97.067  27,629  WILKIN COUNTY CFDA 97.067  15,012  WEST METRO EDUCATION PROGRAM ISD 0280 RICHFIELD CFDA 84.361  26,450  WHITE EARTH RESERVATION ISD 0025 PINE POINT (PONSFORD) CFDA 15.130  WHITE ARTHA RESERVATION ISD 0025 PINE POINT (PONSFORD) CFDA 14.181 CFDA 14.181 CFDA 14.181 CFDA 14.181 CFDA 14.872  39,549  WRIGHT VOCATIONAL CENTER ISD 0742 ST CLOUD  Yes Yes Yes Yes Yes Yes Yes Yes Yes Ye	CFDA 97.067	38,254				
STEVENS COUNTY		50,504				
STEVENS COUNTY	OTTER TAIL COUNTY		Ves	Ves		
STEVENS COUNTY CFDA 97.067  25,526  TRAVERSE COUNTY CFDA 97.067  WILKIN COUNTY TCFDA 97.067  WEST METRO EDUCATION PROGRAM ISD 0280 RICHFIELD CFDA 84.361  WHITE EARTH RESERVATION ISD 0025 PINE POINT (PONSFORD) CFDA 15.130  WILLMAR HRA HEARTLAND COMMUNITY ACTION AGCY CFDA 14.181 CFDA 14.872  12,793 39,549  WRIGHT VOCATIONAL CENTER ISD 0742 ST CLOUD  Yes Yes Yes Yes Yes Yes Yes Yes Yes Ye		25 000	103	105		
TRAVERSE COUNTY Yes Yes Yes  CFDA 97.067 27,629  WILKIN COUNTY Yes Yes Yes  CFDA 97.067 15,012  WEST METRO EDUCATION PROGRAM  ISD 0280 RICHFIELD Yes  CFDA 84.361 26,450  WHITE EARTH RESERVATION  ISD 0025 PINE POINT (PONSFORD) Yes Yes Yes  CFDA 15.130 1,566  WILLMAR HRA  HEARTLAND COMMUNITY ACTION AGCY  CFDA 14.181 26,756  CFDA 14.872 12,793 39,549  WRIGHT VOCATIONAL CENTER  ISD 0742 ST CLOUD Yes Yes Yes						
TRAVERSE COUNTY CFDA 97.067  27,629  WILKIN COUNTY CFDA 97.067  15,012  WEST METRO EDUCATION PROGRAM  ISD 0280 RICHFIELD CFDA 84.361  26,450  WHITE EARTH RESERVATION  ISD 0025 PINE POINT (PONSFORD) CFDA 15.130  1,566  WILLMAR HRA  HEARTLAND COMMUNITY ACTION AGCY CFDA 14.181 CFDA 14.872  12,793 39,549  WRIGHT VOCATIONAL CENTER  ISD 0742 ST CLOUD Yes Yes Yes Yes Yes Yes	STEVENS COUNTY		Yes	Yes		
WILKIN COUNTY	CFDA 97.067	25,526				
WILKIN COUNTY						
WILKIN COUNTY CFDA 97.067  15,012  WEST METRO EDUCATION PROGRAM  ISD 0280 RICHFIELD CFDA 84.361  26,450  WHITE EARTH RESERVATION ISD 0025 PINE POINT (PONSFORD) CFDA 15.130  1,566  WILLMAR HRA  HEARTLAND COMMUNITY ACTION AGCY CFDA 14.181 CFDA 14.181 CFDA 14.872  12,793 39,549  WRIGHT VOCATIONAL CENTER ISD 0742 ST CLOUD  Yes Yes Yes Yes Yes Yes	TRAVERSE COUNTY		Yes	Yes		
STATE   STAT	CFDA 97.067	27,629				
STATE   STAT						
WEST METRO EDUCATION PROGRAM  ISD 0280 RICHFIELD Yes  CFDA 84.361 26,450  WHITE EARTH RESERVATION  ISD 0025 PINE POINT (PONSFORD) Yes Yes Yes  CFDA 15.130 1,566  WILLMAR HRA  HEARTLAND COMMUNITY ACTION AGCY Yes  CFDA 14.181 26,756  CFDA 14.872 12,793 39,549  WRIGHT VOCATIONAL CENTER  ISD 0742 ST CLOUD Yes Yes	WILKIN COUNTY		Yes	Yes		
WEST METRO EDUCATION PROGRAM  ISD 0280 RICHFIELD Yes  CFDA 84.361 26,450  WHITE EARTH RESERVATION  ISD 0025 PINE POINT (PONSFORD) Yes Yes Yes  CFDA 15.130 1,566  WILLMAR HRA  HEARTLAND COMMUNITY ACTION AGCY Yes  CFDA 14.181 26,756  CFDA 14.872 12,793 39,549  WRIGHT VOCATIONAL CENTER  ISD 0742 ST CLOUD Yes Yes	CFDA 97.067	15,012				
ISD 0280 RICHFIELD		<u> </u>				
ISD 0280 RICHFIELD	WEST METRO EDUCATION PROGRAM					
### CFDA 84.361 ### 26,450 ### WHITE EARTH RESERVATION  ISD 0025 PINE POINT (PONSFORD) Yes Yes Yes Yes CFDA 15.130 ### 1,566 #			Yes			
WHITE EARTH RESERVATION  ISD 0025 PINE POINT (PONSFORD) Yes Yes Yes  CFDA 15.130 1,566  WILLMAR HRA  HEARTLAND COMMUNITY ACTION AGCY Yes  CFDA 14.181 26,756  CFDA 14.872 12,793 39,549  WRIGHT VOCATIONAL CENTER  ISD 0742 ST CLOUD Yes Yes		26,450				
ISD 0025 PINE POINT (PONSFORD)   Yes   Yes   Yes						
### CFDA 15.130 ### 1,566  #### WILLMAR HRA  HEARTLAND COMMUNITY ACTION AGCY Yes  CFDA 14.181	WHITE EARTH RESERVATION					
### CFDA 15.130 ### 1,566  #### WILLMAR HRA  HEARTLAND COMMUNITY ACTION AGCY Yes  CFDA 14.181	ISD 0025 PINE POINT (PONSFORD)		Yes	Yes	Yes	
HEARTLAND COMMUNITY ACTION AGCY  CFDA 14.181  CFDA 14.872  12,793  39,549  WRIGHT VOCATIONAL CENTER  ISD 0742 ST CLOUD  Yes  Yes  Yes		1,566				
HEARTLAND COMMUNITY ACTION AGCY  CFDA 14.181  CFDA 14.872  12,793  39,549  WRIGHT VOCATIONAL CENTER  ISD 0742 ST CLOUD  Yes  Yes  Yes						
CFDA 14.181 26,756 CFDA 14.872 12,793 39,549  WRIGHT VOCATIONAL CENTER ISD 0742 ST CLOUD Yes Yes	WILLMAR HRA					
CFDA 14.872	HEARTLAND COMMUNITY ACTION .	AGCY	Yes			
WRIGHT VOCATIONAL CENTER ISD 0742 ST CLOUD Yes Yes	CFDA 14.181	26,756				
WRIGHT VOCATIONAL CENTER ISD 0742 ST CLOUD Yes Yes	CFDA 14.872	12,793				
ISD 0742 ST CLOUD Yes Yes		39,549				
	WRIGHT VOCATIONAL CENTER					
CFDA 84.048 84,312	ISD 0742 ST CLOUD		Yes	Yes		
,	CFDA 84.048	84,312				

Exhibit 4 (Continued)

Adminstering Agency		Audit Report Acceptable	Crosscutting Findings		Grant
Entity CFDA Number	Total		Non- federal	Federal	Non- compliance
ISD 0745 ALBANY		Yes	Yes		
CFDA 84.048	7,694				
Grand Total	2,243,184,580				

#### **EXHIBIT 5**

#### NONFEDERAL CROSSCUTTING FINDINGS

The following exhibit is a summary of nonfederal crosscutting findings by subrecipient entity. A nonfederal crosscutting finding is a finding that does not pertain to federal programs. The finding is reported in the independent auditor's report on internal control over financial reporting based on an audit of financial statements performed in accordance with government auditing standards or noncompliance with Minnesota statutes. This exhibit is a complement to Exhibit 4 as it categorizes the crosscutting findings. Findings are classified into one of the following categories:

- Financial reporting (including audit adjustments and prior period restatements)
- Cash management/revenues (receivables, investments, etc.)
- Expenditures (purchasing, payroll, etc.)
- Capital assets
- State and local compliance (claims and disbursements, contracting and bidding, deposits and investments, public indebtedness, conflicts of interest, other)
- Security for bank deposits
- Segregation of duties
- General administration, adequacy/propriety of procedures

The resolution of crosscutting findings is the responsibility of the administering agency.

This page left blank intentionally.

#### Exhibit 5

# State of Minnesota Office of the State Auditor Statewide Single Audit

### Summary of Nonfederal Crosscutting Findings by Agency Type For the Year Ended June 30, 2009

#### **CITIES**

#### CITY OF ALBANY

Internal Control/Management Findings Segregation of Duties

#### CITY OF ALBERT LEA

Internal Control/Management Findings
General Administration - Adequacy/Propriety of Procedures

#### CITY OF ANNANDALE

Internal Control/Management Findings
Financial Reporting
Cash Management/Revenues
State and Local Compliance
Security for Bank Deposits
Segregation of Duties

#### CITY OF AURORA

Internal Control/Management Findings Financial Reporting Segregation of Duties

#### CITY OF BARRETT

Internal Control/Management Findings Financial Reporting State and Local Compliance Segregation of Duties

#### CITY OF BEAVER BAY

Internal Control/Management Findings
State and Local Compliance
Segregation of Duties
General Administration - Adequacy/Propriety of Procedures

#### CITY OF BEMIDJI

Internal Control/Management Findings Financial Reporting

#### CITY OF BLOOMINGTON

Internal Control/Management Findings Financial Reporting

#### CITY OF BRAINERD

Internal Control/Management Findings Financial Reporting Segregation of Duties

## State of Minnesota Office of the State Auditor Statewide Single Audit

### Summary of Nonfederal Crosscutting Findings by Agency Type For the Year Ended June 30, 2009

#### **CITIES (continued)**

#### CITY OF BROOTEN

Internal Control/Management Findings Financial Reporting Segregation of Duties

#### CITY OF BUFFALO

Internal Control/Management Findings Financial Reporting State and Local Compliance

#### CITY OF CLEARWATER

Internal Control/Management Findings Financial Reporting Segregation of Duties

#### CITY OF COLD SPRING

Internal Control/Management Findings
Financial Reporting
State and Local Compliance
Segregation of Duties

#### CITY OF DALTON

Internal Control/Management Findings
Financial Reporting
Cash Management/Revenues
Security for Bank Deposits
Segregation of Duties

#### CITY OF DASSEL

Internal Control/Management Findings Financial Reporting Segregation of Duties

#### CITY OF DULUTH

Internal Control/Management Findings
State and Local Compliance
Segregation of Duties
General Administration - Adequacy/Propriety of Procedures

#### CITY OF EAST GRAND FORKS

Internal Control/Management Findings Security for Bank Deposits

#### CITY OF EDEN PRAIRIE

Internal Control/Management Findings
State and Local Compliance

## State of Minnesota Office of the State Auditor Statewide Single Audit

### Summary of Nonfederal Crosscutting Findings by Agency Type For the Year Ended June 30, 2009

#### **CITIES (continued)**

#### CITY OF ELIZABETH

Internal Control/Management Findings

Financial Reporting

State and Local Compliance

Segregation of Duties

General Administration - Adequacy/Propriety of Procedures

#### CITY OF EVELETH

Internal Control/Management Findings

Financial Reporting

Segregation of Duties

#### CITY OF FORADA

Internal Control/Management Findings

Financial Reporting

Segregation of Duties

#### CITY OF GLENWOOD

Internal Control/Management Findings

Financial Reporting

State and Local Compliance

Security for Bank Deposits

Segregation of Duties

#### CITY OF GOODVIEW

Internal Control/Management Findings

Financial Reporting

Segregation of Duties

#### CITY OF GROVE CITY

Internal Control/Management Findings

Financial Reporting

Segregation of Duties

#### CITY OF HANCOCK

Internal Control/Management Findings

Financial Reporting

Segregation of Duties

#### CITY OF HARRIS

Internal Control/Management Findings

Financial Reporting

Segregation of Duties

#### CITY OF HAWLEY

Internal Control/Management Findings

Financial Reporting

## State of Minnesota Office of the State Auditor Statewide Single Audit

### Summary of Nonfederal Crosscutting Findings by Agency Type For the Year Ended June 30, 2009

#### **CITIES (continued)**

#### CITY OF HENDERSON

Internal Control/Management Findings Financial Reporting State and Local Compliance Segregation of Duties

#### CITY OF HUTCHINSON

Internal Control/Management Findings Security for Bank Deposits

#### CITY OF INTERNATIONAL FALLS

Internal Control/Management Findings
Financial Reporting
Capital Assets
State and Local Compliance
Security for Bank Deposits
Segregation of Duties

#### CITY OF LE SUEUR

Internal Control/Management Findings Financial Reporting State and Local Compliance

#### CITY OF LUVERNE

Internal Control/Management Findings
State and Local Compliance

#### CITY OF MAHNOMEN

Internal Control/Management Findings Financial Reporting Segregation of Duties

#### CITY OF MINNEAPOLIS

Internal Control/Management Findings
Financial Reporting
Cash Management/Revenues
Expenditures
General Administration - Adequacy/Propriety of Procedures

#### CITY OF MOORHEAD

Internal Control/Management Findings Financial Reporting Segregation of Duties

#### CITY OF NEW PRAGUE

Internal Control/Management Findings
Financial Reporting
State and Local Compliance
Segregation of Duties

## State of Minnesota Office of the State Auditor Statewide Single Audit

### Summary of Nonfederal Crosscutting Findings by Agency Type For the Year Ended June 30, 2009

#### **CITIES (continued)**

#### CITY OF NEW YORK MILLS

Internal Control/Management Findings Financial Reporting Segregation of Duties

#### CITY OF ORTONVILLE

Internal Control/Management Findings Financial Reporting Segregation of Duties

#### CITY OF OWATONNA

Internal Control/Management Findings Financial Reporting Segregation of Duties

#### CITY OF PAYNESVILLE

Internal Control/Management Findings
Financial Reporting
State and Local Compliance
Security for Bank Deposits
Segregation of Duties

#### CITY OF PELICAN RAPIDS

Internal Control/Management Findings Financial Reporting

#### CITY OF PLYMOUTH

Internal Control/Management Findings State and Local Compliance

#### CITY OF RICHFIELD

Internal Control/Management Findings State and Local Compliance

#### CITY OF ST CLOUD

Internal Control/Management Findings Segregation of Duties

#### CITY OF ST HILAIRE

Internal Control/Management Findings
State and Local Compliance
Security for Bank Deposits
General Administration - Adequacy/Propriety of Procedures

#### CITY OF ST PAUL

Internal Control/Management Findings
Financial Reporting
Cash Management/Revenues
General Administration - Adequacy/Propriety of Procedures

## State of Minnesota Office of the State Auditor Statewide Single Audit

### Summary of Nonfederal Crosscutting Findings by Agency Type For the Year Ended June 30, 2009

#### **CITIES (continued)**

#### CITY OF STURGEON LAKE

Internal Control/Management Findings Segregation of Duties

#### CITY OF TAYLORS FALLS

Internal Control/Management Findings

Financial Reporting

State and Local Compliance

Security for Bank Deposits

Segregation of Duties

#### CITY OF TWIN VALLEY

Internal Control/Management Findings

Financial Reporting

Segregation of Duties

General Administration - Adequacy/Propriety of Procedures

#### CITY OF WADENA

Internal Control/Management Findings

Financial Reporting

Segregation of Duties

#### CITY OF WHEATON

Internal Control/Management Findings

**Financial Reporting** 

Security for Bank Deposits

Segregation of Duties

#### CITY OF WILLMAR

Internal Control/Management Findings

**Financial Reporting** 

#### COUNTIES

#### AITKIN COUNTY

Internal Control/Management Findings

Financial Reporting

**Expenditures** 

Segregation of Duties

General Administration - Adequacy/Propriety of Procedures

#### ANOKA COUNTY

Internal Control/Management Findings

Financial Reporting

#### BECKER COUNTY

Internal Control/Management Findings

Segregation of Duties

## State of Minnesota Office of the State Auditor Statewide Single Audit

### Summary of Nonfederal Crosscutting Findings by Agency Type For the Year Ended June 30, 2009

#### **COUNTIES** (continued)

#### **BELTRAMI COUNTY**

Internal Control/Management Findings

Financial Reporting

Cash Management/Revenues

Segregation of Duties

General Administration - Adequacy/Propriety of Procedures

#### BENTON COUNTY

Internal Control/Management Findings

Financial Reporting

Cash Management/Revenues

**Expenditures** 

Segregation of Duties

#### **BIG STONE COUNTY**

Internal Control/Management Findings

Financial Reporting

**Expenditures** 

State and Local Compliance

Segregation of Duties

General Administration - Adequacy/Propriety of Procedures

#### **BLUE EARTH COUNTY**

Internal Control/Management Findings

Financial Reporting

#### **BROWN COUNTY**

Internal Control/Management Findings

**Financial Reporting** 

#### **CARLTON COUNTY**

Internal Control/Management Findings

Financial Reporting

Expenditures

Capital Assets

State and Local Compliance

Security for Bank Deposits

Segregation of Duties

General Administration - Adequacy/Propriety of Procedures

#### CARVER COUNTY

Internal Control/Management Findings

## State of Minnesota Office of the State Auditor Statewide Single Audit

### Summary of Nonfederal Crosscutting Findings by Agency Type For the Year Ended June 30, 2009

#### **COUNTIES** (continued)

#### CASS COUNTY

Internal Control/Management Findings

Financial Reporting

**Expenditures** 

State and Local Compliance

Segregation of Duties

General Administration - Adequacy/Propriety of Procedures

#### CHIPPEWA COUNTY

Internal Control/Management Findings

Financial Reporting

**Expenditures** 

Capital Assets

State and Local Compliance

Segregation of Duties

General Administration - Adequacy/Propriety of Procedures

#### CHISAGO COUNTY

Internal Control/Management Findings

Expenditures

State and Local Compliance

Segregation of Duties

General Administration - Adequacy/Propriety of Procedures

#### CLAY COUNTY

Internal Control/Management Findings

Financial Reporting

Cash Management/Revenues

Segregation of Duties

General Administration - Adequacy/Propriety of Procedures

#### CLEARWATER COUNTY

Internal Control/Management Findings

State and Local Compliance

Security for Bank Deposits

Segregation of Duties

General Administration - Adequacy/Propriety of Procedures

#### COOK COUNTY

Internal Control/Management Findings

Financial Reporting

State and Local Compliance

Segregation of Duties

## State of Minnesota Office of the State Auditor Statewide Single Audit

### Summary of Nonfederal Crosscutting Findings by Agency Type For the Year Ended June 30, 2009

#### **COUNTIES** (continued)

#### COTTONWOOD COUNTY

Internal Control/Management Findings

**Financial Reporting** 

Capital Assets

State and Local Compliance

Segregation of Duties

General Administration - Adequacy/Propriety of Procedures

#### CROW WING COUNTY

Internal Control/Management Findings

Security for Bank Deposits

General Administration - Adequacy/Propriety of Procedures

#### DAKOTA COUNTY

Internal Control/Management Findings

General Administration - Adequacy/Propriety of Procedures

#### DODGE COUNTY

Internal Control/Management Findings

**Financial Reporting** 

Cash Management/Revenues

State and Local Compliance

Segregation of Duties

#### DOUGLAS COUNTY

Internal Control/Management Findings

Financial Reporting

State and Local Compliance

Segregation of Duties

#### **FARIBAULT COUNTY**

Internal Control/Management Findings

Financial Reporting

Capital Assets

State and Local Compliance

General Administration - Adequacy/Propriety of Procedures

#### FILLMORE COUNTY

Internal Control/Management Findings

Financial Reporting

#### FREEBORN COUNTY

Internal Control/Management Findings

Financial Reporting

Cash Management/Revenues

**Expenditures** 

State and Local Compliance

Segregation of Duties

## State of Minnesota Office of the State Auditor Statewide Single Audit

## Summary of Nonfederal Crosscutting Findings by Agency Type For the Year Ended June 30, 2009

#### **COUNTIES** (continued)

#### GOODHUE COUNTY

Internal Control/Management Findings

Financial Reporting

**Expenditures** 

State and Local Compliance

Segregation of Duties

#### **GRANT COUNTY**

Internal Control/Management Findings

Financial Reporting

Cash Management/Revenues

Expenditures

Capital Assets

State and Local Compliance

Security for Bank Deposits

Segregation of Duties

General Administration - Adequacy/Propriety of Procedures

#### HENNEPIN COUNTY

Internal Control/Management Findings

**Expenditures** 

#### HOUSTON COUNTY

Internal Control/Management Findings

Financial Reporting

Cash Management/Revenues

Expenditures

Capital Assets

State and Local Compliance

Segregation of Duties

General Administration - Adequacy/Propriety of Procedures

#### **HUBBARD COUNTY**

Internal Control/Management Findings

Financial Reporting

Segregation of Duties

General Administration - Adequacy/Propriety of Procedures

#### ISANTI COUNTY

Internal Control/Management Findings

**Expenditures** 

Segregation of Duties

## State of Minnesota Office of the State Auditor Statewide Single Audit

### Summary of Nonfederal Crosscutting Findings by Agency Type For the Year Ended June 30, 2009

#### **COUNTIES** (continued)

#### ITASCA COUNTY

Internal Control/Management Findings

Financial Reporting

Capital Assets

State and Local Compliance

Security for Bank Deposits

Segregation of Duties

General Administration - Adequacy/Propriety of Procedures

#### JACKSON COUNTY

Internal Control/Management Findings

Financial Reporting

General Administration - Adequacy/Propriety of Procedures

#### KANABEC COUNTY

Internal Control/Management Findings

Financial Reporting

Cash Management/Revenues

**Expenditures** 

State and Local Compliance

Segregation of Duties

General Administration - Adequacy/Propriety of Procedures

#### KANDIYOHI COUNTY

Internal Control/Management Findings

Financial Reporting

Capital Assets

State and Local Compliance

Segregation of Duties

General Administration - Adequacy/Propriety of Procedures

#### KITTSON COUNTY

Internal Control/Management Findings

Financial Reporting

Segregation of Duties

#### KOOCHICHING COUNTY

Internal Control/Management Findings

Financial Reporting

Security for Bank Deposits

Segregation of Duties

#### LAC QUI PARLE COUNTY

Internal Control/Management Findings

Financial Reporting

State and Local Compliance

Segregation of Duties

## State of Minnesota Office of the State Auditor Statewide Single Audit

### Summary of Nonfederal Crosscutting Findings by Agency Type For the Year Ended June 30, 2009

#### **COUNTIES** (continued)

#### LAKE COUNTY

Internal Control/Management Findings

Financial Reporting

**Expenditures** 

Capital Assets

Security for Bank Deposits

Segregation of Duties

General Administration - Adequacy/Propriety of Procedures

#### LAKE OF THE WOODS COUNTY

Internal Control/Management Findings

State and Local Compliance

Security for Bank Deposits

Segregation of Duties

#### LE SUEUR COUNTY

Internal Control/Management Findings

Financial Reporting

Security for Bank Deposits

General Administration - Adequacy/Propriety of Procedures

#### LINCOLN COUNTY

Internal Control/Management Findings

Financial Reporting

Segregation of Duties

General Administration - Adequacy/Propriety of Procedures

#### LYON COUNTY

Internal Control/Management Findings

Financial Reporting

Expenditures

Segregation of Duties

General Administration - Adequacy/Propriety of Procedures

#### MAHNOMEN COUNTY

Internal Control/Management Findings

Financial Reporting

**Expenditures** 

State and Local Compliance

Segregation of Duties

General Administration - Adequacy/Propriety of Procedures

#### MARSHALL COUNTY

Internal Control/Management Findings

**Financial Reporting** 

#### MC LEOD COUNTY

Internal Control/Management Findings

## State of Minnesota Office of the State Auditor Statewide Single Audit

### Summary of Nonfederal Crosscutting Findings by Agency Type For the Year Ended June 30, 2009

#### **COUNTIES** (continued)

#### MEEKER COUNTY

Internal Control/Management Findings

State and Local Compliance

Segregation of Duties

General Administration - Adequacy/Propriety of Procedures

#### MILLE LACS COUNTY

Internal Control/Management Findings

Financial Reporting

**Expenditures** 

Security for Bank Deposits

Segregation of Duties

General Administration - Adequacy/Propriety of Procedures

#### MORRISON COUNTY

Internal Control/Management Findings

Segregation of Duties

#### MOWER COUNTY

Internal Control/Management Findings

Financial Reporting

Cash Management/Revenues

State and Local Compliance

Segregation of Duties

General Administration - Adequacy/Propriety of Procedures

#### MURRAY COUNTY

Internal Control/Management Findings

Financial Reporting

Segregation of Duties

General Administration - Adequacy/Propriety of Procedures

#### NICOLLET COUNTY

Internal Control/Management Findings

Financial Reporting

State and Local Compliance

General Administration - Adequacy/Propriety of Procedures

#### **NOBLES COUNTY**

Internal Control/Management Findings

Financial Reporting

Cash Management/Revenues

Expenditures

Segregation of Duties

## State of Minnesota Office of the State Auditor Statewide Single Audit

### Summary of Nonfederal Crosscutting Findings by Agency Type For the Year Ended June 30, 2009

#### **COUNTIES** (continued)

#### NORMAN COUNTY

Internal Control/Management Findings

Financial Reporting

State and Local Compliance

Security for Bank Deposits

Segregation of Duties

General Administration - Adequacy/Propriety of Procedures

#### OLMSTED COUNTY

Internal Control/Management Findings

**Financial Reporting** 

#### OTTER TAIL COUNTY

Internal Control/Management Findings

Financial Reporting

Capital Assets

State and Local Compliance

Segregation of Duties

General Administration - Adequacy/Propriety of Procedures

#### PENNINGTON COUNTY

Internal Control/Management Findings

Financial Reporting

Segregation of Duties

#### PINE COUNTY

Internal Control/Management Findings

Financial Reporting

Cash Management/Revenues

Segregation of Duties

General Administration - Adequacy/Propriety of Procedures

#### PIPESTONE COUNTY

Internal Control/Management Findings

Financial Reporting

Segregation of Duties

General Administration - Adequacy/Propriety of Procedures

#### POLK COUNTY

Internal Control/Management Findings

Financial Reporting

Expenditures

Segregation of Duties

## State of Minnesota Office of the State Auditor Statewide Single Audit

### Summary of Nonfederal Crosscutting Findings by Agency Type For the Year Ended June 30, 2009

#### **COUNTIES** (continued)

#### POPE COUNTY

Internal Control/Management Findings

Financial Reporting

**Expenditures** 

Segregation of Duties

General Administration - Adequacy/Propriety of Procedures

#### RAMSEY COUNTY

Internal Control/Management Findings

Financial Reporting

General Administration - Adequacy/Propriety of Procedures

#### REDWOOD COUNTY

Internal Control/Management Findings

Segregation of Duties

General Administration - Adequacy/Propriety of Procedures

#### RENVILLE COUNTY

Internal Control/Management Findings

Financial Reporting

General Administration - Adequacy/Propriety of Procedures

#### RICE COUNTY

Internal Control/Management Findings

Financial Reporting

Segregation of Duties

#### **ROCK COUNTY**

Internal Control/Management Findings

Financial Reporting

Security for Bank Deposits

Segregation of Duties

General Administration - Adequacy/Propriety of Procedures

#### ROSEAU COUNTY

Internal Control/Management Findings

Financial Reporting

State and Local Compliance

Segregation of Duties

General Administration - Adequacy/Propriety of Procedures

### SCOTT COUNTY

Internal Control/Management Findings

Financial Reporting

Cash Management/Revenues

General Administration - Adequacy/Propriety of Procedures

#### SHERBURNE COUNTY

Internal Control/Management Findings

Segregation of Duties

## State of Minnesota Office of the State Auditor Statewide Single Audit

## Summary of Nonfederal Crosscutting Findings by Agency Type For the Year Ended June 30, 2009

#### **COUNTIES** (continued)

#### SIBLEY COUNTY

Internal Control/Management Findings

General Administration - Adequacy/Propriety of Procedures

#### ST LOUIS COUNTY

Internal Control/Management Findings

Financial Reporting

Expenditures

State and Local Compliance

Security for Bank Deposits

Segregation of Duties

#### STEARNS COUNTY

Internal Control/Management Findings

Financial Reporting

**Expenditures** 

State and Local Compliance

Segregation of Duties

General Administration - Adequacy/Propriety of Procedures

#### STEELE COUNTY

Internal Control/Management Findings

Financial Reporting

Cash Management/Revenues

**Expenditures** 

State and Local Compliance

Segregation of Duties

#### STEVENS COUNTY

Internal Control/Management Findings

Financial Reporting

State and Local Compliance

Segregation of Duties

General Administration - Adequacy/Propriety of Procedures

#### **SWIFT COUNTY**

Internal Control/Management Findings

Financial Reporting

Cash Management/Revenues

Expenditures

State and Local Compliance

Segregation of Duties

## State of Minnesota Office of the State Auditor Statewide Single Audit

### Summary of Nonfederal Crosscutting Findings by Agency Type For the Year Ended June 30, 2009

#### **COUNTIES** (continued)

#### TODD COUNTY

Internal Control/Management Findings

Financial Reporting

Cash Management/Revenues

State and Local Compliance

Segregation of Duties

General Administration - Adequacy/Propriety of Procedures

#### TRAVERSE COUNTY

Internal Control/Management Findings

Financial Reporting

Capital Assets

State and Local Compliance

Security for Bank Deposits

Segregation of Duties

General Administration - Adequacy/Propriety of Procedures

#### WABASHA COUNTY

Internal Control/Management Findings

**Financial Reporting** 

State and Local Compliance

Segregation of Duties

#### WADENA COUNTY

Internal Control/Management Findings

**Financial Reporting** 

State and Local Compliance

Segregation of Duties

General Administration - Adequacy/Propriety of Procedures

#### WASECA COUNTY

Internal Control/Management Findings

Financial Reporting

Segregation of Duties

#### WASHINGTON COUNTY

Internal Control/Management Findings

Financial Reporting

Segregation of Duties

### WATONWAN COUNTY

Internal Control/Management Findings

Financial Reporting

#### WILKIN COUNTY

Internal Control/Management Findings

Financial Reporting

State and Local Compliance

Segregation of Duties

## State of Minnesota Office of the State Auditor Statewide Single Audit

### Summary of Nonfederal Crosscutting Findings by Agency Type For the Year Ended June 30, 2009

#### **COUNTIES** (continued)

#### WINONA COUNTY

Internal Control/Management Findings

Financial Reporting

**Expenditures** 

State and Local Compliance

Segregation of Duties

#### YELLOW MEDICINE COUNTY

Internal Control/Management Findings

Financial Reporting

**Expenditures** 

Segregation of Duties

General Administration - Adequacy/Propriety of Procedures

#### NONPROFIT AGENCIES

#### ADULTS & CHILDRENS ALLIANCE INC

Internal Control/Management Findings

Financial Reporting

Segregation of Duties

#### AFRICAN COMMUNITY SERVICES

Internal Control/Management Findings

Segregation of Duties

#### ALLINA HEALTH SYSTEM

Internal Control/Management Findings

Segregation of Duties

#### AMHERST H. WILDER FOUNDATION

Internal Control/Management Findings

Cash Management/Revenues

Expenditures

General Administration - Adequacy/Propriety of Procedures

#### ANOKA COUNTY COMM ACTION PROG INC

Internal Control/Management Findings

Segregation of Duties

#### BI-COUNTY COMM ACTION COUNCIL

Internal Control/Management Findings

Financial Reporting

#### CAP OF SUBURBAN HENNEPIN

Internal Control/Management Findings

Cash Management/Revenues

#### CENTRAL MN COUNCIL ON AGING

Internal Control/Management Findings

Financial Reporting

Segregation of Duties

## State of Minnesota Office of the State Auditor Statewide Single Audit

### Summary of Nonfederal Crosscutting Findings by Agency Type For the Year Ended June 30, 2009

#### **NONPROFIT AGENCIES (continued)**

#### CHANNEL ONE INC

Internal Control/Management Findings Financial Reporting Expenditures

#### CHILD CARE AND NUTRITION INC

Internal Control/Management Findings Financial Reporting Segregation of Duties

#### CHILD CARE CHOICES INC

Internal Control/Management Findings
Segregation of Duties
General Administration - Adequacy/Propriety of Procedures

#### CHILDREN'S ADVOCATE PROGRAMS INC

Internal Control/Management Findings Financial Reporting Cash Management/Revenues Segregation of Duties

#### KOOTASCA COMM ACTION INC

Internal Control/Management Findings Financial Reporting Segregation of Duties

#### LAO FAMILY COMMUNITY OF MN INC

Internal Control/Management Findings Segregation of Duties

#### LIFETRACK RESOURCES

Internal Control/Management Findings Financial Reporting

#### MPLS AMERICAN INDIAN CENTER, INC

Internal Control/Management Findings General Administration - Adequacy/Propriety of Procedures

#### OTTERTAIL-WADENA COMM ACT CNCL

Internal Control/Management Findings Financial Reporting Segregation of Duties

#### PRIME PROVIDERS INC

Internal Control/Management Findings Financial Reporting Segregation of Duties

## State of Minnesota Office of the State Auditor Statewide Single Audit

## Summary of Nonfederal Crosscutting Findings by Agency Type For the Year Ended June 30, 2009

#### **NONPROFIT AGENCIES (continued)**

#### PROVIDERS CHOICE INC

Internal Control/Management Findings Financial Reporting

#### REACH-UP INCORPORATED

Internal Control/Management Findings Financial Reporting

#### SECOND HARVEST HEARTLAND

Internal Control/Management Findings Cash Management/Revenues

#### SUSTAINABLE RESOURCES CENTER

Internal Control/Management Findings Financial Reporting

#### SW MN HOUSING PARTNERSHIP

Internal Control/Management Findings Financial Reporting Segregation of Duties

#### SW MN PIC

Internal Control/Management Findings Financial Reporting

### WRIGHT COUNTY COMMUNITY ACTION

Internal Control/Management Findings Financial Reporting

### YMCA OF METROPOLITAN MINNEAPOLIS

Internal Control/Management Findings
Financial Reporting
Cash Management/Revenues
General Administration - Adequacy/Propriety of Procedures

#### OTHER GOVERNMENTAL AGENCIES

#### BROWN NICOLLET HUMAN SERVICE BOARD

Internal Control/Management Findings Financial Reporting

#### CARLTON COOK LAKE ST LOUIS CO HL BD

Internal Control/Management Findings Segregation of Duties

#### CHISHOLM HIBBING AIRPORT COMMISSION

Internal Control/Management Findings Segregation of Duties

## State of Minnesota Office of the State Auditor Statewide Single Audit

### Summary of Nonfederal Crosscutting Findings by Agency Type For the Year Ended June 30, 2009

#### **OTHER GOVERNMENTAL AGENCIES (continued)**

#### CLEAR LAKE/CLEARWATER SEWER AUTHORITY

Internal Control/Management Findings
Financial Reporting
State and Local Compliance
Segregation of Duties

#### DULUTH AIRPORT AUTHORITY

Internal Control/Management Findings Segregation of Duties

#### **DULUTH TRANSIT AUTHORITY**

Internal Control/Management Findings Segregation of Duties

#### FARWELL KENSINGTON SANITARY DISTRICT

Internal Control/Management Findings Financial Reporting Segregation of Duties

#### HRA OF CITY OF SAINT PAUL

Internal Control/Management Findings
Financial Reporting
Cash Management/Revenues
General Administration - Adequacy/Propriety of Procedures

#### HUMAN SERV OF FARIBAULT & MARTIN CO

Internal Control/Management Findings Financial Reporting Cash Management/Revenues

#### LINCOLN LYON MURRAY HUMAN SERVICES

Internal Control/Management Findings Financial Reporting Segregation of Duties

#### LINCOLN-LYON-MURRAY-PIPESTONE PHS

Internal Control/Management Findings

Cash Management/Revenues

Expenditures

Capital Assets

State and Local Compliance

Security for Bank Deposits

Segregation of Duties

General Administration - Adequacy/Propriety of Procedures

#### MEEKER-MCLEOD-SIBLEY CHS

Internal Control/Management Findings

## State of Minnesota Office of the State Auditor Statewide Single Audit

### Summary of Nonfederal Crosscutting Findings by Agency Type For the Year Ended June 30, 2009

#### **OTHER GOVERNMENTAL AGENCIES (continued)**

#### MINNEAPOLIS PARK & RECREATION BD

Internal Control/Management Findings

Financial Reporting

General Administration - Adequacy/Propriety of Procedures

#### MN VALLEY TRANSIT AUTHORITY

Internal Control/Management Findings State and Local Compliance

Segregation of Duties

#### NE MN OFFICE OF JOB TRAINING

Internal Control/Management Findings Segregation of Duties

#### SHETEK AREA WATER AND SEWER COMMISSION

Internal Control/Management Findings Segregation of Duties

#### SOUTHWEST METRO TRANSIT COMMISSION

Internal Control/Management Findings Segregation of Duties

#### REGIONAL DEVELOPMENT COMMISSIONS

### ARROWHEAD REG DEVELOP COMM

Internal Control/Management Findings State and Local Compliance

#### METROPOLITAN COUNCIL

Internal Control/Management Findings Financial Reporting

#### SCHOOLS AND RELATED AGENCIES

#### AREA SPEC ED COOP - E. GRAND FORKS

Internal Control/Management Findings Financial Reporting

Segregation of Duties

### BEMIDJI REGIONAL INTERDISTRICT COUNCIL

Internal Control/Management Findings Financial Reporting Segregation of Duties

#### BENTON-STEARNS EDUCATION DISTRICT

Internal Control/Management Findings Financial Reporting

Segregation of Duties

## State of Minnesota Office of the State Auditor Statewide Single Audit

### Summary of Nonfederal Crosscutting Findings by Agency Type For the Year Ended June 30, 2009

#### SCHOOLS AND RELATED AGENCIES (continued)

#### CARVER-SCOTT EDUCATIONAL COOP

Internal Control/Management Findings
Financial Reporting
State and Local Compliance
Segregation of Duties

#### DULUTH PUBLIC SCHOOLS ACADEMY

Internal Control/Management Findings Financial Reporting

#### EL COLEGIO CHARTER SCHOOL

Internal Control/Management Findings
Financial Reporting
Expenditures
State and Local Compliance
Security for Bank Deposits

#### EXCELL ACADEMY FOR HIGHER LEARNING

Internal Control/Management Findings Expenditures

#### FRESHWATER EDUCATION DISTRICT

Internal Control/Management Findings Financial Reporting State and Local Compliance

#### HIAWATHA VALLEY EDUCATION DISTRICT

Internal Control/Management Findings
State and Local Compliance

#### INTERMEDIATE SCHOOL DISTRICT 917

Internal Control/Management Findings
State and Local Compliance

#### ISD 0001 AITKIN

Internal Control/Management Findings Financial Reporting

#### ISD 0011 ANOKA-HENNEPIN

Internal Control/Management Findings State and Local Compliance

#### ISD 0013 COLUMBIA HEIGHTS

Internal Control/Management Findings State and Local Compliance Segregation of Duties

## State of Minnesota Office of the State Auditor Statewide Single Audit

## Summary of Nonfederal Crosscutting Findings by Agency Type For the Year Ended June 30, 2009

#### SCHOOLS AND RELATED AGENCIES (continued)

#### ISD 0014 FRIDLEY

Internal Control/Management Findings Financial Reporting State and Local Compliance Segregation of Duties

#### ISD 0022 DETROIT LAKES

Internal Control/Management Findings Segregation of Duties

#### ISD 0023 FRAZEE

Internal Control/Management Findings Financial Reporting

#### ISD 0025 PINE POINT (PONSFORD)

Internal Control/Management Findings Financial Reporting State and Local Compliance Segregation of Duties

#### ISD 0036 KELLIHER

Internal Control/Management Findings Financial Reporting Segregation of Duties

#### ISD 0038 RED LAKE

Internal Control/Management Findings Financial Reporting

#### ISD 0047 SAUK RAPIDS

Internal Control/Management Findings State and Local Compliance Segregation of Duties

#### ISD 0051 FOLEY

Internal Control/Management Findings Financial Reporting State and Local Compliance Segregation of Duties

#### ISD 0077 MANKATO

Internal Control/Management Findings Financial Reporting

#### ISD 0088 NEW ULM

Internal Control/Management Findings
Financial Reporting
State and Local Compliance
General Administration - Adequacy/Propriety of Procedures

## State of Minnesota Office of the State Auditor Statewide Single Audit

### Summary of Nonfederal Crosscutting Findings by Agency Type For the Year Ended June 30, 2009

#### SCHOOLS AND RELATED AGENCIES (continued)

#### ISD 0094 CLOQUET

Internal Control/Management Findings State and Local Compliance

#### ISD 0110 WACONIA

Internal Control/Management Findings Financial Reporting State and Local Compliance

#### ISD 0111 WATERTOWN - MAYER

Internal Control/Management Findings Financial Reporting

#### ISD 0112 EASTERN CARVER CO (CHASKA)

Internal Control/Management Findings
Financial Reporting

#### ISD 0113 WALKER-HACKENSACK-AKELEY

Internal Control/Management Findings Financial Reporting Segregation of Duties

#### ISD 0115 CASS LAKE - BENA

Internal Control/Management Findings
Financial Reporting
State and Local Compliance
Security for Bank Deposits
Segregation of Duties
General Administration - Adequacy/Propriety of Procedures

#### ISD 0118 NORTHLAND COMMUNITY REMER

Internal Control/Management Findings Financial Reporting

#### ISD 0129 MONTEVIDEO

Internal Control/Management Findings Financial Reporting

#### ISD 0138 NORTH BRANCH

Internal Control/Management Findings Financial Reporting State and Local Compliance

#### ISD 0152 MOORHEAD

Internal Control/Management Findings Financial Reporting Segregation of Duties

## State of Minnesota Office of the State Auditor Statewide Single Audit

### Summary of Nonfederal Crosscutting Findings by Agency Type For the Year Ended June 30, 2009

#### SCHOOLS AND RELATED AGENCIES (continued)

#### ISD 0162 BAGLEY

Internal Control/Management Findings Financial Reporting

#### ISD 0181 BRAINERD

Internal Control/Management Findings Financial Reporting State and Local Compliance

#### ISD 0182 CROSBY

Internal Control/Management Findings Expenditures Segregation of Duties

#### ISD 0192 FARMINGTON

Internal Control/Management Findings Financial Reporting Security for Bank Deposits Segregation of Duties

#### ISD 0196 ROSEMOUNT-APPLE VALLEY-EAGAN

Internal Control/Management Findings Segregation of Duties

#### ISD 0197 W ST PAUL-MNDTA HGTS-EAGAN

Internal Control/Management Findings
State and Local Compliance
Segregation of Duties
General Administration - Adequacy/Propriety of Procedures

#### ISD 0199 INVER GROVE HEIGHTS

Internal Control/Management Findings
Segregation of Duties
General Administration - Adequacy/Propriety of Procedures

#### ISD 0200 HASTINGS

Internal Control/Management Findings Segregation of Duties

#### ISD 0206 ALEXANDRIA

Internal Control/Management Findings Financial Reporting

#### ISD 0270 HOPKINS

Internal Control/Management Findings Financial Reporting

## State of Minnesota Office of the State Auditor Statewide Single Audit

### Summary of Nonfederal Crosscutting Findings by Agency Type For the Year Ended June 30, 2009

#### SCHOOLS AND RELATED AGENCIES (continued)

#### ISD 0271 BLOOMINGTON

Internal Control/Management Findings State and Local Compliance Segregation of Duties

#### ISD 0272 EDEN PRAIRIE

Internal Control/Management Findings Financial Reporting

#### ISD 0276 MINNETONKA

Internal Control/Management Findings Financial Reporting

#### ISD 0277 WESTONKA

Internal Control/Management Findings
Financial Reporting
State and Local Compliance
Security for Bank Deposits
Segregation of Duties

#### ISD 0279 OSSEO

Internal Control/Management Findings State and Local Compliance

#### ISD 0281 ROBBINSDALE

Internal Control/Management Findings Security for Bank Deposits

#### ISD 0282 ST ANTHONY-NEW BRIGHTON

Internal Control/Management Findings Segregation of Duties

#### ISD 0283 ST LOUIS PARK

Internal Control/Management Findings Financial Reporting

#### ISD 0284 WAYZATA

Internal Control/Management Findings Segregation of Duties

#### ISD 0286 BROOKLYN CENTER

Internal Control/Management Findings
Financial Reporting
Segregation of Duties
General Administration - Adequacy/Propriety of Procedures

#### ISD 0309 PARK RAPIDS

Internal Control/Management Findings Financial Reporting

## State of Minnesota Office of the State Auditor Statewide Single Audit

## Summary of Nonfederal Crosscutting Findings by Agency Type For the Year Ended June 30, 2009

#### SCHOOLS AND RELATED AGENCIES (continued)

#### **ISD 0316 COLERAINE**

Internal Control/Management Findings Cash Management/Revenues

#### ISD 0317 DEER RIVER

Internal Control/Management Findings Financial Reporting Segregation of Duties

#### ISD 0345 NEW LONDON-SPICER

Internal Control/Management Findings Financial Reporting

#### ISD 0361 INTERNATIONAL FALLS

Internal Control/Management Findings Financial Reporting

#### ISD 0381 LAKE SUPERIOR (TWO HARBORS)

Internal Control/Management Findings Cash Management/Revenues State and Local Compliance

#### ISD 0394 MONTGOMERY-LONSDALE

Internal Control/Management Findings Financial Reporting

#### ISD 0413 MARSHALL

Internal Control/Management Findings Financial Reporting State and Local Compliance

#### ISD 0423 HUTCHINSON

Internal Control/Management Findings Financial Reporting

#### ISD 0432 MAHNOMEN

Internal Control/Management Findings Financial Reporting Segregation of Duties

#### ISD 0435 WAUBUN

Internal Control/Management Findings
Financial Reporting
State and Local Compliance
Security for Bank Deposits
Segregation of Duties

## State of Minnesota Office of the State Auditor Statewide Single Audit

### Summary of Nonfederal Crosscutting Findings by Agency Type For the Year Ended June 30, 2009

#### SCHOOLS AND RELATED AGENCIES (continued)

#### ISD 0465 LITCHFIELD

Internal Control/Management Findings Financial Reporting

#### ISD 0477 PRINCETON

Internal Control/Management Findings Financial Reporting Segregation of Duties

#### ISD 0480 ONAMIA

Internal Control/Management Findings
Financial Reporting
State and Local Compliance
Segregation of Duties

#### ISD 0482 LITTLE FALLS

Internal Control/Management Findings Segregation of Duties

#### ISD 0492 AUSTIN

Internal Control/Management Findings Financial Reporting State and Local Compliance

#### ISD 0508 ST PETER

Internal Control/Management Findings Financial Reporting State and Local Compliance Segregation of Duties

#### ISD 0518 WORTHINGTON

Internal Control/Management Findings Segregation of Duties

#### ISD 0535 ROCHESTER

Internal Control/Management Findings Financial Reporting

#### ISD 0548 PELICAN RAPIDS

Internal Control/Management Findings Financial Reporting Cash Management/Revenues Segregation of Duties

#### ISD 0549 PERHAM

Internal Control/Management Findings
Financial Reporting
State and Local Compliance
General Administration - Adequacy/Propriety of Procedures

## State of Minnesota Office of the State Auditor Statewide Single Audit

## Summary of Nonfederal Crosscutting Findings by Agency Type For the Year Ended June 30, 2009

#### SCHOOLS AND RELATED AGENCIES (continued)

#### ISD 0564 THIEF RIVER FALLS

Internal Control/Management Findings Financial Reporting

#### ISD 0595 EAST GRAND FORKS

Internal Control/Management Findings Financial Reporting State and Local Compliance

#### ISD 0622 N ST PAUL-MAPLEWOOD-OAKDALE

Internal Control/Management Findings Financial Reporting State and Local Compliance

#### ISD 0624 WHITE BEAR LAKE

Internal Control/Management Findings
Expenditures
State and Local Compliance
General Administration - Adequacy/Propriety of Procedures

#### ISD 0625 ST PAUL

Internal Control/Management Findings Financial Reporting Segregation of Duties

#### ISD 0659 NORTHFIELD

Internal Control/Management Findings Financial Reporting

#### ISD 0682 ROSEAU

Internal Control/Management Findings Financial Reporting

#### ISD 0690 WARROAD

Internal Control/Management Findings Financial Reporting

#### ISD 0700 HERMANTOWN

Internal Control/Management Findings Financial Reporting State and Local Compliance

#### ISD 0701 HIBBING

Internal Control/Management Findings Financial Reporting Segregation of Duties

## State of Minnesota Office of the State Auditor Statewide Single Audit

### Summary of Nonfederal Crosscutting Findings by Agency Type For the Year Ended June 30, 2009

#### SCHOOLS AND RELATED AGENCIES (continued)

#### ISD 0704 PROCTOR

Internal Control/Management Findings Security for Bank Deposits

#### ISD 0706 VIRGINIA

Internal Control/Management Findings Financial Reporting Segregation of Duties

#### ISD 0709 DULUTH

Internal Control/Management Findings Financial Reporting

#### ISD 0712 MOUNTAIN IRON - BUHL

Internal Control/Management Findings State and Local Compliance Security for Bank Deposits

#### ISD 0716 BELLE PLAINE

Internal Control/Management Findings Financial Reporting Segregation of Duties

#### ISD 0717 JORDAN

Internal Control/Management Findings Financial Reporting State and Local Compliance

#### ISD 0719 PRIOR LAKE - SAVAGE

Internal Control/Management Findings Financial Reporting

#### ISD 0720 SHAKOPEE

Internal Control/Management Findings
Financial Reporting
State and Local Compliance
Segregation of Duties
General Administration - Adequacy/Propriety of Procedures

#### ISD 0721 NEW PRAGUE

Internal Control/Management Findings Financial Reporting State and Local Compliance

#### ISD 0727 BIG LAKE

Internal Control/Management Findings Segregation of Duties

## State of Minnesota Office of the State Auditor Statewide Single Audit

## Summary of Nonfederal Crosscutting Findings by Agency Type For the Year Ended June 30, 2009

#### **SCHOOLS AND RELATED AGENCIES (continued)**

#### ISD 0728 ELK RIVER

Internal Control/Management Findings State and Local Compliance

#### ISD 0740 MELROSE

Internal Control/Management Findings Financial Reporting State and Local Compliance Segregation of Duties

#### ISD 0742 ST CLOUD

Internal Control/Management Findings
State and Local Compliance
Security for Bank Deposits
Segregation of Duties
General Administration - Adequacy/Propriety of Procedures

#### ISD 0745 ALBANY

Internal Control/Management Findings Financial Reporting State and Local Compliance Segregation of Duties

#### ISD 0748 SARTELL

Internal Control/Management Findings
Financial Reporting
Cash Management/Revenues
State and Local Compliance
Segregation of Duties

#### ISD 0750 ROCORI AREA SCHOOLS

Internal Control/Management Findings Financial Reporting Segregation of Duties

#### ISD 0761 OWATONNA

Internal Control/Management Findings Security for Bank Deposits

#### ISD 0777 BENSON

Internal Control/Management Findings Financial Reporting

#### ISD 0829 WASECA

Internal Control/Management Findings Financial Reporting

## State of Minnesota Office of the State Auditor Statewide Single Audit

### Summary of Nonfederal Crosscutting Findings by Agency Type For the Year Ended June 30, 2009

#### SCHOOLS AND RELATED AGENCIES (continued)

#### ISD 0831 FOREST LAKE

Internal Control/Management Findings State and Local Compliance

#### ISD 0832 MAHTOMEDI

Internal Control/Management Findings Segregation of Duties

#### ISD 0833 SO WASHINGTON COUNTY

Internal Control/Management Findings State and Local Compliance

#### ISD 0840 ST JAMES

Internal Control/Management Findings Financial Reporting State and Local Compliance

#### ISD 0876 ANNANDALE

Internal Control/Management Findings Cash Management/Revenues State and Local Compliance Segregation of Duties

#### ISD 0877 BUFFALO-HANOVER-MONTROSE

Internal Control/Management Findings State and Local Compliance Security for Bank Deposits

#### ISD 0882 MONTICELLO

Internal Control/Management Findings Cash Management/Revenues

#### ISD 0883 ROCKFORD

Internal Control/Management Findings Financial Reporting Segregation of Duties

#### ISD 0885 ST MICHAEL-ALBERTVILLE

Internal Control/Management Findings
Financial Reporting
Segregation of Duties
General Administration - Adequacy/Propriety of Procedures

#### ISD 0912 MILACA

Internal Control/Management Findings Financial Reporting Segregation of Duties

## State of Minnesota Office of the State Auditor Statewide Single Audit

### Summary of Nonfederal Crosscutting Findings by Agency Type For the Year Ended June 30, 2009

#### SCHOOLS AND RELATED AGENCIES (continued)

#### ISD 2142 ST LOUIS COUNTY

Internal Control/Management Findings Financial Reporting Segregation of Duties

#### ISD 2143 WATERVILLE-ELYSIAN-MORRISTOWN

Internal Control/Management Findings Financial Reporting State and Local Compliance

#### ISD 2144 CHISAGO LAKES (LINDSTROM)

Internal Control/Management Findings Financial Reporting

#### ISD 2149 MINNEWASKA AREA

Internal Control/Management Findings Financial Reporting Capital Assets

#### ISD 2154 EVELETH-GILBERT

Internal Control/Management Findings Financial Reporting Segregation of Duties

#### ISD 2155 WADENA-DEER CREEK

Internal Control/Management Findings Financial Reporting Expenditures

#### ISD 2164 DILWORTH-GLYNDON-FELTON

Internal Control/Management Findings
Financial Reporting
Segregation of Duties

#### ISD 2170 STAPLES - MOTLEY

Internal Control/Management Findings Financial Reporting

#### ISD 2174 PINE RIVER - BACKUS

Internal Control/Management Findings Financial Reporting

#### ISD 2184 LUVERNE

Internal Control/Management Findings Financial Reporting

#### ISD 2190 YELLOW MEDICINE EAST

Internal Control/Management Findings Financial Reporting

## State of Minnesota Office of the State Auditor Statewide Single Audit

### Summary of Nonfederal Crosscutting Findings by Agency Type For the Year Ended June 30, 2009

#### SCHOOLS AND RELATED AGENCIES (continued)

#### ISD 2311 CLEARBROOK-GONVICK

Internal Control/Management Findings Financial Reporting Segregation of Duties

#### ISD 2364 BELGRADE-BROOTEN-ELROSA

Internal Control/Management Findings
Financial Reporting
State and Local Compliance
Segregation of Duties

#### ISD 2396 ATWATER-COSMOS-GROVE CITY

Internal Control/Management Findings Financial Reporting State and Local Compliance Segregation of Duties

#### ISD 2580 EAST CENTRAL SCHOOLS

Internal Control/Management Findings Financial Reporting State and Local Compliance Segregation of Duties

#### ISD 2689 PIPESTONE-JASPER

Internal Control/Management Findings Financial Reporting Security for Bank Deposits Segregation of Duties

#### ISD 2711 MESABI EAST SCHOOLS (AURORA)

Internal Control/Management Findings Financial Reporting State and Local Compliance

#### ISD 2752 FAIRMONT AREA SCHOOLS

Internal Control/Management Findings Financial Reporting

#### ISD 2853 LAC QUI PARLE VALLEY

Internal Control/Management Findings Financial Reporting

#### ISD 2859 GLENCOE-SILVER LAKE

Internal Control/Management Findings Financial Reporting

## State of Minnesota Office of the State Auditor Statewide Single Audit

### Summary of Nonfederal Crosscutting Findings by Agency Type For the Year Ended June 30, 2009

#### SCHOOLS AND RELATED AGENCIES (continued)

#### ISD 2860 BLUE EARTH AREA SCHOOLS

Internal Control/Management Findings

Financial Reporting

Expenditures

State and Local Compliance

#### ISD 2897 REDWOOD FALLS

Internal Control/Management Findings

Segregation of Duties

#### LAKES COUNTRY SERVICE COOPERATIVE

Internal Control/Management Findings

Financial Reporting

Expenditures

Segregation of Duties

General Administration - Adequacy/Propriety of Procedures

#### LEARNING FOR LEADERSHIP CHARTER SCHOOL

Internal Control/Management Findings

**Financial Reporting** 

Segregation of Duties

#### METRO TWIN CITIES AREA SERVICE COOP

Internal Control/Management Findings

Segregation of Duties

#### MID STATE EDUCATION DISTRICT

Internal Control/Management Findings

Financial Reporting

State and Local Compliance

Segregation of Duties

#### MIDWEST SPECIAL ED COOP

Internal Control/Management Findings

Financial Reporting

Segregation of Duties

#### MN RIVER VALLEY ED DISTRICT

Internal Control/Management Findings

Financial Reporting

#### MN TRANSITIONS CHARTER SCHOOL

Internal Control/Management Findings

Financial Reporting

## State of Minnesota Office of the State Auditor Statewide Single Audit

### Summary of Nonfederal Crosscutting Findings by Agency Type For the Year Ended June 30, 2009

#### **SCHOOLS AND RELATED AGENCIES (continued)**

#### MN VALLEY EDUCATION DISTRICT

Internal Control/Management Findings
Financial Reporting
Cash Management/Revenues
Segregation of Duties

#### NATIONAL JOINT POWERS ALLIANCE

Internal Control/Management Findings
Financial Reporting
Cash Management/Revenues
Segregation of Duties

#### NAYTAHWAUSH COMMUNITY SCHOOL

Internal Control/Management Findings Financial Reporting

#### NEW CITY SCHOOL

Internal Control/Management Findings Financial Reporting

#### **NEW SPIRIT SCHOOLS CHARTER 4029**

Internal Control/Management Findings Segregation of Duties

#### NORTHLAND LEARNING CENTER, VIRGINIA

Internal Control/Management Findings Security for Bank Deposits

#### NORTHWEST SERVICE COOPERATIVE

Internal Control/Management Findings Financial Reporting

#### NW REGIONAL INTERDISTRICT COUNCIL

Internal Control/Management Findings Financial Reporting Segregation of Duties

#### RIVER BEND EDUCATION DISTRICT

Internal Control/Management Findings Financial Reporting

#### SOUTH CENTRAL SERVICE COOPERATIVE

Internal Control/Management Findings Financial Reporting

#### SOUTHERN MN SPCL SERVICES COOP

Internal Control/Management Findings
Financial Reporting
Segregation of Duties

## State of Minnesota Office of the State Auditor Statewide Single Audit

### Summary of Nonfederal Crosscutting Findings by Agency Type For the Year Ended June 30, 2009

#### SCHOOLS AND RELATED AGENCIES (continued)

#### SOUTHERN PLAINS ED COOP

Internal Control/Management Findings Financial Reporting

#### SSD 1 MINNEAPOLIS

Internal Control/Management Findings Financial Reporting Expenditures Segregation of Duties

#### SSD 6 SOUTH ST PAUL

Internal Control/Management Findings Security for Bank Deposits Segregation of Duties

#### ST CROIX RIVER EDUCATION DISTRICT

Internal Control/Management Findings Segregation of Duties

#### SW & WEST CENTRAL SERVICE COOP

Internal Control/Management Findings Financial Reporting

#### WEST CENTRAL EDUCATION DISTRICT

Internal Control/Management Findings Financial Reporting Segregation of Duties

#### WEST METRO EDUCATION PROGRAM

Internal Control/Management Findings
State and Local Compliance

#### ZUMBRO EDUCATION DISTRICT

Internal Control/Management Findings Financial Reporting

#### TRIBAL GOVERNMENTS

#### BOIS FORTE RES BUS COMM

Internal Control/Management Findings Financial Reporting Expenditures

### MILLE LACS BAND OF CHIPPEWA INDIANS

Internal Control/Management Findings
Cash Management/Revenues
General Administration - Adequacy/Propriety of Procedures

#### **EXHIBIT 6**

#### FEDERAL CROSSCUTTING FINDINGS

The following exhibit is a summary of federal crosscutting findings by subrecipient entity. A federal crosscutting finding is a non-monetary finding not specifically identified by CFDA number that may affect more then one federal program. The finding is reported in the independent auditor's report on compliance with requirements applicable to each major program and internal control over compliance in accordance with OMB Circular A-133. This exhibit is a complement to Exhibit 4 as it categorizes the crosscutting findings. Findings are classified into one of the following categories:

- Expenditures
- General administration, adequacy/propriety of procedures
- Segregation of duties
- Financial reporting

The resolution of crosscutting findings is the responsibility of the administering agency.

This page left blank intentionally.

## State of Minnesota Office of the State Auditor Statewide Single Audit

## Summary of Federal Crosscutting Findings by Agency Type For the Year Ended June 30, 2009

#### **CITIES**

CITY OF ALBANY

Internal Control/Management Findings

Segregation of Duties

CITY OF AURORA

Internal Control/Management Findings

Segregation of Duties

CITY OF DASSEL

Internal Control/Management Findings

Segregation of Duties

Financial Reporting

CITY OF ELIZABETH

Internal Control/Management Findings

Segregation of Duties

CITY OF EVELETH

Internal Control/Management Findings

Segregation of Duties

CITY OF FORADA

Internal Control/Management Findings

Segregation of Duties

Financial Reporting

CITY OF GLENWOOD

Internal Control/Management Findings

Segregation of Duties

Financial Reporting

CITY OF HARRIS

Internal Control/Management Findings

Segregation of Duties

Financial Reporting

CITY OF HENDERSON

Internal Control/Management Findings

Segregation of Duties

Financial Reporting

CITY OF LE SUEUR

Internal Control/Management Findings

Financial Reporting

CITY OF OWATONNA

Internal Control/Management Findings

Segregation of Duties

Financial Reporting

CITY OF WHEATON

Internal Control/Management Findings

Segregation of Duties

#### **COUNTIES**

HENNEPIN COUNTY

Internal Control/Management Findings

General Administration - Adequacy/Propriety of Procedures

Financial Reporting

## State of Minnesota Office of the State Auditor Statewide Single Audit

### Summary of Federal Crosscutting Findings by Agency Type For the Year Ended June 30, 2009

#### **COUNTIES** (continued)

JACKSON COUNTY

Internal Control/Management Findings

General Administration - Adequacy/Propriety of Procedures

Financial Reporting

KOOCHICHING COUNTY

Internal Control/Management Findings

Segregation of Duties

LE SUEUR COUNTY

Internal Control/Management Findings

Financial Reporting

WASECA COUNTY

Internal Control/Management Findings

Financial Reporting

#### NONPROFIT AGENCIES

#### ADULTS & CHILDRENS ALLIANCE INC

Internal Control/Management Findings

Segregation of Duties

Financial Reporting

#### CHILD CARE AND NUTRITION INC

Internal Control/Management Findings

Segregation of Duties

#### CHILD CARE CHOICES INC

Internal Control/Management Findings

General Administration - Adequacy/Propriety of Procedures

Segregation of Duties

RESOURCE INC

Internal Control/Management Findings

General Administration - Adequacy/Propriety of Procedures

#### SCHOOLS AND RELATED AGENCIES

#### BEMIDJI REGIONAL INTERDISTRICT COUNCIL

Internal Control/Management Findings

Segregation of Duties

ISD 0014 FRIDLEY

Internal Control/Management Findings

Expenditures

ISD 0023 FRAZEE

Internal Control/Management Findings

Financial Reporting

ISD 0025 PINE POINT (PONSFORD)

Internal Control/Management Findings

Segregation of Duties

#### ISD 0113 WALKER-HACKENSACK-AKELEY

Internal Control/Management Findings

Segregation of Duties

ISD 0272 EDEN PRAIRIE

Internal Control/Management Findings

Expenditures

## State of Minnesota Office of the State Auditor Statewide Single Audit

### Summary of Federal Crosscutting Findings by Agency Type For the Year Ended June 30, 2009

#### SCHOOLS AND RELATED AGENCIES (continued)

ISD 0432 MAHNOMEN

Internal Control/Management Findings

Segregation of Duties

ISD 0435 WAUBUN

Internal Control/Management Findings

Segregation of Duties

ISD 0518 WORTHINGTON

Internal Control/Management Findings

Segregation of Duties

ISD 0548 PELICAN RAPIDS

Internal Control/Management Findings

Segregation of Duties

ISD 0623 ROSEVILLE

Internal Control/Management Findings

**Expenditures** 

ISD 0701 HIBBING

Internal Control/Management Findings

Segregation of Duties

Financial Reporting

ISD 0706 VIRGINIA

Internal Control/Management Findings

Segregation of Duties

ISD 2142 ST LOUIS COUNTY

Internal Control/Management Findings

Segregation of Duties

ISD 2149 MINNEWASKA AREA

Internal Control/Management Findings

Expenditures

ISD 2154 EVELETH-GILBERT

Internal Control/Management Findings

Segregation of Duties

ISD 2155 WADENA-DEER CREEK

Internal Control/Management Findings

Financial Reporting

ISD 2164 DILWORTH-GLYNDON-FELTON

Internal Control/Management Findings

Segregation of Duties

ISD 2311 CLEARBROOK-GONVICK

Internal Control/Management Findings

General Administration - Adequacy/Propriety of Procedures

ISD 2689 PIPESTONE-JASPER

Internal Control/Management Findings

Segregation of Duties

ISD 2897 REDWOOD FALLS

Internal Control/Management Findings

Segregation of Duties

# State of Minnesota Office of the State Auditor Statewide Single Audit Summary of Federal Crosscutting Findings by Agency Type For the Year Ended June 30, 2009

#### **SCHOOLS AND RELATED AGENCIES (continued)**

METRO TWIN CITIES AREA SERVICE COOP

Internal Control/Management Findings

Segregation of Duties

MID STATE EDUCATION DISTRICT

Internal Control/Management Findings

General Administration - Adequacy/Propriety of Procedures

MIDWEST SPECIAL ED COOP

Internal Control/Management Findings

Segregation of Duties

ZUMBRO EDUCATION DISTRICT

Internal Control/Management Findings

Expenditures