
REPORT OF THE STATE AUDITOR
ON
FEDERALLY ASSISTED PROGRAMS
OF
SUBRECIPIENTS OF THE STATE OF MINNESOTA
FOR THE YEAR ENDED JUNE 30, 2001




FEDERALLY ASSISTED PROGRAMS OF SUBRECIPIENTS OF THE STATE OF MINNESOTA FOR THE YEAR ENDED JUNE 30, 2001



Single Audit Division Office of the State Auditor State of Minnesota

525 Park Street, Suite 400, St. Paul, MN 55103 auditpractice@osa.state.mn.us www.osa.state.mn.us

This document can be made available in alternative formats upon request. Call 651-296-2551 [voice] or 1-800-627-3529 [relay service] for assistance; or visit the OSA web site: www.osa.state.mn.us.



REPORT OF THE STATE AUDITOR ON FEDERALLY ASSISTED PROGRAMS OF SUBRECIPIENTS OF THE STATE OF MINNESOTA FOR THE YEAR ENDED JUNE 30, 2001

PREPARED THROUGH A COOPERATIVE AGREEMENT BETWEEN:

Office of the State Auditor

Judith H. Dutcher

State Auditor

Department of Finance Pamela Wheelock

Commissioner


Office of the Legislative Auditor James R. Nobles

Legislative Auditor

U.S. Department of Agriculture Edward Krivus

Regional Inspector General

for Audit



STATE OF MINNESOTA OFFICE OF THE STATE AUDITOR STATEWIDE SINGLE AUDIT TABLE OF CONTENTS FOR THE YEAR ENDED JUNE 30, 2001

Page INTRODUCTION EXHIBIT 1 **Questioned Costs** 1 **EXHIBIT 2** Expenditures of Federal Awards by CFDA Number 5 EXHIBIT 3 Expenditures of Federal Awards by Entity 15 **EXHIBIT 4** Expenditures of Federal Awards by Administering Agency 31 32 **Summary** Detail Allegheny Health Education and Research Foundation 38 American Health Foundation 38 American Indian OIC 38 Anoka County 38 Arrowhead Regional Development Commission 38 Beltrami County 39 Bemidji Interdistrict Council 39 **Benton County** 39 Benton-Stearns Education District 39 **Brown County** 39 Brown-Nicollet Community Health Service 40 Carlton-Cook-Lake-St. Louis Counties Health Board 40 Carver-Scott Educational Cooperative 40 Case Western University 40 **Cass County** 41 Catholic Charities - St Paul Minneapolis 41 Catholic University 41 Central Community Housing Trust 41 Central Lakes Education District 41

41

Central Minnesota Council on Aging

FOR THE YEAR ENDED JUNE 30, 2001

	Page
EXHIBIT 4	
Detail	
Cities	
Blue Earth	41
Cokato	42
Coon Rapids	42
Duluth	42
Good Thunder	42
Minneapolis	42
Montgomery	43
Moorhead	43
St. Paul	43
Waterville	43
Clay-Wilkin Community Health Service	44
Cook County	44
Crow River Special Education Cooperative	44
Dakota County	44
Dakota County Community Development Agency	44
East Central Regional Development Commission	44
Family Housing Fund	44
Faribault County Housing and Redevelopment Authority	44
Fergus Falls Special Education Cooperative	45
Fond du Lac Reservation	45
Freeport West	45
Freshwater Education District	45
Frontier Science Foundation	45
Great Lakes Indian Fish and Wildlife Commission	45
Great Lakes National Program Office	45
Greater Minneapolis Council of Churches	46
Headwaters Regional Development Commission	46
Hennepin County	46
Hennepin-Scott-Carver Service Delivery Area 9	47
Human Services of Faribault and Martin Counties	47
Intermediate School District 287	47
Intermediate School District 917	48

FOR THE YEAR ENDED JUNE 30, 2001

Page **EXHIBIT 4** Detail **Independent School Districts** 0014 Fridley 49 49 0129 Montevideo 0280 Richfield 49 0564 Thief River Falls 49 49 0621 Mounds View 0625 St Paul 49 0706 Virginia 50 0833 South Washington County 50 2142 St. Louis County 50 Itasca County 50 Jackson County 50 Kanabec Pine Community Health Service 50 Kandiyohi County 51 Kandiyohi County Housing and Redevelopment Authority 51 Lakes and Pines Community Action 51 Lakes Country Service Coop 51 Le Sueur County Housing and Redevelopment Authority 51 Le Sueur County 51 Lincoln Lyon and Murray Human Services 51 Little Crow Tele-Media Network 52 Lutheran Immigration/Refugee Services 52 52 McLeod County McLeod County Housing and Redevelopment Authority 52 Meeker County Housing and Redevelopment Authority 52 Meeker-McLeod-Sibley Community Health Service 52 Meeker-Wright Special Education Cooperative 52 Metro Area Agency on Aging 53 Metropolitan Council 53 Metropolitan Twin Cities Area ESCU 53 Mid State Community Health Service 53 Mid State Education District 54 Mid-Minnesota Arts Alliance 54 54 Mid-Minnesota Area Agency on Aging

FOR THE YEAR ENDED JUNE 30, 2001

	Page
EXHIBIT 4	
Detail	
Minnesota State Departments or Agencies	
Department of Administration	54
Department of Agriculture	54
Department of Children, Families and Learning	56
Department of Corrections	134
Department of Economic Security	135
Department of Finance	142
Department of Health	142
Department of Human Services	154
Department of Labor and Industry	177
Department of Natural Resources	177
Department of Public Safety	179
Department of Public Service	192
Department of Trade and Economic Development	193
Department of Transportation	198
Historical Society	205
Housing Finance Agency	206
Minnesota Planning	207
Pollution Control Agency	207
Public Facilities Authority	208
State Colleges and Universities	210
Minnesota Association of Community Rehabilitation Organizations	211
Minnesota Chippewa Tribe	211
Minnesota Housing Partnership	211
Minnesota Indian Area Agency on Aging	212
Minnesota River Valley Education District	212
Minnesota River Valley Special Education Cooperative	212
Minneapolis Medical Research Foundation	212
National Association of Private Industry Councils	212
National Senior Citizens and Research Center	212
Northeast Metropolitan Interdistrict 916	213
Nicollet County	213
Nobles County	213
North Central Service Coop	213
North Country Community Health Service	213

STATE OF MINNESOTA OFFICE OF THE STATE AUDITOR STATEWIDE SINGLE AUDIT TABLE OF CONTENTS FOR THE YEAR ENDED JUNE 30, 2001


Page EXHIBIT 4 Detail (Continued) North Country Vocational Center 213 North Dakota - Department of Education 214 North Dakota - Department of Human Services 214 Northwest Area Agency on Aging 214 Northwest Private Industry Council 214 214 Northwest Regional Development Commission Ottertail, Great Plains, People Gas Companies 215 Pine to Prairie Vocational Center 215 Planned Parenthood of Minnesota and South Dakota 215 215 Public Housing Agency of St. Paul Ramsey Action Programs 215 Ramsey County 215 Red Lake Band of Chippewa Indians 216 Region 5 Area Agency on Aging 216 Region 5 Development Commission 216 Region Nine Area Agency on Aging 217 217 Regions Hospital Renville County 217 Rice County 217 River Bend Education District 217 River Bend Special Education Coop 217 **Rock County** 217 Rum River Special Education Coop 217 Southeast Minnesota Area Agency on Aging 218 SEMCAC, Inc 218 Sibley County 218 South Central Private Industry Council 218 South Central Service Coop 218 St. Cloud Housing and Redevelopment Authority 219 St. Louis County 219 **Stearns County** 219 Southwest and West Central Service Cooperative 219 Southwest Minnesota Area Agency on Aging 220 Southwest Minnesota Housing Partnership 220 Southwest Regional Development Commission 221

FOR THE YEAR ENDED JUNE 30, 2001

	Page
EXHIBIT 4	
Detail	
Systems Technology Incorporated	221
Three Rivers Community Action Program	221
Tri-Valley Opportunity Council, Inc.	221
United States Departments or Agencies	
Corporation for National and Community Service	221
Department of Agriculture	222
Department of Commerce	226
Department of Defense	227
Department of Education	228
Department of Health and Human Services	234
Department of Housing and Urban Development	240
Department of Interior	243
Department of Justice	245
Department of Labor	251
Department of Transportation	252
Department of the Treasury	253
Environmental Protection Agency	253
Equal Employment Opportunity Commission	254
Federal Emergency Management Agency	254
National Science Foundation	255
United Cerebral Palsy	256
United Way of America	256
United Way - Minneapolis	256
University of Arizona	256
University of California - Los Angeles	256
University of Houston	257
University of Iowa	257
University of Minnesota	257
University of Oregon	258
University of Tennessee	258
University of Texas	258
Upper Midwest Community Policing Institute	258
Upper Minnesota Valley Regional Development Commission	258
Wake Forrest	259
Waseca County	259

STATE OF MINNESOTA OFFICE OF THE STATE AUDITOR STATEWIDE SINGLE AUDIT TABLE OF CONTENTS FOR THE YEAR ENDED JUNE 30, 2001

	Page
EXHIBIT 4	
Detail	
Watonwan County	259
West Central Area Agency on Aging	259
Wilderness Inquiry, Inc.	260
Wisconsin Coulee Community Action Program	260
Workforce Development, Inc.	260
Wright County	260
Wright Vocational Center	260
Youthbuild USA, Inc.	260
EXHIBIT 5	
Summary of Nonfederal Crosscutting Findings	261
Cities	262
Counties	267
Housing and Redevelopment Authorities	274
Nonprofit Agencies	275
Other Governmental Agencies	279
Regional Development Commissions	280
Schools and Related Agencies	281
Tribal Governments	297
EXHIBIT 6	
Summary of Federal Crosscutting Findings	299
Cities	300
Counties	301
Housing and Redevelopment Authorities	301
Nonprofit Agencies	301
Other Governmental Agencies	302
Schools and Related Agencies	302
Tribal Governments	308



February 15, 2002

Ms. Pamela Wheelock, Commissioner Department of Finance 400 Centennial Office Building 658 Cedar Street Saint Paul, Minnesota 55155

Mr. James R. Nobles, Legislative Auditor Office of the Legislative Auditor Centennial Office Building, First Floor 658 Cedar Street Saint Paul, Minnesota 55155

Mr. Edward Krivus Regional Inspector General for Audit U.S. Department of Agriculture 111 North Canal Street Suite 1130 Chicago, Illinois 60606

Our report of Federally Assisted Programs of Subrecipients of the State of Minnesota for the year ended June 30, 2001, is submitted herewith.

General

The State of Minnesota, as a recipient of federal funds, is responsible for assuring that its subrecipients of federal funds have audits in accordance with the Single Audit Act Amendments of 1996 and the Office of Management and Budget (OMB) Circular A-133.

This report on "Federally Assisted Programs of Subrecipients of the State of Minnesota" for the fiscal year ended June 30, 2001, is prepared to demonstrate the State of Minnesota's compliance with the requirement for audit of federal funds granted to its subrecipients.

General (Continued)

This report represents a compilation of financial and compliance information pertaining to federal grants. The data has been obtained from audited financial statements of subrecipients that were submitted to this office. Subrecipients covered in this report include cities, counties, housing and redevelopment authorities, nonprofit agencies, regional development commissions, school districts and related agencies, tribal governments, and other local units of government in Minnesota.

Memorandum of Understanding

In April 1983, a Memorandum of Understanding (Memorandum) was signed that documented the arrangement for conducting a single audit of federal funds awarded directly to the State of Minnesota and expended either by the State or an authorized subrecipient. This Memorandum remains in effect for the current-year single audit report of the State of Minnesota.

The Memorandum outlines the broad issues agreed to, as well as the specific responsibilities of each party. The parties participating in the Memorandum and their duties are:

- **S** The <u>Minnesota Department of Finance</u> serves as the lead state agency, representing all Minnesota state agencies receiving federal funds, and coordinates single audit requirements.
- S The Minnesota Office of the Legislative Auditor performs the statewide single audit and prepares the audit report at the state level.
- S The <u>U.S. Department of Agriculture Office of the Inspector General</u> serves as the lead cognizant audit agency, representing all federal agencies awarding funds to the State of Minnesota, and serves as liaison with the other parties participating in the Memorandum and federal agencies.
- S The Minnesota Office of the State Auditor monitors subrecipient audits by reviewing audit reports for timeliness and compliance with federal reporting standards. Subrecipient audit reports are considered acceptable when they include the reporting elements required by *Government Auditing Standards*, issued by the Comptroller General of the United States; by the American Institute of Certified Public Accountants; by the Single Audit Act Amendments of 1996; and by Office of Management and Budget (OMB) Circular A-133. The Office prepares this summary report, which includes expenditures of federal awards by subrecipients, along with their auditor's questioned costs and noncompliance findings. This summary report is provided to the other parties of the Memorandum.

Review of Subrecipient Audit Reports

For the fiscal year ended June 30, 2001, it was determined that 486 entities received sufficient federal funds from the State of Minnesota to require them to submit audited financial statements. Not all of the subrecipients submitted audited financial statements in time to be included in this report. The status of the audits, by type, are:

	-			
	Total	Received	Failed to Report	Not Received in Time for Publication
Cities	73	71	2	-
Counties	79	79	-	-
Housing and Redevelopment				
Authorities	2	2	-	-
Nonprofit Agencies	71	48	14	9
Other Governmental Agencies	26	25	-	1
Regional Development Commissions	9	7	-	2
Schools and Related Agencies	220	209	11	-
Tribal Governments	6	5	1	
Totals	486	446	28	12
Percent	100%	92%	6%	2%

Significant Items

To be included in this report, financial statements must have been received by January 25, 2002. The Single Audit Act requires governments to file their single audit reports within nine months of year end; therefore, governmental entities with fiscal years ending March 31, 2001, or earlier, should have filed their financial statements in time for this report. In addition, the State requires school districts to file their financial statements by December 31. Twenty-eight entities failed to report in compliance with these requirements. There were an additional twelve reports which were not received in time for this publication reflecting the fact that entities (other than schools) with fiscal years ending between April 1 and June 30, 2001, may have reporting deadlines extending beyond the publication date of this report.

Contents of This Report

This report contains six exhibits. The exhibits contain information included in audited financial statements of subrecipients having fiscal year-ends between July 1, 2000, and June 30, 2001. The resolution of questioned costs, noncompliance, and crosscutting findings is the responsibility of the administering agency.

Contents of This Report (Continued)

The exhibits are:

Exhibit 1 Questioned Costs

A summary of questioned costs by administrative agency. Summarized for each questioned cost is the subrecipient entity, Catalog of Federal Domestic Assistance (CFDA) number, reason for and the amount of the questioned costs.

Exhibit 2 Expenditures of Federal Awards by CFDA Number

A summary of expenditures of federal awards by CFDA number and by the administering agency type--direct federal or pass through state or other agency.

Exhibit 3 Expenditures of Federal Awards by Entity

A summary of expenditures of federal awards by subrecipient entity and the administrative agency type--direct federal or pass through state or other agency. Also shown are those entities which were to file a single audit report and did not. The exhibit identifies if the entity's audit report is acceptable; that is, if the audit report contains all reporting elements required by applicable auditing standards.

Exhibit 4 Expenditures of Federal Awards by Administering Agency

A summary of expenditures of federal awards by the administrative agency and a breakdown of those agencies by the subrecipient entities and CFDA numbers. Also indicated are federal or nonfederal crosscutting findings or grant noncompliance (refer to Exhibits 5 and 6 for detailed crosscutting findings). The exhibit also identifies if the entity's audit report is acceptable.

Exhibit 5 Summary of Nonfederal Crosscutting Findings by Agency Type

A summary of nonfederal crosscutting findings by entity. A nonfederal crosscutting finding is non-monetary and does not pertain to any federal programs.

Exhibit 6 Summary of Federal Crosscutting Findings by Agency Type

A summary of federal crosscutting findings by entity. A federal crosscutting finding is non-monetary and does not pertain to a specific federal program.

For any detail regarding information in these exhibits, the audit report should be reviewed or the subrecipient should be contacted.

Report Distribution

This report will be distributed to:

- S U.S. Department of Agriculture, the cognizant agency for the State of Minnesota;
- **S** Grantor agencies of the federal government;
- State of Minnesota agencies which subgranted federal funds on a pass-through basis;
- S Selected local agencies which subgranted federal funds on a pass-through basis; and
- **S** Other interested organizations.

Statistical Information

The following table shows the number of subrecipients submitting single audits that were included in our reports for each of the ten years ended June 30, 2001:

								Schools and		
Year	Cities	Counties	HRAs	Libraries	Nonprofit Agencies	Other Governments	RDCs	Related Agencies	Tribal Governments	Total
2001	71	79	2	-	48	25	7	209	5	446
2000	39	74	3	-	49	22	8	200	5	400
1999	61	79	1	-	46	20	6	186	4	403
1998	36	87	-	1	45	14	6	183	4	376
1997	88	87	-	10	65	26	6	163	5	450
1996	80	87	-	19	70	25	6	425	5	717
1995	95	87	3	18	87	23	5	442	5	765
1994	98	87	1	19	81	21	6	464	5	782
1993	90	87	-	16	105	20	6	400	3	727
1992	100	87	-	16	122	11	6	470	12	824

Statistical Information (Continued)

The following table summarizes the federal grant revenue by administering agency type included in this report for the last ten years: (Dollars in millions)

	Administering Agency						
<u>Year</u>	Fe	ederal		State	0	ther	 Total
2001	\$	363	\$	1,009	\$	48	\$ 1,420
2000		392		808		43	1,243
1999		281		789		42	1,112
1998		212		808		51	1,071
1997		253		763		44	1,060
1996		222		768		49	1,039
1995		233		770		54	1,057
1994		176		778		48	1,002
1993		162		683		42	887
1992		164		685		37	886
1995 1994 1993		233 176 162		770 778 683		54 48 42	1,05 1,00 88

The following is a tabulation of the questioned costs for the last ten years:

June 30		Amount
2001	Ф	264.500
2001	\$	364,580
2000		802,586
1999		644,500
1998		979,716
1997		438,373
1996		726,335
1995		2,856,054
1994		288,115
1993		250,747
1992		277,204

Acknowledgment

The preparation of this report on Federally Assisted Programs of Subrecipients of the State of Minnesota for the year ended June 30, 2001, was accomplished through the effort of the Single Audit Division and the cooperation of various federal, state, and local agencies. I wish to acknowledge those local entities that submitted their annual reports in a timely manner.

Sincerely,

Judith H. Dutcher State Auditor This page left blank intentionally.

EXHIBIT 1

QUESTIONED COSTS

The following exhibit is a summary of the questioned costs by administering agency. Summarized for each questioned cost is the subrecipient entity, CFDA number, reason for the questioned cost, and the amount of the questioned cost. The resolution of questioned costs is the responsibility of the administering agency.

This page left blank intentionally.

Exhibit 1

State of Minnesota Office of the State Auditor Statewide Single Audit Questioned Costs For the Year Ended June 30, 2001

Number Description Descriptio	3	
93.596		
	Expenditures	258
10.555	Grant Administration	62,761
84.151	Grant Compliance	3,776
10.553	Grant Compliance	20,766
		87,561
93.658	Grant Compliance	988
93.658	Expenditures	4,432
93.658	Expenditures	1,005
		6,425
EVELOPME	ENT	
14.228	Cash Management	1,739
66.468	Expenditures	230,064
16.595	Expenditures	38,791
		364,580
	10.555 84.151 10.553 93.658 93.658 93.658 EVELOPME 14.228	10.555 Grant Administration 84.151 Grant Compliance 10.553 Grant Compliance 93.658 Grant Compliance 93.658 Expenditures 93.658 Expenditures EVELOPMENT 14.228 Cash Management 66.468 Expenditures

This page left blank intentionally.

EXHIBIT 2

EXPENDITURES OF FEDERAL AWARDS BY CFDA NUMBER

The following exhibit is a summary of expenditures of federal awards by CFDA number and by the administering agency type--direct federal, pass-through state, or pass-through other agency.

Summary of Expenditures of Federal Awards by CFDA Number For the Year Ended June 30, 2001

	Pass Through						
CFDA Number	Direct Federal	State	Other Agency	Total			
		_					
10.000	79,976			79,976			
10.069	43,083			43,083			
10.203	9,700			9,700			
10.221	50,743			50,743			
10.302			8,690	8,690			
10.405	25,463			25,463			
10.420		20,298		20,298			
10.433	40,000			40,000			
10.443	91,143			91,143			
10.500	49,122		159,687	208,809			
10.550	178,797	10,939,021	86,621	11,204,439			
10.551		43,367	77,034	120,401			
10.553		11,912,182		11,912,182			
10.555		55,454,661		55,454,661			
10.556		228,621		228,621			
10.557		48,427,218	738,428	49,165,646			
10.558	19,305	30,867,130	10,989	30,897,424			
10.559		3,070,675	14,753	3,085,428			
10.561		9,705,637	104,880	9,810,517			
10.565		23,051	, 	23,051			
10.567	562,556	, 		562,556			
10.568	·	138,194		138,194			
10.570	26,104	977,037	104,569	1,107,710			
10.573	96,392	, 		96,392			
10.664		1,500		1,500			
10.665	558,168	1,170,798	421,447	2,150,413			
10.668		2,101,498		2,101,498			
10.760	3,486,415	708,000		4,194,415			
10.766	879,354			879,354			
10.767	2,359,489			2,359,489			
10.769	16,431			16,431			
10.855	278,102			278,102			
10.903	67,888			67,888			
10.912	4,407		2,083	6,490			
11.300	904,528		2,005	904,528			
11.302	410,064			410,064			
11.302			14,238	14,238			
11.307	5,887,058		2,045	5,889,103			
11.552	81,315		2,073	81,315			
11.801	01,313	37,500		37,500			
12.000	326,887	37,300		326,887			
14.000	320,007			320,007			

Summary of Expenditures of Federal Awards by CFDA Number For the Year Ended June 30, 2001

	Audited Award Expenditure Amounts						
CFDA Number	Direct Federal	Pass T	Total				
CFDA Number	Direct rederal	State	Other Agency	<u> </u>			
12.106	5,739			5,739			
12.401	899,774			899,774			
12.420	4,928			4,928			
14.169	39,806		559	40,365			
14.191	103,369			103,369			
14.218	43,412,809	780,892	3,612,367	47,806,068			
14.219	·	301,399	765,184	1,066,583			
14.228	6,701,097	22,273,944	673,734	29,648,775			
14.231	1,318,003	450,058	275,116	2,043,177			
14.235	1,617,500	1,111,858	627,677	3,357,035			
14.238	584,540	59,184	,	643,724			
14.239	11,011,403	2,159,240	1,224,648	14,395,291			
14.241	442,156	148,978	-,	591,134			
14.243	249,910			249,910			
14.244		1,511,852	325,893	1,837,745			
14.246	807,934			807,934			
14.248	670,400			670,400			
14.250	371,823			371,823			
14.301	1,278			1,278			
14.506			23,065	23,065			
14.850	1,261,348		, 	1,261,348			
14.851	1,682,925			1,682,925			
14.852	437,805			437,805			
14.853			16,087	16,087			
14.854	382,093		712,154	1,094,247			
14.855	32,127,611		1,118,893	33,246,504			
14.856	747,920			747,920			
14.857	2,524,915		905,214	3,430,129			
14.859	2,590,245		,	2,590,245			
14.862	991,560			991,560			
14.863		24,071	49,772	73,843			
14.864	11,199		, 	11,199			
14.866	85,306			85,306			
14.867	2,703,406			2,703,406			
14.870	45,803			45,803			
14.871	, 		149,435	149,435			
14.900	1,849,166	210,052	, 	2,059,218			
15.000	1,700,816	, 		1,700,816			
15.022	13,418,506		77,500	13,496,006			
15.027	299,458			299,458			
15.032	28,444			28,444			
	,			,			

Summary of Expenditures of Federal Awards by CFDA Number For the Year Ended June 30, 2001

	Audited Award Expenditure Amounts						
CEDA Namebox	Dinest Federal	Pass T	hrough	Total			
CFDA Number	<u>Direct Federal</u>	State	Other Agency	Total			
15.033	1,300,115			1,300,115			
15.035	474,343			474,343			
15.039	1,906,803		56,358	1,963,161			
15.041	77,142		·	77,142			
15.042	3,402,519			3,402,519			
15.046	494,642			494,642			
15.130	5,098,526	13,373	47,999	5,159,898			
15.611		10,728		10,728			
15.623	13,679			13,679			
15.808	1,522			1,522			
15.809	12,538			12,538			
15.904	89,291	11,142		100,433			
15.919			2,000	2,000			
16.004		6,995		6,995			
16.007	94,045			94,045			
16.523		1,213,423	582,814	1,796,237			
16.540		137,311		137,311			
16.541		116,193		116,193			
16.542		139,141		139,141			
16.548		45,067		45,067			
16.560	193,025			193,025			
16.575	72,946	1,206,490		1,279,436			
16.579	514,556	5,499,252	33,222	6,047,030			
16.580	21,799			21,799			
16.582	32,158			32,158			
16.583		1,021		1,021			
16.587	14,751			14,751			
16.588	6,327	1,513,749		1,520,076			
16.589	64,597			64,597			
16.592	2,272,377	51,979	1,263,446	3,587,802			
16.595	424,498	175,035	5,000	604,533			
16.596	535,559			535,559			
16.597		57,796		57,796			
16.607	28,306			28,306			
16.608	14,933			14,933			
16.710	4,873,018	363,520	148,067	5,384,605			
16.711	84,903	79,175		164,078			
16.727	12,149			12,149			
16.729	126,390			126,390			
16.731	90,272			90,272			
17.207	38,339			38,339			

Summary of Expenditures of Federal Awards by CFDA Number For the Year Ended June 30, 2001

	-			
CED A N	Pass Through			TD . 4 . 1
CFDA Number	Direct Federal	State	Other Agency	Total
17.235		1,238,481	219,771	1,458,252
17.246	62,358	1,934,342	2,768	1,999,468
17.249	749,005	54,273	, 	803,278
17.250		2,018,067	653,003	2,671,070
17.251	376,448			376,448
17.253	, 	6,132,893	1,753,355	7,886,248
17.254	53,075			53,075
17.255		7,928,606	92,200	8,020,806
17.503		168		168
20.005		120,364		120,364
20.106		43,555,191		43,555,191
20.205	1,549,421	60,079,338		61,628,759
20.219		131,620		131,620
20.500	27,172,214	2,173,653		29,345,867
20.505		874,398		874,398
20.507	32,057,794	1,209,818		33,267,612
20.509		3,294,952		3,294,952
20.512	950,355			950,355
20.513		38,748		38,748
20.600	17,582	692,392		709,974
20.601		40,655		40,655
20.703	1,500	12,021		13,521
21.052	42,981			42,981
21.053	15,588			15,588
30.002	36,000			36,000
30.009	56,219			56,219
45.025			1,650	1,650
47.070	42,192			42,192
47.076	1,177,884		83,210	1,261,094
59.037		122,924		122,924
66.001	132,275			132,275
66.032		189,920		189,920
66.419	854,925			854,925
66.458		76,637,853		76,637,853
66.461	126,206			126,206
66.463	100,701			100,701
66.468	703,221	16,946,489		17,649,710
66.469			18,228	18,228
66.500			30,487	30,487
66.600			3,590	3,590
66.606	21,642			21,642

Summary of Expenditures of Federal Awards by CFDA Number For the Year Ended June 30, 2001

CEDA Normbor	Pass Through State Other Agency			Total
CFDA Number	<u>Direct Federal</u>	State	Other Agency	<u>Total</u>
66.707	33,844			33,844
66.804	7,719			7,719
66.808	127,297			127,297
66.810	15,000			15,000
66.811	221,852			221,852
66.926	439,717			439,717
81.041	, 	192,551		192,551
81.042		4,433,544	12,546	4,446,090
81.079		31,333	, 	31,333
81.087		7,802		7,802
83.523	105,739	27,882	36,473	170,094
83.534	5,359	639,366	13,618	658,343
83.539		46,405	, 	46,405
83.544	2,619,682	12,679,238		15,298,920
83.548		2,680,393		2,680,393
83.551		239,040		239,040
83.552		1,124,471	10,659	1,135,130
84.002	48,294	3,190,907	104,723	3,343,924
84.010		73,186,311	, 	73,186,311
84.011		1,199,761	91,098	1,290,859
84.013		358,781		358,781
84.025		280,584		280,584
84.027	100,563	66,510,897	2,653,496	69,264,956
84.029	1,407,852	30,397	, , , , , , , , , , , , , , , , , , ,	1,438,249
84.038		·	50,429	50,429
84.041	9,922,688	65,851	, 	9,988,539
84.042	· · · · · · · · · · · · · · · · · · ·	5,297		5,297
84.047		5,389		5,389
84.048	103,171	4,034,116	545,942	4,683,229
84.060	2,269,333	42,254	13,116	2,324,703
84.120	5,631	·		5,631
84.126		100,521		100,521
84.128	79,940		9,682	89,622
84.133			90,000	90,000
84.151		58,791	· 	58,791
84.158	6,517		40,342	46,859
84.162		1,128,832		1,128,832
84.165	127,926			127,926
84.168		18,435		18,435
84.169		6,803		6,803
84.173	27,035	6,184,148	244,967	6,456,150

Summary of Expenditures of Federal Awards by CFDA Number For the Year Ended June 30, 2001

	Audited Award Expenditure Amounts			
CED A N. I	Pass Through			TD-4:1
CFDA Number	Direct Federal	State	Other Agency	Total
84.181	1,459,066	5,216,726	145,245	6,821,037
84.184	769,875	813,566		1,583,441
84.186		4,364,671	1,549	4,366,220
84.195	200,917	, , , , , , , , , , , , , , , , , , ,		200,917
84.196		251,570		251,570
84.206	196,593			196,593
84.213		968,511		968,511
84.215	831,233	323,017		1,154,250
84.216		204,997		204,997
84.235	410,137			410,137
84.243		345,502	14,110	359,612
84.250	226,545			226,545
84.253			2,387	2,387
84.258	112,634			112,634
84.276		3,992,538	11,513	4,004,051
84.278	454,685	2,613,663	959,162	4,027,510
84.281		2,904,897	9,485	2,914,382
84.287	3,301,940	100,649		3,402,589
84.288	131,624			131,624
84.289	106,644			106,644
84.290	1,333,998			1,333,998
84.291	26,259			26,259
84.293	5,935			5,935
84.298		4,398,171		4,398,171
84.310	615,068			615,068
84.318	522,748	2,120,285		2,643,033
84.323		256,010		256,010
84.324	207,534		6,573	214,107
84.326	1,550,551		25,770	1,576,321
84.327			66,417	66,417
84.328	283,884			283,884
84.332	73,178	1,637,769		1,710,947
84.336	21,234	1,000		22,234
84.340	454,295	14,938,903		15,393,198
84.341	26,877	118,868		145,745
84.342	34,077		188,754	222,831
84.348		20,881		20,881
84.351	92,676			92,676
93.000			158,820	158,820
93.041		12,029		12,029
93.043		71,037	64,949	135,986

Summary of Expenditures of Federal Awards by CFDA Number For the Year Ended June 30, 2001

CED A N	D' · · · · · · · · · · · · · · · · · · ·	TD . 4 . 1		
CFDA Number	Direct Federal	State	Other Agency	Total
93.044	83,603	1,801,514	491,749	2,376,866
93.045		2,189,785	2,015,878	4,205,663
93.046	2,386	17,665	21,039	41,090
93.047	370,270			370,270
93.048	4,245	97,875		102,120
93.103		3,990		3,990
93.104	1,047,869			1,047,869
93.110	450,821	500	63,976	515,297
93.116		43,720		43,720
93.118		29,107		29,107
93.121	56,988			56,988
93.135	1,171,985			1,171,985
93.136		16,720		16,720
93.144		69,475		69,475
93.150		231,671		231,671
93.151	822,426	619		823,045
93.173			40,410	40,410
93.194	11,235			11,235
93.197		103,649		103,649
93.210	12,908,338			12,908,338
93.211	264,048			264,048
93.213	825,898			825,898
93.217		313,062	88,776	401,838
93.226	42,631		76,833	119,464
93.228	4,844,340			4,844,340
93.230	2,032,796	877,414		2,910,210
93.235		110,680	32,561	143,241
93.237	260,737			260,737
93.242	95,700			95,700
93.246	1,569,534			1,569,534
93.260		151,381	3,446	154,827
93.268		295,602	13,922	309,524
93.273	105,389		31,237	136,626
93.278	311,521			311,521
93.279	768,589		403,814	1,172,403
93.283		333,517	16,800	350,317
93.333			997,514	997,514
93.394			7,443	7,443
93.395			1,424,152	1,424,152
93.399	967,110	61,230	128,271	1,156,611
93.441	99,782			99,782

Summary of Expenditures of Federal Awards by CFDA Number For the Year Ended June 30, 2001

	Pass Through			
CFDA Number	Direct Federal	State	Other Agency	Total
<u>Cr Dir i tumber</u>		State	Other rigericy	Total
93.550	247,625			247,625
93.556	2,373	2,264,571	47,960	2,314,904
93.557	121,915			121,915
93.558	835,895	54,042,092	6,706,935	61,584,922
93.560		15,378		15,378
93.561		26,787		26,787
93.563		18,487,761		18,487,761
93.568		45,339,933	2,000	45,341,933
93.569		4,249,646		4,249,646
93.574		5,345		5,345
93.575	210,688	2,058,101	9,384,679	11,653,468
93.576	428,267	983,909	, ,	1,412,176
93.581	230,312	, 		230,312
93.584	, 	1,113,646	804,676	1,918,322
93.585		107,271		107,271
93.590	27,072	112,357		139,429
93.591		12,974		12,974
93.592	87,607	, 		87,607
93.594	61,723			61,723
93.596		85,214,151	9,193	85,223,344
93.600	54,487,742		81,341	54,569,083
93.603		31,538		31,538
93.612	240,364			240,364
93.623	722,341			722,341
93.630		161,053		161,053
93.643		55,662		55,662
93.645		1,806,335	6,943	1,813,278
93.652		14,119		14,119
93.658	259,046	38,213,873		38,472,919
93.667		54,056,083		54,056,083
93.670		478,738		478,738
93.671	109,074	11,577		120,651
93.674		777,850		777,850
93.778	99,626	12,801,045	87,045	12,987,716
93.779		19,200	26,271	45,471
93.837	178,448		325,696	504,144
93.838			44,336	44,336
93.839	77,416		115,023	192,439
93.846	27,784			27,784
93.847	264,709			264,709
93.848	198,743		175,021	373,764
75.010	170,113		175,021	313,104

Summary of Expenditures of Federal Awards by CFDA Number For the Year Ended June 30, 2001

			<u> penunure Amounts</u> Lucusk	
CFDA Number	Direct Federal	Pass Through State Other Agency		Total
CI DA Number	<u>Direct reactai</u>	<u> </u>	Outer Agency	Iotai
93.849	35,809			35,809
93.853	393,630			393,630
93.856	235,031		69,016	304,047
93.859	281,280			281,280
93.864	30,380			30,380
93.912	114,968		36,299	151,267
93.914	2,462,165			2,462,165
93.915		209,466		209,466
93.917		128,028	127,373	255,401
93.918			340,198	340,198
93.919		235,087	31,176	266,263
93.924			13,964	13,964
93.926		1,127,583	228,746	1,356,329
93.929			22,533	22,533
93.938		3,811		3,811
93.940		297,647		297,647
93.958		2,478,339	1,892	2,480,231
93.959	1,008,030	2,042,784	68,477	3,119,291
93.977		65,574		65,574
93.978		34,000		34,000
93.988		10,599	70,214	80,813
93.991		50,327	3,776	54,103
93.994		6,923,896	510,807	7,434,703
93.995	150,935			150,935
94.001		8,422		8,422
94.002	655,598	54,315		709,913
94.003		22,555		22,555
94.004	61,587	145,832		207,419
94.006	526,038	1,031,494		1,557,532
94.007	2,500			2,500
94.011	905,364			905,364
94.016	431,268			431,268
	362,806,099	1,009,191,762	48,071,166	1,420,069,027

EXHIBIT 3

EXPENDITURES OF FEDERAL AWARDS BY SUBRECIPIENT ENTITY

The following exhibit is a summary of expenditures of federal awards by subrecipient entities by type--cities, counties, housing and redevelopment authorities, nonprofit agencies, other governmental agencies, regional development commissions, schools and related agencies, and tribal governments. The federal award expenditures for each entity are summarized by the administering agency type--direct federal, pass-through state, or pass-through other agency. The exhibit identifies if the entity's audit report is in accordance with the reporting elements required by generally accepted governmental auditing standards and OMB Circular A-133. Also presented are entities which were to file an audit but did not.

State of Minnesota Office of the State Auditor Statewide Single Audit

		Pass Through			Audit
Entity Type Name of Entity	Direct Federal	State	Other Agency	Total	Report Acceptable
CITIES					
CITY OF ADA		643,676		643,676	Yes
CITY OF ALBERT LEA		425,471		425,471	Yes
CITY OF ALEXANDRIA	2,500	303,533		306,033	Yes
CITY OF BEJOU	17,338	699,711		717,049	Yes
CITY OF BEMIDJI	237,717	568,966		806,683	Yes
CITY OF BLOOMINGTON	Audit report filed di	d not include repor	rts on federal award	ds.	No
CITY OF BOCK	448,080	375,162		823,242	Yes
CITY OF BRAINERD	56,250	512,429		568,679	Yes
CITY OF BURNSVILLE	Audit report filed di	d not include repor	rts on federal award	ds.	No
CITY OF CAMBRIDGE	110,225	709,816		820,041	Yes
CITY OF CHISAGO CITY	34,258	555,901		590,159	Yes
CITY OF COKATO		476,574		476,574	Yes
CITY OF COLUMBIA HEIGHTS	576,972	12,301	130,081	719,354	Yes
CITY OF COMFREY	Report not filed with	hin single audit dea	adline.		
CITY OF CROOKSTON	593,587	219,946		813,533	Yes
CITY OF CRYSTAL	18,293	171,882	199,638	389,813	Yes
CITY OF DEER RIVER		933,742		933,742	Yes
CITY OF DETROIT LAKES	14,470	582,555		597,025	Yes
CITY OF DULUTH	5,081,429	4,828,153	384,538	10,294,120	Yes
CITY OF DUNNELL	428,056	163,559		591,615	Yes
CITY OF EAST GRAND FORKS	8,484,034	7,229,406		15,713,440	Yes
CITY OF EDEN PRAIRIE	158,784	2,142	240,404	401,330	Yes
CITY OF EDEN VALLEY	703,221	444,453		1,147,674	Yes
CITY OF ELY		821,325	21,244	842,569	Yes
CITY OF FARIBAULT	145,618	606,977	16,514	769,109	Yes
CITY OF FOLEY		442,000		442,000	Yes
CITY OF FOSSTON	Report not filed with	hin single audit dea	adline.		
CITY OF FRAZEE		476,634		476,634	Yes
CITY OF FROST	347,800	597,942		945,742	Yes
CITY OF GRANITE FALLS		1,451,493		1,451,493	Yes
CITY OF HACKENSACK	684,507	972,845		1,657,352	Yes
CITY OF HANOVER		1,702,674		1,702,674	Yes
CITY OF HIBBING	12,260	436,017		448,277	Yes

State of Minnesota Office of the State Auditor Statewide Single Audit

		Pass Th	rough		Audit Report Acceptable
Entity Type Name of Entity	Direct Federal	State	Other Agency	Total	
CITIES (continued)					
CITY OF HUTCHINSON		654,453		654,453	Yes
CITY OF JORDAN	78,616	4,594,342		4,672,958	Yes
CITY OF KILKENNY	456,000	532,834		988,834	Yes
CITY OF LAKE CITY		1,241,017		1,241,017	Yes
CITY OF LITCHFIELD		968,715		968,715	Yes
CITY OF MAHNOMEN	544,184	710,101		1,254,285	Yes
CITY OF MANKATO		940,135		940,135	Yes
CITY OF MAYER		689,274		689,274	Yes
CITY OF MELROSE	68,744	415,965		484,709	Yes
CITY OF MINNEAPOLIS	25,834,164	7,513,374	582,814	33,930,352	Yes
CITY OF MONTEVIDEO	781,539	54,742	6,620	842,901	Yes
CITY OF MONTICELLO		507,070		507,070	Yes
CITY OF MOORHEAD	1,314,347	304,907		1,619,254	Yes
CITY OF MOUNTAIN LAKE	52,259	313,233		365,492	Yes
CITY OF NASHWAUK		448,273		448,273	Yes
CITY OF NEW ULM		647,417		647,417	Yes
CITY OF NORTH MANKATO		627,712		627,712	Yes
CITY OF NORTHFIELD		8,256,819		8,256,819	Yes
CITY OF PALISADE		683,507		683,507	Yes
CITY OF PERHAM	2,898,002	980,271		3,878,273	Yes
CITY OF PLYMOUTH	2,042,700	11,780	5,587	2,060,067	Yes
CITY OF RAMSEY	48,002	4,329,124		4,377,126	Yes
CITY OF RED WING	120,000	2,096,761		2,216,761	Yes
CITY OF RICHFIELD	1,187,687	670,909	304,427	2,163,023	Yes
CITY OF ROCHESTER	2,036,794	4,228,256	1,650	6,266,700	Yes
CITY OF ROSEMOUNT	17,652	274,065	127,684	419,401	Yes
CITY OF ROSEVILLE	98,356	1,803,385	109,973	2,011,714	Yes
CITY OF ROYALTON		845,313		845,313	Yes
CITY OF SAVAGE	76,536	4,391,709		4,468,245	Yes
CITY OF SPRING VALLEY		389,730		389,730	Yes
CITY OF ST CLOUD	791,976	5,027,146	21,146	5,840,268	Yes
CITY OF ST MICHAEL		4,005,519		4,005,519	Yes
CITY OF ST PAUL	11,624,262	8,400,412	1,729,651	21,754,325	Yes
CITY OF ST PETER	2,564,243	500,118		3,064,361	Yes
				•	

State of Minnesota Office of the State Auditor Statewide Single Audit

		Pass Through			Audit
Entity Type Name of Entity	Direct Federal	State	Other Agency	Total	Report Acceptable
CITIES (continued)					
CITY OF TOWER		775,944		775,944	Yes
CITY OF TWO HARBORS		667,125		667,125	Yes
CITY OF VERGAS	446,234	242,599		688,833	Yes
CITY OF VIRGINIA	50,481	3,043,017	8,527	3,102,025	Yes
CITY OF WALKER		475,264		475,264	Yes
CITY OF WARREN	49,440	1,307,590		1,357,030	Yes
TOTAL	71,337,617	101,937,212	3,890,498	177,165,327	
COUNTIES					
AITKIN COUNTY	35,048	1,560,352		1,595,400	Yes
ANOKA COUNTY	2,464,840	18,578,651		21,043,491	Yes
BECKER COUNTY	119,492	2,378,549		2,498,041	Yes
BELTRAMI COUNTY		4,945,834	92,769	5,038,603	Yes
BENTON COUNTY	29,908	1,825,800		1,855,708	Yes
BLUE EARTH COUNTY		4,458,584		4,458,584	Yes
BROWN COUNTY		2,029,470		2,029,470	Yes
CARLTON COUNTY	290,781	3,265,112	147,930	3,703,823	Yes
CARVER COUNTY		2,107,894		2,107,894	Yes
CASS COUNTY	72,887	3,813,640		3,886,527	Yes
CHIPPEWA COUNTY		564,930		564,930	Yes
CHISAGO COUNTY		1,858,490	3,200	1,861,690	Yes
CLAY COUNTY	57,066	4,444,356	33,222	4,534,644	Yes
CLEARWATER COUNTY	1,600	1,034,581	512	1,036,693	Yes
COOK COUNTY	79,250	2,152,665	15,328	2,247,243	Yes
COTTONWOOD COUNTY		774,475		774,475	Yes
CROW WING COUNTY	37,662	3,902,329	990	3,940,981	Yes
DAKOTA COUNTY	2,666,792	21,111,565		23,778,357	Yes
DODGE COUNTY	3,903	1,031,883		1,035,786	Yes
DOUGLAS COUNTY	81,834	1,985,478	56,480	2,123,792	Yes
FILLMORE COUNTY		1,173,571		1,173,571	Yes
FREEBORN COUNTY		2,503,537	2,000	2,505,537	Yes
GOODHUE COUNTY	32,506	1,989,768	6,707	2,028,981	Yes
GRANT COUNTY		317,925	21,589	339,514	Yes
HENNEPIN COUNTY	12,638,982	138,665,961	1,051,220	152,356,163	Yes
HOUSTON COUNTY		966,537	14,978	981,515	Yes

State of Minnesota Office of the State Auditor Statewide Single Audit

		Pass Thr	ough		Audit
Entity Type Name of Entity	Direct Federal	State	Other Agency	Total	Report Acceptable
COUNTIES (continued)			- Ingeney		
HUBBARD COUNTY		1,585,317	11,044	1,596,361	Yes
ISANTI COUNTY		1,819,339	6,754	1,826,093	Yes
ITASCA COUNTY	117,321	2,330,389		2,447,710	Yes
JACKSON COUNTY	5,739	925,600		931,339	Yes
KANABEC COUNTY	11,604	731,503	88,278	831,385	Yes
KANDIYOHI COUNTY	81,504	9,289,456		9,370,960	Yes
KITTSON COUNTY		880,459	2,742	883,201	Yes
KOOCHICHING COUNTY	28,526	884,210		912,736	Yes
LAKE COUNTY	136,546	2,492,287	36,987	2,665,820	Yes
LAKE OF THE WOODS COUNTY		426,305		426,305	Yes
LE SUEUR COUNTY	33,852	999,644		1,033,496	Yes
MAHNOMEN COUNTY	54,560	467,514		522,074	Yes
MARSHALL COUNTY		1,163,215		1,163,215	Yes
MARTIN COUNTY	66,066	248,532		314,598	Yes
MCLEOD COUNTY	35,513	1,486,369	3,443	1,525,325	Yes
MEEKER COUNTY		1,496,709	4,325	1,501,034	Yes
MILLE LACS COUNTY	110,026	1,668,752		1,778,778	Yes
MORRISON COUNTY		2,769,935	30,276	2,800,211	Yes
MOWER COUNTY	39,520	2,797,515		2,837,035	Yes
NICOLLET COUNTY		1,207,695	23,734	1,231,429	Yes
NOBLES COUNTY	14,276	1,353,736		1,368,012	Yes
NORMAN COUNTY		569,931		569,931	Yes
OLMSTED COUNTY	10,002	12,256,416		12,266,418	Yes
OTTER TAIL COUNTY	34,105	4,706,821	35,275	4,776,201	Yes
PENNINGTON COUNTY		664,900	14,000	678,900	Yes
PINE COUNTY	50,000	1,469,910	326,387	1,846,297	Yes
PIPESTONE COUNTY		416,428	5,280	421,708	Yes
POLK COUNTY		4,706,133	2,788	4,708,921	Yes
POPE COUNTY		749,126	67,540	816,666	Yes
RAMSEY COUNTY	1,847,889	53,788,307	824,812	56,461,008	Yes
REDWOOD COUNTY		851,020		851,020	Yes
RENVILLE COUNTY		1,336,464		1,336,464	Yes
RICE COUNTY	1,036,389	2,261,952		3,298,341	Yes
ROCK COUNTY		661,954		661,954	Yes

State of Minnesota Office of the State Auditor Statewide Single Audit

	Direct Federal	Pass Through			Audit
Entity Type Name of Entity		State	Other Agency	Total	Report Acceptable
COUNTIES (continued)			Agency		
ROSEAU COUNTY	4,182	2,160,092	6,000	2,170,274	Yes
SCOTT COUNTY	13,714	2,272,557	106,271	2,392,542	Yes
SHERBURNE COUNTY	88,648	3,350,849	9,600	3,449,097	Yes
SIBLEY COUNTY		848,450	38,024	886,474	Yes
ST LOUIS COUNTY	4,066,288	14,386,722	661,031	19,114,041	Yes
STEARNS COUNTY	22,295	7,777,887	22,080	7,822,262	Yes
STEELE COUNTY		1,980,549		1,980,549	Yes
STEVENS COUNTY		425,975		425,975	Yes
SWIFT COUNTY		345,163		345,163	Yes
TODD COUNTY	30,140	1,968,559	398,384	2,397,083	Yes
WABASHA COUNTY	22,463	859,147		881,610	Yes
WADENA COUNTY	60,360	2,836,920	91,802	2,989,082	Yes
WASECA COUNTY	41,933	2,118,803		2,160,736	Yes
WASHINGTON COUNTY	196,349	11,348,592		11,544,941	Yes
WATONWAN COUNTY		1,208,632		1,208,632	Yes
WILKIN COUNTY		795,883	27,827	823,710	Yes
WINONA COUNTY	33,952	2,087,800		2,121,752	Yes
WRIGHT COUNTY	146,263	2,781,381	33,487	2,961,131	Yes
YELLOW MEDICINE COUNTY		647,876		647,876	Yes
TOTAL	27,052,576	411,107,617	4,325,096	442,485,289	
HOUSING AND REDEVELOPMENT AUTHORITIES					
DULUTH HRA	7,245,143	174,559	1,538,079	8,957,781	Yes
RED WING HRA	1,147,950	391,771		1,539,721	Yes
TOTAL	8,393,093	566,330	1,538,079	10,497,502	
NONPROFIT AGENCIES					
ADULTS & CHILDRENS ALLIANCE INC		3,312,140		3,312,140	Yes
ALLINA HEALTH SYSTEM	458,769	177,331	1,811,776	2,447,876	Yes
AMHERST WILDER FOUNDATION	Audit report filed d	id not include repor	ts on federal awar	ds.	No
ANOKA COUNTY COMM ACTION PROG INC	4,246,090	1,801,268	9,625,977	15,673,335	Yes
ARROWHEAD ECON OPPORTUNITY AGENCY	Report not received	l in time for this pub	olication.		
BI-COUNTY COMM ACTION COUNCIL	2,285,022	2,235,171	150,392	4,670,585	Yes
BRIDGES MEDICAL SERVICES		1,694,743		1,694,743	Yes
CHILD CARE AND NUTRITION INC	Report not filed with	thin single audit dea	dline.		
CHILD CARE CHOICES INC	Report not filed wit	thin single audit dea	dline.		

State of Minnesota Office of the State Auditor Statewide Single Audit

				rough		Audit
Entity Type Name of Entity	Direct Federal	State	Other Agency	Total	Report Acceptable	
	GENCIES (continued)	D	1	11.		
	E RESOURCES & REFERRAL INC	Report not filed with	C	adline.		77
	ADVOCATE PROG OF MANKATO		2,181,412		2,181,412	Yes
	WORLD LEARNING CENTER	Report not received	•			
	IN OPPORTUNITY COUNCIL	1,299,475	89,516	349,451	1,738,442	Yes
	ON FOR SUBURBAN HENNEPIN	Report not filed with	_	adline.		
	Y ACTION OF MPLS		13,129,510		13,129,510	Yes
COUNCIL FO	OR EXCELLENCE IN GOVT	Report not received	in time for this pu	blication.		
DULUTH CO	MM ACTION PROG INC	Report not filed with	hin single audit de	adline.		
GOODWILL	INDUSTRIES/EASTER SEALS	449,075	175,788	79,122	703,985	Yes
GREATER M	PLS DAY CARE ASSOCIATION	Report not received	in time for this pu	blication.		
HEARTLANI	O COMMUNITY ACTION AGENCY	1,662,266	1,896,232	1,647,983	5,206,481	Yes
INTER-COUN	NTY COMMUNITY COUNCIL	945,992	1,065,229	95,103	2,106,324	Yes
INTERCULT	URAL MUTUAL ASSIST ASSN		311,683	218,115	529,798	Yes
KOOTASCA	COMM ACTION INC	1,518,074	3,476,218	155,986	5,150,278	Yes
LAKES & PIN	NES COMM ACT COUNCIL	1,895,339	4,313,543		6,208,882	Yes
LIFETRACK	RESOURCES		414,238	2,485,732	2,899,970	Yes
LUTHERAN	SOCIAL SERVICE OF MN	1,851,735	2,135,874	1,724,390	5,711,999	Yes
MAHUBE CO	OMMUNITY COUNCIL	2,183,559	1,998,696		4,182,255	Yes
METRO ARE	A AGENCY ON AGING	Report not received	in time for this pu	blication.		
MIGRANT H	EALTH SERVICES	1,684,502	154,444	41,930	1,880,876	Yes
MN AIDS PR	OJECT	Report not filed with	hin single audit de	adline.		
MN CHILD C	CARE RESOURCE REFERRAL INC	Report not filed with	hin single audit de	adline.		
MN INSTITU	TE OF PUBLIC HEALTH	1,979,760	746,947	31,237	2,757,944	Yes
MN LICENSE	ED FAMILY CHILD CARE ASSN		3,157,399		3,157,399	Yes
MN VALLEY	ACTION COUNCIL	2,385,654	5,971,490	1,334,800	9,691,944	Yes
MPLS AMER	ICAN INDIAN CENTER	Report not received	in time for this pu		,,0,1,,,11	
	RESEARCH FOUNDATION	4,947,188	19,461	2,345,304	7,311,953	Yes
NW COMM A		1,403,256	997,286	4,500	2,405,042	Yes
	-WADENA COMM ACT CNCL	1,029,298	971,918	1,586	2,002,802	Yes
PACER CENT		4,590,087	667,854	120,605	5,378,546	Yes
	ILIES COLLABORATIVE	1,047,869	153,153		1,201,022	Yes
	COMMUNITY ACTION INC	11,310,139	840,486	113,000	1,201,022	Yes
	LLET HEALTH SERVICES	972,038	1,365	284,626		Yes
PERSPECTIV		171,416	180,872	ŕ	1,258,029	Yes
FERSPECTIV	LO INC	1/1,410	100,872	643,477	995,765	res

State of Minnesota Office of the State Auditor Statewide Single Audit

		Pass Through			Audit
Entity Type Name of Entity	Direct - Federal	State	Other Agency	Total	Report Acceptable
NONPROFIT AGENCIES (continued) PILLSBURY UNITED NEIGHBORHOOD SRVS	Report not filed wi	thin single audit de	adline.		
PRAIRIE FIVE COMM ACT CNL	1,054,959	1,478,956	281,234	2,815,149	Yes
PRIME PROVIDERS INC	Report not filed wi	thin single audit de	adline.	,, -	
PROVIDERS CHOICE INC		19,268,949		19,268,949	Yes
RAMSEY ACTION PROGRAMS	Report not filed wi	thin single audit de	adline.	, ,	
REACH-UP INCORPORATED	3,224,318	50,505		3,274,823	Yes
RESOURCE INC	Report not filed wi	thin single audit de	adline.	, ,	
RESOURCES FOR CHILD CARING INC	Report not received	d in time for this pu	blication.		
RURAL MN CEP INC	Report not received	d in time for this pu	blication.		
SCOPE RESOURCES CENTER INC	Report not filed wi	thin single audit de	adline.		
SCOTT CARVER DAKOTA COMM ACT AGENCY	1,848,256	2,378,448	697,247	4,923,951	Yes
SE AND SOUTH CENTRAL MN INITIATIVE FUND	1,008,663	582,296		1,590,959	Yes
SECOND HARVEST FOOD BANK OF MPLS	8,000	805,174		813,174	Yes
SEMCAC INC	1,695,159	3,293,186	964,843	5,953,188	Yes
ST THOMAS UNIVERSITY	Report not received	d in time for this pu	blication.		
SUSTAINABLE RESOURCES CENTER	Report not filed wi	thin single audit de	adline.		
SW MN OPPORTUNITY CNL	870,887	1,766,493	54,681	2,692,061	Yes
SW MN PIC		1,381,059	1,211,444	2,592,503	Yes
THE BRIDGE FOR RUNAWAY YOUTH, INC	489,297	7,271	244,795	741,363	Yes
THREE RIVERS COMM ACT PROG	1,474,218	1,575,595	61,769	3,111,582	Yes
TRI-COUNTY ACTION PROGRAMS		2,644,395	129,886	2,774,281	Yes
TRI-COUNTY COMM ACTION PROGRAM	1,960,814	760,064		2,720,878	Yes
TRI-VALLEY OPPORTUNITY COUNCIL INC	5,670,121	2,886,911	322,775	8,879,807	Yes
WEST CENTRAL MIGRANTS	Report not filed wi	thin single audit de	adline.		
WEST CENTRAL MN COMM ACTION INC	1,309,450	3,592,997		4,902,447	Yes
WESTERN COMMUNITY ACTION INC	1,100,330	3,077,920	522,574	4,700,824	Yes
WORKFORCE DEVELOPMENT INC		3,522,850		3,522,850	Yes
WRIGHT COUNTY COMMUNITY ACTION INC	1,190,827	1,353,703	388,773	2,933,303	Yes
TOTAL	73,221,902	104,698,039	28,145,113	206,065,054	
OTHER GOVERNMENTAL AGENCIES					
ARROWHEAD REGIONAL CORRECTIONS		317,579		317,579	Yes
CARLTON COOK LAKE ST LOUIS CO HL BD		898,871		898,871	Yes
COTTONWOOD JACKSON CHS		367,828		367,828	Yes
COUNTRYSIDE PUBLIC HEALTH SERVICE		1,066,062	8,350	1,074,412	Yes

State of Minnesota Office of the State Auditor Statewide Single Audit

		Pass Thr	ough		Audit
Entity Type Name of Entity	Direct Federal	State	Other Agency	Total	Report Acceptable
OTHER GOVERNMENTAL AGENCIES (continued)	· ——				
DULUTH AIRPORT AUTHORITY	899,774	635,734		1,535,508	Yes
DULUTH TRANSIT AUTHORITY	652,391	814		653,205	Yes
HUMAN SERV OF FARIBAULT & MARTIN CO		1,438,125		1,438,125	Yes
LINCOLN LYON MURRAY HUMAN SERVICES		1,264,417		1,264,417	Yes
LINCOLN-LYON-MURRAY-PIPESTONE CHS		870,022	5,258	875,280	Yes
LITCHFIELD PUBLIC UTILITIES COMMISSION		968,715		968,715	Yes
MARSHALL-POLK RURAL WATER		708,000		708,000	Yes
MEEKER-MCLEOD-SIBLEY CHS	40,000	506,340		546,340	Yes
METRO AIRPORTS COMMISSION		30,824,374		30,824,374	Yes
MPLS PARK & RECREATION BD	113,875	103,128	482,332	699,335	Yes
MPLS YOUTH COORDINATING BD		152,931	578,277	731,208	Yes
MULTI-COUNTY NURSING SERVICE		687,463	3,452	690,915	Yes
NE MN OFFICE OF JOB TRAINING		2,652,202	2,045	2,654,247	Yes
NOBLES ROCK PUBLIC HEALTH		521,614		521,614	Yes
NORTH COUNTRY CHS		1,190,346	19,000	1,209,346	Yes
QUIN COUNTY COMM HEALTH SERVICE		1,240,758	11,558	1,252,316	Yes
RAINBOW RIDER		488,587		488,587	Yes
SOUTHWEST METRO TRANSIT COMMISSION		2,173,653		2,173,653	Yes
ST PAUL REGIONAL WATER SERVICES		1,104,921		1,104,921	Yes
STEARNS-BENTON EMPLOYMENT TRNG CNCL		604,701		604,701	Yes
UNIVERSITY OF MINNESOTA	Report not received	in time for this pub	olication.		
WESTERN LAKE SUPERIOR SANITARY DIST		16,635,494	18,228	16,653,722	Yes
TOTAL	1,706,040	67,422,679	1,128,500	70,257,219	
REGIONAL DEVELOPMENT COMMISSIONS					
ARROWHEAD REG DEVELOP COMM	1,362,048	2,074,035		3,436,083	Yes
EAST CENTRAL REG DEVELOP COMM	483,075	457,068		940,143	Yes
METROPOLITAN COUNCIL	82,656,424	30,635,016		113,291,440	Yes
MID-MINNESOTA DEVELOPMENT COMM	861,107	1,311,067		2,172,174	Yes
NW REG DEVELOP COMM	2,194,543	517,911		2,712,454	Yes
REGION 5 DEVELOP COMM	Report not received	in time for this pub	olication.		
REGION NINE DEVELOPMENT COMMISSION	164,837	1,759,693		1,924,530	Yes
SW REG DEVELOP COMM	Report not received	in time for this pub	olication.		
UPPER MN VALLEY REG DEVELOP COMM	237,253	1,464,905		1,702,158	Yes
TOTAL	87,959,287	38,219,695	0	126,178,982	

State of Minnesota Office of the State Auditor Statewide Single Audit

		Pass Through			Audit
Entity Type Name of Entity	Direct Federal	State	Other Agency	Total	Report Acceptable
SCHOOLS AND RELATED AGENCIES					
AREA SPEC ED COOP		722,251		722,251	Yes
BEMIDJI INTERDISTRICT COUNCIL		1,133,775		1,133,775	Yes
BENTON-STEARNS EDUCATION DISTRICT		1,201,606	107,275	1,308,881	Yes
CARVER-SCOTT EDUCATIONAL COOP	Failed to report in c	compliance with Mi	nnesota statutes.		
CROW RIVER SPECIAL ED COOP		442,501		442,501	Yes
DULUTH PUBLIC SCHOOLS ACADEMY		304,776		304,776	Yes
FERGUS FALLS SPEC ED COOP	Failed to report in c	compliance with Mi	nnesota statutes.		
FRESHWATER EDUCATION DISTRICT		949,020		949,020	Yes
GOODHUE COUNTY EDUCATION DISTRICT		349,094		349,094	Yes
HEART OF EARTH CHARTER SCHOOL	Failed to report in c	compliance with Mi	nnesota statutes.		
HIAWATHA VALLEY EDUCATION DISTRICT		1,584,883		1,584,883	Yes
HOPE COMMUNITY ACADEMY	Failed to report in c	compliance with Mi	nnesota statutes.		
INTERMEDIATE SCHOOL DISTRICT 287		647,376	684,139	1,331,515	Yes
INTERMEDIATE SCHOOL DISTRICT 917		739,439	38,752	778,191	Yes
ISD 0001 AITKIN		458,344		458,344	Yes
ISD 0004 MCGREGOR	12,490	559,070		571,560	Yes
ISD 0011 ANOKA-HENNEPIN	97,945	10,275,400	132,398	10,505,743	Yes
ISD 0012 CENTENNIAL	13,139	1,442,302	25,644	1,481,085	Yes
ISD 0013 COLUMBIA HEIGHTS	215,218	1,209,348	36,538	1,461,104	Yes
ISD 0014 FRIDLEY	44,139	884,792		928,931	Yes
ISD 0015 ST FRANCIS		1,297,284	10,071	1,307,355	Yes
ISD 0016 SPRING LAKE PARK		1,207,729		1,207,729	Yes
ISD 0022 DETROIT LAKES	47,820	1,420,451		1,468,271	Yes
ISD 0023 FRAZEE	14,294	638,998		653,292	Yes
ISD 0025 PINE POINT	225,667	192,561		418,228	Yes
ISD 0031 BEMIDJI	228,777	3,690,700		3,919,477	Yes
ISD 0032 BLACKDUCK	36,575	340,828		377,403	Yes
ISD 0038 RED LAKE	5,886,566	1,270,390	14,000	7,170,956	Yes
ISD 0047 SAUK RAPIDS		611,415	277,056	888,471	Yes
ISD 0051 FOLEY		517,745	106,448	624,193	Yes
ISD 0077 MANKATO		2,488,642		2,488,642	Yes
ISD 0088 NEW ULM		482,563	20,998	503,561	Yes
ISD 0093 CARLTON	184,602	283,011		467,613	Yes

State of Minnesota Office of the State Auditor Statewide Single Audit

		Pass Thr	ough		Audit Report Acceptable
Entity Type Name of Entity	Direct Federal	State	Other Agency	Total	
SCHOOLS AND RELATED AGENCIES (continued)			rigency		
ISD 0094 CLOQUET	345,316	2,031,528		2,376,844	Yes
ISD 0110 WACONIA		432,635		432,635	Yes
ISD 0112 CHASKA		1,273,203	52,755	1,325,958	Yes
ISD 0113 WALKER-AKELEY	266,718	504,754		771,472	Yes
ISD 0115 CASS LAKE - BENA	1,912,292	935,095	14,922	2,862,309	Yes
ISD 0118 REMER	242,696	491,762		734,458	Yes
ISD 0129 MONTEVIDEO		742,992	87,000	829,992	Yes
ISD 0138 NORTH BRANCH		932,768		932,768	Yes
ISD 0152 MOORHEAD	50,644	2,735,179		2,785,823	Yes
ISD 0162 BAGLEY	173,672	642,409		816,081	Yes
ISD 0166 COOK COUNTY	93,261	133,610	174,019	400,890	Yes
ISD 0177 COTTONWOOD & JACKSON		373,428		373,428	Yes
ISD 0181 BRAINERD	64,374	3,594,060		3,658,434	Yes
ISD 0182 CROSBY	Failed to report in co	ompliance with Mi	nnesota statutes.		
ISD 0191 BURNSVILLE	3,000	2,402,932	54,579	2,460,511	Yes
ISD 0192 FARMINGTON		890,572		890,572	Yes
ISD 0194 LAKEVILLE		1,514,020	26,376	1,540,396	Yes
ISD 0196 ROSEMOUNT	465,855	4,977,179		5,443,034	Yes
ISD 0197 WEST ST PAUL		1,164,964		1,164,964	Yes
ISD 0199 INVER GROVE HEIGHTS		1,040,695		1,040,695	Yes
ISD 0200 HASTINGS	Failed to report in co	ompliance with Mi	nnesota statutes.		
ISD 0206 ALEXANDRIA		1,706,452		1,706,452	Yes
ISD 0241 ALBERT LEA		1,722,445	2,605	1,725,050	Yes
ISD 0256 RED WING	20,541	975,945		996,486	Yes
ISD 0270 HOPKINS	21,567	2,216,933		2,238,500	Yes
ISD 0271 BLOOMINGTON		3,362,935	24,126	3,387,061	Yes
ISD 0272 EDEN PRAIRIE		1,702,097	67,759	1,769,856	Yes
ISD 0273 EDINA		960,673	47,138	1,007,811	Yes
ISD 0276 MINNETONKA		1,208,726	54,815	1,263,541	Yes
ISD 0277 WESTONKA		688,471	38,951	727,422	Yes
ISD 0278 ORONO		348,787	5,235	354,022	Yes
ISD 0279 OSSEO	Audit report filed di	d not include repor	ts on federal award	ls.	No
ISD 0280 RICHFIELD		1,662,358	12,802	1,675,160	Yes
ISD 0281 ROBBINSDALE	22,248	4,269,992	50,429	4,342,669	Yes

State of Minnesota Office of the State Auditor Statewide Single Audit

Entity Type Name of Entity		Pass Through			Audit
	Direct - Federal	State	Other Agency	Total	Report Acceptable
SCHOOLS AND RELATED AGENCIES (continued) ISD 0282 ST ANTHONY-NEW BRIGHTON	Failed to report in co	ompliance with Mi	innesota statutes.		
ISD 0283 ST LOUIS PARK		1,819,895	95,060	1,914,955	Yes
ISD 0284 WAYZATA		1,309,619		1,309,619	Yes
ISD 0286 BROOKLYN CENTER		933,490		933,490	Yes
ISD 0300 LA CRESCENT		302,981		302,981	Yes
ISD 0309 PARK RAPIDS		814,465	272,679	1,087,144	Yes
ISD 0316 COLERAINE	31,416	655,958	3,761	691,135	Yes
ISD 0317 DEER RIVER	361,819	600,204		962,023	Yes
ISD 0318 GRAND RAPIDS	41,531	2,333,620	175,568	2,550,719	Yes
ISD 0332 MORA	21,007	617,742		638,749	Yes
ISD 0333 OGILVIE	15,875	312,394		328,269	Yes
ISD 0345 NEW LONDON-SPICER		399,045	75,362	474,407	Yes
ISD 0347 WILLMAR		1,778,470		1,778,470	Yes
ISD 0361 INTERNATIONAL FALLS	29,360	751,000		780,360	Yes
ISD 0378 DAWSON-BOYD		323,838	110,268	434,106	Yes
ISD 0381 LAKE SUPERIOR	107,386	553,110		660,496	Yes
ISD 0394 MONTGOMERY-LONSDALE		371,490		371,490	Yes
ISD 0413 MARSHALL		816,187		816,187	Yes
ISD 0423 HUTCHINSON		719,807	4,324	724,131	Yes
ISD 0432 MAHNOMEN	1,223,438	504,332		1,727,770	Yes
ISD 0435 WAUBUN	510,953	473,059	9,589	993,601	Yes
ISD 0465 LITCHFIELD		455,218	39,576	494,794	Yes
ISD 0466 DASSEL-COKATO		468,298	37,148	505,446	Yes
ISD 0477 PRINCETON		755,609	161,862	917,471	Yes
ISD 0480 ONAMIA	59,907	553,423		613,330	Yes
ISD 0482 LITTLE FALLS	Failed to report in co	ompliance with Mi	nnesota statutes.		
ISD 0484 PIERZ		578,257		578,257	Yes
ISD 0492 AUSTIN		1,599,344		1,599,344	Yes
ISD 0500 SOUTHLAND		363,667		363,667	Yes
ISD 0508 ST PETER		483,595		483,595	Yes
ISD 0518 WORTHINGTON	9,969	1,165,985		1,175,954	Yes
ISD 0535 ROCHESTER	3,789	5,246,805		5,250,594	Yes
ISD 0544 FERGUS FALLS		740,302		740,302	Yes
ISD 0548 PELICAN RAPIDS		356,242		356,242	Yes

State of Minnesota Office of the State Auditor Statewide Single Audit

	Direct Federal	Pass Th	rough		Audit	
Entity Type Name of Entity		State	Other Agency	Total	Report Acceptable	
SCHOOLS AND RELATED AGENCIES (continued)			rigency			
ISD 0549 PERHAM		711,413		711,413	Yes	
ISD 0564 THIEF RIVER FALLS	10,210	1,000,949		1,011,159	Yes	
ISD 0578 PINE CITY		535,493		535,493	Yes	
ISD 0593 CROOKSTON	43,009	715,258	14,753	773,020	Yes	
ISD 0595 EAST GRAND FORKS	14,451	800,295	72,692	887,438	Yes	
ISD 0599 FERTILE-BELTRAMI	3,000	986,571		989,571	Yes	
ISD 0601 FOSSTON	13,928	304,570		318,498	Yes	
ISD 0621 MOUNDS VIEW	17,593	3,081,025	93,464	3,192,082	Yes	
ISD 0622 NORTH ST PAUL-MAPLEWOOD		3,618,368	8,975	3,627,343	Yes	
ISD 0623 ROSEVILLE		1,723,668		1,723,668	Yes	
ISD 0624 WHITE BEAR LAKE		2,149,014	50,518	2,199,532	Yes	
ISD 0625 ST PAUL	4,031,566	34,893,307	2,317,815	41,242,688	Yes	
ISD 0656 FARIBAULT		1,570,221		1,570,221	Yes	
ISD 0659 NORTHFIELD		855,140		855,140	Yes	
ISD 0682 ROSEAU		409,108		409,108	Yes	
ISD 0690 WARROAD	430,827	540,884		971,711	Yes	
ISD 0695 CHISHOLM	53,103	314,971		368,074	Yes	
ISD 0700 HERMANTOWN		354,421		354,421	Yes	
ISD 0701 HIBBING	52,303	1,156,265		1,208,568	Yes	
ISD 0704 PROCTOR		518,797		518,797	Yes	
ISD 0706 VIRGINIA	11,624	1,286,705	645	1,298,974	Yes	
ISD 0707 NETT LAKE	317,346	94,145	13,116	424,607	Yes	
ISD 0709 DULUTH	2,245,289	5,878,210	11,280	8,134,779	Yes	
ISD 0712 MOUNTAIN IRON-BUHL		287,350	56,026	343,376	Yes	
ISD 0717 JORDAN		274,796	47,532	322,328	Yes	
ISD 0719 PRIOR LAKE		621,983		621,983	Yes	
ISD 0720 SHAKOPEE	17,907	589,803	294,539	902,249	Yes	
ISD 0727 BIG LAKE		374,943		374,943	Yes	
ISD 0728 ELK RIVER		1,911,567		1,911,567	Yes	
ISD 0739 KIMBALL		233,885	82,192	316,077	Yes	
ISD 0740 MELROSE		500,277		500,277	Yes	
ISD 0741 PAYNESVILLE		341,893		341,893	Yes	
ISD 0742 ST CLOUD	736,976	4,191,266		4,928,242	Yes	
ISD 0743 SAUK CENTRE		408,818		408,818	Yes	

State of Minnesota Office of the State Auditor Statewide Single Audit

	Direct Federal	Pass Thr	ough		Audit	
Entity Type Name of Entity		State	Other Agency	Total	Report Acceptable	
SCHOOLS AND RELATED AGENCIES (continued)	·		- Ingeney			
ISD 0745 ALBANY		385,736		385,736	Yes	
ISD 0748 SARTELL		293,584	102,671	396,255	Yes	
ISD 0750 ROCORI AREA SCHOOLS		404,294		404,294	Yes	
ISD 0761 OWATONNA		1,566,585		1,566,585	Yes	
ISD 0777 BENSON		283,766	40,000	323,766	Yes	
ISD 0786 BERTHA-HEWITT		353,720	1,549	355,269	Yes	
ISD 0820 SEBEKA		318,946		318,946	Yes	
ISD 0821 MENAHGA		349,688		349,688	Yes	
ISD 0829 WASECA		1,148,154		1,148,154	Yes	
ISD 0831 FOREST LAKE		1,873,836	34,540	1,908,376	Yes	
ISD 0832 MAHTOMEDI		498,760	10,739	509,499	Yes	
ISD 0833 SO WASHINGTON COUNTY		2,923,878		2,923,878	Yes	
ISD 0834 STILLWATER		1,774,882	30,082	1,804,964	Yes	
ISD 0837 MADELIA		350,462		350,462	Yes	
ISD 0840 ST JAMES		628,339		628,339	Yes	
ISD 0846 BRECKENRIDGE		378,471		378,471	Yes	
ISD 0861 WINONA	Failed to report in o	compliance with Mi	nnesota statutes.			
ISD 0876 ANNANDALE		367,706	53,333	421,039	Yes	
ISD 0877 BUFFALO		1,101,928		1,101,928	Yes	
ISD 0879 DELANO		286,865	25,426	312,291	Yes	
ISD 0882 MONTICELLO		1,336,331	35,895	1,372,226	Yes	
ISD 0883 ROCKFORD		323,888		323,888	Yes	
ISD 0891 CANBY		316,439		316,439	Yes	
ISD 0911 CAMBRIDGE	6,517	1,870,549		1,877,066	Yes	
ISD 0912 MILACA		559,043		559,043	Yes	
ISD 2134 UNITED SOUTH CENTRAL		406,788		406,788	Yes	
ISD 2135 MAPLE RIVER		352,166		352,166	Yes	
ISD 2137 KINGSLAND		346,270		346,270	Yes	
ISD 2142 ST LOUIS COUNTY	167,711	1,296,416	283,424	1,747,551	Yes	
ISD 2143 WATERVILLE-ELYSIAN-MORRISTOWN		323,563		323,563	Yes	
ISD 2144 CHISAGO LAKES		606,458		606,458	Yes	
ISD 2149 MINNEWASKA		650,856		650,856	Yes	
ISD 2154 EVELETH-GILBERT		457,976	108,736	566,712	Yes	
ISD 2155 WADENA-DEER CREEK		991,152		991,152	Yes	
				*		

State of Minnesota Office of the State Auditor Statewide Single Audit

		Pass Thi	rough		Audit	
Entity Type Name of Entity	Direct Federal	State	Other Agency	Total	Report Acceptable	
SCHOOLS AND RELATED AGENCIES (continued)	279 102	145.076	2.000		V	
ISD 2159 BUFFALO LAKE-HECTOR	278,102	145,976	3,000	427,078	Yes	
ISD 2164 DILWORTH-GLYNDON-FELTON	52.022	355,798	108,798	464,596	Yes	
ISD 2165 HINCKLEY-FINLAYSON	53,032	442,900		495,932	Yes	
ISD 2169 MURRAY COUNTY		299,448	35,823	335,271	Yes	
ISD 2170 STAPLES-MOTLEY		944,671	44,263	988,934	Yes	
ISD 2174 PINE RIVER - BACKUS		579,166		579,166	Yes	
ISD 2184 LUVERNE		402,025	75,916	477,941	Yes	
ISD 2190 YELLOW MEDICINE EAST	27,151	336,548	95,176	458,875	Yes	
ISD 2198 FILLMORE CENTRAL		336,082		336,082	Yes	
ISD 2310 SIBLEY EAST		310,403		310,403	Yes	
ISD 2342 WEST CENTRAL AREA SCHOOLS		319,095	3,381	322,476	Yes	
ISD 2364 BELGRADE-BROOTEN-ELROSA		334,067	34,225	368,292	Yes	
ISD 2365 GIBBON-FAIRFAX-WINTHROP		332,096	26,601	358,697	Yes	
ISD 2396 A.C.G.C.		381,102		381,102	Yes	
ISD 2397 LESUEUR-HENDERSON		394,387		394,387	Yes	
ISD 2448 MARTIN COUNTY WEST		327,298		327,298	Yes	
ISD 2534 BIRD ISLAND		315,078	53,871	368,949	Yes	
ISD 2580 ASKOV-SANDSTONE	42,819	496,569		539,388	Yes	
ISD 2689 PIPESTONE-JASPER	161	534,069	58,635	592,865	Yes	
ISD 2711 MESABI EAST SCHOOLS		364,022		364,022	Yes	
ISD 2752 FAIRMONT AREA SCHOOLS		560,153		560,153	Yes	
ISD 2753 LONG PRAIRIE-GREY EAGLE		558,335		558,335	Yes	
ISD 2758 REDWOOD FALLS	91,175	431,217	74,000	596,392	Yes	
ISD 2853 LAC QUI PARLE VALLEY		528,395	93,507	621,902	Yes	
ISD 2859 GLENCOE-SILVER LAKE		539,545		539,545	Yes	
ISD 2860 BLUE EARTH AREA SCHOOLS		497,944		497,944	Yes	
ISD 2890 RENVILLE COUNTY WEST		494,575	50,193	544,768	Yes	
ISD 2895 JACKSON COUNTY CENTRAL		449,403	19,761	469,164	Yes	
LAKES COUNTRY SERVICE COOP		712,449		712,449	Yes	
MEEKER-WRIGHT SPECIAL ED COOP		1,133,259		1,133,259	Yes	
METROPOLITAN TWIN CITIES AREA ESCU		2,764,248		2,764,248	Yes	
MID STATE EDUCATION DISTRICT	Failed to report in co	ompliance with Mi	nnesota statutes.	,,0		
MIDWEST SPECIAL ED COOP		392,962		392,962	Yes	
MN RIVER VALLEY ED DISTRICT		435,205		435,205	Yes	
·		,		733,203		

State of Minnesota Office of the State Auditor Statewide Single Audit

			Pass Th	rough		Audit Report Acceptable
Entity Type Name of Entity	Direct Federal	State	Other Agency	Total		
	O RELATED AGENCIES (continued) /ALLEY SPEC ED COOP	Failed to report in	compliance with M	innesota statutes.		
MN VALLEY	Y EDUCATION DISTRICT		876,376		876,376	Yes
NE SERVICE	E COOP		406,954	14,000	420,954	Yes
NEW VISION	NS SCHOOL	374,267	357,423		731,690	Yes
NORTH CEN	TRAL SERVICE COOP		809,593		809,593	Yes
NORTHERN	LAKES SP ED COOP		505,670		505,670	Yes
NW SERVICE	E COOP	978,789	140,727		1,119,516	Yes
RIVER BENI	D EDUCATION DISTRICT		612,794		612,794	Yes
ROOT RIVE	R EDUCATION DISTRICT	358,672	305,612		664,284	Yes
SOUTH CEN	TRAL SERVICE COOP		524,957		524,957	Yes
SOUTHERN	PLAINS ED COOP		596,721		596,721	Yes
SSD 1 MINN	EAPOLIS	3,599,179	40,071,438	755,894	44,426,511	Yes
SSD 6 SOUT	H ST PAUL		1,092,315		1,092,315	Yes
ST CROIX R	IVER EDUCATION DISTRICT		683,381		683,381	Yes
SW & WEST	CENTRAL SERVICE COOP	596,127	3,893,013		4,489,140	Yes
WEST CENT	TRAL EDUCATION DISTRICT		637,167		637,167	Yes
ZUMBRO EL	DUCATION DISTRICT		850,970		850,970	Yes
	TOTAL	27,678,700	282,319,819	8,489,013	318,487,532	
TRIBAL GOVE	ERNMENTS					
BOIS FORTE	E RES BUS COMM	7,808,676	240,708	63,828	8,113,212	Yes
FOND DU LA	AC RESERVATION	17,186,631	865,721	146,042	18,198,394	Yes
GRAND POR	RTAGE RESERVATION	2,239,338	191,788	12,154	2,443,280	Yes
LEECH LAK	E RESERVATION BUS COMM	Report not filed w	ithin single audit de	adline.		
MILLE LACS	S BAND OF CHIPPEWA INDIANS	12,474,004	354,554	236,320	13,064,878	Yes
RED LAKE E	BAND OF CHIPPEWA INDIANS	25,748,235	1,267,600	96,523	27,112,358	Yes
	TOTAL	65,456,884	2,920,371	554,867	68,932,122	
		362,806,099	1,009,191,762	48,071,166	1,420,069,027	

EXHIBIT 4

EXPENDITURES OF FEDERAL AWARDS BY ADMINISTERING AGENCY

The following exhibit is a summary of expenditures of federal awards by administering agency, followed by a detailed breakdown for each administering agency by subrecipient entities and CFDA numbers. The detailed breakdown identifies if the entity's audit report is in accordance with the reporting elements required by generally accepted governmental auditing standards and OMB Circular A-133. The detailed breakdown also indicates if the entity's audit report identifies any crosscutting findings or grant noncompliance. Exhibits 5 and 6 indicate the type of crosscutting findings. The resolution of crosscutting findings and grant noncompliance is the responsibility of the administering agency.

State of Minnesota Office of the State Auditor Statewide Single Audit

Adminstering Agency	Total
ALLEGHENY HEALTH EDUC & RESEARCH FDN	9,900
AMERICAN HEALTH FOUNDATION	118,371
AMERICAN INDIAN OIC	8,690
ANOKA COUNTY	9,707,193
ARROWHEAD REG DEVELOP COMM	193,192
BELTRAMI COUNTY	47,960
BEMIDJI INTERDISTRICT COUNCIL	272,679
BENTON COUNTY	6,081
BENTON-STEARNS EDUCATION DISTRICT	568,367
BROWN COUNTY	103,512
BROWN-NICOLLET CHS	23,734
CARLTON COOK LAKE ST LOUIS CO HL BD	861,276
CARVER-SCOTT EDUCATIONAL COOP	52,755
CASE WESTERN UNIVERSITY	121,552
CASS COUNTY	212,709
CATHOLIC CHARITIES -ST PAUL MPLS	170,999
CATHOLIC UNIVERSITY	90,000
CENTRAL COMMUNITY HOUSING TRUST	231,156
CENTRAL LAKES EDUCATION DISTRICT	5,396
CENTRAL MN COUNCIL ON AGING	43,087
CITY OF BLUE EARTH	2,710
CITY OF COKATO	387,939
CITY OF COON RAPIDS	201,834
CITY OF DULUTH	1,538,079
CITY OF GOOD THUNDER	16,049
CITY OF MINNEAPOLIS	3,222,566
CITY OF MONTGOMERY	1,277
CITY OF MOORHEAD	33,222
CITY OF ST PAUL	2,903,914
CITY OF WATERVILLE	12,911
CLAY WILKIN CHS	11,655
COOK COUNTY	123,095
CROW RIVER SPECIAL ED COOP	4,324
DAKOTA COUNTY	353,407
DAKOTA COUNTY COMMUNITY DEVELOPMENT AGENCY	127,684
EAST CENTRAL REG DEVELOP COMM	9,954

State of Minnesota Office of the State Auditor Statewide Single Audit

Adminstering Agency	Total
FAMILY HOUSING FUND	200,000
FARIBAULT COUNTY HRA	221,057
FERGUS FALLS SPEC ED COOP	3,381
FOND DU LAC RESERVATION	11,280
FREEPORT WEST	10,139
FRESHWATER EDUCATION DISTRICT	45,812
FRONTIER SCIENCE FOUNDATION	170,182
GREAT LAKES INDIAN FISH & W COMM	133,858
GREAT LAKES NATIONAL PROGRAM OFFICE	18,228
GREATER MPLS COUNCIL OF CHURCHES	17,500
HEADWATERS REG DEVELOP COMM	38,709
HENNEPIN COUNTY	2,933,418
HENNEPIN SCOTT CARVER SDA 9	106,271
HUMAN SERV OF FARIBAULT & MARTIN CO	264,226
INTERMEDIATE SCHOOL DISTRICT 287	346,204
INTERMEDIATE SCHOOL DISTRICT 917	93,757
ISD 0014 FRIDLEY	59,515
ISD 0129 MONTEVIDEO	14,753
ISD 0280 RICHFIELD	37,309
ISD 0564 THIEF RIVER FALLS	72,692
ISD 0621 MOUNDS VIEW	46,501
ISD 0625 ST PAUL	14,860
ISD 0706 VIRGINIA	376,326
ISD 0833 SO WASHINGTON COUNTY	20,970
ISD 2142 ST LOUIS COUNTY	13,116
ITASCA COUNTY	175,568
JACKSON COUNTY	5,933
KANABEC PINE CHS	400,690
KANDIYOHI COUNTY	2,752
KANDIYOHI COUNTY HRA	1,044,867
LAKES & PINES COMM ACT COUNCIL	14,139
LAKES COUNTRY SERVICE COOP	108,798
LE SEUER CO HRA	182,832
LE SUEUR COUNTY	91,939
LINCOLN LYON MURRAY HUMAN SERVICES	1,211,444
LITTLE CROW TELE-MEDIA NETWORK	28,829

State of Minnesota Office of the State Auditor Statewide Single Audit

Adminstering Agency	Total
LUTHERAN IMMIGRATION/REFUGEE SRVCS	627,064
MCLEOD COUNTY	3,558
MCLEOD COUNTY HRA	296,020
MEEKER COUNTY HRA	252,930
MEEKER-MCLEOD-SIBLEY CHS	38,024
MEEKER-WRIGHT SPECIAL ED COOP	142,398
METRO AREA AGENCY ON AGING	364,723
METROPOLITAN COUNCIL	177,836
METROPOLITAN TWIN CITIES AREA ESCU	14,000
MID STATE CHS	48,193
MID STATE EDUCATION DISTRICT	107,275
MID-AMERICA ARTS ALLIANCE	1,650
MID-MINNESOTA AREA AGENCY ON AGING	8,758
MN - DEPARTMENT OF ADMINISTRATION	290,414
MN - DEPARTMENT OF AGRICULTURE	1,822,809
MN - DEPARTMENT OF CHILDREN, FAMILIES AND LEARNING	403,584,779
MN - DEPARTMENT OF CORRECTIONS	1,386,884
MN - DEPARTMENT OF ECONOMIC SECURITY	40,564,308
MN - DEPARTMENT OF FINANCE	3,272,296
MN - DEPARTMENT OF HEALTH	58,478,667
MN - DEPARTMENT OF HUMAN SERVICES	241,799,184
MN - DEPARTMENT OF LABOR AND INDUSTRY	168
MN - DEPARTMENT OF NATURAL RESOURCES	5,262,308
MN - DEPARTMENT OF PUBLIC SAFETY	25,549,982
MN - DEPARTMENT OF PUBLIC SERVICE	15,846
MN - DEPARTMENT OF TRADE AND ECONOMIC DEVELOPMENT	54,095,457
MN - DEPARTMENT OF TRANSPORTATION	106,005,015
MN - HISTORICAL SOCIETY	11,142
MN - HOUSING FINANCE AGENCY	2,985,414
MN - MINNESOTA PLANNING	175,788
MN - POLLUTION CONTROL AGENCY	525,077
MN - PUBLIC FACILITIES AUTHORITY	63,107,679
MN - STATE COLLEGES AND UNIVERSITIES	258,545
MN ASSN OF COMMUNITY REHABILITATION ORGANIZATIONS	12,192
MN CHIPPEWA TRIBE	52,701
MN HOUSING PARTNERSHIP	32,675

State of Minnesota Office of the State Auditor Statewide Single Audit

Adminstering Agency	Total
MN INDIAN AREA AGENCY ON AGING	14,548
MN RIVER VALLEY ED DISTRICT	203,775
MN RIVER VALLEY SPEC ED COOP	392,264
MPLS MED RESEARCH FOUNDATION	124,232
NAT'L ASSOC OF PRIVATE INDUSTRY COUNCILS	147,799
NAT'L SENIOR CITIZENS & RESEARCH CENTER	219,771
NE METRO INTERDISTRICT NO 916	51,754
NICOLLET COUNTY	151,113
NOBLES COUNTY	20,696
NORTH CENTRAL SERVICE COOP	35,895
NORTH COUNTRY CHS	92,769
NORTH COUNTRY VOCATIONAL CENTER	14,922
NORTH DAKOTA - DEPT OF EDUCATION	91,098
NORTH DAKOTA-DEPT OF HUMAN SERVICES	557,429
NORTHWEST AREA AGENCY ON AGING	7,288
NW PRIVATE INDUSTRY COUNCIL	92,200
NW REG DEVELOP COMM	64,316
OTTERTAIL, GREAT PLAINS, PEOPLE GAS COMPANIES	12,546
PINE TO PRAIRIE VOCATIONAL CENTER	9,589
PLANNED PARENTHOOD OF MN & SD	129,895
PUBLIC HSG AGENCY OF ST PAUL	712,154
RAMSEY ACTION PROGRAMS	35,234
RAMSEY COUNTY	3,381,630
RED LAKE BAND OF CHIPPEWA INDIANS	14,000
REGION 5 AREA AGENCY ON AGING	30,276
REGION 5 DEVELOP COMM	277,477
REGION NINE AREA AGENCY ON AGING	21,660
REGIONS HOSPITAL	340,198
RENVILLE COUNTY	1,068
RICE COUNTY	770
RIVER BEND EDUCATION DISTRICT	26,601
RIVER BEND SPECIAL ED COOP	11,513
ROCK COUNTY	15,552
RUM RIVER SPECIAL EDUCATION COOPERATIVE	161,862
SE MN AREA AGY ON AGING	943,339
SEMCAC INC	13,532

State of Minnesota Office of the State Auditor Statewide Single Audit

Adminstering Agency	Total
SIBLEY COUNTY	77,922
SOUTH CENTRAL PIC	2,605
SOUTH CENTRAL SERVICE COOP	9,485
ST CLOUD HRA	21,146
ST LOUIS COUNTY	292,804
STEARNS COUNTY	6,410
SW & WEST CENTRAL SERVICE COOP	615,544
SW MN AREA AGENCY ON AGING	434,652
SW MN HSG PARTNERSHIP	122,164
SW REG DEVELOP COMM	10,538
SYSTEMS TECHNOLOGY INCORPORATED	7,179
THREE RIVERS COMM ACT PROG	71,727
TRI-VALLEY OPPORTUNITY COUNCIL INC	31,968
U.S CORP FOR NATL AND COMM SERVICE	2,630,649
U.S DEPARTMENT OF AGRICULTURE	8,922,638
U.S DEPARTMENT OF COMMERCE	7,282,965
U.S DEPARTMENT OF DEFENSE	1,237,328
U.S DEPARTMENT OF EDUCATION	27,500,863
U.S DEPARTMENT OF HEALTH & HUMAN SERVICES	92,749,239
U.S DEPARTMENT OF HOUSING & URBAN DEVELOPMENT	114,773,330
U.S DEPARTMENT OF INTERIOR	28,584,125
U.S DEPARTMENT OF JUSTICE	9,476,609
U.S DEPARTMENT OF LABOR	1,279,225
U.S DEPARTMENT OF TRANSPORTATION	61,483,085
U.S DEPARTMENT OF TREASURY	58,569
U.S ENVIRONMENTAL PROTECTION AGENCY	2,784,399
U.S EQUAL EMPLOYMENT OPPORTUNITY COMMISSION	92,219
U.S FEDERAL EMERGENCY MANAGEMENT AGENCY	2,730,780
U.S NATIONAL SCIENCE FOUNDATION	1,220,076
UNITED CEREBRAL PALSY	66,417
UNITED WAY OF AMERICA	21,095
UNITED WAY-MPLS	3,500
UNIVERSITY OF ARIZONA	13,571
UNIVERSITY OF CALIFORNIA - LOS ANGELES	29,820
UNIVERSITY OF HOUSTON	15,354
UNIVERSITY OF IOWA	179,499

State of Minnesota Office of the State Auditor Statewide Single Audit

Adminstering Agency	Total
UNIVERSITY OF MINNESOTA	3,677,445
UNIVERSITY OF OREGON	6,573
UNIVERSITY OF TENNESSEE	38,013
UNIVERSITY OF TEXAS	183,930
UPPER MIDWEST COMMUNITY POLICING INST	100,552
UPPER MN VALLEY REG DEVELOP COMM	296,204
WAKE FORREST	7,443
WASECA COUNTY	134,663
WATONWAN COUNTY	60,833
WEST CENTRAL AREA AGENCY ON AGING	170,943
WILDERNESS INQUIRY INC	9,682
WISCONSIN COULEE CAP	28,213
WORKFORCE DEVELOPMENT INC	218,115
WRIGHT COUNTY	834
WRIGHT VOCATIONAL CENTER	16,085
YOUTHBUILD USA INC	150,392
Grand Total	1,420,069,027

State of Minnesota Office of the State Auditor Statewide Single Audit

Exhibit 4 (Continued)

Adminstering Agency		Audit	Crosscutting Findings		Grant
Entity CFDA Number	Total	Report Acceptable	Non- federal	Federal	Non- compliance
ALLEGHENY HEALTH EDUC & RESEARO	CH FDN				
ALLINA HEALTH SYSTEM		Yes			
CFDA 93.399	9,900				
AMERICAN HEALTH FOUNDATION					
ALLINA HEALTH SYSTEM		Yes			
CFDA 93.399	118,371				
AMERICAN INDIAN OIC					
BOIS FORTE RES BUS COMM		Yes	Yes		
CFDA 10.302	8,690				
ANOKA COUNTY					
ANOKA COUNTY COMM ACTION PRO		Yes			
CFDA 14.219	563,350				
CFDA 93.575	8,843,293 9,406,643				
CITY OF COLUMBIA HEIGHTS		Yes	Yes		Yes
CFDA 14.218	126,952				
CFDA 83.534	3,129				
-	130,081				
ISD 0011 ANOKA-HENNEPIN		Yes	Yes		
CFDA 17.250	86,211	105	105		
CFDA 84.278	46,187				
	132,398				
ISD 0015 ST FRANCIS		Yes	Yes		
CFDA 17.250	10.071	1 68	168		
CFDA 17.230	10,071				
LUTHERAN SOCIAL SERVICE OF MN		Yes			
CFDA 14.231	28,000				
ARROWHEAD REG DEVELOP COMM					
CITY OF DULUTH		Yes	Yes		
CFDA 93.045	158,715				
FOND DU LAC RESERVATION		Yes	Yes		
CFDA 93.043	9,119	200	200		
CIDA 73.043	9,119				

State of Minnesota Office of the State Auditor Statewide Single Audit

Exhibit 4 (Continued)

Adminstering Agency		Audit Report Acceptable	Crosscutting Findings		Grant	
Entity CFDA Number	Total		Non- federal	Federal	Non- compliance	
KOOTASCA COMM ACTION INC		Yes				
CFDA 93.044	23,313					
NE MN OFFICE OF JOB TRAINING		Yes	Yes			
CFDA 11.307	2,045					
BELTRAMI COUNTY						
RED LAKE BAND OF CHIPPEWA IND	IANS	Yes	Yes	Yes		
CFDA 93.556	47,960					
BEMIDJI INTERDISTRICT COUNCIL						
ISD 0309 PARK RAPIDS		Yes	Yes		Yes	
CFDA 84.027	272,679					
BENTON COUNTY						
TRI-COUNTY ACTION PROGRAMS		Yes	Yes	Yes		
CFDA 93.994	6,081					
BENTON-STEARNS EDUCATION DISTRI	СТ					
ISD 0047 SAUK RAPIDS		Yes	Yes	Yes		
CFDA 84.027	254,527					
CFDA 84.048	9,095					
CFDA 84.173	13,434					
	277,056					
ISD 0051 FOLEY		Yes	Yes	Yes		
CFDA 84.027	85,037					
CFDA 84.048	17,195					
CFDA 84.173	4,216					
	106,448					
ISD 0739 KIMBALL		Yes	Yes	Yes		
CFDA 84.027	78,354	105	105	105		
CFDA 84.048	3,838					
	82,192					
ISD 0748 SARTELL		Yes	Yes	Yes		
CFDA 84.027	102,671					
BROWN COUNTY						
MN VALLEY ACTION COUNCIL		Yes				
CFDA 10.551	10,210					

State of Minnesota Office of the State Auditor Statewide Single Audit

Adminstering Agency		Audit		Crosscutting Findings	
Entity		Report	Non-		Grant Non-
CFDA Number	Total	Acceptable	federal	Federal	compliance
	_				
CFDA 93.558	93,302				
_	103,512				
BROWN-NICOLLET CHS					
NICOLLET COUNTY		Yes	Yes		
CFDA 93.994	23,734				
CARLTON COOK LAKE ST LOUIS CO HL	RD				
CARLTON COUNTY	BB	Yes	Yes		
CFDA 10.557	65,716	100	105		
CFDA 93.235	32,561				
CFDA 93.283	4,200				
CFDA 93.919	12,500				
CFDA 93.994	32,953				
CrDA 93.994	147,930				
=	147,930				
COOK COUNTY		Yes	Yes		
CFDA 10.557	10,726				
CFDA 93.994	4,602				
-	15,328				
LAKE COUNTY		Yes	Yes		
CFDA 10.557	24,223				
CFDA 93.991	3,776				
CFDA 93.994	8,988				
_	36,987				
ST LOUIS COUNTY		Yes	Yes		
CFDA 10.557	412,616				
CFDA 84.181	23,219				
CFDA 93.994	225,196				
-	661,031				
CARVER-SCOTT EDUCATIONAL COOP					
ISD 0112 CHASKA		Yes	Yes		
CFDA 84.048	9,895				
CFDA 84.243	12,360				
CFDA 84.278	30,500				
- -	52,755				
CASE WESTERN UNIVERSITY					
PARK NICOLLET HEALTH SERVICES		Yes			
CFDA 93.848	121,552				

State of Minnesota Office of the State Auditor Statewide Single Audit

Exhibit 4 (Continued)

Adminstering Agency Entity CFDA Number		Audit	Crosscutting Findings		Grant
	Total	Report Acceptable	Non- federal	Federal	Non- compliance
CASS COUNTY					
TODD COUNTY		Yes	Yes		
CFDA 10.557	91,205				
CFDA 93.994	41,475				
- -	132,680				
WADENA COUNTY		Yes	Yes		
CFDA 10.557	54,085				
CFDA 93.283	4,200				
CFDA 93.994	21,744				
- -	80,029				
CATHOLIC CHARITIES -ST PAUL MPLS					
LUTHERAN SOCIAL SERVICE OF MN		Yes			
CFDA 93.584	170,999				
CATHOLIC UNIVERSITY					
ALLINA HEALTH SYSTEM		Yes			
CFDA 84.133	90,000				
CENTRAL COMMUNITY HOUSING TRUS	Т				
THE BRIDGE FOR RUNAWAY YOUTH,		Yes			
CFDA 14.235	231,156	103			
CPDA 14.233	231,130				
CENTRAL LAKES EDUCATION DISTRICT	1				
ISD 2364 BELGRADE-BROOTEN-ELRO	SA	Yes	Yes	Yes	
CFDA 84.048	5,396				
CENTRAL MN COUNCIL ON AGING					
SHERBURNE COUNTY		Yes	Yes		
CFDA 93.044	9,600				
WRIGHT COUNTY		Yes	Yes		
CFDA 93.044	33,487				
=					
CITY OF BLUE EARTH MN VALLEY ACTION COUNCIL CFDA 14.228	2,710	Yes			

State of Minnesota Office of the State Auditor Statewide Single Audit

Adminstering Agency		Audit		cutting dings	Grant
Entity CFDA Number	Total	Report Acceptable	Non- federal	Federal	Non- compliance
CITY OF COKATO					
WRIGHT COUNTY COMMUNITY ACT		Yes			
CFDA 14.228	387,939				
CITY OF COON RAPIDS					
ANOKA COUNTY COMM ACTION PRO	OG INC	Yes			
CFDA 14.219	201,834				
CITY OF DULUTH					
DULUTH HRA		Yes		Yes	
CFDA 14.218	820,545				
CFDA 14.239	717,534				
	1,538,079				
CITY OF GOOD THUNDER					
MN VALLEY ACTION COUNCIL		Yes			
CFDA 14.228	16,049				
CITY OF MINNEAPOLIS					
HENNEPIN COUNTY		Yes			
CFDA 16.592	1,051,220				
LUTHERAN SOCIAL SERVICE OF MN		Yes			
CFDA 93.558	420,321				
MPLS PARK & RECREATION BD		Yes			
CFDA 14.218	470,532				
CFDA 16.592	6,800				
CFDA 16.595	5,000				
	482,332				
MPLS YOUTH COORDINATING BD		Yes			
CFDA 14.218	452,835				
CFDA 16.592	20,000				
CFDA 17.253	53,949				
CFDA 93.926	50,641				
CFDA 93.994	852				
	578,277				
PARENTS IN COMMUNITY ACTION IN	JC	Yes			
CFDA 14.218	113,000	103			
CIDII 11,210					

State of Minnesota Office of the State Auditor Statewide Single Audit

Adminstering Agency		Audit		cutting dings	Grant
Entity CFDA Number	Total	Report Acceptable	Non- federal	Federal	Non- compliance
RAMSEY COUNTY		Yes	Yes		
CFDA 16.710	47,515	168	1 68		
CFDA 93.926	178,105				
GIBN 93.920	225,620				
SSD 1 MINNEAPOLIS		Yes			
CFDA 14.244	325,893				
CFDA 93.994	25,903 351,796				
CITY OF MONTGOMERY					
MN VALLEY ACTION COUNCIL		Yes			
CFDA 14.228	1,277				
CITY OF MOORHEAD					
CLAY COUNTY		Yes	Yes		
CFDA 16.579	33,222				
CITY OF ST PAUL					
ISD 0625 ST PAUL		Yes			
CFDA 14.218	322,777				
CFDA 14.506	23,065				
CFDA 14.853	16,087				
CFDA 14.863	49,772				
CFDA 17.250	438,358				
CFDA 17.253	631,464				
CFDA 93.558	822,163				
	2,303,686				
LUTHERAN SOCIAL SERVICE OF MN		Yes			
CFDA 14.231	15,000				
RAMSEY COUNTY		Yes	Yes		
CFDA 14.218	399,802				
CFDA 16.592	185,426 585,228				
CITY OF WATERVILLE					
MN VALLEY ACTION COUNCIL		Yes			
CFDA 14.228	12,911				

State of Minnesota Office of the State Auditor Statewide Single Audit

Exhibit 4 (Continued)

Adminstering Agency		Audit	Crosscutting Findings		Grant
Entity CFDA Number	Total	Report Acceptable	Non- federal	Federal	Non- compliance
CLAY WILKIN CHS					
WILKIN COUNTY		Yes	Yes		
CFDA 93.994 =	11,655				
COOK COUNTY					
ISD 0166 COOK COUNTY		Yes	Yes	Yes	
CFDA 10.665	123,095				
CROW RIVER SPECIAL ED COOP					
ISD 0423 HUTCHINSON		Yes	Yes		
CFDA 84.027	2,508				
CFDA 84.048	1,816 4,324				
DAKOTA COUNTY					
INTERMEDIATE SCHOOL DISTRICT 91	7	Yes	Yes		
CFDA 84.158	16,595				
CFDA 84.278	22,157 38,752				
SCOTT CARVER DAKOTA COMM ACT	AGEN	Yes			
CFDA 14.235	314,655				
DAKOTA COUNTY COMMUNITY DEVELO	OPMENT AGE	NCY			
CITY OF ROSEMOUNT		Yes			
CFDA 14.228	127,684				
EAST CENTRAL REG DEVELOP COMM					
CHISAGO COUNTY		Yes	Yes		
CFDA 93.044 =	3,200				
ISANTI COUNTY		Yes	Yes		
CFDA 93.044	6,754				
FAMILY HOUSING FUND					
PERSPECTIVES INC		Yes			
CFDA 14.231 =	200,000				
FARIBAULT COUNTY HRA					
MN VALLEY ACTION COUNCIL		Yes			
CFDA 14.855	124,821				

State of Minnesota Office of the State Auditor Statewide Single Audit

Entity Report Non- Non-	Adminstering Agency		Audit		Crosscutting Findings	
CFDA 14.871	Entity	Total	Report		Federal	Grant Non- compliance
CFDA 14.871	CEDA 14.957	26 142				
Terror T						
FERGUS FALLS SPEC ED COOP ISD 2342 WEST CENTRAL AREA SCHOOLS CFDA 84.027 3,381 FOND DU LAC RESERVATION ISD 0709 DULUTH CFDA 15.130 11,280 FREEPORT WEST THE BRIDGE FOR RUNAWAY YOUTH, INC CFDA 14.235 10,139 FRESHWATER EDUCATION DISTRICT ISD 0786 BERTHA-HEWITT CFDA 84.186 1,549 ISD 2170 STAPLES-MOTLEY CFDA 84.027 CFDA 84.027 CFDA 84.027 CFDA 84.278 10,474 CFDA 84.278 12,934 44.263 FRONTIER SCIENCE FOUNDATION ALLINA HEALTH SYSTEM CFDA 93.395 T70,182 GREAT LAKES INDIAN FISH & W COMM FOND DU LAC RESERVATION CFDA 15.039 S6,358 MILLE LACS BAND OF CHIPPEWA INDIANS CFDA 15.022 T7,500 GREAT LAKES NATIONAL PROGRAM OFFICE WESTERN LAKE SUPERIOR SANITARY DIST Yes Yes Yes Yes Yes Yes Yes Ye	CFDA 14.8/1	,				
ISD 2342 WEST CENTRAL AREA SCHOOLS						
FOND DU LAC RESERVATION ISD 0709 DULUTH		NOT G	3 7			
FOND DU LAC RESERVATION ISD 0709 DULUTH CFDA 15.130 11,280 FREEPORT WEST THE BRIDGE FOR RUNAWAY YOUTH, INC CFDA 14.235 10,139 FRESHWATER EDUCATION DISTRICT ISD 0786 BERTHA-HEWITT CFDA 84.186 1,549 ISD 2170 STAPLES-MOTLEY CFDA 84.027 CFDA 84.027 CFDA 84.027 CFDA 84.028 CFDA 84.078 12,934 44,263 FRONTIER SCIENCE FOUNDATION ALLINA HEALTH SYSTEM CFDA 93.395 T70,182 GREAT LAKES INDIAN FISH & W COMM FOND DU LAC RESERVATION CFDA 15.039 S6,358 MILLE LACS BAND OF CHIPPEWA INDIANS CFDA 15.022 77,500 GREAT LAKES NATIONAL PROGRAM OFFICE WESTERN LAKE SUPERIOR SANITARY DIST Yes Yes Yes Yes Yes			Yes			
ISD 0709 DULUTH	CFDA 84.027					
FREEPORT WEST THE BRIDGE FOR RUNAWAY YOUTH, INC CFDA 14.235 TO,139 FRESHWATER EDUCATION DISTRICT ISD 0786 BERTHA-HEWITT CFDA 84.186 ISD 2170 STAPLES-MOTLEY CFDA 84.027 CFDA 84.027 CFDA 84.027 CFDA 84.278 12,934 44,263 FRONTIER SCIENCE FOUNDATION ALLINA HEALTH SYSTEM CFDA 93.395 TO,182 GREAT LAKES INDIAN FISH & W COMM FOND DU LAC RESERVATION CFDA 15.039 MILLE LACS BAND OF CHIPPEWA INDIANS CFDA 15.022 T7,500 GREAT LAKES NATIONAL PROGRAM OFFICE WESTERN LAKE SUPERIOR SANITARY DIST Yes Yes Yes Yes Yes Yes Yes Ye	FOND DU LAC RESERVATION					
FREEPORT WEST THE BRIDGE FOR RUNAWAY YOUTH, INC	ISD 0709 DULUTH		Yes	Yes		
THE BRIDGE FOR RUNAWAY YOUTH, INC	CFDA 15.130	11,280				
THE BRIDGE FOR RUNAWAY YOUTH, INC	FREEPORT WEST					
FRESHWATER EDUCATION DISTRICT ISD 0786 BERTHA-HEWITT Yes Yes Yes CFDA 84.186 1,549 ISD 2170 STAPLES-MOTLEY Yes CFDA 84.027 20,855 CFDA 84.048 10,474 CFDA 84.278 12,934 44,263 FRONTIER SCIENCE FOUNDATION ALLINA HEALTH SYSTEM Yes CFDA 93.395 170,182 GREAT LAKES INDIAN FISH & W COMM FOND DU LAC RESERVATION Yes Yes CFDA 15.039 56,358 MILLE LACS BAND OF CHIPPEWA INDIANS CFDA 15.022 77,500 GREAT LAKES NATIONAL PROGRAM OFFICE WESTERN LAKE SUPERIOR SANITARY DIST Yes Yes		I, INC	Yes			
ISD 0786 BERTHA-HEWITT						
ISD 0786 BERTHA-HEWITT						
ISD 2170 STAPLES-MOTLEY Yes	FRESHWATER EDUCATION DISTRICT					
ISD 2170 STAPLES-MOTLEY	ISD 0786 BERTHA-HEWITT		Yes	Yes	Yes	
CFDA 84.027	CFDA 84.186	1,549				
CFDA 84.027	ISD 2170 STAPLES-MOTLEY		Yes			
CFDA 84.278	CFDA 84.027	20,855				
### FRONTIER SCIENCE FOUNDATION ALLINA HEALTH SYSTEM	CFDA 84.048	10,474				
FRONTIER SCIENCE FOUNDATION ALLINA HEALTH SYSTEM Yes CFDA 93.395 170,182 GREAT LAKES INDIAN FISH & W COMM FOND DU LAC RESERVATION Yes Yes CFDA 15.039 56,358 MILLE LACS BAND OF CHIPPEWA INDIANS CFDA 15.022 77,500 GREAT LAKES NATIONAL PROGRAM OFFICE WESTERN LAKE SUPERIOR SANITARY DIST Yes Yes	CFDA 84.278	12,934				
ALLINA HEALTH SYSTEM CFDA 93.395 170,182 GREAT LAKES INDIAN FISH & W COMM FOND DU LAC RESERVATION FOND 15.039 MILLE LACS BAND OF CHIPPEWA INDIANS CFDA 15.022 T7,500 GREAT LAKES NATIONAL PROGRAM OFFICE WESTERN LAKE SUPERIOR SANITARY DIST Yes Yes Yes		44,263				
### CFDA 93.395 ### 170,182 ### GREAT LAKES INDIAN FISH & W COMM	FRONTIER SCIENCE FOUNDATION					
GREAT LAKES INDIAN FISH & W COMM FOND DU LAC RESERVATION Yes Yes CFDA 15.039 56,358 MILLE LACS BAND OF CHIPPEWA INDIANS CFDA 15.022 77,500 GREAT LAKES NATIONAL PROGRAM OFFICE WESTERN LAKE SUPERIOR SANITARY DIST Yes Yes	ALLINA HEALTH SYSTEM		Yes			
FOND DU LAC RESERVATION CFDA 15.039 MILLE LACS BAND OF CHIPPEWA INDIANS CFDA 15.022 T7,500 GREAT LAKES NATIONAL PROGRAM OFFICE WESTERN LAKE SUPERIOR SANITARY DIST Yes Yes Yes Yes	CFDA 93.395	170,182				
FOND DU LAC RESERVATION CFDA 15.039 MILLE LACS BAND OF CHIPPEWA INDIANS CFDA 15.022 T7,500 GREAT LAKES NATIONAL PROGRAM OFFICE WESTERN LAKE SUPERIOR SANITARY DIST Yes Yes Yes Yes	GREAT LAKES INDIAN FISH & W COMM	[
CFDA 15.039 56,358 MILLE LACS BAND OF CHIPPEWA INDIANS CFDA 15.022 77,500 GREAT LAKES NATIONAL PROGRAM OFFICE WESTERN LAKE SUPERIOR SANITARY DIST Yes Yes			Yes	Yes		
CFDA 15.022 77,500 GREAT LAKES NATIONAL PROGRAM OFFICE WESTERN LAKE SUPERIOR SANITARY DIST Yes Yes	CFDA 15.039	56,358				
CFDA 15.022 77,500 GREAT LAKES NATIONAL PROGRAM OFFICE WESTERN LAKE SUPERIOR SANITARY DIST Yes Yes						
GREAT LAKES NATIONAL PROGRAM OFFICE WESTERN LAKE SUPERIOR SANITARY DIST Yes Yes			Yes			
WESTERN LAKE SUPERIOR SANITARY DIST Yes Yes	CFDA 15.022					
	GREAT LAKES NATIONAL PROGRAM O	FFICE				
CFDA 66.469 18,228	WESTERN LAKE SUPERIOR SANITAR		Yes	Yes		
	CFDA 66.469	18,228				

State of Minnesota Office of the State Auditor Statewide Single Audit

Adminstering Agency Entity CFDA Number		Audit	Crosscutting Findings		Grant
	Total	Report Acceptable	Non- federal	Federal	Non- compliance
GREATER MPLS COUNCIL OF CHURCH ANOKA COUNTY COMM ACTION PR	OG INC	Yes			
CFDA 93.044	17,500				
HEADWATERS REG DEVELOP COMM					
CLEARWATER COUNTY		Yes	Yes		
CFDA 93.044	512	100	100		
HUBBARD COUNTY		Yes	Yes		
CFDA 93.044	11,044				
NORTH COUNTRY CHS		Yes			
CFDA 93.043	19,000				
RED LAKE BAND OF CHIPPEWA IND	IANS	Yes	Yes	Yes	
CFDA 93.046	8,153				
HENNEPIN COUNTY					
ALLINA HEALTH SYSTEM		Yes			
CFDA 93.395	16,875				
CFDA 93.917	47,598				
CFDA 93.917	7,400				
	71,873				
CITY OF CRYSTAL		Yes	Yes		
CFDA 14.218	195,031				
CFDA 83.552	4,607				
	199,638				
CITY OF EDEN PRAIRIE		Yes			
CFDA 14.218	240,404				
CITY OF MINNEAPOLIS		Yes	Yes	Yes	
CFDA 16.523	582,814	103	103	108	
CIDA 10.323					
CITY OF PLYMOUTH		Yes			
CFDA 83.534	5,587				
CITY OF RICHFIELD		Yes			
CFDA 14.218	299,525				

State of Minnesota Office of the State Auditor Statewide Single Audit

Exhibit 4 (Continued)

Adminstering Agency		Audit	Crosscutting Findings		Grant
Entity CFDA Number	Total	Report Acceptable	Non- federal	Federal	Non- compliance
CFDA 83.534	4,902				
	304,427				
INTERMEDIATE SCHOOL DISTRICT 2		Yes			
CFDA 84.278	684,139				
LIFETRACK RESOURCES		Yes			
CFDA 93.558	45,269				
LUTHERAN SOCIAL SERVICE OF MN		Yes			
CFDA 17.253	244,323				
CFDA 93.584	6,613 250,936				
PERSPECTIVES INC		Yes			
CFDA 14.239	375,000	105			
CFDA 93.959	68,477 443,477				
RAMSEY COUNTY		Yes	Yes		
CFDA 93.924	13,964				
SSD 1 MINNEAPOLIS		Yes			
CFDA 93.558	90,890				
HENNEPIN SCOTT CARVER SDA 9					
SCOTT COUNTY		Yes	Yes		
CFDA 17.246	2,768				
CFDA 17.250	103,503				
	106,271				
HUMAN SERV OF FARIBAULT & MARTI	N CO				
MN VALLEY ACTION COUNCIL		Yes			
CFDA 10.551	23,323				
CFDA 93.558	240,903 264,226				
INTERMEDIATE SCHOOL DISTRICT 287					
ISD 0271 BLOOMINGTON		Yes	Yes	Yes	
CFDA 84.048	24,126				
ISD 0272 EDEN PRAIRIE		Yes			
CFDA 84.027	2,450				
CFDA 84.048	27,709				

State of Minnesota Office of the State Auditor Statewide Single Audit

Adminstering Agency		Audit		cutting dings	Grant
Entity CFDA Number	Total	Report Acceptable	Non- federal	Federal	Non- compliance
CFDA 84.278	37,600 67,759				
ISD 0273 EDINA	<u> </u>	Yes	Yes		
CFDA 84.048	9,829	103	103		
ISD 0276 MINNETONKA		Yes			
CFDA 84.048	14,834	103			
CFDA 84.278	39,981				
_	54,815				
ISD 0277 WESTONKA		Yes	Yes	Yes	
CFDA 84.048	8,194				
CFDA 84.278	30,757				
=	38,951				
ISD 0278 ORONO		Yes	Yes		
CFDA 84.048	5,235				
ISD 0281 ROBBINSDALE		Yes		Yes	
CFDA 84.038	50,429				
ISD 0283 ST LOUIS PARK		Yes	Yes		
CFDA 84.002	83,866	105	105		
CFDA 84.048	11,194				
_	95,060				
INTERMEDIATE SCHOOL DISTRICT 917					
ISD 0191 BURNSVILLE		Yes			
CFDA 84.181	46,069				
CFDA 84.278	8,510				
=	54,579				
ISD 0194 LAKEVILLE		Yes	Yes		
CFDA 84.048	1,089				
CFDA 84.181	17,313				
CFDA 84.278	7,974 26,376				
ISD 0280 RICHFIELD		Yes	Yes		
CFDA 84.048	11,302				
CFDA 84.278	1,500				
	12,802				

State of Minnesota Office of the State Auditor Statewide Single Audit

Adminstering Agency		Audit	Crosscutting Findings		Grant	
Entity CFDA Number	Total	Report Acceptable	Non- federal	Federal	Non- compliance	
ISD 0014 FRIDLEY						
ISD 0013 COLUMBIA HEIGHTS		Yes	Yes			
CFDA 84.048	36,538					
ISD 0621 MOUNDS VIEW		Yes				
CFDA 84.048	22,977					
ISD 0129 MONTEVIDEO						
ISD 0593 CROOKSTON		Yes	Yes	Yes		
CFDA 10.559	14,753					
ISD 0280 RICHFIELD						
ISD 0273 EDINA		Yes	Yes			
CFDA 84.181	37,309					
ISD 0564 THIEF RIVER FALLS						
ISD 0595 EAST GRAND FORKS		Yes	Yes			
CFDA 84.048	70,942					
CFDA 84.243	1,750 72,692					
ISD 0621 MOUNDS VIEW						
ISD 0012 CENTENNIAL		Yes				
CFDA 84.048	25,644					
ISD 0622 NORTH ST PAUL-MAPLEWO		Yes	Yes			
CFDA 84.002	8,975					
ISD 0832 MAHTOMEDI		Yes	Yes	Yes		
CFDA 84.002	2,770					
ISD 0834 STILLWATER		Yes	Yes	Yes		
CFDA 84.002	9,112					
ISD 0625 ST PAUL						
LIFETRACK RESOURCES		Yes				
CFDA 17.250	14,860					

State of Minnesota Office of the State Auditor Statewide Single Audit

Adminstering Agency Entity CFDA Number		Audit		sscutting ndings Grant	
	Total	Report Acceptable	Non- federal	Federal	Non- compliance
ISD 0706 VIRGINIA					
ISD 0166 COOK COUNTY		Yes	Yes	Yes	
CFDA 84.027	37,496				
CFDA 84.173	8,264				
CFDA 84.181	5,164				
	50,924				
ISD 0712 MOUNTAIN IRON-BUHL		Yes	Yes	Yes	
CFDA 84.027	47,697				
CFDA 84.173	8,329				
	56,026				
ISD 2142 ST LOUIS COUNTY		Yes	Yes		
CFDA 84.027	130,865				
CFDA 84.173	29,775				
	160,640				
ISD 2154 EVELETH-GILBERT		Yes	Yes	Yes	
CFDA 84.027	102,775				
CFDA 84.173	5,961				
	108,736				
ISD 0833 SO WASHINGTON COUNTY					
ISD 0834 STILLWATER		Yes	Yes	Yes	
CFDA 84.048	20,970	103	1 03	108	
CIDA 04.040					
ISD 2142 ST LOUIS COUNTY					
ISD 0707 NETT LAKE		Yes	Yes	Yes	
CFDA 84.060	13,116				
ITASCA COUNTY					
ISD 0318 GRAND RAPIDS		Yes	Yes		
CFDA 10.665	175,568				
	<u> </u>				
JACKSON COUNTY					
SW MN OPPORTUNITY CNL		Yes			
CFDA 93.778	5,933				
KANABEC PINE CHS					
KANABEC COUNTY		Yes	Yes		
CFDA 10.557	50,460				
· · · · · · · · · · · · · · · · · · ·	,				

Exhibit 4 (Continued)

Adminstering Agency		Audit		cutting dings	Grant	
Entity CFDA Number	Total	Report Acceptable	Non- federal	Federal	Non- compliance	
CFDA 93.994	19,643					
	74,303					
PINE COUNTY		Yes	Yes			
CFDA 93.268	13,922					
CFDA 93.558	309,409					
CFDA 93.919	3,056					
	326,387					
KANDIYOHI COUNTY						
HEARTLAND COMMUNITY ACTION	AGENC	Yes				
CFDA 83.523	2,752					
KANDIYOHI COUNTY HRA						
HEARTLAND COMMUNITY ACTION	AGENC	Yes				
CFDA 14.855	830,871					
CFDA 14.857	213,996					
	1,044,867					
LAKES & PINES COMM ACT COUNCIL						
ALLINA HEALTH SYSTEM		Yes				
CFDA 93.600	14,139					
LAKES COUNTRY SERVICE COOP						
ISD 2164 DILWORTH-GLYNDON-FEL	TON	Yes	Yes	Yes		
CFDA 84.027	108,798					
LE SEUER CO HRA						
MN VALLEY ACTION COUNCIL		Yes				
CFDA 14.857	93,491					
CFDA 14.871	89,341					
	182,832					
LE SUEUR COUNTY						
MN VALLEY ACTION COUNCIL		Yes				
CFDA 10.551	5,709					
CFDA 93.558	86,230					
	91,939					
LINCOLN LYON MURRAY HUMAN SER'	VICES					
SW MN PIC		Yes				
CFDA 10.561	104,880					
CFDA 93.558	1,097,371					

State of Minnesota Office of the State Auditor Statewide Single Audit

Adminstering Agency		Audit		Crosscutting Findings	
Entity CFDA Number	Total	Report Acceptable	Non- federal	Federal	Non- compliance
CFDA 93.596	9,193 1,211,444				
LITTLE CROW TELE-MEDIA NETWORK					
ISD 2364 BELGRADE-BROOTEN-ELRO		Yes	Yes	Yes	
CFDA 84.027	28,829				
LUTHERAN IMMIGRATION/REFUGEE SE	RVCS				
LUTHERAN SOCIAL SERVICE OF MN		Yes			
CFDA 93.584	627,064				
MCLEOD COUNTY					
HEARTLAND COMMUNITY ACTION A	AGENC	Yes			
CFDA 83.523	3,558				
MCLEOD COUNTY HRA					
HEARTLAND COMMUNITY ACTION A	AGENC	Yes			
CFDA 14.855	142,732				
CFDA 14.857	153,288 296,020				
MEEKER COUNTY HRA					
HEARTLAND COMMUNITY ACTION A	AGENC	Yes			
CFDA 14.855	20,469				
CFDA 14.857	232,461				
	252,930				
MEEKER-MCLEOD-SIBLEY CHS					
SIBLEY COUNTY		Yes	Yes		
CFDA 93.217	3,745				
CFDA 93.283	4,200				
CFDA 93.919	9,922				
CFDA 93.994	20,157 38,024				
MEEKER-WRIGHT SPECIAL ED COOP					
ISD 0465 LITCHFIELD		Yes			
CFDA 84.027	18,283				
CFDA 84.048	3,500				
CFDA 84.173	17,793				
	39,576				
ISD 0466 DASSEL-COKATO		Yes	Yes		
CFDA 84.027	22,174				

State of Minnesota Office of the State Auditor Statewide Single Audit

Adminstering Agency	gency Audit			Crosscutting Findings	
Entity CFDA Number	Total	Report Acceptable	Non- federal	Federal	Grant Non- compliance
CFDA 84.173	14,974				
=	37,148				
ISD 0876 ANNANDALE		Yes	Yes		
CFDA 84.027	20,465				
CFDA 84.173	16,783				
- -	37,248				
ISD 0879 DELANO		Yes	Yes		
CFDA 84.027	22,551				
CFDA 84.173	2,875				
-	25,426				
ISD 2159 BUFFALO LAKE-HECTOR		Yes	Yes		
CFDA 84.048	3,000	105	105		
=					
METRO AREA AGENCY ON AGING					
SCOTT CARVER DAKOTA COMM ACT	AGEN	Yes			
CFDA 10.570	76,431	103			
CFDA 93.044	1,103				
CFDA 93.045	287,189				
-	364,723				
= METROPOLITAN COUNCIL					
CITY OF ST PAUL		Yes			
CFDA 15.919	2,000	103			
=					
LUTHERAN SOCIAL SERVICE OF MN		Yes			
CFDA 14.857	175,836	168			
=					
METROPOLITANI TWINI CITIES AREA ESC	NT I				
METROPOLITAN TWIN CITIES AREA ESO NE SERVICE COOP	JU	Yes	Yes		
CFDA 84.027	14,000	105	103		
=					
MID STATE CHS					
GRANT COUNTY		Yes	Yes		
CFDA 93.919	1,160	103	103		
CFDA 93.994	5,145				
	6,305				
POPE COUNTY		Yes	Yes		
CFDA 10.557	29,397	1 68	1 58		
	47,371				

State of Minnesota Office of the State Auditor Statewide Single Audit

Entity CFDA Number	Adminstering Agency	Audit		Crosscutting Findings		Grant	
		Total	Report		Federal		
	CED A 02 004	10.500					
BENTON-STEARNS EDUCATION DISTRICT Yes Yes Yes	CFDA 93.994						
MID-AMERICA ARTS ALLIANCE	MID STATE EDUCATION DISTRICT						
MID-AMERICA ARTS ALLIANCE	BENTON-STEARNS EDUCATION DIST	TRICT	Yes	Yes	Yes		
CITY OF ROCHESTER Yes CFDA 45.025 1,650							
CITY OF ROCHESTER Yes CFDA 45.025 1,650	MID-AMERICA ARTS ALLIANCE						
CFDA 45.025			Yes				
CROW WING COUNTY CFDA 93.043 CFDA 93.044 459 990 MCLEOD COUNTY Yes Yes CFDA 93.044 1,677 CFDA 93.046 1,766 3,443 MEEKER COUNTY Yes Yes CFDA 93.044 4,325 MN - DEPARTMENT OF ADMINISTRATION NORTH CENTRAL SERVICE COOP CFDA 93.630 161,053 290,414 MN - DEPARTMENT OF AGRICULTURE AITKIN COUNTY CFDA 66.458 18,150 BROWN COUNTY Yes Yes Yes Yes Yes Yes Yes Yes		1,650	105				
CROW WING COUNTY CFDA 93.043 CFDA 93.044 459 990 MCLEOD COUNTY Yes Yes CFDA 93.044 1,677 CFDA 93.046 1,766 3,443 MEEKER COUNTY Yes Yes CFDA 93.044 4,325 MN - DEPARTMENT OF ADMINISTRATION NORTH CENTRAL SERVICE COOP CFDA 93.630 161,053 290,414 MN - DEPARTMENT OF AGRICULTURE AITKIN COUNTY CFDA 66.458 18,150 BROWN COUNTY Yes Yes Yes Yes Yes Yes Yes Yes	MID-MINNESOTA AREA ACENCY ON AC	CINC					
CFDA 93.043		III (G	Vac	Vac			
MCLEOD COUNTY		531	103	1 03			
MCLEOD COUNTY CFDA 93.044 CFDA 93.046 1,766 3,443 MEEKER COUNTY CFDA 93.044 4,325 MN - DEPARTMENT OF ADMINISTRATION NORTH CENTRAL SERVICE COOP CFDA 93.596 CFDA 93.630 161,053 290,414 MN - DEPARTMENT OF AGRICULTURE AITKIN COUNTY CFDA 66.458 18,150 BROWN COUNTY CFDA 66.458 58,000 CHIPPEWA COUNTY Yes							
MCLEOD COUNTY	CIDA 93.044						
CFDA 93.044							
CFDA 93.046			Yes	Yes			
3,443		1,677					
MEEKER COUNTY CFDA 93.044 4,325 MN - DEPARTMENT OF ADMINISTRATION NORTH CENTRAL SERVICE COOP CFDA 93.596 CFDA 93.630 161,053 290,414 MN - DEPARTMENT OF AGRICULTURE AITKIN COUNTY CFDA 66.458 BROWN COUNTY Yes Yes Yes Yes Yes Yes Yes Yes	CFDA 93.046						
MN - DEPARTMENT OF ADMINISTRATION Yes Yes Yes Ye		3,443					
MN - DEPARTMENT OF ADMINISTRATION Yes Yes Yes Ye	MEEKER COUNTY		Yes	Yes			
NORTH CENTRAL SERVICE COOP CFDA 93.596 CFDA 93.630 MN - DEPARTMENT OF AGRICULTURE AITKIN COUNTY CFDA 66.458 BROWN COUNTY FOR AGRICULTURE STATE OF AGRICULTURE AITKIN COUNTY STATE OF AGRICULTURE AITKIN COUNTY AITTIN COUNTY AITTIN COUNTY AITTIN COUNTY AITTIN COUNTY AITTIN COUNT		4,325					
NORTH CENTRAL SERVICE COOP CFDA 93.596 CFDA 93.630 MN - DEPARTMENT OF AGRICULTURE AITKIN COUNTY CFDA 66.458 BROWN COUNTY FOR AGRICULTURE STATE OF AGRICULTURE AITKIN COUNTY STATE OF AGRICULTURE AITKIN COUNTY FOR	MAN, DEDAR DEMANDE OF A DAMPHOED A TWO) N					
CFDA 93.596 129,361 CFDA 93.630 161,053 290,414 290,414 MN - DEPARTMENT OF AGRICULTURE Yes AITKIN COUNTY Yes CFDA 66.458 18,150 BROWN COUNTY Yes CFDA 66.458 58,000 CHIPPEWA COUNTY Yes Yes Yes		JN	Vac	Vac	Vac		
CFDA 93.630		120 261	ies	i es	i es		
MN - DEPARTMENT OF AGRICULTURE							
AITKIN COUNTY Yes Yes CFDA 66.458 18,150 BROWN COUNTY Yes Yes CFDA 66.458 58,000 CHIPPEWA COUNTY Yes Yes	CFDA 95.050						
CFDA 66.458 18,150 BROWN COUNTY Yes Yes CFDA 66.458 58,000 CHIPPEWA COUNTY Yes Yes	MN - DEPARTMENT OF AGRICULTURE						
BROWN COUNTY Yes Yes CFDA 66.458 58,000 CHIPPEWA COUNTY Yes Yes			Yes	Yes			
CFDA 66.458 58,000 CHIPPEWA COUNTY Yes Yes	CFDA 66.458	18,150					
CHIPPEWA COUNTY Yes Yes	BROWN COUNTY		Yes	Yes			
	CFDA 66.458	58,000					
	CHIPPEWA COUNTY		Yes	Yes			
	CFDA 66.458	63,033					

State of Minnesota Office of the State Auditor Statewide Single Audit

Adminstering Agency Entity CFDA Number		Audit	Crosscutting Findings		Grant
	Total	Report Acceptable	Non- federal	Federal	Non- compliance
COOK COUNTY		Yes	Yes		
CFDA 66.458	38,917				
COTTONWOOD COUNTY		Yes	Yes		
CFDA 66.458	126,006				
DODGE COUNTY		Yes	Yes		
CFDA 66.458	106,461				
FREEBORN COUNTY		Yes	Yes	Yes	
CFDA 66.458	73,471				
HOUSTON COUNTY		Yes	Yes		
CFDA 66.458	15,000				
HUBBARD COUNTY		Yes	Yes		
CFDA 66.458	92,025				
ITASCA COUNTY		Yes	Yes		
CFDA 66.458	15,174				
JACKSON COUNTY		Yes	Yes		
CFDA 66.458	172,652				
LE SUEUR COUNTY		Yes	Yes		
CFDA 66.458	48,932				
MARTIN COUNTY		Yes	Yes	Yes	
CFDA 66.458	16,500				
NICOLLET COUNTY		Yes	Yes		
CFDA 66.458	60,581				
NOBLES COUNTY		Yes	Yes		
CFDA 66.458	137,355				

State of Minnesota Office of the State Auditor Statewide Single Audit

Adminstering Agency Entity CFDA Number		Audit		cutting lings	Grant
	Total	Report Acceptable	Non- federal	Federal	Non- compliance
PIPESTONE COUNTY		Yes	Yes		
CFDA 66.458	88,009				
POPE COUNTY		Yes	Yes		
CFDA 66.458	66,547				
SCOTT COUNTY		Yes	Yes		
CFDA 66.458	196,462				
SIBLEY COUNTY		Yes	Yes		
CFDA 66.458	12,285				
ST LOUIS COUNTY		Yes	Yes		
CFDA 66.458	20,940				
STEELE COUNTY		Yes	Yes		
CFDA 66.458	83,943				
STEVENS COUNTY		Yes	Yes		
CFDA 66.458	5,000				
WASECA COUNTY		Yes	Yes		
CFDA 66.458	261,791				
WATONWAN COUNTY		Yes	Yes		
CFDA 66.458	16,884				
YELLOW MEDICINE COUNTY		Yes	Yes		
CFDA 66.458	28,691				
MN - DEPARTMENT OF CHILDREN, FA		ARNING			
ADULTS & CHILDRENS ALLIANCE		Yes			
CFDA 10.558	3,312,140				
AITKIN COUNTY	00.70	Yes	Yes		
CFDA 93.596	93,601				

State of Minnesota Office of the State Auditor Statewide Single Audit

Adminstering Agency		Audit	Crosscutting Findings		Grant
Entity CFDA Number	Total	Report Acceptable	Non- federal	Federal	Non- compliance
ANOVA GOVENNY		••	• •		
ANOKA COUNTY	27.000	Yes	Yes		
CFDA 10.553	27,880				
CFDA 10.555	61,497				
CFDA 16.579	340,075				
CFDA 84.278	223,567				
CFDA 93.596	4,700,338 5,353,357				
ANOKA COUNTY COMM ACTION PRO	G INC	Yes			
CFDA 10.558	118,385				
CFDA 14.231	62,071				
CFDA 81.042	47,778				
CFDA 93.568	509,595				
CFDA 93.569	240,113				
CFDA 93.575	317,967				
=	1,295,909				
AREA SPEC ED COOP		Yes	Yes		
CFDA 84.027	670,067				
CFDA 84.173	48,084				
CFDA 84.181	4,100				
=	722,251				
ARROWHEAD REGIONAL CORRECTION	NS	Yes	Yes		
CFDA 10.553	35,383				
CFDA 10.555	53,883				
CFDA 16.579	81,623				
CFDA 84.002	18,000				
_	188,889				
BECKER COUNTY		Yes	Yes		
CFDA 93.596	538,268				
BELTRAMI COUNTY		Yes	Yes		
CFDA 93.596	949,079				
BEMIDJI INTERDISTRICT COUNCIL		Yes	Yes	Yes	
CFDA 84.027	998,481				
CFDA 84.173	100,211				
CFDA 84.181	35,083				
- -	1,133,775				
BENTON COUNTY		Yes	Yes		Yes
CFDA 93.596	591,190				

State of Minnesota Office of the State Auditor Statewide Single Audit

Adminstering Agency		Audit	Crosscutting Findings		Grant	
Entity CFDA Number	Total	Report Acceptable	Non- federal	Federal	Non- compliance	
BENTON-STEARNS EDUCATION DIST	RICT	Yes	Yes	Yes		
CFDA 84.027	987,200					
CFDA 84.173	88,576					
CFDA 84.181	125,830					
	1,201,606					
BI-COUNTY COMM ACTION COUNCIL		Yes				
CFDA 10.558	38,894					
CFDA 14.231	65,055					
CFDA 14.235	38,538					
CFDA 81.042	161,254					
CFDA 93.568	1,757,013					
CFDA 93.569	134,362					
	2,195,116					
BLUE EARTH COUNTY		Yes	Yes			
CFDA 93.568	152,768					
CFDA 93.596	658,827					
	811,595					
BOIS FORTE RES BUS COMM		Yes	Yes			
CFDA 10.559	17,853					
CFDA 81.042	6,453					
CFDA 93.568	87,448					
CFDA 93.569	9,042					
	120,796					
BROWN COUNTY		Yes	Yes			
CFDA 93.568	237,607					
CFDA 93.575	557					
CFDA 93.596	304,533					
	542,697					
CARLTON COUNTY		Yes	Yes			
CFDA 93.596	397,692					
CARVER COUNTY		Yes	Yes			
CFDA 93.596	704,594	103	103			
GDA 73.370						
CASS COUNTY		Yes	Yes			
CFDA 93.596	372,139					
CHILDREN'S ADVOCATE PROG OF MA		Yes	Yes	Yes		
CFDA 10.558	2,181,412					

State of Minnesota Office of the State Auditor Statewide Single Audit

Adminstering Agency		Audit		cutting lings	Grant
Entity CFDA Number	Total	Report Acceptable	Non- federal	Federal	Non- compliance
CHISAGO COUNTY		Yes	Yes		
CFDA 93.596	327,919				
CITY OF ST PAUL		Yes			
CFDA 16.579	61,674				
CFDA 93.230	66,397				
CFDA 94.006	105,519				
- =	233,590				
CITY OF ST PETER		Yes	Yes		
CFDA 16.579	54,638				
CLAY COUNTY		Yes	Yes		
CFDA 16.579	10,045				
CFDA 84.173	8,793				
CFDA 84.181	14,723				
CFDA 93.596	1,065,005				
-	1,098,566				
CLAY-WILKIN OPPORTUNITY COUNC	IL	Yes			
CFDA 10.550	4,452				
CFDA 10.558	64,634				
=	69,086				
CLEARWATER COUNTY		Yes	Yes		
CFDA 93.568	73,067				
CFDA 93.596	184,729				
=	257,796				
COMMUNITY ACTION OF MPLS		Yes			
CFDA 81.042	310,969				
CFDA 93.568	233,333				
CFDA 93.569	677,964				
=	1,222,266				
COOK COUNTY		Yes	Yes		
CFDA 93.596	22,699				
COTTONWOOD COUNTY		Yes	Yes		
CFDA 93.596	143,641				
CROW RIVER SPECIAL ED COOP		Yes			
CFDA 84.027	375,614				
CFDA 84.173	33,758				

State of Minnesota Office of the State Auditor Statewide Single Audit

Adminstering Agency		Audit	Crosscutting Findings		Grant	
Entity CFDA Number	Total	Report Acceptable	Non- federal	Federal	Non- compliance	
CFDA 84.181	33,129 442,501					
= CROW WING COUNTY	112,301	Yes	Yes			
CFDA 84.181	39,697	105	105			
DAKOTA COUNTY		Yes	Yes			
CFDA 10.553	3,508					
CFDA 10.555	30,497					
CFDA 84.278	336,693					
CFDA 93.230	75,790					
- -	446,488					
DODGE COUNTY		Yes	Yes			
CFDA 93.596	147,181					
DOUGLAS COUNTY		Yes	Yes			
CFDA 93.596	509,645					
DULUTH PUBLIC SCHOOLS ACADEMY	<i>Y</i>	Yes	Yes			
CFDA 10.550	3,943					
CFDA 10.553	25,557					
CFDA 10.555	102,041					
CFDA 10.558	2,854					
CFDA 84.010	74,848					
CFDA 84.027	59,318					
CFDA 84.186	2,550					
CFDA 84.276	5,680					
CFDA 84.281	2,832					
CFDA 84.298	4,372					
CFDA 84.340	20,781					
_	304,776					
FILLMORE COUNTY		Yes	Yes			
CFDA 93.596	182,840					
FOND DU LAC RESERVATION		Yes	Yes			
CFDA 10.555	49,864					
CFDA 10.558	32,719					
CFDA 93.568	259,681					
CFDA 93.569	68,096					
-	410,360					

State of Minnesota Office of the State Auditor Statewide Single Audit

Adminstering Agency		Audit	Crosscutting Findings		Grant	
Entity CFDA Number	Total	Report Acceptable	Non- federal	Federal	Non- compliance	
FREEBORN COUNTY		Yes	Yes	Yes		
CFDA 14.235	6,108	108	103	108		
CFDA 14.255 CFDA 93.569	44,533					
CFDA 93.509 CFDA 93.596	373,391					
CFDA 93.390	424,032					
FRESHWATER EDUCATION DISTRICT	Γ	Yes				
CFDA 10.556	5,822					
CFDA 84.002	4,496					
CFDA 84.027	488,756					
CFDA 84.048	108,692					
CFDA 84.173	55,349					
CFDA 84.181	33,818					
CFDA 84.186	35,130					
CFDA 84.196	25,382					
CFDA 84.243	28,935					
CFDA 84.278	114,875					
CFDA 84.318	47,765					
	949,020					
GOODHUE COUNTY		Yes	Yes			
CFDA 93.596	445,771					
22-22 720077						
GOODHUE COUNTY EDUCATION DIS	TRICT	Yes	Yes	Yes		
CFDA 84.027	261,872					
CFDA 84.173	29,055					
CFDA 84.181	58,167					
	349,094					
GRAND PORTAGE RESERVATION		Yes	Yes	Yes		
CFDA 93.568	19,199					
CFDA 93.569	12,521					
	31,720					
GRANT COUNTY		Yes	Yes			
CFDA 93.596	47,063					
HEARTLAND COMMUNITY ACTION A	AGENC	Yes				
CFDA 10.558	82,401					
CFDA 14.231	21,683					
CFDA 14.235	58,219					
CFDA 81.042	120,625					
CFDA 93.568	638,967					
CFDA 93.569	153,696					
	1,075,591					

State of Minnesota Office of the State Auditor Statewide Single Audit

Adminstering Agency	ing Agency Audit				Grant	
Entity CFDA Number	Total	Report Acceptable	Non- federal	Federal	Non- compliance	
HENNEPIN COUNTY		Yes				
CFDA 10.553	104,998					
CFDA 10.555	169,053					
CFDA 10.561	7,986,203					
CFDA 84.002	22,271					
CFDA 84.278	750,670					
_	9,033,195					
HIAWATHA VALLEY EDUCATION DIST	RICT	Yes	Yes			
CFDA 84.027	1,254,684	103	105			
CFDA 84.048	106,168					
CFDA 84.173	97,049					
CFDA 84.181	104,712					
CFDA 84.323	22,270					
	1,584,883					
HOLIGRAN GOLINER	1,501,005	T 7	T 7			
HOUSTON COUNTY	226.760	Yes	Yes			
CFDA 93.596	226,769					
THIRD ADD COLINEY		37	3 7			
HUBBARD COUNTY	272 421	Yes	Yes			
CFDA 93.596 =	372,421					
HUMAN SERV OF FARIBAULT & MART	IN CO	Yes	Yes			
CFDA 93.596	207,727					
=						
INTER-COUNTY COMMUNITY COUNCI	L	Yes				
CFDA 81.042	108,744					
CFDA 93.568	755,250					
CFDA 93.569	93,243					
-	957,237					
INTERCULTURAL MUTUAL ASSIST ASS	SN	Yes				
CFDA 16.579	27,716					
=						
INTERMEDIATE SCHOOL DISTRICT 287		Yes				
CFDA 84.027	44,365					
CFDA 84.048	250,237					
CFDA 84.173	11,391					
CFDA 84.181	155,927					
CFDA 84.186	34,810					
CFDA 84.281	4,499					
CFDA 84.298	14,747					
	515,976					

State of Minnesota Office of the State Auditor Statewide Single Audit

Adminstering Agency		Audit	Crosscutting Findings		Grant	
Entity CFDA Number	Total	Report Acceptable	Non- federal	Federal	Non- compliance	
INTERMEDIATE SCHOOL DISTRICT 917	1	Yes	Yes			
CFDA 84.010	66,995					
CFDA 84.027	13,260					
CFDA 84.048	114,810					
CFDA 84.173	20,990					
CFDA 84.181	428,470					
	644,525					
ISANTI COUNTY		Yes	Yes			
CFDA 93.596	148,787					
=						
ISD 0001 AITKIN		Yes	Yes			
CFDA 10.550	24,387					
CFDA 10.553	22,029					
CFDA 10.555	147,723					
CFDA 84.010	201,184					
CFDA 84.186	4,633					
CFDA 84.276	8,226					
CFDA 84.281	6,375					
CFDA 84.298	8,697					
CFDA 84.340	35,090					
	458,344					
ISD 0004 MCGREGOR		Yes	Yes	Yes		
CFDA 10.550	6,374					
CFDA 10.553	28,792					
CFDA 10.555	95,667					
CFDA 15.130	10,367					
CFDA 84.010	158,786					
CFDA 84.041	65,851					
CFDA 84.048	28,436					
CFDA 84.186	1,377					
CFDA 84.276	3,330					
CFDA 84.281	4,454					
CFDA 84.298	4,662					
CFDA 84.318	124,600					
CFDA 84.340	26,374					
=	559,070					
ISD 0011 ANOKA-HENNEPIN		Yes	Yes			
CFDA 10.550	729,285					
CFDA 10.553	289,807					
CFDA 10.555	2,090,193					
CFDA 10.556	37,623					
CFDA 10.558	35,928					

Exhibit 4 (Continued)

Adminstering Agency		Audit	Crosscutting Findings		Grant	
Entity		Report	Non-		Non-	
CFDA Number	Total	Acceptable	federal	Federal	compliance	
CFDA 84.002	41,092					
CFDA 84.010	1,811,186					
CFDA 84.027	3,203,001					
CFDA 84.048	132,311					
CFDA 84.162	55,162					
CFDA 84.173	366,601					
CFDA 84.186	311,924					
CFDA 84.276	242,496					
CFDA 84.281	112,135					
CFDA 84.298	216,677					
CFDA 84.340	568,110					
CFDA 93.235	20,660					
CFDA 94.004	799					
CIDA 74.004	10,264,990					
ISD 0012 CENTENNIAL		Yes				
CFDA 10.550	122,564					
CFDA 10.553	17,131					
CFDA 10.555	257,624					
CFDA 84.010	299,807					
CFDA 84.027	532,085					
CFDA 84.173	33,835					
CFDA 84.186	23,045					
CFDA 84.276	31,925					
CFDA 84.281	20,199					
CFDA 84.298	34,416					
CFDA 84.340	69,671					
	1,442,302					
ISD 0013 COLUMBIA HEIGHTS	24.076	Yes	Yes			
CFDA 10.550	34,976					
CFDA 10.553	54,830					
CFDA 10.555 CFDA 84.010	317,888					
CFDA 84.010 CFDA 84.027	370,675					
CFDA 84.027 CFDA 84.162	259,686 17,998					
CFDA 84.102 CFDA 84.173	12,576					
CFDA 84.175 CFDA 84.186	9,900					
CFDA 84.160 CFDA 84.276	11,499					
CFDA 84.270 CFDA 84.281	15,594					
CFDA 84.281 CFDA 84.298	21,873					
CFDA 84.298 CFDA 84.340	81,853					
CFDA 04.540	1,209,348					
ISD 0014 FRIDLEY		Yes	Yes	Yes		
CFDA 10.550	24,521					
	64					

State of Minnesota Office of the State Auditor Statewide Single Audit

Adminstering Agency		Audit	Crosscutting Findings		Grant
Entity		Report	Non-		Non-
CFDA Number	Total	Acceptable	federal	Federal	compliance
CFDA 10.553	30,935				
CFDA 10.555	194,017				
CFDA 10.556	785				
CFDA 10.558	8,658				
CFDA 84.010	166,618				
CFDA 84.027	199,647				
CFDA 84.048	153,631				
CFDA 84.173	16,736				
CFDA 84.186	8,345				
CFDA 84.276	15,492				
CFDA 84.281	8,429				
CFDA 84.298	17,557				
CFDA 84.340	39,421				
	884,792				
ISD 0015 ST FRANCIS		Yes	Yes		
CFDA 10.550	98,708				
CFDA 10.553	39,159				
CFDA 10.555	355,207				
CFDA 84.010	202,358				
CFDA 84.013	97,666				
CFDA 84.027	326,563				
CFDA 84.173	21,931				
CFDA 84.186	20,855				
CFDA 84.276	35,580				
CFDA 84.281	11,208				
CFDA 84.298	15,901				
CFDA 84.340	72,148				
	1,297,284				
ISD 0016 SPRING LAKE PARK	40.467	Yes			
CFDA 10.550	49,467				
CFDA 10.553 CFDA 10.555	35,062 263,638				
CFDA 10.555 CFDA 84.010					
CFDA 84.010 CFDA 84.027	314,057 335,027				
CFDA 84.027 CFDA 84.048					
CFDA 84.173					
	19,597				
CFDA 84 186	19,597 7,857				
CFDA 84.186 CFDA 84.276	19,597 7,857 17,438				
CFDA 84.276	19,597 7,857 17,438 24,960				
CFDA 84.276 CFDA 84.281	19,597 7,857 17,438 24,960 7,492				
CFDA 84.276 CFDA 84.281 CFDA 84.298	19,597 7,857 17,438 24,960 7,492 12,659				
CFDA 84.276 CFDA 84.281 CFDA 84.298 CFDA 84.340	19,597 7,857 17,438 24,960 7,492 12,659 110,000				
CFDA 84.276 CFDA 84.281 CFDA 84.298	19,597 7,857 17,438 24,960 7,492 12,659				

State of Minnesota Office of the State Auditor Statewide Single Audit

Adminstering Agency		Audit	Crosscutting Findings		Grant	
Entity CFDA Number	Total	Report Acceptable	Non- federal	Federal	Non- compliance	
ISD 0022 DETROIT LAKES		Yes	Yes	Yes		
CFDA 10.550	31,724					
CFDA 10.553	27,395					
CFDA 10.555	280,097					
CFDA 10.558	1,278					
CFDA 84.002	12,956					
CFDA 84.010	453,855					
CFDA 84.027	302,586					
CFDA 84.173	69,925					
CFDA 84.186	32,890					
CFDA 84.276	17,209					
CFDA 84.281	28,510					
CFDA 84.298	20,191					
CFDA 84.332	62,232					
CFDA 84.340	79,603					
	1,420,451					
ISD 0023 FRAZEE		Yes				
CFDA 10.550	23,229					
CFDA 10.553	21,577					
CFDA 10.555	145,096					
CFDA 10.556	222					
CFDA 84.010	252,556					
CFDA 84.027	123,598					
CFDA 84.173	10,372					
CFDA 84.186	4,200					
CFDA 84.276	7,474					
CFDA 84.281	8,445					
CFDA 84.298	7,800					
CFDA 84.340	34,429					
	638,998					
ISD 0025 PINE POINT		Yes	Yes			
CFDA 10.553	7,947					
CFDA 10.555	16,437					
CFDA 10.559	7,435					
CFDA 84.010	53,073					
CFDA 84.186	24,619					
CFDA 84.281	1,173					
CFDA 84.298	878					
CFDA 84.318	23,776					
CFDA 84.340	7,295					
CFDA 93.575	49,928					
	- ,					

Exhibit 4 (Continued)

Adminstering Agency		Audit	Crosscutting Findings		Grant
Entity CFDA Number	Total	Report Acceptable	Non- federal	Federal	Non- compliance
ISD 0031 BEMIDJI		Yes	Yes		
CFDA 10.550	88,112	105	100		
CFDA 10.553	125,956				
CFDA 10.555	593,597				
CFDA 10.558	9,724				
CFDA 10.559	91,983				
CFDA 84.002	47,000				
CFDA 84.010	1,344,801				
CFDA 84.013	53,372				
CFDA 84.027	492,125				
CFDA 84.173	39,715				
CFDA 84.181	28,474				
CFDA 84.186	47,193				
CFDA 84.196	40,050				
CFDA 84.213	136,522				
CFDA 84.216	9,046				
CFDA 84.276	41,266				
CFDA 84.281	47,877				
CFDA 84.298	42,733				
CFDA 84.318	196,955				
CFDA 84.340	208,605				
CFDA 84.348	5,594				
	3,690,700				
ISD 0032 BLACKDUCK		Yes	Yes	Yes	
CFDA 10.550	13,822				
CFDA 10.553	18,076				
CFDA 10.555	110,582				
CFDA 84.010	142,948				
CFDA 84.186	3,006				
CFDA 84.276	5,358				
CFDA 84.281	4,721				
CFDA 84.298	5,997				
CFDA 84.340	36,318				
	340,828				
ISD 0038 RED LAKE		Yes			
CFDA 10.550	18,036				
CFDA 10.553	125,713				
CFDA 10.555	242,710				
CFDA 10.559	35,168				
CFDA 84.002	15,707				
CFDA 84.010	566,729				
CFDA 84.027	126,705				
CFDA 84.173	10,933				
	67				

Exhibit 4 (Continued)

Adminstering Agency		Audit	Crosscutting Findings		Grant	
Entity CFDA Number	Total	Report Acceptable	Non- federal	Federal	Non- compliance	
CFDA 84.181	5,958					
CFDA 84.281	13,457					
CFDA 84.298	13,607					
CFDA 84.340	95,667					
	1,270,390					
ISD 0047 SAUK RAPIDS		Yes	Yes	Yes		
CFDA 10.550	58,050					
CFDA 10.553	14,818					
CFDA 10.555	202,789					
CFDA 84.010	203,450					
CFDA 84.186	12,862					
CFDA 84.216	16,183					
CFDA 84.276	18,479					
CFDA 84.281	9,744					
CFDA 84.298	19,972					
CFDA 84.340	55,068					
	611,415					
ISD 0051 FOLEY		Yes	Yes	Yes		
CFDA 10.550	27,671					
CFDA 10.555	155,151					
CFDA 84.010	209,590					
CFDA 84.186	32,731					
CFDA 84.276	10,572					
CFDA 84.278	23,219					
CFDA 84.281	1,703					
CFDA 84.298	15,944					
CFDA 84.340	41,164					
	517,745					
ISD 0077 MANKATO	100 075	Yes				
CFDA 10.550	108,875					
CFDA 10.553	109,482					
CFDA 10.555	487,025					
CFDA 84 002	5,303					
CFDA 84.002	48,634 683,551					
CFDA 84.010 CFDA 84.027	648,656					
CFDA 84.027 CFDA 84.048	21,909					
CFDA 84.048 CFDA 84.173	23,158					
CFDA 84.173 CFDA 84.181	49,347					
CFDA 84.181 CFDA 84.186	29,503					
CFDA 84.180 CFDA 84.276	42,318					
CFDA 84.270 CFDA 84.281	30,910					
CFDA 84.281 CFDA 84.298	35,263					
CI DII 04.270						
	68					

Exhibit 4 (Continued)

Adminstering Agency		Audit	Crosscutting Findings		Grant	
Entity CFDA Number	Total	Report Acceptable	Non- federal	Federal	Non- compliance	
CFDA 84.340	164,708					
	2,488,642					
ISD 0088 NEW ULM		Yes				
CFDA 10.550	41,129					
CFDA 10.553	8,323					
CFDA 10.555	152,476					
CFDA 10.556	2,979					
CFDA 84.010	197,591					
CFDA 84.186	11,762					
CFDA 84.298	17,208					
CFDA 84.340	51,095					
	482,563					
ISD 0093 CARLTON		Yes				
CFDA 10.550	8,014					
CFDA 10.553	11,293					
CFDA 10.555	57,348					
CFDA 10.556	442					
CFDA 84.010	101,847					
CFDA 84.027	27,462					
CFDA 84.276	1,335					
CFDA 84.278	47,838					
CFDA 84.281	4,370					
CFDA 84.298	5,286					
CFDA 84.340	17,776					
	283,011					
ISD 0094 CLOQUET		Yes	Yes			
CFDA 10.550	41,853					
CFDA 10.553	25,075					
CFDA 10.555	219,310					
CFDA 10.556	3,862					
CFDA 10.558	1,635					
CFDA 10.559	18,543					
CFDA 84.010	333,658					
CFDA 84.027	1,004,746					
CFDA 84.048	13,777					
CFDA 84.173	72,598					
CFDA 84.181	30,210					
CFDA 84.186	6,079					
CFDA 84.196	6,700					
CFDA 84.276	14,646					
CFDA 84.281	2,331					
CFDA 84.298	13,943					
CFDA 84.318	157,125					
	69					

State of Minnesota Office of the State Auditor Statewide Single Audit

Adminstering Agency					Grant	
Entity CFDA Number	Total	Report Acceptable	Non- federal	Federal	Non- compliance	
CFDA 84.340	65,437					
	2,031,528					
ISD 0110 WACONIA		Yes	Yes	Yes		
CFDA 10.550	30,472					
CFDA 10.555	81,629					
CFDA 10.556	2,117					
CFDA 84.010	100,197					
CFDA 84.027	144,365					
CFDA 84.173	19,130					
CFDA 84.186	8,041					
CFDA 84.278	10,091					
CFDA 84.281	3,865					
CFDA 84.298	8,161					
CFDA 84.340	24,567					
	432,635					
ISD 0112 CHASKA		Yes	Yes			
CFDA 10.550	58,499	100	100			
CFDA 10.553	14,814					
CFDA 10.555	269,760					
CFDA 10.556	906					
CFDA 84.010	179,223					
CFDA 84.027	521,887					
CFDA 84.173	44,372					
CFDA 84.186	27,243					
CFDA 84.276	35,124					
CFDA 84.281	17,384					
CFDA 84.298	39,015					
CFDA 84.340	64,976					
	1,273,203					
ISD 0113 WALKER-AKELEY		Yes				
CFDA 10.553	24,599					
CFDA 10.555	105,771					
CFDA 84.010	231,820					
CFDA 84.027	104,156					
CFDA 84.048	15,404					
CFDA 84.186	3,532					
CFDA 84.276	3,986					
CFDA 84.281	7,718					
CFDA 84.298	7,768					
	504,754					
ISD 0115 CASS LAKE - BENA		Yes	Yes	Yes		
CFDA 10.550	13,942	103	1 03	103		

Exhibit 4 (Continued)

Adminstering Agency		Audit	Crosscutting Findings		Grant
Entity CFDA Number	Total	Report Acceptable	Non- federal	Federal	Non- compliance
CFDA 10.553	124,189				
CFDA 10.555	230,065				
CFDA 10.559	32,398				
CFDA 10.339 CFDA 84.002	6,022				
CFDA 84.002 CFDA 84.010	343,075				
CFDA 84.010 CFDA 84.186	23,077				
CFDA 84.180 CFDA 84.276	6,828				
CFDA 84.270 CFDA 84.281	10,570				
CFDA 84.281 CFDA 84.298	11,609				
CFDA 84.332	45,874				
CFDA 84.340	45,242				
CFDA 93.575	4,009				
CFDA 94.006	38,195				
	935,095				
ISD 0118 REMER		Yes	Yes	Yes	
CFDA 10.550	15,939				
CFDA 10.553	35,590				
CFDA 10.555	83,266				
CFDA 84.010	239,005				
CFDA 84.027	72,097				
CFDA 84.173	4,544				
CFDA 84.276	3,600				
CFDA 84.281	1,840				
CFDA 84.298	5,938				
CFDA 84.340	29,943				
	491,762				
ISD 0129 MONTEVIDEO		Yes			
CFDA 10.550	31,146				
CFDA 10.553	18,426				
CFDA 10.555	155,704				
CFDA 10.559	292,889				
CFDA 84.010	154,565				
CFDA 84.011	25,647				
CFDA 84.186	5,347				
CFDA 84.276	9,486				
CFDA 84.281	6,479				
CFDA 84.298	9,497				
CFDA 84.340	33,806				
0.211 0.00 10	742,992				
ISD 0138 NORTH BRANCH		Yes			
CFDA 10.550	32,369				
CFDA 10.553	24,886				
CFDA 10.555	195,597				
	71				
	/ 1				

Exhibit 4 (Continued)

Adminstering Agency		Audit	Crosscutting Findings		Grant
Entity CFDA Number	Total	Report Acceptable	Non- federal	Federal	Non- compliance
CFDA 84.010	178,799				
CFDA 84.010 CFDA 84.027	384,702				
CFDA 84.173	13,297				
CFDA 84.173 CFDA 84.186	11,916				
CFDA 84.180 CFDA 84.276	16,322				
CFDA 84.270 CFDA 84.281	10,798				
CFDA 84.281 CFDA 84.298	20,254				
CFDA 84.278 CFDA 84.340	43,828				
CFDA 64.340	932,768				
ISD 0152 MOORHEAD		Yes	Yes		Yes
CFDA 10.550	99,977				
CFDA 10.553	64,399				
CFDA 10.555	324,723				
CFDA 84.002	36,681				
CFDA 84.010	840,099				
CFDA 84.011	186,955				
CFDA 84.027	544,911				
CFDA 84.173	34,754				
CFDA 84.186	42,746				
CFDA 84.196	19,852				
CFDA 84.216	15,823				
CFDA 84.276	31,841				
CFDA 84.281	21,309				
CFDA 84.298	39,318				
CFDA 84.318	234,911				
CFDA 84.340	187,389				
CFDA 94.004	9,491				
	2,735,179				
ISD 0162 BAGLEY		Yes	Yes	Yes	
CFDA 10.550	24,732				
CFDA 10.553	11,467				
CFDA 10.555	159,974				
CFDA 84.010	366,459				
CFDA 84.186	3,504				
CFDA 84.276	6,780				
CFDA 84.281	9,163				
CFDA 84.298	10,290				
CFDA 84.340	50,040 642,409				
ISD 0166 COOK COUNTY		Yes	Yes	Yes	
CFDA 10.550	5,555				
CFDA 10.553	2,895				
CFDA 10.555	31,696				

Exhibit 4 (Continued)

Adminstering Agency		Audit	Crosscutting Findings		Grant
Entity CFDA Number	Total	Report Acceptable	Non- federal	Federal	Non- compliance
CFDA 10.556	1,029				
CFDA 84.010	64,689				
CFDA 84.186	2,467				
CFDA 84.276	4,380				
CFDA 84.278	4,880				
CFDA 84.281	4,207				
CFDA 84.298	2,321				
CFDA 84.340	9,491				
	133,610				
ISD 0177 COTTONWOOD & JACKSON		Yes	Yes	Yes	
CFDA 10.550	23,382				
CFDA 10.555	97,115				
CFDA 84.010	195,232				
CFDA 84.151	6,820				
CFDA 84.186	3,130				
CFDA 84.340	47,749				
	373,428				
ISD 0181 BRAINERD		Yes	Yes		
CFDA 10.550	122,075				
CFDA 10.553	132,324				
CFDA 10.555	587,110				
CFDA 10.556	397				
CFDA 84.002	6,037				
CFDA 84.010	1,108,644				
CFDA 84.027	1,011,244				
CFDA 84.048	82,031				
CFDA 84.173	117,119				
CFDA 84.181	49,449				
CFDA 84.186	64,670				
CFDA 84.216	6,800				
CFDA 84.276	43,039				
CFDA 84.281	19,397				
CFDA 84.298	52,069				
CFDA 84.340	191,655				
	3,594,060				
ISD 0191 BURNSVILLE		Yes			
CFDA 10.550	107,769				
CFDA 10.553	29,542				
CFDA 10.555	563,483				
CFDA 10.558	23,226				
CFDA 84.002	25,126				
CFDA 84.010	400,862				
CFDA 84.027	770,357				
	73				

Exhibit 4 (Continued)

Adminstering Agency		Audit	Crosscutting Findings		Grant	
Entity CFDA Number	Total	Report Acceptable	Non- federal	Federal	Non- compliance	
Cr <i>DA</i> Number						
CFDA 84.048	39,328					
CFDA 84.173	141,271					
CFDA 84.186	41,944					
CFDA 84.276	56,295					
CFDA 84.281	23,467					
CFDA 84.298	28,789					
CFDA 84.340	135,229					
	2,386,688					
ISD 0192 FARMINGTON		Yes	Yes	Yes		
CFDA 10.550	68,677					
CFDA 10.553	7,264					
CFDA 10.555	188,196					
CFDA 10.556	2,999					
CFDA 84.010	88,265					
CFDA 84.027	355,201					
CFDA 84.173	41,326					
CFDA 84.181	13,452					
CFDA 84.186	16,302					
CFDA 84.276	25,450					
CFDA 84.281	9,640					
CFDA 84.298	36,046					
CFDA 84.340	37,754					
	890,572					
ISD 0194 LAKEVILLE		Yes	Yes			
CFDA 10.550	71,076					
CFDA 10.555	263,827					
CFDA 84.002	6,604					
CFDA 84.010	130,547					
CFDA 84.027	758,486					
CFDA 84.173	111,147					
CFDA 84.186	31,741					
CFDA 84.276	54,678					
CFDA 84.281	11,412					
CFDA 84.298	23,139					
CFDA 84.340	51,363					
	1,514,020					
ISD 0196 ROSEMOUNT		Yes	Yes		Yes	
CFDA 10.550	498,085					
CFDA 10.553	104,679					
CFDA 10.555	924,153					
	1,798					
CFDA 10.556						
CFDA 83.544	780					
	780 79,351					

State of Minnesota Office of the State Auditor Statewide Single Audit

Adminstering Agency		Audit	Crosscutting Findings		Grant
Entity CFDA Number	Total	Report Acceptable	Non- federal	Federal	Non- compliance
CFDA 84.010	580,836				
CFDA 84.027	1,455,557				
CFDA 84.048	75,713				
CFDA 84.173	212,461				
CFDA 84.181	93,404				
CFDA 84.186	277,734				
CFDA 84.276	167,064				
CFDA 84.281	75,229				
CFDA 84.298	141,224				
CFDA 84.340	245,689				
CFDA 93.558	43,422 4,977,179				
ISD 0197 WEST ST PAUL		Yes	Yes		
CFDA 10.550	44,425				
CFDA 10.553	31,973				
CFDA 10.555	251,733				
CFDA 10.556	10,002				
CFDA 84.010	204,077				
CFDA 84.027	340,301				
CFDA 84.048	10,000				
CFDA 84.173	43,850				
CFDA 84.181	15,375				
CFDA 84.186	26,269				
CFDA 84.216	16,769				
CFDA 84.276	28,153				
CFDA 84.281	10,685				
CFDA 84.298	50,893				
CFDA 84.340	80,459				
	1,164,964				
ISD 0199 INVER GROVE HEIGHTS	40.50	Yes	Yes	Yes	
CFDA 10.550	48,739				
CFDA 10.553	43,222				
CFDA 10.555	221,887				
CFDA 10.556	2,294				
CFDA 84.010	186,475				
CFDA 84.027	349,940				
CFDA 84.173	34,548				
CFDA 84.181	12,334				
CFDA 84.186	13,683				
CFDA 84.276	20,604				
CFDA 84.281	9,798				
CFDA 84.298	17,533				

Exhibit 4 (Continued)

Adminstering Agency		Audit	Crosscutting Findings		Grant	
Entity		Report	Non-		Non-	
CFDA Number	Total	Acceptable	federal	Federal	compliance	
CFDA 84.340	79,638					
	1,040,695					
ISD 0206 ALEXANDRIA		Yes				
CFDA 10.550	79,870					
CFDA 10.555	340,404					
CFDA 84.002	12,109					
CFDA 84.010	303,797					
CFDA 84.027	627,346					
CFDA 84.048	1					
CFDA 84.173	74,285					
CFDA 84.181	84,732					
CFDA 84.186	15,522					
CFDA 84.216	51					
CFDA 84.276	30,428					
CFDA 84.281	30,784					
CFDA 84.298	32,163					
CFDA 84.340	74,960					
0.2.2.2.0.1.0	1,706,452					
ISD 0241 ALBERT LEA		Yes				
CFDA 10.550	46,037					
CFDA 10.553	39,692					
CFDA 10.555	324,751					
CFDA 10.556	2,056					
CFDA 84.002	9,393					
CFDA 84.010	475,755					
CFDA 84.027	392,175					
CFDA 84.048	24,944					
CFDA 84.173	52,082					
CFDA 84.181	27,402					
CFDA 84.186	13,705					
CFDA 84.213	142,921					
CFDA 84.276	24,113					
CFDA 84.278	14,259					
CFDA 84.281	11,387					
CFDA 84.298	25,255					
CFDA 84.340	96,518					
	1,722,445					
ISD 0256 RED WING		Yes				
CFDA 10.550	47,529					
CFDA 10.553	16,723					
CFDA 10.555	182,347					
CFDA 84.002	8,875					
CFDA 84.010	225,054					
	76					

State of Minnesota Office of the State Auditor Statewide Single Audit

Adminstering Agency		Audit	Crosscutting Findings		Grant	
Entity CFDA Number	Total	Report Acceptable	Non- federal	Federal	Non- compliance	
CED 4 04 007	271 155					
CFDA 84.027	371,155					
CFDA 84.186	25,504					
CFDA 84.276	20,944					
CFDA 84.281	7,567					
CFDA 84.298	19,173					
CFDA 84.340	51,074					
	975,945					
ISD 0270 HOPKINS		Yes	Yes			
CFDA 10.550	101,676					
CFDA 10.553	54,200					
CFDA 10.555	345,357					
CFDA 10.556	6,152					
CFDA 84.002	46,714					
CFDA 84.010	322,547					
CFDA 84.013	90,543					
CFDA 84.027	747,407					
CFDA 84.173	56,881					
CFDA 84.186	142,188					
CFDA 84.216	6,773					
CFDA 84.276	48,481					
CFDA 84.278	46,858					
CFDA 84.281	35,645					
CFDA 84.298	62,977					
CFDA 84.340	102,534					
	2,216,933					
ISD 0271 BLOOMINGTON		Yes	Yes	Yes		
CFDA 10.550	223,332					
CFDA 10.553	166,922					
CFDA 10.555	702,734					
CFDA 84.002	250,392					
CFDA 84.010	394,089					
CFDA 84.027	853,367					
CFDA 84.060	21,677					
CFDA 84.173	63,456					
CFDA 84.181	37,800					
CFDA 84.186	51,950					
CFDA 84.213	129,559					
	323					
CFDA 84.215						
CFDA 84.216	5,069					
CFDA 84.216 CFDA 84.276	5,069 53,072					
CFDA 84.216 CFDA 84.276 CFDA 84.278	5,069 53,072 15,587					
CFDA 84.216 CFDA 84.276	5,069 53,072					

State of Minnesota Office of the State Auditor Statewide Single Audit

Adminstering Agency		Audit	Crosscutting Findings		Grant	
Entity CFDA Number	Total	Report Acceptable	Non- federal	Federal	Non- compliance	
CFDA 84.340	276,507					
	3,362,935					
ISD 0272 EDEN PRAIRIE		Yes				
CFDA 10.550	77,933					
CFDA 10.553	10,921					
CFDA 10.555	336,759					
CFDA 10.556	4,968					
CFDA 84.010	192,817					
CFDA 84.027	720,375					
CFDA 84.173	60,164					
CFDA 84.186	27,312					
CFDA 84.276	60,000					
CFDA 84.281	76,627					
CFDA 84.298	50,087					
CFDA 84.340	84,134					
	1,702,097					
ISD 0273 EDINA		Yes	Yes			
CFDA 10.550	48,408					
CFDA 10.555	92,884					
CFDA 84.010	119,250					
CFDA 84.027	464,739					
CFDA 84.173	46,204					
CFDA 84.186	26,821					
CFDA 84.276	41,116					
CFDA 84.281	26,806					
CFDA 84.298	43,874					
CFDA 84.340	50,571					
	960,673					
ISD 0276 MINNETONKA		Yes				
CFDA 10.550	210,668					
CFDA 10.555	100,029					
CFDA 84.002	18,802					
CFDA 84.027	632,979					
CFDA 84.173	28,712					
CFDA 84.181	16,020					
CFDA 84.186	24,344					
CFDA 84.276	45,648					
CFDA 84.281	22,996					
CFDA 84.298	54,296					
CFDA 84.340	54,232					
	1,208,726					

State of Minnesota Office of the State Auditor Statewide Single Audit

Adminstering Agency		Audit	Crosscutting Findings		Grant
Entity CFDA Number	Total	Report Acceptable	Non- federal	Federal	Non- compliance
ISD 0277 WESTONKA		Yes	Yes	Yes	
CFDA 10.550	39,931				
CFDA 10.555	96,154				
CFDA 10.556	387				
CFDA 84.010	187,148				
CFDA 84.027	240,800				
CFDA 84.173	17,002				
CFDA 84.186	8,816				
CFDA 84.216	6,511				
CFDA 84.276	15,852				
CFDA 84.281	9,133				
CFDA 84.298	14,563				
CFDA 84.340	52,174				
	688,471				
ISD 0278 ORONO		Yes	Yes		
CFDA 10.550	25,451				
CFDA 10.555	57,635				
CFDA 10.556	1,805				
CFDA 84.027	170,130				
CFDA 84.173	27,967				
CFDA 84.186	7,630				
CFDA 84.276	15,330				
CFDA 84.281	9,074				
CFDA 84.298	15,517				
CFDA 84.340	18,248				
	348,787				
ISD 0280 RICHFIELD		Yes	Yes		
CFDA 10.550	61,466				
CFDA 10.553	41,751				
CFDA 10.555	327,317				
CFDA 10.556	4,905				
CFDA 84.010	355,646				
CFDA 84.027	246,739				
CFDA 84.173	33,982				
CFDA 84.181	333,339				
CFDA 84.186	34,310				
CFDA 84.276	32,438				
CFDA 84.281	18,544				
CFDA 84.298	31,731				
CFDA 84.340	99,881				
CFDA 93.576	40,309				
	1,662,358				

State of Minnesota (Continued)

Exhibit 4

Office of the State Auditor **Statewide Single Audit**

Adminstering Agency		Audit	Crosscutting Findings		Grant
Entity CFDA Number	Total	Report Acceptable	Non- federal	Federal	Non- compliance
ISD 0281 ROBBINSDALE		Yes		Yes	
CFDA 10.550	343,785	100		105	
CFDA 10.553	190,513				
CFDA 10.555	1,069,935				
CFDA 84.002	117,132				
CFDA 84.010	889,518				
CFDA 84.027	840,755				
CFDA 84.173	71,359				
CFDA 84.181	65,714				
CFDA 84.186	50,544				
CFDA 84.216	30,277				
CFDA 84.276	84,435				
CFDA 84.281	42,926				
CFDA 84.298	72,969				
CFDA 84.332	112,292				
CFDA 84.340	252,276				
CFDA 93.576	30,000				
	4,264,430				
ISD 0283 ST LOUIS PARK		Yes	Yes		
CFDA 10.550	82,360	100	100		
CFDA 10.553	46,800				
CFDA 10.555	259,487				
CFDA 10.556	2,783				
CFDA 10.559	3,130				
CFDA 84.010	269,161				
CFDA 84.027	559,838				
CFDA 84.162	50,000				
CFDA 84.173	55,361				
CFDA 84.181	18,195				
CFDA 84.186	19,593				
CFDA 84.213	134,402				
CFDA 84.276	25,289				
CFDA 84.278	19,362				
CFDA 84.281	28,855				
CFDA 84.298	43,212				
CFDA 84.336	1,000				
CFDA 84.340	82,199				
CFDA 84.341	118,868				
	1,819,895				
ISD 0284 WAYZATA	115 000	Yes			
CFDA 10.550	117,338				
CFDA 04.010	252,922				
CFDA 84.010	205,448				
	80				

Exhibit 4 (Continued)

Adminstering Agency		Audit	Crosscutting Findings		Grant
Entity CFDA Number	Total	Report Acceptable	Non- federal	Federal	Non- compliance
Cr <i>DA</i> Number		Acceptable	———	rederal	
CFDA 84.027	417,495				
CFDA 84.048	36,520				
CFDA 84.168	18,435				
CFDA 84.173	21,061				
CFDA 84.181	4,143				
CFDA 84.186	31,432				
CFDA 84.276	46,008				
CFDA 84.278	6,180				
CFDA 84.298	55,996				
CFDA 84.340	96,641				
	1,309,619				
ISD 0286 BROOKLYN CENTER		Yes	Yes	Yes	
CFDA 10.550	40,595				
CFDA 10.553	85,360				
CFDA 10.555	284,139				
CFDA 10.556	848				
CFDA 84.010	218,947				
CFDA 84.027	165,090				
CFDA 84.048	24,507				
CFDA 84.173	13,309				
CFDA 84.186	12,145				
CFDA 84.276	14,804				
CFDA 84.281	10,678				
CFDA 84.298	13,068				
CFDA 93.576	50,000				
	933,490				
ISD 0300 LA CRESCENT	26.674	Yes	Yes		
CFDA 10.550	26,674				
CFDA 10.553	9,020				
CFDA 10.555	80,307				
CFDA 84.010	1,729				
CFDA 84.010	121,697				
CFDA 84.027 CFDA 84.048	3,179 5,000				
	3,655				
CFDA 84.173 CFDA 84.186	6,266				
CFDA 84.180 CFDA 84.281					
CFDA 84.281 CFDA 84.298	6,430				
CFDA 84.298 CFDA 84.340	12,268 26,756				
CrDA 04.340	302,981				
ISD 0309 PARK RAPIDS		Yes	Yes		Yes
CFDA 10.550	28,440				
CFDA 10.553	38,327				
	· ·				

Exhibit 4 (Continued)

Adminstering Agency		Audit	Crosscutting Findings		Grant	
Entity CFDA Number	Total	Report Acceptable	Non- federal	Federal	Non- compliance	
CFDA 10.555	193,602					
CFDA 84.002	6,252					
CFDA 84.010	274,016					
CFDA 84.048	15,384					
CFDA 84.060	20,577					
CFDA 84.173	34,731					
CFDA 84.181	24,592					
CFDA 84.186	6,540					
CFDA 84.278	3,230					
CFDA 84.281	6,134					
CFDA 84.298	6,650					
CFDA 84.318	98,745					
CFDA 84.340	57,245					
	814,465					
ISD 0316 COLERAINE		Yes	Yes	Yes		
CFDA 10.550	27,756					
CFDA 10.553	48,547					
CFDA 10.555	154,054					
CFDA 84.010	328,384					
CFDA 84.186	5,083					
CFDA 84.276	8,886					
CFDA 84.281	8,524					
CFDA 84.298	11,088					
CFDA 84.340	63,636					
	655,958					
ISD 0317 DEER RIVER		Yes	Yes	Yes		
CFDA 10.550	21,562					
CFDA 10.553	45,142					
CFDA 10.555	147,592					
CFDA 84.010	324,171					
CFDA 84.186	3,865					
CFDA 84.276	6,117					
CFDA 84.281	2,955					
CFDA 84.298	7,117					
CFDA 84.318	5,558					
CFDA 84.340	36,125					
	600,204					
ISD 0318 GRAND RAPIDS		Yes	Yes			
CFDA 10.550	48,568					
CFDA 10.553	77,565					
CFDA 10.555	337,662					
CFDA 10.559	10,767					
	0.000.00					
CFDA 84.010	858,036					

Exhibit 4 (Continued)

Adminstering Agency		Audit		cutting lings	Grant
Entity CFDA Number	Total	Report Acceptable	Non- federal	Federal	Non- compliance
CFDA 84.027	526,391				
CFDA 84.027 CFDA 84.048	37,616				
CFDA 84.173	45,928				
CFDA 84.181	66,432				
CFDA 84.186	18,752				
CFDA 84.276	27,216				
CFDA 84.278	57,805				
CFDA 84.281	36,160				
CFDA 84.298	32,389				
CFDA 84.318	7,841				
CFDA 84.318 CFDA 84.340	136,070				
CFDA 94.001	8,422				
CrDA 94.001	2,333,620				
	2,333,020				
ISD 0332 MORA		Yes			
CFDA 10.553	20,174				
CFDA 10.555	149,294				
CFDA 84.010	289,269				
CFDA 84.027	69,875				
CFDA 84.048	10,190				
CFDA 84.186	6,835				
CFDA 84.281	12,662				
CFDA 84.298	9,139				
CFDA 84.340	50,304				
	617,742				
ISD 0333 OGILVIE		Yes	Yes		
CFDA 10.553	31,239				
CFDA 10.555	101,596				
CFDA 84.010	148,005				
CFDA 84.047	5,389				
CFDA 84.186	2,593				
CFDA 84.276	4,602				
CFDA 84.281	8,062				
CFDA 84.298	10,908				
	312,394				
ISD 0345 NEW LONDON-SPICER		Yes			
CFDA 10.550	39,512				
CFDA 10.553	15,268				
CFDA 10.555	129,402				
CFDA 84.010	137,929				
CFDA 84.048	3,325				
CFDA 84.186	14,097				
CFDA 84.276	10,842				
CFDA 84.281	5,379				
0.201					
	83				

Exhibit 4 (Continued)

Adminstering Agency		Audit	Crosscutting Findings		Grant	
Entity CFDA Number	Total	Report Acceptable	Non- federal	Federal	Non- compliance	
CFDA 84.298	8,751					
CFDA 84.340	34,540					
	399,045					
ISD 0347 WILLMAR		Yes	Yes			
CFDA 10.550	78,214					
CFDA 10.553	81,804					
CFDA 10.555	471,186					
CFDA 10.558	3,234					
CFDA 84.002	16,468					
CFDA 84.010	745,784					
CFDA 84.011	84,130					
CFDA 84.027	23,168					
CFDA 84.048	43,311					
CFDA 84.186	33,756					
CFDA 84.276	27,288					
CFDA 84.281	31,992					
CFDA 84.298	29,701					
CFDA 84.340	108,434 1,778,470					
ISD 0361 INTERNATIONAL FALLS		Yes	Yes	Yes		
CFDA 10.550	24,237					
CFDA 10.553	25,699					
CFDA 10.555	109,251					
CFDA 84.002	2,000					
CFDA 84.010	334,525					
CFDA 84.027	117,061					
CFDA 84.048	19,071					
CFDA 84.173	1,480					
CFDA 84.173	5,808					
CFDA 84.181	686					
CFDA 84.186	6,111					
CFDA 84.276	10,140					
CFDA 84.278	18,644					
CFDA 84.281	10,865					
CFDA 84.298	11,284					
CFDA 84.340	54,138					
	751,000					
ISD 0378 DAWSON-BOYD		Yes	Yes			
CFDA 10.550	17,835					
CFDA 10.553	23,427					
CFDA 10.555	56,910					
CFDA 84.010	60,924					
CFDA 84.186	2,320					
	84					
	01					

Exhibit 4 (Continued)

Adminstering Agency		Audit		cutting lings	Grant	
Entity CFDA Number	Total	Report Acceptable	Non- federal	Federal	Non- compliance	
CED 1 04 277	2 000					
CFDA 84.276	3,990					
CFDA 84.281	2,521					
CFDA 84.298	3,998					
CFDA 84.318	119,957					
CFDA 84.340	11,756					
CFDA 94.004	20,200					
_	323,838					
ISD 0381 LAKE SUPERIOR	00 -	Yes	Yes	Yes		
CFDA 10.550	25,585					
CFDA 10.553	13,337					
CFDA 10.555	128,738					
CFDA 84.010	166,647					
CFDA 84.027	132,849					
CFDA 84.048	500					
CFDA 84.173	13,341					
CFDA 84.186	8,894					
CFDA 84.276	5,778					
CFDA 84.281	9,527					
CFDA 84.298	5,286					
CFDA 84.340	42,628					
_	553,110					
ISD 0394 MONTGOMERY-LONSDALE		Yes				
CFDA 10.550	26,044					
CFDA 10.553	13,180					
CFDA 10.555	89,222					
CFDA 84.010	88,365					
CFDA 84.011	111,550					
CFDA 84.186	4,736					
CFDA 84.276	4,980					
CFDA 84.281	3,855					
CFDA 84.298	7,988					
CFDA 84.340	21,570					
_	371,490					
ISD 0413 MARSHALL		Yes	Yes	Yes		
CFDA 10.553	15,461					
CFDA 10.555	221,645					
CFDA 84.002	47,529					
CFDA 84.010	198,612					
CFDA 84.027	131,813					
CFDA 84.173	16,025					
CFDA 84.181	16,468					
CFDA 84.186	8,340					
CFDA 84.276	14,052					
	85					

State of Minnesota Office of the State Auditor Statewide Single Audit

Adminstering Agency		Audit	Crosscutting Findings		Grant
Entity CFDA Number	Total	Report Acceptable	Non- federal	Federal	Non- compliance
CFDA 84.278	9,591				
CFDA 84.281	3,907				
CFDA 84.298	17,526				
CFDA 84.340	45,900				
CFDA 93.576	69,318				
	816,187				
ISD 0423 HUTCHINSON		Yes	Yes		
CFDA 10.550	32,985				
CFDA 10.553	6,793				
CFDA 10.555	154,075				
CFDA 84.010	173,767				
CFDA 84.186	4,125				
CFDA 84.276	10,170				
CFDA 84.278	12,089				
CFDA 84.281	12,557				
CFDA 84.298	19,371				
CFDA 84.318	247,112				
CFDA 84.340	46,763				
	719,807				
ISD 0432 MAHNOMEN		Yes	Yes	Yes	
CFDA 10.550	15,011				
CFDA 10.553	38,247				
CFDA 10.555	122,767				
CFDA 10.559	17,706				
CFDA 84.010	257,655				
CFDA 84.186	2,993				
CFDA 84.276	614				
CFDA 84.281	7,991				
CFDA 84.298	7,486				
CFDA 84.340	33,862				
	504,332				
ISD 0435 WAUBUN		Yes	Yes	Yes	
CFDA 10.550	17,708				
CFDA 10.555	174,585				
CFDA 84.010	271,632				
CFDA 84.186	1,480				
CFDA 84.281	4,166				
CFDA 84.298	3,488				
	473,059				
ISD 0465 LITCHFIELD	20.25	Yes			
CFDA 10.550	30,284				
CFDA 10.553	10,006				

Exhibit 4 (Continued)

Adminstering Agency		Audit	Crosscutting Findings		Grant
Entity CFDA Number	Total	Report Acceptable	Non- federal	Federal	Non- compliance
CFDA 10.555	161,648				
CFDA 84.010	171,678				
CFDA 84.186	7,240				
CFDA 84.276	12,426				
CFDA 84.281	8,998				
CFDA 84.298	14,776				
CFDA 84.340	38,162				
0.0.0.0	455,218				
ISD 0466 DASSEL-COKATO		Yes	Yes		
CFDA 10.550	30,677				
CFDA 10.553	6,422				
CFDA 10.555	170,049				
CFDA 10.556	771				
CFDA 84.010	160,555				
CFDA 84.013	17,200				
CFDA 84.186	6,132				
CFDA 84.276	13,464				
CFDA 84.281	8,997				
CFDA 84.298	12,560				
CFDA 84.318	1,833				
CFDA 84.340	39,638				
	468,298				
ISD 0477 PRINCETON		Yes	Yes	Yes	
CFDA 10.550	64,914				
CFDA 10.553	13,952				
CFDA 10.555	209,637				
CFDA 10.556	402				
CFDA 84.010	178,922				
CFDA 84.186	48,526				
CFDA 84.276	18,157				
CFDA 84.281	4,735				
CFDA 84.298	12,589				
CFDA 84.318	156,065				
CFDA 84.340	47,710 755,609				
ISD 0480 ONAMIA		Yes	Yes	Yes	
CFDA 10.550	15,302				
CFDA 10.553	38,862				
CFDA 10.555	102,803				
CFDA 84.010	296,531				
CFDA 84.048	10,877				
CFDA 84.151	9,907				
CFDA 84.186	14,647				
	87				
	87				

Exhibit 4 (Continued)

Adminstering Agency		Audit	Crosscutting Findings		Grant	
Entity CFDA Number	Total A	Report Acceptable	Non- federal	Federal	Non- compliance	
CFDA 84.276	5,604					
CFDA 84.278	14,615					
CFDA 84.281	9,165					
CFDA 84.340	35,110					
	553,423					
ISD 0484 PIERZ		Yes	Yes	Yes		
CFDA 10.550	19,602					
CFDA 10.553	13,350					
CFDA 10.555	118,056					
CFDA 84.010	241,769					
CFDA 84.151	7,656					
CFDA 84.186	3,825					
CFDA 84.216	22,687					
CFDA 84.276	5,838					
CFDA 84.281	10,093					
CFDA 84.318	105,039					
CFDA 84.340	30,342					
	578,257					
ISD 0492 AUSTIN		Yes				
CFDA 10.550	51,433					
CFDA 10.553	46,596					
CFDA 10.555	360,457					
CFDA 84.002	10,050					
CFDA 84.010	533,591					
CFDA 84.027	396,469					
CFDA 84.048	86,968					
CFDA 84.173	12,922					
CFDA 84.181	26,163					
CFDA 84.276	25,578					
CFDA 84.278	8,674					
CFDA 84.281	13,767					
CFDA 84.298	26,676					
	1,599,344					
ISD 0500 SOUTHLAND	_	Yes	Yes			
CFDA 10.550	18,298					
CFDA 10.553	4,113					
CFDA 10.555	44,118					
CFDA 10.556	136					
CFDA 84.010	75,437					
CFDA 84.027	168,559					
CFDA 84.048	278					
CFDA 84.048	32,522					
CFDA 84.173	9,051					
	88					

Exhibit 4 (Continued)

Adminstering Agency		Audit	Crosscutting Findings		Grant	
Entity CFDA Number	Total	Report Acceptable	Non- federal	Federal	Non- compliance	
CFDA 84.276	3,137					
CFDA 84.281	3,189					
CFDA 84.298	4,829					
	363,667					
ISD 0508 ST PETER		Yes	Yes			
CFDA 10.550	13,131					
CFDA 10.553	28,410					
CFDA 10.555	121,055					
CFDA 84.010	219,826					
CFDA 84.048	4,634					
CFDA 84.186	8,563					
CFDA 84.216	2,976					
CFDA 84.276	11,687					
CFDA 84.281	8,589					
CFDA 84.298	12,396					
CFDA 84.340	48,790					
CFDA 94.004	3,538					
	483,595					
ISD 0518 WORTHINGTON		Yes	Yes	Yes		
CFDA 10.550	37,076					
CFDA 10.553	67,672					
CFDA 10.555	285,118					
CFDA 10.556	770					
CFDA 84.002	27,243					
CFDA 84.010	242,015					
CFDA 84.027	197,428					
CFDA 84.162	29,928					
CFDA 84.173	19,511					
CFDA 84.181	19,962					
CFDA 84.186	18,909					
CFDA 84.213	127,185					
CFDA 84.276	14,772					
CFDA 84.281	9,968					
CFDA 84.298	20,997					
CFDA 84.340	47,431					
	1,165,985					
ISD 0535 ROCHESTER		Yes	Yes			
CFDA 10.550	165,888					
CFDA 10.553	135,722					
CFDA 10.555	1,055,907					
CFDA 10.556	9,237					
CFDA 10.558	2,613					
CFDA 84.002	145,612					
	89					

Exhibit 4 (Continued)

Summary of Expenditures of Federal Awards by Adminstering Agency For the Year Ended June 30, 2001

Adminstering Agency		Audit	Crosscutting Findings		Grant
Entity CFDA Number	Total	Report Acceptable	Non- federal	Federal	Non- compliance
CFDA 84.010	940,933				
CFDA 84.011	47,170				
CFDA 84.027	1,385,665				
CFDA 84.048	67,909				
CFDA 84.162	100,179				
CFDA 84.173	95,959				
CFDA 84.181	71,554				
CFDA 84.186	101,215				
CFDA 84.213	115,066				
CFDA 84.215	290,294				
CFDA 84.276	86,106				
CFDA 84.281	49,826				
CFDA 84.298	97,332				
CFDA 84.340	282,618				
	5,246,805				
IGD OF AA FED CING FALLS		*7	T 7		
ISD 0544 FERGUS FALLS	10.504	Yes	Yes		
CFDA 10.550	18,504				
CFDA 10.555	132,252				
CFDA 04.002	3,622				
CFDA 84.002	13,279				
CFDA 84.010	371,922				
CFDA 84.027	31,230				
CFDA 84.186	12,607				
CFDA 84.276	18,966				
CFDA 84.281	16,800				
CFDA 84.298	24,000				
CFDA 84.340	93,712				
CFDA 94.004	3,408 740,302				
ISD 0548 PELICAN RAPIDS		Yes	Yes	Yes	
CFDA 10.550	19,794				
CFDA 10.553	37,936				
CFDA 10.555	135,150				
CFDA 84.010	108,229				
CFDA 84.162	12,341				
CFDA 84.186	4,575				
CFDA 84.276	8,118				
CFDA 84.281	2,657				
CFDA 84.298	7,726				
CFDA 84.340	<u>19,716</u> <u>356,242</u>				
ISD 0549 PERHAM		Yes	Yes		
CFDA 10.550	32,897	103	100		
	90				
	70				

90

Exhibit 4 (Continued)

Adminstering Agency		Audit	Crosscutting Findings		Grant
Entity CFDA Number	Total	Report Acceptable	Non- federal	Federal	Non- compliance
CFDA 10.553	21,910				
CFDA 10.555	158,955				
CFDA 10.556	145				
CFDA 84.010	183,063				
CFDA 84.027	163,258				
CFDA 84.173	8,902				
CFDA 84.186	6,291				
CFDA 84.216	29,932				
CFDA 84.276	5,499				
CFDA 84.281	6,498				
CFDA 84.298	9,335				
CFDA 84.332	47,354				
CFDA 84.340	37,374				
CI D/1 04.540	711,413				
IOD OF CATHLEE DIVIED BALLS		3 7	3 7		
ISD 0564 THIEF RIVER FALLS	26 1 42	Yes	Yes		
CFDA 10.550	36,143				
CFDA 10.553	30,413				
CFDA 10.555	162,468				
CFDA 10.556	1,306				
CFDA 84.010	360,461				
CFDA 84.027	232,951				
CFDA 84.048	11,470				
CFDA 84.173	15,820				
CFDA 84.181	27,989				
CFDA 84.186	9,014				
CFDA 84.276	16,464				
CFDA 84.281	7,949				
CFDA 84.298	14,151				
CFDA 84.340	74,350				
	1,000,949				
ISD 0578 PINE CITY		Yes	Yes	Yes	
CFDA 10.550	27,254				
CFDA 10.553	37,407				
CFDA 10.555	150,442				
CFDA 84.010	249,360				
CFDA 84.281	8,885				
CFDA 84.298	11,441				
CFDA 84.340	50,704 535,493				
ISD 0593 CROOKSTON		Yes	Yes	Yes	
CFDA 10.553	61,439				
CFDA 10.555	193,340				
CFDA 10.556	198				
	91				

Exhibit 4 (Continued)

Adminstering Agency		Audit	Crosscutting Findings		Grant
Entity CFDA Number	Total	Report Acceptable	Non- federal	Federal	Non- compliance
CFDA 84.010	120,539				
CFDA 84.011	58,067				
CFDA 84.027	138,172				
CFDA 84.173	10,109				
CFDA 84.181	34,377				
CFDA 84.186	6,490				
CFDA 84.276	10,488				
CFDA 84.281	8,174				
CFDA 84.298	10,987				
CFDA 84.298 CFDA 84.340	40,323				
CFDA 94.003	22,555				
CrDA 94.003	715,258				
ISD 0595 EAST GRAND FORKS		Yes	Yes		
CFDA 10.550	29,299				
CFDA 10.553	37,616				
CFDA 10.555	169,320				
CFDA 10.556	1,015				
CFDA 84.010	343,290				
CFDA 84.184	4,016				
CFDA 84.186	21,080				
CFDA 84.276	11,504				
CFDA 84.278	5,514				
CFDA 84.281	7,308				
CFDA 84.287	93,499				
CFDA 84.298	13,608				
CFDA 84.340	63,226				
	800,295				
ISD 0599 FERTILE-BELTRAMI		Yes	Yes		
CFDA 10.550	10,360				
CFDA 10.553	21,166				
CFDA 10.555	66,811				
CFDA 84.010	90,190				
CFDA 84.184	773,653				
CFDA 84.186	207				
CFDA 84.276	2,754				
CFDA 84.281	2,045				
CFDA 84.298	1,327				
CFDA 84.340	18,058 986,571				
ISD 0601 FOSSTON		Yes	Yes		
CFDA 10.550	14,820				
CFDA 10.553	18,367				
CFDA 10.555	79,796				
	92				
	12				

State of Minnesota Office of the State Auditor Statewide Single Audit

Adminstering Agency		Audit	Crosscutting Findings		Grant	
Entity CFDA Number	Total	Report Acceptable	Non- federal	Federal	Non- compliance	
CFDA 10.556	315					
CFDA 84.010	143,331					
CFDA 84.276	4,445					
CFDA 84.281	4,713					
CFDA 84.298	5,372					
CFDA 84.340	25,924					
CFDA 84.348	7,487					
	304,570					
ISD 0621 MOUNDS VIEW		Yes				
CFDA 10.550	113,048					
CFDA 10.553	81,054					
CFDA 10.555	497,836					
CFDA 10.556	2,018					
CFDA 10.558	1,900					
CFDA 10.559	4,119					
CFDA 84.002	95,773					
CFDA 84.010	429,696					
CFDA 84.027	775,118					
CFDA 84.173	103,725					
CFDA 84.181	452,623					
CFDA 84.186	113,725					
CFDA 84.213	48,610					
CFDA 84.276	71,280					
CFDA 84.281	36,147					
CFDA 84.298	68,480					
CFDA 84.340	143,472					
CFDA 93.670	42,401					
	3,081,025					
ISD 0622 NORTH ST PAUL-MAPI	LEWOOD	Yes	Yes			
CFDA 10.550	147,969					
CFDA 10.553	143,762					
CFDA 10.555	734,388					
CFDA 10.556	12,911					
CFDA 84.010	749,550					
CFDA 84.027	994,601					
CFDA 84.048	42,342					
CFDA 84.173	83,025					
CFDA 84.186	122,081					
CFDA 84.276	68,202					
CFDA 84.281	47,622					
CFDA 84.298	91,349					
CFDA 84.318	174,966					

Exhibit 4 (Continued)

Adminstering Agency		Audit	Crosscutting Findings		Grant	
Entity	Total	Report	Non-		Non-	
CFDA Number		Acceptable	federal	Federal	compliance	
CFDA 84.340	205,600					
	3,618,368					
ISD 0623 ROSEVILLE		Yes	Yes			
CFDA 10.550	109,579					
CFDA 10.553	35,629					
CFDA 10.555	341,906					
CFDA 84.002	29,610					
CFDA 84.010	310,802					
CFDA 84.027	525,632					
CFDA 84.048	27,532					
CFDA 84.162	42,852					
CFDA 84.173	21,436					
CFDA 84.186	39,700					
CFDA 84.276	48,275					
CFDA 84.278	37,229					
CFDA 84.278 CFDA 84.281	22,339					
CFDA 84.298	39,709					
CFDA 84.340	91,438					
	1,723,668					
ISD 0624 WHITE BEAR LAKE		Yes	Yes			
CFDA 10.550	104,232					
CFDA 10.553	27,098					
CFDA 10.555	483,969					
CFDA 84.010	363,164					
CFDA 84.027	763,687					
CFDA 84.173	85,466					
CFDA 84.186	57,478					
CFDA 84.276	56,199					
CFDA 84.281	32,310					
CFDA 84.298	66,651					
CFDA 84.318	2,335					
CFDA 84.340	106,425					
CI DA 04.540	2,149,014					
ISD 0625 ST PAUL		Yes				
CFDA 10.550	876,864					
CFDA 10.553	2,481,386					
CFDA 10.555	8,091,647					
CFDA 10.558	154,889					
CFDA 10.559	969,559					
CFDA 84.002	888,762					
CFDA 84.010	10,852,743					
CFDA 84.011	35,734					
CFDA 84.027	4,120,863					
	94					

State of Minnesota Office of the State Auditor Statewide Single Audit

Adminstering Agency		Audit		cutting lings	Grant	
Entity		Report	Non-		Non-	
CFDA Number	Total	Acceptable	federal	Federal	compliance	
CFDA 84.048	519,447					
CFDA 84.162	461,550					
CFDA 84.173	511,921					
CFDA 84.181	48,437					
CFDA 84.186	355,948					
CFDA 84.196	43,646					
CFDA 84.216	11,213					
CFDA 84.276	315,593					
CFDA 84.278	337,426					
CFDA 84.281	245,057					
CFDA 84.298	329,392					
CFDA 84.318	75,849					
CFDA 84.332	513,276					
CFDA 84.340	1,941,477					
	34,182,679					
ISD 0656 FARIBAULT		Yes				
CFDA 10.550	73,843					
CFDA 10.553	134,544					
CFDA 10.555	376,701					
CFDA 84.002	17,844					
CFDA 84.010	233,691					
CFDA 84.027	471,323					
CFDA 84.048	5,770					
CFDA 84.173	31,233					
CFDA 84.181	49,367					
CFDA 84.186	37,043					
CFDA 84.276	21,571					
CFDA 84.278	9,100					
CFDA 84.281	9,919					
CFDA 84.298	23,832					
CFDA 84.340	66,640					
CFDA 84.348	7,800 1,570,221					
ISD 0659 NORTHFIELD	1,570,221	Yes	Yes			
CFDA 10.550	41,951					
CFDA 10.553	21,659					
CFDA 10.555	155,191					
CFDA 10.556	4,103					
CFDA 84.010	215,853					
CFDA 84.027	269,854					
CFDA 84.173	20,648					
CFDA 84.186	13,287					
CFDA 84.276	16,179					
	05					

Exhibit 4 (Continued)

Adminstering Agency		Audit	Crosscutting Findings		Grant	
Entity CFDA Number	Total	Report Acceptable	Non- federal	Federal	Non- compliance	
CFDA 84.281	9,130					
CFDA 84.298	21,179					
CFDA 84.340	66,106					
	855,140					
ISD 0682 ROSEAU		Yes	Yes			
CFDA 10.550	18,711	168	1 68			
CFDA 10.550 CFDA 10.553	10,328					
CFDA 10.555 CFDA 10.555	97,467					
CFDA 10.333 CFDA 84.010	88,266					
CFDA 84.010 CFDA 84.027	128,383					
CFDA 84.027 CFDA 84.173	19,313					
CFDA 84.175 CFDA 84.186	5,065					
CFDA 84.180 CFDA 84.276	9,030					
CFDA 84.270 CFDA 84.281	7,173					
CFDA 84.281 CFDA 84.298	7,173					
CFDA 84.298 CFDA 84.340	17,541					
CFDA 84.340	409,108					
	409,108					
ISD 0690 WARROAD		Yes	Yes	Yes		
CFDA 10.550	29,423					
CFDA 10.553	17,214					
CFDA 10.555	117,783					
CFDA 10.556	43					
CFDA 16.575	23,546					
CFDA 84.010	98,292					
CFDA 84.027	144,482					
CFDA 84.048	6,054					
CFDA 84.173	14,732					
CFDA 84.181	10,758					
CFDA 84.186	3,883					
CFDA 84.276	13,753					
CFDA 84.281	4,877					
CFDA 84.298	8,075					
CFDA 84.340	21,561					
CFDA 93.959	26,408					
	540,884					
ISD 0695 CHISHOLM		Yes	Yes	Yes		
CFDA 10.553	18,703					
CFDA 10.555	60,484					
CFDA 84.010	51,648					
CFDA 84.027	90,242					
CFDA 84.186	5,015					
CFDA 84.276	5,015 5,760					
	5,015					

Exhibit 4 (Continued)

Adminstering Agency		Audit	Crosscutting Findings		Grant	
Entity CFDA Number	Total	Report Acceptable	Non- federal	Federal	Non- compliance	
CFDA 84.298	4,876					
CFDA 84.340	12,899					
CFDA 93.230	61,201					
	314,971					
ISD 0700 HERMANTOWN		Yes	Yes			
CFDA 10.550	21,782	ies	res			
CFDA 10.555	74,899					
CFDA 10.555 CFDA 84.010	64,435					
CFDA 84.010 CFDA 84.027	127,409					
CFDA 84.027 CFDA 84.048	7,000					
CFDA 84.048 CFDA 84.186	6,363					
CFDA 84.180 CFDA 84.276	11,272					
CFDA 84.270 CFDA 84.281	9,179					
CFDA 84.281 CFDA 84.298	10,374					
CFDA 84.298 CFDA 84.340	21,708					
CPDA 64.540	354,421					
ISD 0701 HIBBING		Yes	Yes			
CFDA 10.553	60,935	168	1 68			
CFDA 10.555 CFDA 10.555	233,775					
CFDA 10.555 CFDA 84.002	1,086					
CFDA 84.002 CFDA 84.010	348,992					
CFDA 84.010 CFDA 84.027	230,228					
CFDA 84.048	30,317					
CFDA 84.173	27,172					
CFDA 84.181	27,241					
CFDA 84.186	26,790					
CFDA 84.276	18,722					
CFDA 84.278	31,082					
CFDA 84.281	14,190					
CFDA 84.298	20,586					
CFDA 84.340	85,149					
01211 0 110 10	1,156,265					
ISD 0704 PROCTOR		Yes	Yes			
CFDA 10.550	24,888					
CFDA 10.555	118,913					
CFDA 84.010	165,676					
CFDA 84.027	106,818					
CFDA 84.048	25,113					
CFDA 84.186	7,162					
CFDA 84.276	12,229					
CFDA 84.278	1,500					
CFDA 84.281	7,303					
CFDA 84.281 CFDA 84.298	7,303 11,755					

Exhibit 4 (Continued)

Adminstering Agency		Audit	Crosscutting Findings		Grant	
Entity CFDA Number	Total	Report Acceptable	Non- federal	Federal	Non- compliance	
CFDA 84.340	37,440 518,797					
ISD 0706 VIRGINIA		Yes	Yes	Yes		
CFDA 10.550	22,387					
CFDA 10.553	64,400					
CFDA 10.555	140,797					
CFDA 84.010	179,155					
CFDA 84.027	633,282					
CFDA 84.048	52,652					
CFDA 84.173	76,376					
CFDA 84.181	39,313					
CFDA 84.186	7,041					
CFDA 84.276	11,472					
CFDA 84.281	3,568					
CFDA 84.298	11,383					
CFDA 84.340	44,879					
	1,286,705					
ISD 0707 NETT LAKE		Yes	Yes	Yes		
CFDA 10.550	1,158	168	168	168		
CFDA 10.553	12,356					
CFDA 10.555	30,686					
CFDA 84.010	45,923					
CFDA 84.010 CFDA 84.186	45,925					
CFDA 84.160 CFDA 84.276	554					
CFDA 84.281	891					
CFDA 84.298	669					
CFDA 84.340	1,850					
CIDA 64.540	94,145					
ISD 0709 DULUTH	50.054	Yes	Yes			
CFDA 10.550	58,054					
CFDA 10.553	249,188					
CFDA 10.555	993,248					
CFDA 10.558	97,047					
CFDA 94 002	138,632					
CFDA 84.002	43,773					
CFDA 84.010	2,332,744					
CFDA 84.013	100,000					
CFDA 84.027	1,070,089					
CFDA 84.029	30,397					
CFDA 84.173	113,024					
CFDA 84.181	82,585					
CFDA 84.186	180,856					
CFDA 84.196	35,000					
	98					

State of Minnesota Office of the State Auditor Statewide Single Audit

Adminstering Agency		Audit	Crosscutting Findings		Grant	
Entity CFDA Number	Total	Report Acceptable	Non- federal	Federal	Non- compliance	
CFDA 84.276	75,672					
CFDA 84.278	92,449					
CFDA 84.281	74,366					
CFDA 84.298	105,184					
CFDA 94.004	5,902					
	5,878,210					
ISD 0712 MOUNTAIN IRON-BUHL		Yes	Yes	Yes		
CFDA 10.550	8,898					
CFDA 10.553	14,591					
CFDA 10.555	50,590					
CFDA 84.010	170,630					
CFDA 84.186	1,978					
CFDA 84.276	4,217					
CFDA 84.281	4,990					
CFDA 84.298	5,031					
CFDA 84.340	26,425					
	287,350					
ISD 0717 JORDAN		Yes	Yes	Yes		
CFDA 10.550	28,765					
CFDA 10.553	12,649					
CFDA 10.555	100,501					
CFDA 10.556	71					
CFDA 84.010	83,500					
CFDA 84.186	3,951					
CFDA 84.276	7,572					
CFDA 84.281	4,820					
CFDA 84.298	8,914					
CFDA 84.340	24,053					
	274,796					
ISD 0719 PRIOR LAKE		Yes	Yes			
CFDA 10.550	47,338					
CFDA 10.555	153,964					
CFDA 10.556	15,471					
CFDA 84.010	116,574					
CFDA 84.027	159,203					
CFDA 84.186	29,681					
CFDA 84.276	16,076					
CFDA 84.281	5,397					
CFDA 84.298	29,575					
CFDA 84.340	48,704					
	621,983					

Exhibit 4 (Continued)

Adminstering Agency		Audit	Crosscutting Findings		Grant	
Entity CFDA Number	Total	Report Acceptable	Non- federal	Federal	Non- compliance	
ISD 0720 SHAKOPEE		Yes				
CFDA 10.550	48,899					
CFDA 10.553	43,584					
CFDA 10.555	243,877					
CFDA 84.010	92,844					
CFDA 84.162	23,603					
CFDA 84.186	18,656					
CFDA 84.276	22,734					
CFDA 84.278	27,198					
CFDA 84.281	9,922					
CFDA 84.298	20,660					
CFDA 84.340	37,826					
	589,803					
IOD OGOG DIG I AVE		**	T 7			
ISD 0727 BIG LAKE	20.002	Yes	Yes			
CFDA 10.550	39,083					
CFDA 10.555	140,949					
CFDA 10.556	4,155					
CFDA 84.010	123,055					
CFDA 84.186	6,689					
CFDA 84.276	14,000					
CFDA 84.281	4,071					
CFDA 84.298	12,391					
CFDA 84.340	30,550					
	<u>374,943</u>					
ISD 0728 ELK RIVER		Yes				
CFDA 10.550	134,225					
CFDA 10.553	2,421					
CFDA 10.555	369,242					
CFDA 10.556	10,947					
CFDA 84.010	306,573					
CFDA 84.027	659,053					
CFDA 84.048	28,932					
CFDA 84.173	57,856					
CFDA 84.186	76,444					
CFDA 84.276	53,562					
CFDA 84.281	38,154					
CFDA 84.298	54,513					
CFDA 84.340	119,645					
	1,911,567					
ISD 0739 KIMBALL		Yes	Yes	Yes		
CFDA 10.550	19,317		2 00	2.50		
CFDA 10.553	3,614					
CFDA 10.555	69,205					
	○, - 00					

Exhibit 4 (Continued)

Adminstering Agency		Audit	Crosscutting Findings		Grant
Entity CFDA Number	Total	Report Acceptable	Non- federal	Federal	Non- compliance
CFDA 84.010	99,485				
CFDA 84.010 CFDA 84.186	3,111				
CFDA 84.180 CFDA 84.276	5,520				
CFDA 84.270 CFDA 84.281	3,867				
CFDA 84.281 CFDA 84.298	5,585				
CFDA 84.340	24,181				
CIDII 04.540	233,885				
ISD 0740 MELROSE		Yes	Yes	Yes	
CFDA 10.550	32,843				
CFDA 10.555	142,964				
CFDA 10.556	327				
CFDA 84.010	195,299				
CFDA 84.011	10,456				
CFDA 84.027	10,258				
CFDA 84.048	1,812				
CFDA 84.162	15,427				
CFDA 84.186	6,283				
CFDA 84.276	9,354				
CFDA 84.281	15,353				
CFDA 84.298	11,168				
CFDA 84.340	48,733				
	500,277				
ISD 0741 PAYNESVILLE		Yes	Yes	Yes	
CFDA 10.550	24,448				
CFDA 10.553	4,049				
CFDA 10.555	98,926				
CFDA 84.010	152,192				
CFDA 84.027	2,231				
CFDA 84.184	35,897				
CFDA 84.276	7,698				
CFDA 84.281	5,654				
CFDA 84.248	7,948				
CFDA 84.340	2,850				
	<u>341,893</u>				
ISD 0742 ST CLOUD		Yes	Yes	Yes	
CFDA 10.550	127,866				
CFDA 10.553	132,221				
CFDA 10.555	825,874				
CFDA 10.556	7,084				
CFDA 10.559	13,000				
CFDA 84.002	28,415				
CFDA 84.010	977,541				
CFDA 84.027	1,138,864				
	101				

Exhibit 4 (Continued)

Adminstering Agency		Audit		cutting dings	Grant
Entity CFDA Number	Total	Report Acceptable	Non- federal	Federal	Non- compliance
CFDA 84.048	160,355				
CFDA 84.173	136,466				
CFDA 84.186	52,300				
CFDA 84.196	29,524				
CFDA 84.276	64,926				
CFDA 84.278	30,178				
CFDA 84.281	49,247				
CFDA 84.298	73,607				
CFDA 84.340	286,126				
CFDA 94.004	57,672				
	4,191,266				
ISD 0743 SAUK CENTRE		Yes	Yes	Yes	
CFDA 10.550	23,385				
CFDA 10.555	109,667				
CFDA 84.010	198,738				
CFDA 84.151	9,615				
CFDA 84.186	5,110				
CFDA 84.216	4,886				
CFDA 84.276	7,408				
CFDA 84.281	9,585				
CFDA 84.318	616				
CFDA 84.340	39,808				
	408,818				
ISD 0745 ALBANY		Yes	Yes	Yes	
CFDA 10.550	32,109				
CFDA 10.553	6,056				
CFDA 10.555	108,651				
CFDA 84.010	164,322				
CFDA 84.186	9,982				
CFDA 84.276	9,317				
CFDA 84.281	5,563				
CFDA 84.298	9,166				
CFDA 84.340	40,570				
	385,736				
ISD 0748 SARTELL		Yes	Yes	Yes	
CFDA 10.550	32,968				
CFDA 10.555	102,060				
CFDA 10.556	2,568				
CFDA 84.010	86,321				
CFDA 84.186	9,431				
CFDA 84.276	14,940				
CFDA 84.281	4,703				
CFDA 84.298	13,710				

Exhibit 4 (Continued)

Adminstering Agency		Audit	Crosscutting Findings		Grant
Entity CFDA Number	Total	Report Acceptable	Non- federal	Federal	Non- compliance
CFDA 84.340	26,883 293,584				
AND OREO DOCODY A DELA GOVICIO O	293,384	T 7	*7	¥.7	
ISD 0750 ROCORI AREA SCHOOLS	40.610	Yes	Yes	Yes	
CFDA 10.550 CFDA 10.553	40,619 9,306				
CFDA 10.555 CFDA 10.555	170,070				
CFDA 10.555 CFDA 10.556	3,894				
CFDA 84.010	96,143				
CFDA 84.186	9,699				
CFDA 84.160 CFDA 84.276	13,330				
CFDA 84.281	9,149				
CFDA 84.298	12,332				
CFDA 84.340	39,752				
CIBIT 61.510	404,294				
ISD 0761 OWATONNA		Yes			
CFDA 10.550	83,125	103			
CFDA 10.553	63,640				
CFDA 10.555	323,932				
CFDA 10.556	4,173				
CFDA 84.002	30,992				
CFDA 84.010	228,075				
CFDA 84.011	123,136				
CFDA 84.027	366,126				
CFDA 84.048	22,412				
CFDA 84.173	45,999				
CFDA 84.181	27,939				
CFDA 84.186	54,974				
CFDA 84.276	30,048				
CFDA 84.281	26,683				
CFDA 84.281	27,133				
CFDA 84.298	39,573				
CFDA 84.340	68,625				
	1,566,585				
ISD 0777 BENSON		Yes			
CFDA 10.553	8,591				
CFDA 10.555	86,132				
CFDA 10.565	23,051				
CFDA 84.010	121,879				
CFDA 84.173	1,380				
CFDA 84.186	4,147				
CFDA 84.276	7,206				
CFDA 84.281	1,567				
CFDA 84.298	7,238				
	103				

State of Minnesota Office of the State Auditor Statewide Single Audit

Adminstering Agency		Audit	Crosscutting Findings		Grant	
Entity CFDA Number	Total	Report Acceptable	Non- federal	Federal	Non- compliance	
CFDA 84.340	22,575					
	283,766					
ISD 0786 BERTHA-HEWITT		Yes	Yes	Yes		
CFDA 10.550	9,466					
CFDA 10.553	29,403					
CFDA 10.555	81,989					
CFDA 84.010	189,516					
CFDA 84.276	3,000					
CFDA 84.278	2,161					
CFDA 84.281	5,112					
CFDA 84.298	5,045					
CFDA 84.340	28,028					
	353,720					
ISD 0820 SEBEKA		Yes	Yes	Yes		
CFDA 10.550	8,909	105	105	105		
CFDA 10.553	13,283					
CFDA 10.555	86,631					
CFDA 84.010	171,470					
CFDA 84.276	3,587					
CFDA 84.281	4,694					
CFDA 84.298	5,070					
CFDA 84.340	25,302					
CI D/1 04.540	318,946					
ISD 0821 MENAHGA	=======================================	Yes				
CFDA 10.550	16,292	ies				
CFDA 10.550 CFDA 10.553	34,084					
CFDA 10.555	105,131					
CFDA 84.010	157,791					
CFDA 84.281						
CFDA 84.281 CFDA 84.298	2,793 5,627					
CFDA 84.340	27,970					
CIDA 04.540	349,688					
ISD 0829 WASECA		Yes	Yes			
CFDA 10.550	38,350	103	103			
CFDA 10.553	31,706					
CFDA 10.555	179,075					
CFDA 10.558	4,114					
CFDA 10.338 CFDA 84.002	5,457					
CFDA 84.002 CFDA 84.010	176,625					
CFDA 84.027	569,008 5.072					
CFDA 84.048 CFDA 84.173	5,072 62,997					
CIDA 04.1/3	02,997					
	104					

Exhibit 4 (Continued)

Adminstering Agency		Audit	Crosscutting Findings		Grant	
Entity CFDA Number	Total	Report Acceptable	Non- federal	Federal	Non- compliance	
CFDA 84.186	8,641					
CFDA 84.276	13,548					
CFDA 84.281	4,149					
CFDA 84.298	16,308					
CFDA 84.340	33,104					
	1,148,154					
ISD 0831 FOREST LAKE		Yes	Yes	Yes		
CFDA 10.550	75,917	105	105	105		
CFDA 10.553	45,680					
CFDA 10.555	403,806					
CFDA 10.556	7,098					
CFDA 84.010	304,547					
CFDA 84.027	511,658					
CFDA 84.173	49,478					
CFDA 84.181	230,227					
CFDA 84.186	26,712					
CFDA 84.216	4,553					
CFDA 84.276	45,468					
CFDA 84.281	17,026					
CFDA 84.298	44,310					
CFDA 84.340	96,976					
CFDA 94.004	10,380					
	1,873,836					
ISD 0832 MAHTOMEDI		Yes	Yes	Yes		
CFDA 10.550	12,812					
CFDA 10.555	49,496					
CFDA 10.556	1,151					
CFDA 84.010	85,734					
CFDA 84.027	244,810					
CFDA 84.173	25,840					
CFDA 84.186	10,542					
CFDA 84.276	17,983					
CFDA 84.281	7,272					
CFDA 84.298	14,241					
CFDA 84.340	28,879					
	498,760					
ISD 0833 SO WASHINGTON COUNTY		Yes	Yes			
CFDA 10.550	176,982					
CFDA 10.553	67,576					
CFDA 10.555	493,165					
CFDA 10.556	9,356					
CFDA 84.002	4,120					
CFDA 84.010	389,652					
	105					

Exhibit 4 (Continued)

Adminstering Agency		Audit	Crosscutting Findings		Grant	
Entity CFDA Number	Total	Report Acceptable	Non- federal	Federal	Non- compliance	
CFDA 84.027	1,198,509					
CFDA 84.048	58,704					
CFDA 84.173	89,290					
CFDA 84.181	70					
CFDA 84.186	52,059					
CFDA 84.276	87,654					
CFDA 84.281	35,272					
CFDA 84.287	7,150					
CFDA 84.298	114,312					
CFDA 84.340	140,007					
CIDA 04.540	2,923,878					
ISD 0834 STILLWATER		Yes	Yes	Yes		
CFDA 10.550	92,903					
CFDA 10.553	12,460					
CFDA 10.555	277,664					
CFDA 10.556	4,113					
CFDA 84.010	280,435					
CFDA 84.027	729,344					
CFDA 84.173	89,996					
CFDA 84.186	62,805					
CFDA 84.276	53,538					
CFDA 84.281	22,483					
CFDA 84.298	48,508					
CFDA 84.340	$\frac{100,633}{1,774,882}$					
ISD 0837 MADELIA		Yes	Yes			
CFDA 10.550	10,912					
CFDA 10.553	21,627					
CFDA 10.555	88,054					
CFDA 10.556	691					
CFDA 84.010	123,440					
CFDA 84.011	21,000					
CFDA 84.186	2,269					
CFDA 84.276	3,576					
CFDA 84.281	3,682					
CFDA 84.298	4,381					
CFDA 84.332	52,500					
CFDA 84.340	18,330					
51211 6 116 16	350,462					
ISD 0840 ST JAMES		Yes				
CFDA 10.550	16,973					
CFDA 10.553	17,828					
CFDA 10.555	131,550					
	106					

Exhibit 4 (Continued)

Adminstering Agency		Audit	Crosscutting Findings		Grant	
Entity CFDA Number	Total	Report Acceptable	Non- federal	Federal	Non- compliance	
CFDA 84.010	230,714					
CFDA 84.011	28,000					
CFDA 84.186	17,319					
CFDA 84.213	131,246					
CFDA 84.276	8,010					
CFDA 84.281	4,117					
CFDA 84.298	7,430					
CFDA 84.340	35,152					
	628,339					
ISD 0846 BRECKENRIDGE		Yes	Yes	Yes		
CFDA 10.550	13,680					
CFDA 10.553	8,798					
CFDA 10.555	76,270					
CFDA 10.559	14,882					
CFDA 84.010	114,116					
CFDA 84.011	60,893					
CFDA 84.186	3,679					
CFDA 84.276	5,538					
CFDA 84.281	3,158					
CFDA 84.298	6,294					
CFDA 84.340	25,700 45,462					
CFDA 93.590	45,463 378,471					
		Van	V			
ISD 0876 ANNANDALE	20.459	Yes	Yes			
CFDA 10.550 CFDA 10.553	20,458					
CFDA 10.555	11,118 130,438					
CFDA 10.556	2,500					
CFDA 84.010	133,801					
CFDA 84.186	6,594					
CFDA 84.276	11,700					
CFDA 84.281	5,203					
CFDA 84.298	10,168					
CFDA 84.340	35,726					
	367,706					
ISD 0877 BUFFALO		Yes	Yes	Yes		
CFDA 10.550	91,874					
CFDA 10.553	39,387					
CFDA 10.555	296,154					
CFDA 84.010	190,389					
CFDA 84.027	322,204					
CFDA 84.173	20,476					
CFDA 84.186	17,027					
	107					

Exhibit 4 (Continued)

Adminstering Agency		Audit	Crosscutting Findings		Grant	
Entity CFDA Number	Total	Report Acceptable	Non- federal	Federal	Non- compliance	
CFDA 84.276	28,584					
CFDA 84.281	7,697					
CFDA 84.298	26,000					
CFDA 84.340	62,136					
	1,101,928					
ISD 0879 DELANO		Yes	Yes			
CFDA 10.550	25,549					
CFDA 10.553	4,574					
CFDA 10.555	32,450					
CFDA 10.555	41,461					
CFDA 10.556	2,371					
CFDA 84.010	113,954					
CFDA 84.186	9,719					
CFDA 84.216	4,200					
CFDA 84.276	6,174					
CFDA 84.281	7,257					
CFDA 84.298	9,212					
CFDA 84.340	29,944 286,865					
ISD 0882 MONTICELLO		Yes	Yes	Yes		
CFDA 10.550	57,032					
CFDA 10.555	151,172					
CFDA 10.556	3,620					
CFDA 84.002	65,035					
CFDA 84.010	229,119					
CFDA 84.027	557,403					
CFDA 84.173	82,674					
CFDA 84.181	72,552					
CFDA 84.186	11,696					
CFDA 84.276	19,627					
CFDA 84.281	6,275					
CFDA 84.298	23,331					
CFDA 84.340	56,795 1,336,331					
707 0004 P.O. GYVEO P.						
ISD 0883 ROCKFORD	24.605	Yes	Yes			
CFDA 10.550	24,695					
CFDA 10.553	6,054					
CFDA 24.010	111,440					
CFDA 84.010	13,356					
CFDA 84.027	28,621					
CFDA 84.186 CFDA 84.276	5,688 8,905					
CFDA 84.276 CFDA 84.281	8,905 3,514					
CIDA 04.201						
	108					

State of Minnesota Office of the State Auditor Statewide Single Audit

Adminstering Agency		Audit	Crosscutting Findings		Grant	
Entity CFDA Number	Total	Report Acceptable	Non- federal	Federal	Non- compliance	
CFDA 84.298	8,045					
CFDA 84.318	101,250					
CFDA 84.340	12,320					
	323,888					
ISD 0891 CANBY		Yes	Yes			
CFDA 10.553	27,313					
CFDA 10.555	112,970					
CFDA 84.010	118,421					
CFDA 84.027	19,000					
CFDA 84.186	1,924					
CFDA 84.276	4,458					
CFDA 84.278	2,998					
CFDA 84.281	3,480					
CFDA 84.298	5,166					
CFDA 84.340	20,709					
	316,439					
ISD 0911 CAMBRIDGE		Yes	Yes			
CFDA 10.550	28,925	103	103			
CFDA 10.553	34,937					
CFDA 10.555	279,627					
CFDA 84.002	11,412					
CFDA 84.010	284,608					
CFDA 84.027	854,451					
CFDA 84.173	133,566					
CFDA 84.181	83,987					
CFDA 84.186	16,057					
CFDA 84.276	27,071					
CFDA 84.281	15,215					
CFDA 84.298	25,937					
CFDA 84.340	74,756					
	1,870,549					
ISD 0912 MILACA		Yes	Yes	Yes		
CFDA 10.550	25,340					
CFDA 10.553	55,043					
CFDA 10.555	186,446					
CFDA 84.010	170,454					
CFDA 84.048	49,354					
CFDA 84.186	9,941					
CFDA 84.276	7,148					
CFDA 84.281	7,378					
CFDA 84.298	10,832					

State of Minnesota Office of the State Auditor Statewide Single Audit

Adminstering Agency		Audit	Crosscutting Findings		Grant	
Entity CFDA Number	Total	Report Acceptable	Non- federal	Federal	Non- compliance	
CFDA 84.340	37,107					
=	559,043					
ISD 2134 UNITED SOUTH CENTRAL		Yes	Yes	Yes		
CFDA 10.550	18,888					
CFDA 10.553	24,832					
CFDA 10.555	116,100					
CFDA 10.556	197					
CFDA 84.010	184,559					
CFDA 84.048	1,459					
CFDA 84.186	4,146					
CFDA 84.276	6,246					
CFDA 84.281	3,205					
CFDA 84.281	7,594					
CFDA 84.298	7,623					
CFDA 84.340	31,939					
_	406,788					
ISD 2135 MAPLE RIVER		Yes				
CFDA 10.550	27,445	105				
CFDA 10.553	30,555					
CFDA 10.555	118,544					
CFDA 84.010	127,273					
CFDA 84.048	3,864					
CFDA 84.186	4,304					
CFDA 84.276	1,746					
CFDA 84.281	4,198					
CFDA 84.298	7,470					
CFDA 84.340	26,767					
-	352,166					
= = = = = = = = = = = = = = = = = = =		*7	X 7	3 7		
ISD 2137 KINGSLAND	10.000	Yes	Yes	Yes		
CFDA 10.550	18,099					
CFDA 10.553	10,317					
CFDA 84.010	63,198					
CFDA 84.010	195,701					
CFDA 84.186	3,843					
CFDA 84.276	6,083					
CFDA 84.278	9,750					
CFDA 84.281	5,258					
CFDA 84.298	8,004					
CFDA 84.340	26,017					
=	346,270					
ISD 2142 ST LOUIS COUNTY		Yes	Yes			
CFDA 10.550	45,199					

Exhibit 4 (Continued)

Adminstering Agency		Audit	Crosscutting Findings		Grant
Entity CFDA Number	Total	Report Acceptable	Non- federal	Federal	Non- compliance
CFDA 10.553	80,327				
CFDA 10.555	274,340				
CFDA 84.010	682,695				
CFDA 84.186	9,479				
CFDA 84.276	10,875				
CFDA 84.281	19,331				
CFDA 84.298	21,494				
CFDA 84.332	49,806				
CFDA 84.340	102,870				
CIDA 64.540	1,296,416				
ISD 2143 WATERVILLE-F	ELYSIAN-MORRISTO	Yes	Yes		
CFDA 10.550	15,778				
CFDA 10.553	15,486				
CFDA 10.555	88,533				
CFDA 84.010	125,507				
CFDA 84.186	10,575				
CFDA 84.216	9,052				
CFDA 84.276	2,902				
CFDA 84.281	2,967				
CFDA 84.298	8,754				
CFDA 84.340	31,555				
CFDA 93.590	12,454				
	323,563				
ISD 2144 CHISAGO LAKE		Yes	Yes	Yes	
CFDA 10.550	69,550				
CFDA 10.555	225,663				
CFDA 10.556	1,884				
CFDA 84.010	183,063				
CFDA 84.048	10,666				
CFDA 84.186	12,550				
CFDA 84.276	21,298				
CFDA 84.281	10,999				
CFDA 84.298	19,719				
CFDA 84.340	51,066				
ICD 2140 MININDWA CIZA	606,458	X 7			
ISD 2149 MINNEWASKA	27.7.12	Yes			
CFDA 10.550	37,742				
CFDA 10.553	60,939				
CFDA 10.555	185,369				
CFDA 84.010	291,772				
CFDA 84.186	6,335				
CFDA 84.276	6,022				
CFDA 84.281	8,309				
	111				

State of Minnesota Office of the State Auditor Statewide Single Audit

Adminstering Agency		Audit	Crosscutting Findings		Grant	
Entity CFDA Number	Total	Report Acceptable	Non- federal	Federal	Non- compliance	
CFDA 84.298	11,072					
CFDA 84.340	43,296					
	650,856					
ISD 2154 EVELETH-GILBERT		Yes	Yes	Yes		
CFDA 10.550	18,516					
CFDA 10.553	24,431					
CFDA 10.555	97,809					
CFDA 84.010	237,645					
CFDA 84.186	4,975					
CFDA 84.276	8,826					
CFDA 84.281	6,852					
CFDA 84.298	13,088					
CFDA 84.340	45,834					
	457,976					
ISD 2155 WADENA-DEER CREEK		Vac	Vac	Yes		
CFDA 10.550	24,067	Yes	Yes	ies		
CFDA 10.550 CFDA 10.553	39,361					
CFDA 10.555 CFDA 10.555	160,202					
CFDA 10.556	549					
CFDA 10.558	20,510					
CFDA 10.536 CFDA 84.002	15,528					
CFDA 84.010	243,840					
CFDA 84.010 CFDA 84.027	370,927					
CFDA 84.173	46,102					
CFDA 84.173 CFDA 84.186	4,452					
CFDA 84.180 CFDA 84.276	8,412					
CFDA 84.278	1,199					
CFDA 84.278 CFDA 84.281	6,462					
CFDA 84.281 CFDA 84.298	9,171					
CFDA 64.276 CFDA 84.340	40,370					
CIDA 04.540	991,152					
ISD 2159 BUFFALO LAKE-HECTOR	10.075	Yes	Yes			
CFDA 10.550	10,875					
CFDA 10.555	47,705					
CFDA 84.010	351 54.074					
CFDA 84.010	54,074					
CFDA 84.048	1,071					
CFDA 84.186	2,222					
CFDA 84.276	3,942					
CFDA 84.278	5,500					
CFDA 84.281	4,624					
CFDA 84.298	4,034					

State of Minnesota Office of the State Auditor Statewide Single Audit

Adminstering Agency		Audit	Crosscutting Findings		Grant	
Entity CFDA Number	Total	Report Acceptable	Non- federal	Federal	Non- compliance	
CFDA 84.340	11,578					
	145,976					
ISD 2164 DILWORTH-GLYNDON-FEL	TON	Yes	Yes	Yes		
CFDA 10.550	30,926					
CFDA 10.553	15,667					
CFDA 10.555	69,164					
CFDA 84.010	164,602					
CFDA 84.151	5,160					
CFDA 84.173	12,605					
CFDA 84.186	5,490					
CFDA 84.276	6,781					
CFDA 84.281	8,180					
CFDA 84.340	37,223					
	355,798					
ISD 2165 HINCKLEY-FINLAYSON		Yes				
CFDA 10.553	20,751	103				
CFDA 10.555	131,245					
CFDA 84.010	235,601					
CFDA 84.186	4,297					
CFDA 84.276	7,008					
CFDA 84.281	5,155					
CFDA 84.298	7,195					
CFDA 84.340	31,648					
C1 D11 01.3 10	442,900					
ISD 2169 MURRAY COUNTY		Yes				
CFDA 10.550	19,627	103				
CFDA 10.553	27,762					
CFDA 10.555	81,054					
CFDA 10.556	461					
CFDA 84.010	129,420					
CFDA 84.173	600					
CFDA 84.181	7,807					
CFDA 84.186	2,109					
CFDA 84.281	3,445					
CFDA 84.281 CFDA 84.298	6,006					
CFDA 84.340	21,157					
CLDIL OT.JTO	299,448					
ISD 2170 STAPLES-MOTLEY		Yes				
CFDA 10.550	35,682					
CFDA 10.553	46,845					
CFDA 10.555	217,635					
CFDA 10.559	18,097					
	112					

State of Minnesota Office of the State Auditor Statewide Single Audit

Adminstering Agency		Audit	Crosscutting Findings		Grant	
Entity CFDA Number	Total	Report Acceptable	Non- federal	Federal	Non- compliance	
OFD 4 . 04.010	455,624					
CFDA 84.010	455,634					
CFDA 84.181	17,146					
CFDA 84.186	2,965					
CFDA 84.276	9,954					
CFDA 84.298	13,794					
CFDA 84.332	60,094					
CFDA 84.340	66,825					
	944,671					
ISD 2174 PINE RIVER - BACKUS		Yes	Yes	Yes		
CFDA 10.550	17,108					
CFDA 10.553	33,180					
CFDA 10.555	157,158					
CFDA 84.010	297,599					
CFDA 84.276	5,604					
CFDA 84.278	588					
CFDA 84.281	13,286					
CFDA 84.298	12,240					
CFDA 84.340	42,403					
	579,166					
ISD 2184 LUVERNE		Yes				
CFDA 10.550	26,431					
CFDA 10.553	18,913					
CFDA 10.555	111,194					
CFDA 84.010	179,572					
CFDA 84.181	6,976					
CFDA 84.186	6,444					
CFDA 84.276	6,366					
CFDA 84.281	6,896					
CFDA 84.298	9,262					
CFDA 84.340	29,971					
	402,025					
ISD 2190 YELLOW MEDICINE EAST		Yes	Yes	Yes		
CFDA 10.553	20,592					
CFDA 10.555	114,310					
CFDA 84.010	147,499					
CFDA 84.011	5,663					
CFDA 84.151	8,429					
CFDA 84.276	8,272					
CFDA 84.281	2,035					
CED A 04.240	29,748					
CFDA 84.340	29,740					

Exhibit 4 (Continued)

Adminstering Agency		Audit	Crosscutting Findings		Grant
Entity CFDA Number	Total	Report Acceptable	Non- federal	Federal	Non- compliance
	_				
ISD 2198 FILLMORE CENTRAL		Yes	Yes	Yes	
CFDA 10.550	15,289				
CFDA 10.553	5,957				
CFDA 10.555	52,494				
CFDA 84.010	209,078				
CFDA 84.186	3,607				
CFDA 84.276	5,163				
CFDA 84.278	5,500				
CFDA 84.281	4,635				
CFDA 84.298	6,196				
CFDA 84.340	28,163				
_	336,082				
ISD 2310 SIBLEY EAST		Yes	Yes		
CFDA 10.550	24,274				
CFDA 10.555	107,991				
CFDA 10.556	239				
CFDA 84.010	99,004				
CFDA 84.011	30,000				
CFDA 84.048	1,644				
CFDA 84.186	4,714				
CFDA 84.276	7,555				
CFDA 84.281	3,702				
CFDA 84.298	8,098				
CFDA 84.340	23,182				
_	310,403				
ISD 2342 WEST CENTRAL AREA SCHOOL	OLS	Yes			
CFDA 10.550	19,606				
CFDA 10.553	12,678				
CFDA 10.555	92,381				
CFDA 10.556	357				
CFDA 84.010	146,423				
CFDA 84.186	3,355				
CFDA 84.276	5,820				
CFDA 84.281	4,216				
CFDA 84.298	6,120				
CFDA 84.340	26,599				
CFDA 94.004	1,540				
_	319,095				
ISD 2364 BELGRADE-BROOTEN-ELROS	SA	Yes	Yes	Yes	
CFDA 10.550	16,204				
CFDA 10.553	21,642				
CFDA 10.555	94,472				
CFDA 84.010	132,831				
	115				
	113				

State of Minnesota Office of the State Auditor Statewide Single Audit

Adminstering Agency		Audit		cutting dings	Grant
Entity CFDA Number	Total	Report Acceptable	Non- federal	Federal	Non- compliance
CFDA 84.011	20,654				
CFDA 84.186	2,973				
CFDA 84.276	5,446				
CFDA 84.281	4,197				
CFDA 84.298	5,704				
CFDA 84.340	29,944				
	334,067				
ISD 2365 GIBBON-FAIRFAX-WINTHROF		Yes	Yes	Yes	
CFDA 10.550	29,462				
CFDA 10.553	8,333				
CFDA 10.555	100,552				
CFDA 10.556	598				
CFDA 84.010	137,879				
CFDA 84.151	6,414				
CFDA 84.186	3,420				
CFDA 84.276	6,084				
CFDA 84.281	6,859				
CFDA 84.340	32,495				
=	332,096				
ISD 2396 A.C.G.C.		Yes	Yes	Yes	
CFDA 10.550	17,635				
CFDA 10.553	23,290				
CFDA 10.555	90,336				
CFDA 84.010	151,400				
CFDA 84.027	43,392				
CFDA 84.186	2,753				
CFDA 84.276	6,084				
CFDA 84.281	5,698				
CFDA 84.298	6,807				
CFDA 84.340	33,707 381,102				
= ISD 2397 LESUEUR-HENDERSON		Yes	Yes		
CFDA 10.550	22,738				
CFDA 10.553	20,706				
CFDA 10.555	104,963				
CFDA 10.556	552				
CFDA 84.002	5,934				
CFDA 84.010	120,687				
CFDA 84.011	20,518				
CFDA 84.186	5,214				
CFDA 84.216	2,196				
CFDA 84.276	6,358				
CFDA 84.281	6,774				
	116				

State of Minnesota Office of the State Auditor Statewide Single Audit

Adminstering Agency	Audit				Grant	
Entity CFDA Number	Total	Report Acceptable	Non- federal	Federal	Non- compliance	
CFDA 84.298	7,974					
CFDA 84.340	31,100					
CFDA 93.558	38,673					
	394,387					
ISD 2448 MARTIN COUNTY WEST		Yes	Yes			
CFDA 10.550	19,579					
CFDA 10.553	8,599					
CFDA 10.555	91,991					
CFDA 10.556	1,460					
CFDA 84.010	160,733					
CFDA 84.186	3,443					
CFDA 84.276	6,108					
CFDA 84.281	406					
CFDA 84.298	6,759					
CFDA 84.340	28,220					
	327,298					
ISD 2534 BIRD ISLAND		Yes				
CFDA 10.550	12,986	103				
CFDA 10.553	15,765					
CFDA 10.555	87,930					
CFDA 84.010	125,129					
CFDA 84.011	20,475					
CFDA 84.048	9,906					
CFDA 84.186	4,200					
CFDA 84.276	6,318					
CFDA 84.281	7,000					
CFDA 84.298	10,000					
CFDA 84.340	15,369					
	315,078					
ISD 2580 ASKOV-SANDSTONE		Yes	Yes	Yes		
CFDA 10.550	14,851	103	105	103		
CFDA 10.553	46,250					
CFDA 10.555	131,220					
CFDA 84.002	12,606					
CFDA 84.010	244,262					
CFDA 84.186	1,589					
CFDA 84.276	4,887					
CFDA 84.281	4,457					
CFDA 84.298	7,103					
CFDA 84.340	29,344					

Exhibit 4 (Continued)

Adminstering Agency		Audit			Grant	
Entity CFDA Number	Total	Report Acceptable	Non- federal	Federal	Non- compliance	
ISD 2689 PIPESTONE-JASPER		Yes	Yes	Yes		
CFDA 10.550	22,299					
CFDA 10.553	50,513					
CFDA 10.555	126,897					
CFDA 10.556	140					
CFDA 84.002	2,392					
CFDA 84.010	248,827					
CFDA 84.173	2,111					
CFDA 84.181	11,110					
CFDA 84.186	2,964					
CFDA 84.276	9,216					
CFDA 84.281	9,031					
CFDA 84.298	10,987					
CFDA 84.340	37,582					
<u> </u>	534,069					
	,,,,,,,,,,,,,,,,,,,,,,,,,,,,,,,,,,,,,,,	3 7	T 7			
ISD 2711 MESABI EAST SCHOOLS	10.644	Yes	Yes			
CFDA 10.550	10,644					
CFDA 10.553	15,446					
CFDA 10.555	75,982					
CFDA 84.010	124,406					
CFDA 84.027	98,397					
CFDA 84.186	4,003					
CFDA 84.281	1,221					
CFDA 84.298	8,673					
CFDA 84.340	25,250					
_	364,022					
ISD 2752 FAIRMONT AREA SCHOOLS		Yes	Yes			
CFDA 10.550	35,103					
CFDA 10.553	35,251					
CFDA 10.555	178,573					
CFDA 10.556	1,169					
CFDA 84.010	197,311					
CFDA 84.186	20,503					
CFDA 84.276	12,763					
CFDA 84.281	14,830					
CFDA 84.298	18,691					
CFDA 84.340	45,959					
	560,153					
ISD 2753 LONG PRAIRIE-GREY EAGLE		Yes	Yes	Yes		
CFDA 10.550	23,963	103	105	103		
CFDA 10.550 CFDA 10.553	18,042					
CFDA 10.555 CFDA 10.555	164,410					
CFDA 10.555 CFDA 10.556	35					
CI DA 10.550						
	118					

Exhibit 4 (Continued)

Adminstering Agency	y Audi		Crosscutting Findings		Grant
Entity CFDA Number	Total	Report Acceptable	Non- federal	Federal	Non- compliance
CFDA 84.010	224,480				
CFDA 84.011	20,500				
CFDA 84.027	19,633				
CFDA 84.162	10,971				
CFDA 84.186	5,363				
CFDA 84.276	8,454				
CFDA 84.278	6,644				
CFDA 84.281	7,104				
CFDA 84.298	9,896				
CFDA 84.340	38,840				
	558,335				
ISD 2758 REDWOOD FALLS		Yes	Yes	Yes	
CFDA 10.550	27,210	105	100	105	
CFDA 10.553	14,733				
CFDA 10.555	126,164				
CFDA 84.010	179,520				
CFDA 84.186	5,860				
CFDA 84.276	8,954				
CFDA 84.278	8,407				
CFDA 84.281	14,937				
CFDA 84.298	10,727				
CFDA 84.340	34,705				
CI D/1 04.540	431,217				
ICD 2052 LAC OUI DADLE VALLEY		V			
ISD 2853 LAC QUI PARLE VALLEY	17.026	Yes			
CFDA 10.553	17,026				
CFDA 10.555	132,543				
CFDA 10.558	28,887				
CFDA 84.010	281,531				
CFDA 84.186	3,978				
CFDA 84.276	7,446				
CFDA 84.281	4,386				
CFDA 84.298	6,282				
CFDA 84.340	30,470				
	512,549				
ISD 2859 GLENCOE-SILVER LAKE		Yes	Yes		
CFDA 10.550	29,962				
CFDA 10.553	6,367				
CFDA 10.555	158,608				
CFDA 10.556	770				
CFDA 10.559	11,442				
CFDA 84.010	117,040				
CFDA 84.011	111,384				
CFDA 84.027	1,818				
	119				
	-				

Exhibit 4

(Continued)

Adminstering Agency		Audit	Crosscutting Findings		Grant	
Entity CFDA Number	Total	Report Acceptable	Non- federal	Federal	Non- compliance	
			-			
CFDA 84.186	7,464					
CFDA 84.276	11,412					
CFDA 84.281	6,702					
CFDA 84.298	11,831					
CFDA 84.318	34,890					
CFDA 84.340	29,855					
	539,545					
ISD 2860 BLUE EARTH AREA SCHOOLS		Yes	Yes			
CFDA 10.550	32,909					
CFDA 10.553	6,864					
CFDA 10.555	136,363					
CFDA 10.556	793					
CFDA 84.002	4,428					
CFDA 84.010	247,117					
CFDA 84.186	4,819					
CFDA 84.276	9,468					
CFDA 84.281	7,893					
CFDA 84.298	10,089					
CFDA 84.340	37,201					
	497,944					
ISD 2890 RENVILLE COUNTY WEST		Yes	Yes	Yes		
CFDA 10.553	11,237					
CFDA 10.555	93,969					
CFDA 84.010	307,554					
CFDA 84.011	14,635					
CFDA 84.027	747					
CFDA 84.048	65					
CFDA 84.151	4,790					
CFDA 84.186	3,174					
CFDA 84.276	6,380					
CFDA 84.278	1,920					
CFDA 84.281	5,711					
CFDA 84.340	44,393					
_	494,575					
ISD 2895 JACKSON COUNTY CENTRAL		Yes				
CFDA 10.550	31,218					
CFDA 10.553	23,950					
CFDA 10.555	127,968					
CFDA 84.010	198,061					
CFDA 84.048	5,097					
CFDA 84.186	5,110					
CFDA 84.276	8,346					
CFDA 84.281	6,174					

State of Minnesota Office of the State Auditor Statewide Single Audit

Adminstering Agency		Audit	Crosscutting Findings		Grant
Entity CFDA Number	Total	Report Acceptable	Non- federal	Federal	Non- compliance
CFDA 84.298	9,120				
CFDA 84.340	34,359 449,403				
ITASCA COUNTY		Yes	Yes		
CFDA 93.596	455,894				
JACKSON COUNTY		Yes	Yes		
CFDA 93.596	154,847				
KANABEC COUNTY		Yes	Yes		
CFDA 93.596	121,838				
KANDIYOHI COUNTY		Yes	Yes		
CFDA 10.553	3,554				
CFDA 10.555	3,744 7,298				
KITTSON COUNTY		Yes	Yes		
CFDA 93.596	45,199				
KOOCHICHING COUNTY		Yes	Yes		
CFDA 93.596	156,607				
KOOTASCA COMM ACTION INC		Yes			
CFDA 10.558	93,275				
CFDA 14.235	32,496				
CFDA 81.042	90,100				
CFDA 93.568	306,344				
CFDA 93.569	113,815				
	636,030				
LAKE COUNTY		Yes	Yes		
CFDA 93.596	140,557				
LAKE OF THE WOODS COUNTY		Yes	Yes		
CFDA 93.596	16,964				
LAKES & PINES COMM ACT COUNCIL		Yes			
CFDA 10.558	9,261				
CFDA 14.231	30,454				
CFDA 14.235	27,998				

State of Minnesota Office of the State Auditor Statewide Single Audit

Adminstering Agency		Audit	Crosscutting Findings		Grant
Entity CFDA Number	Total	Report Acceptable	Non- federal	Federal	Non- compliance
CFDA 81.042	266,039				
CFDA 93.558	91,888				
CFDA 93.568	2,510,190				
CFDA 93.569	211,576				
_	3,147,406				
LAKES COUNTRY SERVICE COOP		Yes	Yes		
CFDA 16.542	41,131				
CFDA 84.027	309,227				
CFDA 84.048	171,216				
CFDA 84.173	10,000				
CFDA 84.243	90,253				
CFDA 84.278	64,196				
CFDA 84.323	3,999				
CFDA 94.004	22,427				
=	712,449				
LUTHERAN SOCIAL SERVICE OF MN		Yes			
CFDA 10.553	41,947				
CFDA 14.235	35,147				
CFDA 93.674	30,308				
=	107,402				
MAHNOMEN COUNTY		Yes	Yes		
CFDA 93.596	91,321				
=					
MAHUBE COMMUNITY COUNCIL		Yes			
CFDA 10.558	66,399				
CFDA 14.231	15,899				
CFDA 14.235	31,880				
CFDA 81.042	124,702				
CFDA 83.523	21,388				
CFDA 93.568	1,687,999				
CFDA 93.569	50,429				
=	1,998,696				
MARSHALL COUNTY		Yes	Yes		
CFDA 10.553	782				
CFDA 10.555	1,344				
CFDA 93.596	102,908				
=	105,034				
MCLEOD COUNTY		Yes	Yes		
CFDA 93.596	275,305				

State of Minnesota Office of the State Auditor Statewide Single Audit

Adminstering Agency		Audit	Crosscutting Findings		Grant
Entity CFDA Number	Total	Report Acceptable	Non- federal	Federal	Non- compliance
MEEKER COUNTY		Yes	Yes		
CFDA 93.596	220,173				
MEEKER-WRIGHT SPECIAL ED COOP		Yes			
CFDA 84.010	17,200				
CFDA 84.027	915,258				
CFDA 84.173	85,547				
CFDA 84.181	115,254				
	1,133,259				
METROPOLITAN TWIN CITIES AREA	ESCU	Yes	Yes	Yes	
CFDA 84.025	280,584	103	103	103	
CFDA 84.027	2,179,429				
CFDA 84.173	136,545				
CFDA 84.181	123,352				
CFDA 84.215	32,400				
CFDA 84.323	11,938				
CFDA 04.323	2,764,248				
MIDWEST SPECIAL ED COOP		Yes	Yes	Yes	
CFDA 84.027	315,197				
CFDA 84.173	68,520				
CFDA 84.181	9,245				
	392,962				
MIGRANT HEALTH SERVICES		Yes	Yes		
CFDA 84.011	8,760				
MILLE LACS BAND OF CHIPPEWA IN		Yes			
CFDA 81.042	3,515				
CFDA 93.568	159,548				
CFDA 93.569	49,423				
	212,486				
MILLE LACS COUNTY		Yes	Yes		
CFDA 93.596	337,473				
MN INSTITUTE OF PUBLIC HEALTH		Yes			
CFDA 93.118	29,107	105			
MN LICENSED FAMILY CHILD CARE	ASSN	Yes			
CFDA 10.558	3,157,399	_ •0			

State of Minnesota Office of the State Auditor Statewide Single Audit

Adminstering Agency		Audit	Crosscutting Findings		Grant
Entity CFDA Number	Total	Report Acceptable	Non- federal	Federal	Non- compliance
MN RIVER VALLEY ED DISTRICT		Yes	Yes	Yes	
CFDA 84.027	219,988	103	105	103	
CFDA 84.048	44,423				
CFDA 84.173	37,451				
CFDA 84.278	37,740				
CFDA 84.318	95,603				
CIBIT 01.310	435,205				
MN VALLEY ACTION COUNCIL		Yes			
CFDA 10.558	86,402				
CFDA 14.231	17,683				
CFDA 14.235	88,940				
CFDA 81.042	349,843				
CFDA 93.044	11,555				
CFDA 93.568	2,433,261				
CFDA 93.569	114,926				
	3,102,610				
MN VALLEY EDUCATION DISTRICT		Yes	Yes	Yes	
CFDA 84.027	656,786				
CFDA 84.048	82,486				
CFDA 84.173	57,478				
CFDA 84.181	79,626				
	876,376				
MORRISON COUNTY		Yes	Yes		
CFDA 93.568	211,494				
CFDA 93.596	210,255				
	421,749				
MOWER COUNTY		Yes	Yes		
CFDA 93.575	65,238				
CFDA 93.596	533,409				
	598,647				
NE SERVICE COOP		Yes	Yes		
CFDA 84.027	380,832				
CFDA 84.186	14,454				
CFDA 84.318	11,668 406,954				
NEW VISIONS SCHOOL		Yes			
CFDA 10.550	121,183				
CFDA 84.010	118,437				
CFDA 84.323	117,803				

State of Minnesota Office of the State Auditor Statewide Single Audit

Adminstering Agency		Audit	Crosscutting Findings		Grant
Entity CFDA Number		Report Acceptable	Non- federal	Federal	Non- compliance
NICOLLET COUNTY		Yes	Yes		
CFDA 93.596	330,538	100	100		
NOBLES COUNTY		Yes	Yes		
CFDA 93.596	183,988				
NORMAN COUNTY		Yes	Yes		
CFDA 93.596	108,098				
NORTH CENTRAL SERVICE COOP		Yes	Yes	Yes	
CFDA 84.027 CFDA 84.173	509,174 10,000				
CFDA 84.186	5				
	519,179				
NORTHERN LAKES SP ED COOP	455.004	Yes	Yes		
CFDA 84.027	457,224				
CFDA 84.173	48,446 505,670				
NW COMM ACTION INC		Yes			
CFDA 14.231	11,206				
CFDA 14.235	8,349				
CFDA 81.042	65,548				
CFDA 93.568	773,580				
CFDA 93.569	44,632				
	903,315				
NW SERVICE COOP	0.212	Yes	Yes		
CFDA 04.002	8,212				
CFDA 84.002	22,999				
CFDA 84.186	43,616				
CFDA 84.318	65,900 140,727				
OLMSTED COUNTY		Yes	Yes		
CFDA 16.579	202,765				
OTTER TAIL COUNTY		Yes	Yes		
CFDA 16.579	55,579				
CFDA 93.568	840,569				
CFDA 93.596	664,222				
	1,560,370				

State of Minnesota Office of the State Auditor Statewide Single Audit

Adminstering Agency		Audit	Crosscutting Findings		Grant
Entity CFDA Number	Total	Report Acceptable	Non- federal	Federal	Non- compliance
OTTERTAIL-WADENA COMM ACT CNO	CL	Yes			
CFDA 10.558	54,788				
CFDA 14.231	13,482				
CFDA 14.235	33,489				
CFDA 81.042	195,748				
CFDA 93.568	570,527				
CFDA 93.569	103,884				
_	971,918				
PACER CENTER		Yes			
CFDA 84.027	431,436				
CFDA 84.173	32,685				
CFDA 84.181	32,225				
CFDA 84.323	100,000				
_	596,346				
PARENTS IN COMMUNITY ACTION INC		Yes			
CFDA 10.558	755,251	103			
=					
PENNINGTON COUNTY		Yes	Yes		
CFDA 93.596	154,498				
=					
PERSPECTIVES INC		Yes			
CFDA 10.558	7,166				
CFDA 16.575	17,862				
CFDA 84.196	17,355				
_	42,383				
PINE COUNTY		Yes	Yes		
CFDA 93.596	367,041				
=					
PIPESTONE COUNTY		Yes	Yes		
CFDA 93.558	46,338				
CFDA 93.596	72,140				
_	118,478				
POLK COUNTY		Yes	Yes		
CFDA 16.579	71,579				
CFDA 93.230	78,375				
CFDA 93.575	13,412				
CFDA 93.596	521,733				
_	685,099				
=					

Exhibit 4 (Continued)

Adminstering Agency		Audit	Crosscutting Findings		Grant
Entity CFDA Number		Report Acceptable	Non- federal	Federal	Non- compliance
POPE COUNTY		Yes	Yes		
CFDA 93.596	133,744				
PRAIRIE FIVE COMM ACT CNL		Yes			
CFDA 10.558	62,769				
CFDA 81.042	19,406				
	82,175				
PROVIDERS CHOICE INC		Yes			
CFDA 10.558	19,268,949				
RAMSEY COUNTY		Yes	Yes		
CFDA 10.550	8,187				
CFDA 10.553	66,206				
CFDA 10.555	106,645				
CFDA 84.181	188,443				
CFDA 93.596	12,651,291				
	13,020,772				
DE A CIL LID INCODDOD A TED		V	Van	Van	
REACH-UP INCORPORATED	50 505	Yes	Yes	Yes	
CFDA 10.558	50,505				
RED LAKE BAND OF CHIPPEWA INDI	ANS	Yes	Yes	Yes	
CFDA 10.558	8,525				
CFDA 16.579	78,707				
CFDA 81.042	30,748				
CFDA 93.568	666,541				
CFDA 93.569	28,369				
	812,890				
REDWOOD COUNTY		Yes	Yes		
CFDA 84.173	2,709	168	168		
CFDA 84.173 CFDA 84.181	23,424				
CIDA 64.161	26,133				
D. T. W. W. T. C. C. V. T. V.					
RENVILLE COUNTY	100.015	Yes	Yes		
CFDA 93.596	102,317				
RICE COUNTY		Yes	Yes		
CFDA 84.181	3,530	1 68	1 68		
CFDA 94.181 CFDA 93.596	373,196				
CFDA 73.370	375,196				
	370,720				
RIVER BEND EDUCATION DISTRICT		Yes	Yes	Yes	
CFDA 84.027	478,551				

State of Minnesota Office of the State Auditor Statewide Single Audit

Adminstering Agency		Audit	Crosscutting Findings		Grant	
Entity CFDA Number	Total	Report Acceptable	Non- federal	Federal	Non- compliance	
CFDA 84.048	14,307					
CFDA 84.173	51,933					
CFDA 84.181	68,003					
	612,794					
ROCK COUNTY		Yes	Yes			
CFDA 93.590	29,996					
CFDA 93.596	96,071					
	126,067					
ROOT RIVER EDUCATION DISTRICT		Yes	Yes	Yes		
CFDA 84.027	228,152					
CFDA 84.173	18,242					
CFDA 84.181	29,137					
CFDA 84.278	30,081					
	305,612					
SCOTT CARVER DAKOTA COMM AC	T AGEN	Yes				
CFDA 10.558	96,156					
CFDA 81.042	62,416					
CFDA 93.568	866,162					
CFDA 93.569	173,663					
CFDA 93.590	24,444 1,222,841					
SCOTT COUNTY		Yes	Yes			
CFDA 84.181	16,567					
SE AND SOUTH CENTRAL MN INITIA	TIVE F	Yes				
CFDA 94.006	582,296					
SEMCAC INC		Yes				
CFDA 10.558	294,115					
CFDA 14.231	24,476					
CFDA 81.042	337,771					
CFDA 93.568	1,959,176					
CFDA 93.569	433,697 3,049,235					
SHERBURNE COUNTY		Yes	Yes			
CFDA 93.596	622,366					
SIBLEY COUNTY		Yes	Yes			
CFDA 16.579	23,054	100	200			
	-0,001					

State of Minnesota Office of the State Auditor Statewide Single Audit

Adminstering Agency		Audit	Crosscutting Findings		Grant	
Entity CFDA Number	Total	Report Acceptable	Non- federal	Federal	Non- compliance	
CFDA 93.596	106,802					
	140,140					
SOUTH CENTRAL SERVICE COOP		Yes	Yes			
CFDA 84.027	315,531					
CFDA 84.048	189,560					
CFDA 84.173	9,866					
CFDA 84.298	10,000					
	524,957					
SOUTHERN PLAINS ED COOP		Yes	Yes			
CFDA 84.027	430,318					
CFDA 84.048	42,037					
CFDA 84.173	51,631					
CFDA 84.181	72,735					
	596,721					
SSD 1 MINNEAPOLIS		Yes				
CFDA 10.550	705,547					
CFDA 10.553	3,134,698					
CFDA 10.555	8,541,276					
CFDA 10.559	1,373,072					
CFDA 17.249	1,025					
CFDA 84.002	604,081					
CFDA 84.010	14,183,336					
CFDA 84.011	77,839					
CFDA 84.027	4,361,499					
CFDA 84.048	471,402					
CFDA 84.162	308,821					
CFDA 84.173	284,923					
CFDA 84.181	380,826					
CFDA 84.186	380,679					
CFDA 84.196	34,061					
CFDA 84.276	290,386					
CFDA 84.278	75,569					
CFDA 84.281	383,591					
CFDA 84.298	354,686					
CFDA 84.318	29,926					
CFDA 84.332	694,341					
CFDA 84.340	2,515,204					
CFDA 93.558	44,755					
CFDA 93.576	523,257					
CFDA 94.006	182,805 39,937,605					

Exhibit 4 (Continued)

Adminstering Agency		Audit	Crosscutting Findings		Grant
Entity CFDA Number	Total	Report Acceptable	Non- federal	Federal	Non- compliance
SSD 6 SOUTH ST PAUL		Yes	Yes		
CFDA 10.550	32,176				
CFDA 10.553	40,638				
CFDA 10.555	234,068				
CFDA 84.002	34,094				
CFDA 84.010	282,797				
CFDA 84.027	247,683				
CFDA 84.173	46,089				
CFDA 84.181	18,248				
CFDA 84.186	13,963				
CFDA 84.276	21,198				
CFDA 84.281	15,585				
CFDA 84.281	24,441				
CFDA 84.278 CFDA 84.340	81,335				
CFDA 64.540	1,092,315				
=	1,092,513				
ST CROIX RIVER EDUCATION DISTRIC	CT	Yes	Yes	Yes	
CFDA 84.002	5,982				
CFDA 84.027	553,368				
CFDA 84.048	35,942				
CFDA 84.173	35,576				
CFDA 84.181	45,569				
CFDA 84.186	6,944				
- -	683,381				
ST LOUIS COUNTY		Yes	Yes		
CFDA 93.596	3,539,666				
_					
STEARNS COUNTY		Yes	Yes		
CFDA 93.596	1,088,083				
STEARNS-BENTON EMPLOYMENT TR	NG CN	Yes	Yes		
CFDA 84.278	1,254				
=					
STEELE COUNTY		Yes	Yes		
CFDA 93.596	465,696				
STEVENS COUNTY		Yes	Yes		
CFDA 93.596	110,418				
SW & WEST CENTRAL SERVICE COOP		Yes			
CFDA 84.027	3,289,756				
CFDA 84.048	214,029				
	130				

Exhibit 4 (Continued)

Adminstering Agency		Audit	Crosscutting Findings		Grant	
Entity CFDA Number	Total	Report Acceptable	Non- federal	Federal	Non- compliance	
CFDA 84.173	266,198					
CFDA 84.181	113,436					
CFDA 84.186	9,594					
	3,893,013					
SW MN OPPORTUNITY CNL		Yes				
CFDA 10.558	14,504					
CFDA 14.235	19,633					
CFDA 81.042	84,538					
CFDA 93.568	418,460					
CFDA 93.569	262,779					
CFDA 93.575	101,300					
CFDA 93.778	42,015					
	943,229					
SWIFT COUNTY		Yes	Yes			
CFDA 93.596	87,701					
THE BRIDGE FOR RUNAWAY YOUTH	H, INC	Yes				
CFDA 10.553	3,435					
CFDA 10.555	3,836					
	7,271					
THREE RIVERS COMM ACT PROG		Yes				
CFDA 10.558	50,598					
CFDA 14.235	140,406					
CFDA 81.042	99,251					
CFDA 93.568	766,436					
CFDA 93.569	74,956					
	1,131,647					
TODD COUNTY		Yes	Yes			
CFDA 93.568	702,224					
CFDA 93.596	217,753					
	919,977					
TRI-COUNTY ACTION PROGRAMS		Yes	Yes	Yes		
CFDA 14.235	78,463					
CFDA 81.042	200,686					
CFDA 93.568	1,587,979					
CFDA 93.569	160,781					
	2,027,909					
TRI-COUNTY COMM ACTION PROGR	RAM	Yes				
CFDA 10.558	112,196					
CFDA 81.042	216,571					
CFDA 93.568	81,234					
	131					
	141					

State of Minnesota Office of the State Auditor Statewide Single Audit

Adminstering Agency		Audit	Crosscutting Findings		Grant	
Entity CFDA Number	Total	Report Acceptable	Non- federal	Federal	Non- compliance	
CFDA 93.569	350,063					
	760,064					
TRI-VALLEY OPPORTUNITY COUN	NCIL INC	Yes				
CFDA 10.558	225,485					
CFDA 14.235	26,136					
CFDA 81.042	54,678					
CFDA 84.011	76,595					
CFDA 93.558	3,913					
CFDA 93.568	1,037,935					
CFDA 93.575	250,895					
	1,675,637					
WABASHA COUNTY		Yes	Yes			
CFDA 16.579	37,450	103	103			
CFDA 93.596	160,748					
CIDA 75.570	198,198					
WADENA COUNTY		Yes	Yes			
CFDA 93.596	234,632					
WASECA COUNTY		Yes	Yes			
CFDA 93.596	281,608					
WASHINGTON COUNTY		Yes				
CFDA 16.579	196,642					
CFDA 17.250	114,271					
	310,913					
WATONWAN COUNTY		Yes	Yes			
CFDA 93.596	98,046					
WEST CENTRAL EDUCATION DIST	TRICT	Yes	Yes	Yes		
CFDA 84.027	516,620					
CFDA 84.048	34,517					
CFDA 84.173	52,423					
CFDA 84.181	33,607					
	637,167					
WEST CENTRAL MN COMM ACTIO	ON INC	Yes				
CFDA 14.235	16,419					
CFDA 81.042	239,223					
CFDA 93.568	2,237,776					
CFDA 93.569	136,379					
	2,629,797					

State of Minnesota Office of the State Auditor Statewide Single Audit

Adminstering Agency		Audit	Crosscutting Findings		Grant
Entity CFDA Number	Total	Report Acceptable	Non- federal	Federal	Non- compliance
WESTERN COMMUNITY ACTION INC		Yes	Yes	Yes	
CFDA 10.558	153,659	103	105	103	
CFDA 14.235	37,613				
CFDA 81.042	143,746				
CFDA 93.558	1,421				
CFDA 93.568	343,893				
CFDA 93.569	252,725				
CFDA 93.509 CFDA 93.575	795,664				
CFDA 95.5/5	1,728,721				
WILKIN COUNTY		Yes	Yes		
CFDA 93.596	66,288				
WINONA COUNTY		Yes	Yes		
CFDA 93.235	25,000				
CFDA 93.283	4,200				
CFDA 93.596	545,687				
- -	574,887				
WORKFORCE DEVELOPMENT INC		Yes	Yes	Yes	
CFDA 93.558	2,244,526				
WDICHT COLINTY		3 7	V		
WRIGHT COUNTY	61.066	Yes	Yes		
CFDA 16.579	61,966				
CFDA 93.230	66,504				
CFDA 93.596	746,010				
=	874,480				
WRIGHT COUNTY COMMUNITY ACTI	ON IN	Yes			
CFDA 10.558	66,803				
CFDA 14.235	13,282				
CFDA 81.042	62,529				
CFDA 93.568	385,209				
CFDA 93.569	65,756				
· -	593,579				
YELLOW MEDICINE COUNTY		Yes	Yes		
CFDA 93.596	104,456				
ZUMBRO EDUCATION DISTRICT		Yes	Yes	Yes	
CFDA 84.027	640,034				
CFDA 84.048	37,840				
CFDA 84.181	123,343				

State of Minnesota Office of the State Auditor Statewide Single Audit

Adminstering Agency		Audit	Crosscutting Findings		Grant	
Entity CFDA Number	Total	Report Acceptable	Non- federal	Federal	Non- compliance	
CFDA 84.278	49,753 850,970					
MN - DEPARTMENT OF CORRECTIONS						
ANOKA COUNTY		Yes	Yes			
CFDA 16.540 CFDA 16.575	19,800 14,625 34,425					
BOIS FORTE RES BUS COMM		Yes	Yes			
CFDA 16.575 CFDA 16.588 CFDA 93.591 CFDA 93.991	3,164 25,703 12,974 38,982 80,823					
BROWN COUNTY		Yes	Yes			
CFDA 16.523	3,532					
CHISAGO COUNTY		Yes	Yes			
CFDA 16.575	23,615					
DAKOTA COUNTY		Yes	Yes			
CFDA 16.523	99,062					
FOND DU LAC RESERVATION		Yes	Yes			
CFDA 16.575 CFDA 16.588	166,936 59,501 226,437					
FREEBORN COUNTY		Yes	Yes	Yes		
CFDA 16.575 CFDA 16.579 CFDA 16.710 CFDA 93.671	100,614 7,929 12,939 11,577 133,059					
INTERCULTURAL MUTUAL ASSIST A	SSN	Yes				
CFDA 16.575	25,000					
ISANTI COUNTY		Yes	Yes			
CFDA 16.548 CFDA 16.575	45,067 29,749					

State of Minnesota Office of the State Auditor Statewide Single Audit

Adminstering Agency		Audit	Crosscutting Findings		Grant	
Entity CFDA Number	Total	Report Acceptable	Non- federal	Federal	Non- compliance	
CFDA 16.588	66,480					
	141,296					
MILLE LACS BAND OF CHIPPEWA	INDIANS	Yes				
CFDA 16.575	15,436					
CFDA 16.588	59,197 74,633					
MOWER COUNTY		Yes	Yes			
CFDA 16.579	44,032	2 40				
OLMSTED COUNTY		Yes	Yes			
CFDA 16.575	96,047					
CFDA 16.588	274,834					
	370,881					
RED LAKE BAND OF CHIPPEWA IN	DIANC	Yes	Yes	Yes		
CFDA 16.575	32,308	168	1 68	168		
CPDA 10.575	32,308					
RICE COUNTY		Yes	Yes			
CFDA 16.579	19,437	103	103			
CFDA 16.710	24,664					
CI D/1 10.710	44,101					
ST LOUIS COUNTY		Yes	Yes			
CFDA 84.048	2,236	168	1 68			
CIDA 04.040						
STEARNS COUNTY		Yes	Yes			
CFDA 16.575	29,858					
STEELE COUNTY		Yes	Yes			
CFDA 16.575	21,586					
MN - DEPARTMENT OF ECONOMIC SE	CURITY					
AITKIN COUNTY	ZUMII	Yes	Yes			
CFDA 16.523	12,283	100	105			
0.2 10.025						
ANOKA COUNTY		Yes	Yes			
CFDA 16.523	87,657					
CFDA 17.235	112,838					
CFDA 17.246	321,135					
CFDA 17.250	131,764					
CFDA 17.253	175,000					

Exhibit 4 (Continued)

Entity Report Non- Non-	Adminstering Agency		Audit	Crosscutting Findings		Grant	
CFDA 94.006 20,000 1,139,131 ANOKA COUNTY COMM ACTION PROG INC Yes CFDA 81.042 121,463 CFDA 93.568 383.896 CFDA 93.568 383.896 505.359 ARROWHEAD REGIONAL CORRECTIONS Yes Yes CFDA 16.523 128,690 Yes BLUE EARTH COUNTY Yes Yes CFDA 16.523 17,744 744 CFDA 93.568 231,000 248,744 BOIS FORTE RES BUS COMM Yes Yes CFDA 17.250 2.480 Yes BROWN COUNTY Yes Yes CFDA 16.523 50,263 Yes CFDA 16.523 50,263 Yes CFDA 93.568 157,184 Yes CFDA 93.568 157,184 Yes CFDA 17.235 20,483 CFDA 17.246 38,978 Yes CFDA 17.250 57,851 Yes CFDA 17.255 19,758 151,563 CITY OF COLUMBIA HEIGHTS Yes Yes CFDA 17.250 152,721 Yes Yes <	Entity	Total	Report		Federal		
1,139,131	CFDA 17.255	290,737					
CFDA 81.042	CFDA 94.006						
CFDA 93.568 383,896 505,359 ARROWHEAD REGIONAL CORRECTIONS Yes Yes CFDA 16.523 128,690 Yes BLUE EARTH COUNTY Yes Yes CFDA 16.523 17,744 Yes CFDA 93.568 231,000 248,744 BOIS FORTE RES BUS COMM Yes Yes CFDA 17.250 2,480 Yes BROWN COUNTY Yes Yes CFDA 16.523 50,263 Yes CFDA 16.540 4,887 Yes CFDA 93.568 157,184 212,334 CARVER COUNTY Yes Yes CFDA 17.235 20,483 Yes CFDA 17.246 38,978 Yes CFDA 17.250 57,851 Yes CFDA 17.253 14,493 Yes CFDA 17.255 19,758 151,563 CITY OF COLUMBIA HEIGHTS Yes Yes CFDA 17.255 93,028 Yes Yes CFDA 17.255 93,028 Yes Yes CFDA 17.250 152,721 Yes Yes CFDA	ANOKA COUNTY COMM ACTION P	ROG INC	Yes				
S05,359	CFDA 81.042	121,463					
Description	CFDA 93.568						
BLUE EARTH COUNTY	ARROWHEAD REGIONAL CORRECT	ΓIONS	Yes	Yes			
CFDA 16.523 17,744 CFDA 93.568 231,000 248,744 BOIS FORTE RES BUS COMM Yes CFDA 17.250 2,480 BROWN COUNTY Yes CFDA 16.523 50,263 CFDA 16.540 4,887 CFDA 93.568 157,184 212,334 Yes CARVER COUNTY Yes CFDA 17.235 20,483 CFDA 17.246 38,978 CFDA 17.250 57,851 CFDA 17.253 14,493 CFDA 17.255 19,758 151,563 Tes CITY OF COLUMBIA HEIGHTS Yes CFDA 16.523 12,301 CITY OF DULUTH Yes Yes CFDA 17.255 93,028 CFDA 17.253 141,885 CFDA 17.253 141,885 CFDA 17.255 256,121 643,755 418,885 CITY OF MINNEAPOLIS Yes Yes	CFDA 16.523	128,690					
CFDA 16.523 17,744 CFDA 93.568 231,000 248,744 BOIS FORTE RES BUS COMM Yes CFDA 17.250 2,480 BROWN COUNTY Yes CFDA 16.523 50,263 CFDA 16.540 4,887 CFDA 93.568 157,184 212,334 Yes CARVER COUNTY Yes CFDA 17.235 20,483 CFDA 17.246 38,978 CFDA 17.250 57,851 CFDA 17.253 14,493 CFDA 17.255 19,758 151,563 Tes CITY OF COLUMBIA HEIGHTS Yes CFDA 16.523 12,301 CITY OF DULUTH Yes Yes CFDA 17.255 93,028 CFDA 17.253 141,885 CFDA 17.253 141,885 CFDA 17.255 256,121 643,755 418,885 CITY OF MINNEAPOLIS Yes Yes	BLUE EARTH COUNTY		Yes	Yes			
CFDA 93.568 231,000 / 248,744 BOIS FORTE RES BUS COMM CFDA 17.250 Yes CFDA 17.250 2,480 BROWN COUNTY CFDA 16.523 50,263 / 4,887 / 50,263 CFDA 16.540 4,887 / 51,184 / 212,334 CFDA 93.568 157,184 / 212,334 CARVER COUNTY Y CFDA 17.235 20,483 / 21,234 CFDA 17.246 38,978 / 21,246 CFDA 17.250 57,851 / 21,255 CFDA 17.255 19,758 / 21,563 CITY OF COLUMBIA HEIGHTS CFDA 16.523 Yes CITY OF DULUTH Yes Yes CFDA 17.235 93,028 / 22,212 / 22,212 / 22,212 / 22,212 / 22,212 / 22,222 / 22,223 / 22,22		17,744					
248,744							
CFDA 17.250 2,480 BROWN COUNTY Yes Yes CFDA 16.523 50,263 50,263 CFDA 16.540 4,887 4,887 CFDA 93.568 157,184 212,334 CARVER COUNTY Yes Yes CFDA 17.235 20,483 20,483 CFDA 17.246 38,978 38,978 CFDA 17.250 57,851 72,851 CFDA 17.253 14,493 72,758 CFDA 17.255 19,758 151,563 CITY OF COLUMBIA HEIGHTS Yes Yes CFDA 16.523 12,301 CITY OF DULUTH Yes Yes CFDA 17.235 93,028 72,721 CFDA 17.250 152,721 72,721 CFDA 17.253 141,885 72,721 CFDA 17.255 256,121 643,755 CITY OF MINNEAPOLIS Yes Yes Yes							
BROWN COUNTY CFDA 16.523 CFDA 16.540 A,887 CFDA 93.568 157,184 212,334 CARVER COUNTY Yes CFDA 17.235 CFDA 17.246 38,978 CFDA 17.250 FDA 17.253 CFDA 17.255 19,758 151,563 CITY OF COLUMBIA HEIGHTS CFDA 16.523 CITY OF DULUTH CFDA 17.250 CFDA 17.250 CFDA 17.250 CFDA 17.250 CFDA 17.250 CFDA 17.251 CFDA 17.251 CFDA 16.523 CITY OF COLUMBIA HEIGHTS CFDA 17.250 CFDA 17.253 CFDA 17.253 CFDA 17.253 CFDA 17.253 CFDA 17.255 CFDA	BOIS FORTE RES BUS COMM		Yes	Yes			
CFDA 16.523 50,263 CFDA 16.540 4,887 CFDA 93.568 157,184 212,334 212,334 CARVER COUNTY Yes Yes CFDA 17.235 20,483 CFDA 17.246 38,978 CFDA 17.250 57,851 CFDA 17.253 14,493 CFDA 17.255 19,758 151,563 Yes CITY OF COLUMBIA HEIGHTS CFDA 16.523 12,301 CITY OF DULUTH Yes Yes CFDA 17.235 93,028 CFDA 17.250 152,721 CFDA 17.253 141,885 CFDA 17.255 256,121 643,755 Yes Yes CITY OF MINNEAPOLIS Yes Yes	CFDA 17.250	2,480					
CFDA 16.540 4,887 CFDA 93.568 157,184 212,334 212,334 CARVER COUNTY Yes Yes CFDA 17.235 20,483<	BROWN COUNTY		Yes	Yes			
CFDA 93.568 157,184 / 212,334 CARVER COUNTY Yes Yes CFDA 17.235 20,483 / 38,978 CFDA 17.246 38,978 CFDA 17.250 57,851 / (14,493) CFDA 17.253 14,493 / (15,563) CFDA 17.255 19,758 / (15,563) 151,563 CITY OF COLUMBIA HEIGHTS Yes Yes CFDA 16.523 12,301 CITY OF DULUTH Yes Yes CFDA 17.235 93,028 / (12,721) CFDA 17.250 152,721 / (14,885) CFDA 17.253 141,885 / (12) / (14,885) CFDA 17.255 256,121 / (14,8755) CITY OF MINNEAPOLIS Yes Yes Yes	CFDA 16.523	50,263					
CARVER COUNTY	CFDA 16.540	4,887					
CARVER COUNTY Yes Yes CFDA 17.235 20,483 CFDA 17.246 38,978 CFDA 17.250 57,851 CFDA 17.253 14,493 CFDA 17.255 19,758 151,563 Yes CITY OF COLUMBIA HEIGHTS Yes CFDA 16.523 12,301 CITY OF DULUTH Yes CFDA 17.235 93,028 CFDA 17.250 152,721 CFDA 17.253 141,885 CFDA 17.255 256,121 643,755 CITY OF MINNEAPOLIS Yes Yes Yes	CFDA 93.568	157,184					
CFDA 17.235 20,483 CFDA 17.246 38,978 CFDA 17.250 57,851 CFDA 17.253 14,493 CFDA 17.255 19,758 151,563 151,563 CITY OF COLUMBIA HEIGHTS Yes Yes CFDA 16.523 12,301 CITY OF DULUTH Yes Yes CFDA 17.235 93,028 CFDA 17.250 152,721 CFDA 17.253 141,885 CFDA 17.255 256,121 643,755 CITY OF MINNEAPOLIS Yes Yes Yes		212,334					
CFDA 17.246 38,978 CFDA 17.250 57,851 CFDA 17.253 14,493 CFDA 17.255 19,758 I51,563 151,563 CITY OF COLUMBIA HEIGHTS Yes Yes CFDA 16.523 12,301 CITY OF DULUTH Yes Yes CFDA 17.235 93,028 CFDA 17.250 152,721 CFDA 17.253 141,885 CFDA 17.255 256,121 643,755 CITY OF MINNEAPOLIS Yes Yes Yes			Yes	Yes			
CFDA 17.250 57,851 CFDA 17.253 14,493 CFDA 17.255 19,758 151,563 151,563 CITY OF COLUMBIA HEIGHTS Yes Yes CFDA 16.523 12,301 CITY OF DULUTH Yes Yes CFDA 17.235 93,028 CFDA 17.250 152,721 CFDA 17.253 141,885 CFDA 17.255 256,121 643,755 643,755 CITY OF MINNEAPOLIS Yes Yes Yes		,					
CFDA 17.253 14,493 CFDA 17.255 19,758 151,563 151,563 CITY OF COLUMBIA HEIGHTS Yes Yes CFDA 16.523 12,301 CITY OF DULUTH Yes Yes CFDA 17.235 93,028 CFDA 17.250 152,721 CFDA 17.253 141,885 CFDA 17.255 256,121 643,755 643,755							
CFDA 17.255 19,758 / 151,563 CITY OF COLUMBIA HEIGHTS Yes Yes CFDA 16.523 12,301 CITY OF DULUTH Yes Yes CFDA 17.235 93,028 / 152,721 / 152,721 / 152,721 / 152,721 / 141,885 / 152,721 / 152,725 141,885 / 152,721 / 152,721 / 152,725 /							
151,563 Yes Yes Yes CFDA 16.523 12,301 Yes Yes Yes CFDA 17.235 93,028 CFDA 17.250 152,721 CFDA 17.253 141,885 CFDA 17.255 256,121 643,755 CITY OF MINNEAPOLIS Yes							
CITY OF COLUMBIA HEIGHTS	CFDA 17.255						
CITY OF DULUTH CFDA 17.235 CFDA 17.250 CFDA 17.250 CFDA 17.253 CFDA 17.255 CFDA 17.255 CFDA 17.255 256,121 643,755 CITY OF MINNEAPOLIS 12,301 Yes Yes Yes Yes Yes Yes		151,563					
CITY OF DULUTH CFDA 17.235 CFDA 17.250 CFDA 17.253 CFDA 17.253 CFDA 17.255 256,121 643,755 CITY OF MINNEAPOLIS Yes Yes Yes Yes			Yes	Yes			
CFDA 17.235 93,028 CFDA 17.250 152,721 CFDA 17.253 141,885 CFDA 17.255 256,121 643,755 CITY OF MINNEAPOLIS Yes Yes Yes	CFDA 16.523	12,301					
CFDA 17.235 93,028 CFDA 17.250 152,721 CFDA 17.253 141,885 CFDA 17.255 256,121 643,755 CITY OF MINNEAPOLIS Yes Yes Yes	CITY OF DULUTH		Yes	Yes			
CFDA 17.250 152,721 CFDA 17.253 141,885 CFDA 17.255 256,121 643,755 CITY OF MINNEAPOLIS Yes Yes Yes		93.028					
CFDA 17.253 141,885 CFDA 17.255 256,121 643,755 CITY OF MINNEAPOLIS Yes Yes							
$ \begin{array}{c} \text{CFDA } 17.255 & \underline{256,121} \\ \underline{643,755} & \\ \text{CITY OF MINNEAPOLIS} & \text{Yes} & \text{Yes} \end{array} $							
CITY OF MINNEAPOLIS Yes Yes Yes							
CFDA 16.523 60,000	CITY OF MINNEAPOLIS		Yes	Yes	Yes		
	CFDA 16.523	60,000					

State of Minnesota Office of the State Auditor Statewide Single Audit

Adminstering Agency		Audit		cutting lings	Grant
Entity CFDA Number	Total	Report Acceptable	Non- federal	Federal	Non- compliance
CFDA 17.250	475,402				
CFDA 17.253	1,456,586				
CFDA 17.255	1,049,751				
CFDA 93.558	11,763 3,053,502				
CITY OF MOORHEAD		Yes		Yes	
CFDA 14.231	10,000				
CITY OF ST CLOUD		Yes	Yes		
CFDA 16.523	17,998				
CITY OF ST PAUL		Yes			
CFDA 16.523	271,466				
CFDA 17.246	179,133				
CFDA 17.250	278,262				
CFDA 17.253	804,493				
CFDA 17.255	14,071 1,547,425				
CLAY-WILKIN OPPORTUNITY COUN	CIL	Yes			
CFDA 93.044	17,554				
CFDA 93.569	2,876 20,430				
CLEARWATER COUNTY		Yes	Yes		
CFDA 93.568	255,217				
COMMUNITY ACTION OF MPLS		Yes			
CFDA 81.042	582,034				
CFDA 93.568	11,325,210 11,907,244				
DAKOTA COUNTY		Yes	Yes		
CFDA 17.235	134,730				
CFDA 17.250	58,872				
CFDA 17.253	122,635				
CFDA 17.255	319,777				
CFDA 94.006	25,986 662,000				
FOND DU LAC RESERVATION		Yes	Yes		
CFDA 84.042	5,297				

State of Minnesota Office of the State Auditor Statewide Single Audit

Adminstering Agency		Audit	Crosscutting Findings		Grant
Entity CFDA Number	Report Acceptab		Non- federal	Federal	Non- compliance
GOODHUE COUNTY		Yes	Yes		
CFDA 16.523	19,148				
GRAND PORTAGE RESERVATION		Yes	Yes	Yes	
CFDA 81.042 CFDA 93.568	105 14,520 14,625				
HEARTLAND COMMUNITY ACTION A	AGENC	Yes			
CFDA 81.042 CFDA 93.568	36,624 605,767 642,391				
HENNEPIN COUNTY		Yes			
CFDA 17.246 CFDA 17.249 CFDA 17.250 CFDA 17.253	414,212 53,248 578,721 1,170,451				
CFDA 17.255 CFDA 94.006	255,413 49,029 2,521,074				
INTER-COUNTY COMMUNITY COUN		Yes			
CFDA 17.235	92,279				
KOOTASCA COMM ACTION INC		Yes			
CFDA 81.042 CFDA 93.558 CFDA 93.568	78,727 10,551 2,313,437 2,402,715				
LAKE COUNTY		Yes	Yes		
CFDA 16.540	30,000				
LIFETRACK RESOURCES		Yes			
CFDA 84.126	100,521				
LUTHERAN SOCIAL SERVICE OF MN		Yes			
CFDA 93.568	1,306,840				
MILLE LACS COUNTY		Yes	Yes		
CFDA 16.523	9,280				

State of Minnesota Office of the State Auditor Statewide Single Audit

Adminstering Agency		Audit	Crosscutting Findings		Grant
Entity CFDA Number	Total	Report Acceptable	Non- federal	Federal	Non- compliance
MN VALLEY ACTION COUNCIL		Yes			
CFDA 16.540	439	103			
CFDA 17.235	430,479				
CFDA 17.250	80,544				
CFDA 17.253	265,029				
CFDA 17.255	478,845				
	1,255,336				
MORRISON COUNTY		Yes	Yes		
CFDA 16.523	1,056				
CFDA 93.568	339,366				
	340,422				
MOWER COUNTY		Yes	Yes		
CFDA 16.523	15,693				
MPLS YOUTH COORDINATING BD		Yes			
CFDA 16.540	30,000				
NE MN OFFICE OF JOB TRAINING		Yes	Yes		
CFDA 17.246	370				
CFDA 17.250	2,547				
CFDA 17.253	176,512				
CFDA 17.255	2,461,665				
CFDA 94.006	11,108				
	2,652,202				
OLMSTED COUNTY		Yes	Yes		
CFDA 16.523	23,518				
PINE COUNTY		Yes	Yes		
CFDA 16.523	8,171				
PRAIRIE FIVE COMM ACT CNL		Yes			
CFDA 81.042	90,872	103			
CFDA 93.568	1,214,596				
CFDA 93.506 CFDA 93.569	91,313				
0.12.11 / 5.150/	1,396,781				
RAMSEY COUNTY		Yes	Yes		
CFDA 16.523	105,619				
CFDA 17.246	398,012				
CFDA 17.250	27,495				
CFDA 17.253	1,145,334				

State of Minnesota Office of the State Auditor Statewide Single Audit

Adminstering Agency	instering Agency Au		Fino	cutting lings	Grant	
Entity CFDA Number	Total	Report Acceptable	Non- federal	Federal	Non- compliance	
CFDA 93.558	440,114 2,116,574					
RED LAKE BAND OF CHIPPEWA IN	NDIANS	Yes	Yes	Yes		
CFDA 84.169	6,803					
REDWOOD COUNTY		Yes	Yes			
CFDA 16.523	2,156					
RENVILLE COUNTY		Yes	Yes			
CFDA 93.568	302,860					
SCOTT COUNTY		Yes	Yes			
CFDA 16.523	30,954					
CFDA 17.235	56,090					
	87,044					
SECOND HARVEST FOOD BANK O	F MPLS	Yes	Yes			
CFDA 10.550	666,980					
CFDA 10.568	138,194 805,174					
SHERBURNE COUNTY		Yes	Yes			
CFDA 16.523	19,723					
STEARNS COUNTY		Yes	Yes			
CFDA 16.523	27,069					
CFDA 16.540	16,000					
	43,069					
STEARNS-BENTON EMPLOYMENT	TRNG CN	Yes	Yes			
CFDA 17.250	4,323					
CFDA 17.253	104,520					
CFDA 17.255	286,192					
CFDA 94.006	8,357 403,392					
STEELE COUNTY		Yes	Yes			
CFDA 16.523	11,291					
SW MN OPPORTUNITY CNL		Yes				
CFDA 17.235	203,123					
CFDA 81.042	8,375					

State of Minnesota Office of the State Auditor Statewide Single Audit

Adminstering Agency	stering Agency Aud		Cross Find	Grant	
Entity CFDA Number	Total	Report Acceptable	Non- federal	Federal	Non- compliance
CFDA 93.568	554,764 766,262				
=	700,202				
SW MN PIC		Yes			
CFDA 16.523	40,385				
CFDA 16.540	30,791				
CFDA 17.246	35,819				
CFDA 17.250	70				
CFDA 17.253	197,048				
CFDA 17.255	400,982				
CFDA 93.558	10,762 715,857				
THREE RIVERS COMM ACT PROG		Yes			
CFDA 17.235	64,378	103			
=					
TRI-COUNTY ACTION PROGRAMS		Yes	Yes	Yes	
CFDA 81.042	71,608				
CFDA 93.568	5,888 77,496				
TRI-VALLEY OPPORTUNITY COUNCIL	LINC	Yes			
CFDA 81.042	3,454				
WASHINGTON COUNTY		Yes			
CFDA 16.523	52,537				
CFDA 17.235	31,053				
CFDA 17.246	33,054				
CFDA 17.250	30,923				
CFDA 17.253	63,570				
CFDA 17.255	35,113				
CFDA 94.006	8,199				
- -	254,449				
WESTERN COMMUNITY ACTION INC		Yes	Yes	Yes	
CFDA 81.042	37,401				
CFDA 93.568	556,880				
=	594,281				
WORKFORCE DEVELOPMENT INC		Yes	Yes	Yes	
CFDA 16.523	45,000				
CFDA 17.253	119,549				
CFDA 17.255	629,434				
CFDA 93.558	99,313				
	893,296				

Exhibit 4 (Continued)

Adminstering Agency		Audit	Crosscutting Findings		Grant
Entity CFDA Number	Total	Report Acceptable	Non- federal	Federal	Non- compliance
MN - DEPARTMENT OF FINANCE					
BELTRAMI COUNTY		Yes	Yes		
CFDA 10.665	15,502				
CASS COUNTY		Yes	Yes		
CFDA 10.665	470,704				
COOK COUNTY		Yes	Yes		
CFDA 10.665	123,095				
CFDA 10.668	704,249 827,344				
ITASCA COUNTY		Yes	Yes		
CFDA 10.665	263,352				
KOOCHICHING COUNTY		Yes	Yes		
CFDA 10.665	161				
LAKE COUNTY		Yes	Yes		
CFDA 10.665	130,597				
CFDA 10.668	887,249 1,017,846				
ST LOUIS COUNTY		Yes	Yes		
CFDA 10.665	167,387				
CFDA 10.668	510,000 677,387				
MN - DEPARTMENT OF HEALTH					
AITKIN COUNTY		Yes	Yes		
CFDA 10.557	225,956				
CFDA 84.181	65				
CFDA 93.994	11,356 237,377				
ALLINA HEALTH SYSTEM		Yes			
CFDA 93.917	127,908				
CFDA 93.940	48,550				
CFDA 93.940	873 177,331				
ANOKA COUNTY		Yes	Yes		Yes
CFDA 10.557	2,464,602				
CFDA 93.283	4,200				
CFDA 93.919	5,250				
	142				
	- ·-				

State of Minnesota Office of the State Auditor Statewide Single Audit

Adminstering Agency	instering Agency A			Crosscutting Findings	
Entity CFDA Number	Total	Report Acceptable	Non- federal	Federal	Grant Non- compliance
CFDA 93.994	356,333				
	2,830,385				
BELTRAMI COUNTY		Yes	Yes		
CFDA 10.557	792,895				
CFDA 93.268	26,945				
	819,840				
BENTON COUNTY		Yes	Yes		Yes
CFDA 10.557	408,044				
CFDA 93.283	4,200				
CFDA 93.994	48,793				
	461,037				
BLUE EARTH COUNTY		Yes	Yes		
CFDA 10.557	642,243				
CFDA 84.181	21,183				
CFDA 93.268	43,000				
CFDA 93.283	4,200				
CFDA 93.919	3,360				
CFDA 93.994	34,202				
	748,188				
BROWN COUNTY		Yes	Yes		
CFDA 10.557	342,412				
CFDA 93.994	29,531				
	371,943				
CARLTON COOK LAKE ST LOUI	S CO HL BD	Yes	Yes		
CFDA 10.557	487,525				
CFDA 84.181	25,757				
CFDA 93.235	32,561				
CFDA 93.283	41,800				
CFDA 93.919	12,500				
CFDA 93.994	298,728				
	898,871				
CARLTON COUNTY		Yes	Yes		
CFDA 10.557	321,082				
CARVER COUNTY		Yes	Yes		
CFDA 66.032	13,109				
CFDA 84.181	8,153				
CFDA 93.994	41,300				
	62,562				

State of Minnesota Office of the State Auditor Statewide Single Audit

Adminstering Agency		Audit	Crosscutting Findings		Grant	
Entity CFDA Number	Total	Report Acceptable	Non- federal	Federal	Non- compliance	
CASS COUNTY		Yes	Yes			
CFDA 10.557	368,608					
CFDA 84.002	61,017					
CFDA 84.181	4,160					
CFDA 93.044	1,960					
CFDA 93.283	4,200					
CFDA 93.994	38,580					
	478,525					
CHISAGO COUNTY		Yes	Yes			
CFDA 10.557	496,351					
CFDA 66.032	3,025					
CFDA 84.181	5,530					
CFDA 93.283	11,757					
CFDA 93.919	3,825					
CFDA 93.994	45,923					
	566,411					
CITY OF MINNEAPOLIS		Yes	Yes	Yes		
CFDA 93.197	12,000					
CFDA 93.926	1,127,583					
CFDA 93.994	1,505,569					
	2,645,152					
CITY OF ST CLOUD		Yes	Yes			
CFDA 66.468	16,000					
CLAY COUNTY		Yes	Yes		Yes	
CFDA 10.557	670,978	1 68	168		168	
CI DI 10.337						
COOK COUNTY		Yes	Yes			
CFDA 10.557	35,622	100	100			
COTTONWOOD JACKSON CHS		Yes	Yes			
CFDA 10.557	308,268					
CFDA 93.235	14,616					
CFDA 93.283	18,400					
CFDA 93.558	480					
CFDA 93.994	26,064					
	367,828					
COUNTRYSIDE PUBLIC HEALTH S	ERVICE	Yes	Yes	Yes		
CFDA 10.557	973,148					

State of Minnesota Office of the State Auditor Statewide Single Audit

Adminstering Agency		Audit	Crosscutting Findings		Grant	
Entity CFDA Number	Total	Report Acceptable	Non- federal	Federal	Non- compliance	
CFDA 84.181	7,428					
	980,576					
CROW WING COUNTY		Yes	Yes			
CFDA 10.557	931,918					
CFDA 93.283	4,200					
CFDA 93.919	3,360					
CFDA 93.994	39,186					
	978,664					
DAKOTA COUNTY		Yes	Yes			
CFDA 10.557	2,367,580	103	1 03			
CFDA 66.032	4,906					
CFDA 84.181	97,612					
CFDA 93.399	4,817					
CFDA 93.994	411,365					
CI DIT 75.771	2,886,280					
DODGE COUNTY		Yes	Yes			
CFDA 10.557	156,740	103	1 03			
CFDA 93.283	2,733					
CFDA 93.919	1,658					
CFDA 93.994	20,459					
CI DIT 73.771	181,590					
DOUGLAS COUNTY		Yes	Yes			
CFDA 10.557	524,006	103	105			
CFDA 93.994	31,416					
	555,422					
DULUTH HRA		Yes		Yes		
CFDA 14.900	174,559	103		103		
GI DIT 11.500	=======================================					
FILLMORE COUNTY		Yes	Yes			
CFDA 10.557	221,011					
CFDA 66.032	1,025					
CFDA 93.110	500					
CFDA 93.283	4,200					
CFDA 93.919	4,285					
CFDA 93.994	22,871					
	253,892					
FOND DU LAC RESERVATION		Yes	Yes			
CFDA 10.557	38,864					

Exhibit 4 (Continued)

Adminstering Agency		Audit		osscutting Findings Grant	
Entity CFDA Number	Total	Report Acceptable	Non- federal	Federal	Non- compliance
FREEBORN COUNTY		Yes	Yes	Yes	
CFDA 10.557	378,071				
CFDA 84.181	4,030				
CFDA 84.213	3,000				
CFDA 93.919	10,000				
CFDA 93.994	38,377				
	433,478				
GOODHUE COUNTY		Yes	Yes		
CFDA 10.557	400,838				
CFDA 93.283	4,200				
CFDA 93.399	9,954				
CFDA 93.994	26,124				
	441,116				
GRAND PORTAGE RESERVATION		Yes	Yes	Yes	
CFDA 10.557	4,172				
CFDA 10.558	4,114				
	8,286				
GRANT COUNTY		Yes	Yes		
CFDA 10.557	89,174				
HENNEPIN COUNTY		Yes			
CFDA 10.557	2,245,084				
CFDA 66.032	25,000				
	2,270,084				
HOUSTON COUNTY		Yes	Yes		
CFDA 10.557	170,593				
CFDA 84.181	1,980				
CFDA 93.283	4,200				
CFDA 93.919	4,848				
CFDA 93.994	20,078				
	201,699				
HUMAN SERV OF FARIBAULT & MA	ARTIN CO	Yes	Yes		
CFDA 93.283	8,400				
CFDA 93.994	44,953				
	53,353				
ISANTI COUNTY		Yes	Yes		
CFDA 10.557	391,043				
CFDA 66.032	5,054				
CFDA 84.181	4,030				
CFDA 93.283	4,200				
CFDA 93.919	1,500				
	146				
	-				

State of Minnesota Office of the State Auditor Statewide Single Audit

Adminstering Agency		Audit		cutting lings	Grant	
Entity CFDA Number	Total	Report Acceptable	Non- federal	Federal	Non- compliance	
CFDA 93.991	2,068					
CFDA 93.994	37,072 444,967					
ITASCA COUNTY		Yes	Yes			
CFDA 84.181	4,830					
CFDA 93.283	4,200					
CFDA 93.958	16,871					
CFDA 93.994	66,034					
	91,935					
KANABEC COUNTY		Yes	Yes			
CFDA 10.557	190,022					
CFDA 66.032	5,000					
CFDA 84.181	1,880					
	196,902					
KANDIYOHI COUNTY		Yes	Yes			
CFDA 10.557	820,295					
CFDA 84.181	1,880					
CFDA 93.197	2,000					
CFDA 93.283	4,200					
CFDA 93.919	6,300					
CFDA 93.994	61,824					
	896,499					
KOOCHICHING COUNTY		Yes	Yes			
CFDA 84.181	7,663					
CFDA 93.283	4,200					
CFDA 93.988	3,130					
CFDA 93.994	14,429					
	29,422					
KOOTASCA COMM ACTION INC		Yes				
CFDA 10.557	168,462					
LAKE COUNTY		Yes	Yes			
CFDA 10.557	79,079	103	103			
CI DA 10.557						
LE SUEUR COUNTY		Yes	Yes			
CFDA 93.994	36,807					
LINCOLN-LYON-MURRAY-PIPESTO		Yes	Yes			
CFDA 10.557	804,655					
CFDA 66.032	5,701					

State of Minnesota Office of the State Auditor Statewide Single Audit

Adminstering Agency		Audit		cutting lings	Grant
Entity CFDA Number	Total	Report Acceptable	Non- federal	Federal	Non- compliance
CFDA 84.181	1,220				
CFDA 93.283	855				
CFDA 93.919	4,480				
CFDA 93.994	53,111				
	870,022				
MCLEOD COUNTY		Yes	Yes		
CFDA 10.557	420,865				
CFDA 66.032	24,162				
CFDA 93.283	12,600				
CFDA 93.919	2,496				
CFDA 93.940	300				
CFDA 93.959	17,972				
CFDA 93.994	26,161				
	504,556				
MEEKER COUNTY		Yes	Yes		
CFDA 10.557	392,065				
CFDA 93.217	12,334				
CFDA 93.283	4,200				
CFDA 93.919	2,496				
CFDA 93.994	26,934				
	438,029				
MEEKER-MCLEOD-SIBLEY CHS		Yes			
CFDA 10.557	183,861				
CFDA 93.230	146,140				
CFDA 93.283	12,600				
CFDA 93.919	8,000				
CFDA 93.959	76,539				
CFDA 93.994	79,200				
	506,340				
MIGRANT HEALTH SERVICES		Yes	Yes		
CFDA 10.557	9,094				
MILLE LACS BAND OF CHIPPEWA II	NDIANS	Yes			
CFDA 10.557	16,448				
MILLE LACS COUNTY		Yes	Yes		
CFDA 10.557	352,983				
CFDA 93.283	2,345				
CFDA 93.919	1,890				
CFDA 93.958	8,846				

State of Minnesota Office of the State Auditor Statewide Single Audit

Adminstering Agency		Audit	Crosscutting Findings		Grant
Entity CFDA Number	Total	Report Acceptable	Non- federal	Federal	Non- compliance
CFDA 93.994	9,414				
=	375,478				
MN INSTITUTE OF PUBLIC HEALTH		Yes			
CFDA 93.399 =	14,474				
MN VALLEY ACTION COUNCIL		Yes			
CFDA 10.557 =	853,384				
MORRISON COUNTY		Yes	Yes		
CFDA 10.557	584,266				
CFDA 93.283	13,261				
CFDA 93.399	3,149				
CFDA 93.919	4,118				
CFDA 93.994	34,979				
	639,773				
MOWER COUNTY		Yes	Yes		
CFDA 10.557	547,082				
CFDA 84.181	2,280				
CFDA 93.283	4,200				
CFDA 93.919	2,520				
CFDA 93.994	49,199				
_	605,281				
MPLS MED RESEARCH FOUNDATION		Yes			
CFDA 93.977 =	19,461				
MULTI-COUNTY NURSING SERVICE		Yes	Yes		
CFDA 10.557	592,885				
CFDA 93.283	14,450				
CFDA 93.558	5,619				
CFDA 93.667	2,593				
CFDA 93.919	3,000				
CFDA 93.994	68,916				
	687,463				
NICOLLET COUNTY		Yes	Yes		
CFDA 10.557	298,010				
CFDA 10.561	11,813				
CFDA 93.919	3,000				
_	312,823				
NOBLES ROCK PUBLIC HEALTH		Yes			
CFDA 10.557	473,132	100			

Exhibit 4

(Continued)

State of Minnesota Office of the State Auditor Statewide Single Audit

Adminstering Agency		Audit	Crosscutting Findings		Grant
Entity CFDA Number	Total	Report Acceptable	Non- federal	Federal	Non- compliance
CFDA 84.181	660				
CFDA 93.283	8,400				
CFDA 93.919	3,360				
CFDA 93.994	36,062				
	521,614				
NORTH COUNTRY CHS		Yes			
CFDA 10.557	1,004,505				
CFDA 84.181	49,282				
CFDA 93.283	16,800				
CFDA 93.994	119,759				
	1,190,346				
OLMSTED COUNTY		Yes	Yes		
CFDA 10.557	1,209,972				
CFDA 66.032	38,567				
CFDA 84.181	11,730				
CFDA 93.919	5,432				
CFDA 93.959	46,429				
CFDA 93.991	5,000				
CFDA 93.994	133,801				
	1,450,931				
OTTER TAIL COUNTY		Yes	Yes		
CFDA 10.557	748,559				
CFDA 93.283	4,200				
CFDA 93.919	2,520				
CFDA 93.994	59,435				
	814,714				
PARK NICOLLET HEALTH SERVICES		Yes			
CFDA 93.994	1,365				
PINE COUNTY		Yes	Yes		
CFDA 10.557	395,677				
CFDA 93.994	39,174				
	434,851				
POLK COUNTY	_	Yes	Yes		
CFDA 10.557	636,038				
CFDA 84.181	3,872				
CFDA 93.283	4,200				
CFDA 93.399	2,964				
CFDA 93.919	9,219				
CFDA 93.994	47,496				
	703,789				

State of Minnesota Office of the State Auditor Statewide Single Audit

Adminstering Agency		Audit	Crosscutting Findings		Grant
Entity CFDA Number	Total	Report Acceptable	Non- federal	Federal	Non- compliance
POPE COUNTY		Yes	Yes		
CFDA 10.557	159,515				
QUIN COUNTY COMM HEALTH SE	ERVICE	Yes			
CFDA 10.557	1,147,948				
CFDA 84.181	7,100				
CFDA 93.919	3,000				
CFDA 93.959	23,287				
CFDA 93.994	59,423				
	1,240,758				
RAMSEY COUNTY		Yes	Yes		
CFDA 10.557	9,784,451				
CFDA 10.561	106,438				
CFDA 11.801	37,500				
CFDA 14.900	35,493				
CFDA 66.032	24,440				
CFDA 93.103	3,990				
CFDA 93.116	22,588				
CFDA 93.268	111,473				
CFDA 93.283	14,200				
CFDA 93.919	48,936				
CFDA 93.940	18,148				
CFDA 93.977	46,113				
CFDA 93.978	34,000				
CFDA 93.994	1,061,793				
CI DA 75.774	11,349,563				
RED LAKE BAND OF CHIPPEWA II	NDIANS	Yes	Yes	Yes	
CFDA 10.557	50,123				
REDWOOD COUNTY		Yes	Yes		
CFDA 10.557	279,927	103	108		
CFDA 10.537 CFDA 93.283	9,200				
CFDA 93.283 CFDA 93.919	2,683				
CFDA 93.919 CFDA 93.994	20,707				
CFDA 93.994	312,517				
REGION NINE DEVELOPMENT CO	MMISSION	Yes			
CFDA 16.579	262,529	_ 55			
RENVILLE COUNTY		Yes	Yes		
CFDA 10.557	315,092				
CFDA 93.919	3,998				

State of Minnesota Office of the State Auditor Statewide Single Audit

Adminstering Agency		Audit	Crosscutting Findings		Grant	
Entity CFDA Number	Total	Report Acceptable	Non- federal	Federal	Non- compliance	
CFDA 93.994	20,707					
	339,797					
RICE COUNTY		Yes	Yes			
CFDA 10.557	651,788					
CFDA 93.283	4,200					
CFDA 93.399	9,213					
CFDA 93.919	3,748					
CFDA 93.958	7,497					
CFDA 93.988	7,469					
CFDA 93.994	61,224					
	745,139					
SCOTT CARVER DAKOTA CO	MM ACT AGEN	Yes				
CFDA 10.557	730,121	105				
G1211 10.551						
SCOTT COUNTY		Yes	Yes			
CFDA 93.919	2,250					
CFDA 93.994	86,472					
	88,722					
SEMCAC INC		Yes				
CFDA 93.260	151,381					
SHERBURNE COUNTY		Yes	Yes			
CFDA 10.557	613,235					
CFDA 84.181	43,446					
CFDA 93.283	4,200					
CFDA 93.919	5,250					
CFDA 93.938	1,255					
CFDA 93.958	7,972					
CFDA 93.994	62,950					
	738,308					
SIBLEY COUNTY		Yes	Yes			
CFDA 10.557	292,695					
ST LOUIS COUNTY		Yes	Yes			
CFDA 10.557	1,767,919					
CFDA 66.032	16,024					
	1,783,943					
STEARNS COUNTY		Yes	Yes			
CFDA 10.557	1,427,783					
CFDA 84.181	4,580					

Exhibit 4 (Continued)

Adminstering Agency		Audit	Crosscutting Findings		Grant	
Entity CFDA Number	<u>Total</u>	Report Acceptable	Non- federal	Federal	Non- compliance	
CFDA 93.268	5,058					
CFDA 93.283	4,450					
CFDA 93.919	3,360					
CFDA 93.991	2,000					
CFDA 93.994	137,304					
	1,584,535					
STEELE COUNTY		Yes	Yes			
CFDA 10.557	452,795					
CFDA 84.181	1,223					
CFDA 93.283	14,200					
CFDA 93.919	1,260					
CFDA 93.994	23,240					
	492,718					
TODD COUNTY		Yes	Yes			
CFDA 10.557	358,337					
CFDA 93.399	1,659					
	359,996					
TRI-COUNTY ACTION PROGRAMS		Yes	Yes	Yes		
CFDA 93.778						
WABASHA COUNTY		Yes	Yes			
CFDA 10.557	253,105	105	1 40			
CFDA 84.181	1,000					
CFDA 93.283	4,200					
CFDA 93.919	5,625					
CFDA 93.994	20,929					
	284,859					
WADENA COUNTY		Yes	Yes			
CFDA 10.557	256,801					
CFDA 93.919	18,849					
CFDA 93.958	1,145					
	276,795					
WASECA COUNTY		Yes	Yes			
CFDA 10.557	1,346					
CFDA 84.181	2,530					
CFDA 93.283	4,200					
CFDA 93.994	22,780					
	30,856					
WASHINGTON COUNTY		Yes				
CFDA 10.557	910,262					
CFDA 66.032	21,242					
	153					

State of Minnesota Office of the State Auditor Statewide Single Audit

Adminstering Agency		Audit	Crosscutting Findings		Grant	
Entity CFDA Number	Total	Report Acceptable	Non- federal	Federal	Non- compliance	
CFDA 93.919	1,069					
CFDA 93.994	157,770					
	1,090,343					
WATONWAN COUNTY	<u> </u>	Yes	Yes			
CFDA 10.557	393,185					
CFDA 93.283	9,200					
CFDA 93.994	18,925					
	421,310					
WILKIN COUNTY		Yes	Yes			
CFDA 10.557	110,782					
CFDA 84.181	230					
CFDA 93.197	2,000					
CFDA 93.283	1,966					
	114,978					
WINONA COUNTY		Yes	Yes			
CFDA 10.557	471,717					
CFDA 84.181	4,480					
CFDA 93.940	4,554					
CFDA 93.994	53,003					
0.2.1. 90.99.	533,754					
WRIGHT COUNTY		Yes	Yes			
CFDA 84.181	8,546					
CFDA 93.283	4,200					
CFDA 93.919	4,450					
CFDA 93.994	95,393					
	112,589					
WRIGHT COUNTY COMMUNITY AC	CTION IN	Yes				
CFDA 10.557	760,124					
MN - DEPARTMENT OF HUMAN SERVI	ICES					
AITKIN COUNTY		Yes	Yes			
CFDA 10.561	18,141					
CFDA 93.136	5,120					
CFDA 93.556	55,231					
CFDA 93.558	172,109					
CFDA 93.645	5,783					
CFDA 93.658	156,681					
CFDA 93.667	219,832					
CFDA 93.674	1,871					
CFDA 93.958	947					
	635,715					
	151					

State of Minnesota Office of the State Auditor Statewide Single Audit

Adminstering Agency		Audit	Crosscutting Findings		Grant
Entity CFDA Number		Report Acceptable	Non- federal	Federal	Non- compliance
ANOKA COUNTY		Yes	Yes		
CFDA 10.561	83,838				
CFDA 93.556	191				
CFDA 93.558	2,263,164				
CFDA 93.645	90,281				
CFDA 93.652	14,119				
CFDA 93.658	1,178,816				
CFDA 93.667	2,464,887				
CFDA 93.674	29,234				
CFDA 93.958	22,728				
CFDA 93.959	81,100				
	6,228,358				
ARROWHEAD REG DEVELOP COMM		Yes			
CFDA 10.570	352,361				
CFDA 93.043	22,969				
CFDA 93.044	586,589				
CFDA 93.045	635,100				
CFDA 93.046	1,468				
CFDA 93.048	87,750				
	1,686,237				
BECKER COUNTY		Yes	Yes		
CFDA 10.561	74,133				
CFDA 93.556	66,667				
CFDA 93.558	398,690				
CFDA 93.603	16,523				
CFDA 93.658	394,240				
CFDA 93.667	443,277				
CFDA 93.674	17,001				
CFDA 93.958	53,719				
	1,464,250				
BELTRAMI COUNTY		Yes	Yes		
CFDA 10.561	70,728				
CFDA 93.556	253,302				
CFDA 93.558	622,469				
CFDA 93.645	21,193				
CFDA 93.658	1,477,430				
CFDA 93.667	687,986				
CFDA 93.674	8,314 3,141,422				
BENTON COUNTY		Yes	Yes		
CFDA 10.561	7,334				
CFDA 93.558	271,687				

Exhibit 4 (Continued)

Adminstering Agency		Audit	Crosscutting Findings		Grant
Entity CFDA Number	Total	Report Acceptable	Non- federal	Federal	Non- compliance
CFDA 93.584	1,227				
CFDA 93.645	14,113				
CFDA 93.658	93,762				
CFDA 93.667	356,791				
CFDA 93.674	5,783				
	750,697				
BLUE EARTH COUNTY		Yes	Yes		
CFDA 10.561	21,807				
CFDA 93.558	407,074				
CFDA 93.645	18,193				
CFDA 93.658	520,503				
CFDA 93.667	632,783				
CFDA 93.674	7,374				
CFDA 93.958	193,881				
	1,801,615				
BOIS FORTE RES BUS COMM		Yes	Yes		
CFDA 93.994	36,609	103	105		
CI DII 75.57					
BROWN COUNTY		Yes	Yes		
CFDA 10.561	9,469	103	103		
CFDA 93.558	51,790				
CFDA 93.643	1,185				
CFDA 93.645	10,692				
CFDA 93.658	236,550				
CFDA 93.667	329,562				
CFDA 93.674	5,737				
CFDA 93.958	25,336				
	670,321				
CARLTON COUNTY		Yes	Yes		
CFDA 10.561	8,686				
CFDA 93.558	406,108				
CFDA 93.645	13,874				
CFDA 93.658	342,696				
CFDA 93.667	448,643				
CFDA 93.674	22,100				
CFDA 93.958	10,060				
	1,252,167				
CARVER COUNTY		Yes	Yes		
CFDA 10.561	163				
CFDA 93.283	4,200				
CFDA 93.558	134,763				
CFDA 93.643	1,100				
	156				
	150				

State of Minnesota Office of the State Auditor Statewide Single Audit

Adminstering Agency Entity CFDA Number		Audit	Crosscutting Findings		Grant	
	Total	Report Acceptable	Non- federal	Federal	Non- compliance	
CFDA 93.645	17,319					
CFDA 93.658	246,414					
CFDA 93.667	443,505					
CFDA 93.674	7,700					
CFDA 93.958	4,400					
	859,564					
CASS COUNTY		Yes	Yes			
CFDA 10.561	14,909					
CFDA 93.235	17,843					
CFDA 93.556	103,785					
CFDA 93.558	231,016					
CFDA 93.645	10,585					
CFDA 93.658	618,101					
CFDA 93.667	401,980					
CFDA 93.674	18,311					
CFDA 93.958	134,449					
	1,550,979					
CHIPPEWA COUNTY		Yes	Yes			
CFDA 10.561	5,668					
CFDA 93.558	31,887					
CFDA 93.596	105,563					
CFDA 93.645	5,697					
CFDA 93.658	26,506					
CFDA 93.667	169,910					
CFDA 93.674	2,163					
CFDA 93.958	13,582					
	360,976					
CHISAGO COUNTY		Yes	Yes			
CFDA 10.561	11,027					
CFDA 93.558	192,307					
CFDA 93.645	13,942					
CFDA 93.658	232,474					
CFDA 93.667	365,135					
CFDA 93.674	16,060					
CFDA 93.958	25,285					
	856,230					
CITY OF MINNEAPOLIS		Yes	Yes	Yes		
CFDA 14.244	1,511,852					
CITY OF ST PAUL		Yes				
CFDA 93.585	107,271					

State of Minnesota Office of the State Auditor Statewide Single Audit

Adminstering Agency		Audit	Crosscutting Findings		Grant	
Entity CFDA Number	Total	Report Acceptable	Non- federal	Federal	Non- compliance	
CFDA 93.959	59,640					
	166,911					
CLAY COUNTY		Yes	Yes			
CFDA 10.561	92,598					
CFDA 93.044	4,327					
CFDA 93.150	57,390					
CFDA 93.283	1,200					
CFDA 93.558	933,626					
CFDA 93.645	18,715					
CFDA 93.658	477,738					
CFDA 93.667	613,266					
CFDA 93.674	9,698					
CFDA 93.919	6,000					
CFDA 93.994	80,286					
	2,294,844					
CLEARWATER COUNTY		Yes	Yes			
CFDA 10.561	11,219					
CFDA 93.556	34,799					
CFDA 93.558	85,990					
CFDA 93.645	3,713					
CFDA 93.658	172,935					
CFDA 93.667	148,364					
CFDA 93.674	3,363					
	460,383					
COOK COUNTY		Yes	Yes			
CFDA 10.561	506					
CFDA 93.558	7,875					
CFDA 93.643	1,426					
CFDA 93.645	9,467					
CFDA 93.658	34,940					
CFDA 93.667	46,884					
CFDA 93.674	1,742					
CFDA 93.958	1,702					
	104,542					
COTTONWOOD COUNTY		Yes	Yes			
CFDA 10.561	8,715					
CFDA 93.558	59,558					
CFDA 93.645	4,427					
CFDA 93.658	130,453					
CFDA 93.667	191,751					
CFDA 93.674	3,739					

State of Minnesota Office of the State Auditor Statewide Single Audit

Adminstering Agency		Audit	Crosscutting Findings		Grant	
Entity CFDA Number	Total	Report Acceptable	Non- federal	Federal	Non- compliance	
CFDA 93.958	22,057					
	420,700					
COUNTRYSIDE PUBLIC HEAL	TH SERVICE	Yes	Yes	Yes		
CFDA 93.197	13,835					
CFDA 93.919	12,672					
CFDA 93.994	58,979					
	85,486					
CROW WING COUNTY		Yes	Yes			
CFDA 10.561	28,443					
CFDA 93.556	214,191					
CFDA 93.558	416,636					
CFDA 93.596	926,013					
CFDA 93.643	6,395					
CFDA 93.645	13,556					
CFDA 93.658	500,418					
CFDA 93.667	723,140					
CFDA 93.674	20,597					
CFDA 93.958	7,045					
	2,856,434					
DAKOTA COUNTY		Yes	Yes			
CFDA 10.561	94,304					
CFDA 14.235	414,092					
CFDA 93.283	4,200					
CFDA 93.558	1,853,610					
CFDA 93.575 CFDA 93.576	5,000					
CFDA 93.576 CFDA 93.596	1,590 5,704,183					
CFDA 93.590 CFDA 93.603	1,792					
CFDA 93.645	83,551					
CFDA 93.658	503,071					
CFDA 93.667	2,472,952					
CFDA 93.674	15,574					
CFDA 93.958	29,707					
CFDA 93.959	59,212					
	11,242,838					
DODGE COUNTY		Yes	Yes			
CFDA 10.561	1,725					
CFDA 93.558	52,630					
CFDA 93.645	6,021					
CFDA 93.658	296,256					
CFDA 93.667	179,486					

State of Minnesota Office of the State Auditor Statewide Single Audit

Adminstering Agency		Audit	Crosscutting Findings		Grant	
Entity CFDA Number	Total	Report Acceptable	Non- federal	Federal	Non- compliance	
CFDA 93.674	3,660					
_	539,778					
DOUGLAS COUNTY		Yes	Yes			
CFDA 10.561	41,065					
CFDA 93.558	174,257					
CFDA 93.645	8,349					
CFDA 93.658	259,333					
CFDA 93.670	383,803					
CFDA 93.674	2,037					
CFDA 93.958	2,816					
CFDA 93.959	28,616					
_	900,276					
EAST CENTRAL REG DEVELOP COMM		Yes				
CFDA 10.570	78,892					
CFDA 93.043	5,136					
CFDA 93.044	197,293					
CFDA 93.045	171,334					
CFDA 93.046	4,413					
	457,068					
FILLMORE COUNTY		Yes	Yes			
CFDA 10.561	12,155	105	105			
CFDA 93.558	70,434					
CFDA 93.645	5,604					
CFDA 93.658	101,127					
CFDA 93.667	257,357					
CFDA 93.674	690					
-	447,367					
FOND DU LAC RESERVATION		Yes	Yes			
CFDA 93.958	184,763	103	103			
=	101,703					
FREEBORN COUNTY		Yes	Yes	Yes		
CFDA 10.561	6,964					
CFDA 93.556	236,350					
CFDA 93.558	286,980					
CFDA 93.645	17,412					
CFDA 93.658	227,182					
CFDA 93.667	497,311					
CFDA 93.674	6,656					
CFDA 93.958	2,679					
	1,281,534					

Exhibit 4 (Continued)

Adminstering Agency		Audit		cutting dings	Grant
Entity CFDA Number	Total	Report Acceptable	Non- federal	Federal	Non- compliance
GOODHUE COUNTY		Yes	Yes		
CFDA 10.561	5,793				
CFDA 93.558	199,684				
CFDA 93.645	16,402				
CFDA 93.658	190,354				
CFDA 93.667	444,175				
CFDA 93.674	16,845				
CFDA 93.919	2,520				
CFDA 93.958	1,570				
CFDA 93.959	72,513				
	949,856				
GRAND PORTAGE RESERVATION		Yes	Yes	Yes	
CFDA 93.658	103,346	105	105	105	
01211 70.000					
GRANT COUNTY		Yes	Yes		
CFDA 10.561	9,650				
CFDA 93.558	37,633				
CFDA 93.645	2,855				
CFDA 93.658	40,396				
CFDA 93.667	86,567				
CFDA 93.674	527				
CFDA 93.958	2,167				
	179,795				
HENNEPIN COUNTY		Yes			
CFDA 93.116	21,132				
CFDA 93.136	11,600				
CFDA 93.150	174,281				
CFDA 93.197	73,814				
CFDA 93.230	94,734				
CFDA 93.268	106,163				
CFDA 93.399	15,000				
CFDA 93.556	768,015				
CFDA 93.558	19,727,452				
CFDA 93.560	15,378				
CFDA 93.563	18,359,437				
CFDA 93.576	269,435				
CFDA 93.584	393,314				
CFDA 93.584	49,905				
CFDA 93.596	30,256,735				
CFDA 93.645	622,200				
CFDA 93.658	16,476,402				
CFDA 93.667	14,010,145				
CFDA 93.674	69,793				
	,				

State of Minnesota Office of the State Auditor Statewide Single Audit

Adminstering Agency		Audit	Crosscutting Findings		Grant	
Entity CFDA Number	Total	Report Acceptable	Non- federal	Federal	Non- compliance	
CFDA 93.778	12,135,364					
CFDA 93.940	225,222					
CFDA 93.958	396,764					
CFDA 93.959	57,668					
CFDA 93.991	2,277					
CFDA 93.994	753,022					
	115,085,252					
HOUSTON COUNTY		Yes	Yes			
CFDA 10.561	2,320					
CFDA 93.558	97,226					
CFDA 93.645	6,479					
CFDA 93.658	123,559					
CFDA 93.667	197,692					
CFDA 93.674	5,702					
	432,978					
HUBBARD COUNTY		Yes	Yes			
CFDA 10.561	41,359					
CFDA 84.181	3,995					
CFDA 93.556	72,487					
CFDA 93.558	146,671					
CFDA 93.643	3,766					
CFDA 93.645	6,004					
CFDA 93.658	73,580					
CFDA 93.667	230,078					
CFDA 93.674	13,469					
CFDA 93.958	929					
	592,338					
HUMAN SERV OF FARIBAULT		Yes	Yes			
CFDA 10.561	25,698					
CFDA 93.558	307,841					
CFDA 93.643	2,031					
CFDA 93.645	10,221					
CFDA 93.658	304,765					
CFDA 93.667	478,565					
CFDA 93.674	8,159					
CFDA 93.958	39,765 1,177,045					
		V				
INTERCULTURAL MUTUAL A		Yes				
CFDA 93.584	249,967					
CFDA 93.959	$\frac{9,000}{258,967}$					
	238,967					

Exhibit 4 (Continued)

Adminstering Agency		Audit	Crosscutting Findings		Grant
Entity CFDA Number	Total	Report Acceptable	Non- federal	Federal	Non- compliance
	_				
ISANTI COUNTY		Yes	Yes		
CFDA 10.561	14,581				
CFDA 93.558	195,868				
CFDA 93.645	25,214				
CFDA 93.658	341,441				
CFDA 93.667	291,679				
CFDA 93.674	7,438				
CFDA 93.958	89,873				
	966,094				
ISD 0281 ROBBINSDALE		Yes		Yes	
CFDA 15.130	3,006				
CFDA 93.938	2,556				
	5,562				
ISD 0625 ST PAUL		Yes			
CFDA 93.144	69,475				
CFDA 93.151	619				
CFDA 93.584	17,089				
CFDA 93.778	623,445				
	710,628				
ITASCA COUNTY		Yes	Yes		
CFDA 10.561	13,651				
CFDA 93.556	25,000				
CFDA 93.558	336,282				
CFDA 93.658	275,108				
CFDA 93.667	584,008				
CFDA 93.674	12,992				
CFDA 93.915	62,420				
	1,309,461				
JACKSON COUNTY		Yes	Yes		
CFDA 10.561	5,723				
CFDA 93.558	64,085				
CFDA 93.645	4,414				
CFDA 93.658	367,684				
CFDA 93.667	141,239				
CFDA 93.674	8,185				
CFDA 93.958	592				
	591,922				
KANABEC COUNTY	7.055	Yes	Yes		
CFDA 10.561	7,977				
CFDA 93.556	21,330				
CFDA 93.558	93,829				
CFDA 93.645	6,781				
	163				

Exhibit 4 (Continued)

Adminstering Agency		Audit	Crosscutting Findings		Grant
Entity CFDA Number	Total	Report Acceptable	Non- federal	Federal	Non- compliance
CFDA 93.658	47,904				
CFDA 93.667	173,400				
CFDA 93.674	4,748				
CFDA 93.958	1,722				
CFDA 93.959	50,352				
	408,043				
KANDIYOHI COUNTY		Yes	Yes		
CFDA 10.561	38,322				
CFDA 93.556	66,667				
CFDA 93.558	581,918				
CFDA 93.596	545,324				
CFDA 93.645	17,134				
CFDA 93.658	411,147				
CFDA 93.667	438,776				
CFDA 93.674	16,440				
CFDA 93.958	7,977				
	2,123,705				
KITTSON COUNTY		Yes	Yes		
CFDA 10.561	2,725				
CFDA 93.558	34,030				
CFDA 93.645	3,005				
CFDA 93.658	24,242				
CFDA 93.667	76,096				
CFDA 93.674	1,588				
	141,686				
KOOCHICHING COUNTY		Yes	Yes		
CFDA 10.561	18,192				
CFDA 93.558	131,592				
CFDA 93.645	5,910				
CFDA 93.658	240,048				
CFDA 93.667	241,510				
CFDA 93.674	5,836				
CFDA 93.958	11,267				
CFDA 93.959	41,615				
	695,970				
KOOTASCA COMM ACTION INC		Yes			
CFDA 93.563	5,393				
LAKE COUNTY		Yes	Yes		
CFDA 10.561	2,723				
CFDA 84.181	2,768				
CFDA 93.268	2,963				
	164				
	107				

Exhibit 4 (Continued)

Entity	Audit Report ceptable	Non- federal	Federal	Grant Non- compliance
CFDA 93.645 36,575 CFDA 93.667 147,785 CFDA 93.674 5,453 CFDA 93.958 25,815 316,753 LAKE OF THE WOODS COUNTY CFDA 10.561 1,598 CFDA 93.558 8,973 CFDA 93.645 2,723 CFDA 93.667 48,735 CFDA 93.674 1,039 63,068 LE SUEUR COUNTY CFDA 93.558 89,279 CFDA 93.651 5,680 CFDA 93.655 16,484 CFDA 93.658 208,738 CFDA 93.658 208,738 CFDA 93.674 2,682 CFDA 93.958 13,864 621,687 LIFETRACK RESOURCES CFDA 93.584 313,717 LINCOLN LYON MURRAY HUMAN SERVICE CFDA 93.558 13,955 CFDA 93.558 123,561				
CFDA 93.658 36,575 CFDA 93.667 147,785 CFDA 93.674 5,453 CFDA 93.958 25,815 316,753 LAKE OF THE WOODS COUNTY CFDA 10.561 1,598 CFDA 93.558 8,973 CFDA 93.645 2,723 CFDA 93.667 48,735 CFDA 93.674 1,039 CFDA 93.558 89,279 CFDA 93.575 16,484 CFDA 93.645 9,812 CFDA 93.658 208,738 CFDA 93.667 275,148 CFDA 93.674 2,682 CFDA 93.958 13,864 621,687 LIFETRACK RESOURCES CFDA 93.584 313,717 LINCOLN LYON MURRAY HUMAN SERVICE CFDA 93.558 13,955 CFDA 93.558 123,561				
CFDA 93.658 36,575 CFDA 93.667 147,785 CFDA 93.674 5,453 CFDA 93.958 25,815 316,753 LAKE OF THE WOODS COUNTY CFDA 10.561 1,598 CFDA 93.558 8,973 CFDA 93.645 2,723 CFDA 93.667 48,735 CFDA 93.674 1,039 63,068 LE SUEUR COUNTY CFDA 93.558 89,279 CFDA 93.575 16,484 CFDA 93.645 9,812 CFDA 93.658 208,738 CFDA 93.667 275,148 CFDA 93.958 13,864 621,687 LIFETRACK RESOURCES CFDA 93.584 313,717 LINCOLN LYON MURRAY HUMAN SERVICE CFDA 93.558 13,955 CFDA 93.558 123,561				
CFDA 93.667 147,785 CFDA 93.674 5,453 CFDA 93.958 25,815 316,753 LAKE OF THE WOODS COUNTY CFDA 10.561 1,598 CFDA 93.558 8,973 CFDA 93.645 2,723 CFDA 93.667 48,735 CFDA 93.674 1,039 63,068 LE SUEUR COUNTY CFDA 93.558 89,279 CFDA 93.575 16,484 CFDA 93.645 9,812 CFDA 93.658 208,738 CFDA 93.667 275,148 CFDA 93.674 2,682 CFDA 93.958 13,864 621,687 LIFETRACK RESOURCES CFDA 93.584 313,717 LINCOLN LYON MURRAY HUMAN SERVICE CFDA 93.558 123,561				
CFDA 93.674 5,453 CFDA 93.958 25,815 316,753 LAKE OF THE WOODS COUNTY CFDA 10.561 1,598 CFDA 93.558 8,973 CFDA 93.645 2,723 CFDA 93.667 48,735 CFDA 93.674 1,039 63,068 LE SUEUR COUNTY CFDA 10.561 5,680 CFDA 93.558 89,279 CFDA 93.575 16,484 CFDA 93.658 208,738 CFDA 93.658 208,738 CFDA 93.674 2,682 CFDA 93.958 13,864 621,687 LIFETRACK RESOURCES CFDA 93.584 LIFETRACK RESOURCES 313,717 LINCOLN LYON MURRAY HUMAN SERVICE CFDA 93.558 CFDA 93.558 123,561				
STATEST	•			
LAKE OF THE WOODS COUNTY CFDA 10.561	**			
CFDA 10.561 1,598 CFDA 93.558 8,973 CFDA 93.645 2,723 CFDA 93.667 48,735 CFDA 93.674 1,039 63,068 LE SUEUR COUNTY CFDA 10.561 5,680 CFDA 93.558 89,279 CFDA 93.645 9,812 CFDA 93.658 208,738 CFDA 93.667 275,148 CFDA 93.674 2,682 CFDA 93.958 13,864 621,687 LIFETRACK RESOURCES CFDA 93.584 313,717 LINCOLN LYON MURRAY HUMAN SERVICE CFDA 10.561 13,955 CFDA 93.558 123,561	**			
CFDA 10.561 1,598 CFDA 93.558 8,973 CFDA 93.645 2,723 CFDA 93.667 48,735 CFDA 93.674 1,039 63,068 LE SUEUR COUNTY CFDA 10.561 5,680 CFDA 93.558 89,279 CFDA 93.645 9,812 CFDA 93.658 208,738 CFDA 93.667 275,148 CFDA 93.674 2,682 CFDA 93.958 13,864 621,687 LIFETRACK RESOURCES CFDA 93.584 313,717 LINCOLN LYON MURRAY HUMAN SERVICE CFDA 10.561 13,955 CFDA 93.558 123,561	Vac	Yes		
CFDA 93.558 8,973 CFDA 93.645 2,723 CFDA 93.667 48,735 CFDA 93.674 1,039 63,068 LE SUEUR COUNTY CFDA 10.561 5,680 CFDA 93.558 89,279 CFDA 93.575 16,484 CFDA 93.645 9,812 CFDA 93.658 208,738 CFDA 93.667 275,148 CFDA 93.674 2,682 CFDA 93.958 13,864 621,687 LIFETRACK RESOURCES CFDA 93.584 313,717 LINCOLN LYON MURRAY HUMAN SERVICE CFDA 10.561 13,955 CFDA 93.558 123,561	Yes	108		
CFDA 93.645 2,723 CFDA 93.667 48,735 CFDA 93.674 1,039 63,068 LE SUEUR COUNTY CFDA 10.561 5,680 CFDA 93.558 89,279 CFDA 93.575 16,484 CFDA 93.645 9,812 CFDA 93.658 208,738 CFDA 93.667 275,148 CFDA 93.674 2,682 CFDA 93.958 13,864 621,687 LIFETRACK RESOURCES CFDA 93.584 313,717 LINCOLN LYON MURRAY HUMAN SERVICE CFDA 10.561 13,955 CFDA 93.558 123,561				
CFDA 93.667 48,735 CFDA 93.674 1,039 63,068 LE SUEUR COUNTY CFDA 10.561 5,680 CFDA 93.558 89,279 CFDA 93.575 16,484 CFDA 93.645 9,812 CFDA 93.658 208,738 CFDA 93.667 275,148 CFDA 93.674 2,682 CFDA 93.958 13,864 621,687 LIFETRACK RESOURCES CFDA 93.584 313,717 LINCOLN LYON MURRAY HUMAN SERVICE CFDA 10.561 13,955 CFDA 93.558 123,561				
CFDA 93.674 1,039 / 63,068 LE SUEUR COUNTY CFDA 10.561 5,680 / 5,680 / 5,680 / 5,680 / 670 CFDA 93.558 89,279 / 6,890 / 7,99				
LE SUEUR COUNTY CFDA 10.561 5,680 CFDA 93.558 89,279 CFDA 93.575 16,484 CFDA 93.645 9,812 CFDA 93.658 208,738 CFDA 93.667 275,148 CFDA 93.674 2,682 CFDA 93.958 13,864 621,687 LIFETRACK RESOURCES CFDA 93.584 313,717 LINCOLN LYON MURRAY HUMAN SERVICE CFDA 10.561 13,955 CFDA 93.558 123,561				
LE SUEUR COUNTY CFDA 10.561				
CFDA 10.561 5,680 CFDA 93.558 89,279 CFDA 93.575 16,484 CFDA 93.645 9,812 CFDA 93.658 208,738 CFDA 93.667 275,148 CFDA 93.674 2,682 CFDA 93.958 13,864 621,687 LIFETRACK RESOURCES CFDA 93.584 313,717 LINCOLN LYON MURRAY HUMAN SERVICE CFDA 10.561 13,955 CFDA 93.558 123,561				
CFDA 93.558 89,279 CFDA 93.575 16,484 CFDA 93.645 9,812 CFDA 93.658 208,738 CFDA 93.667 275,148 CFDA 93.674 2,682 CFDA 93.958 13,864 621,687 LIFETRACK RESOURCES CFDA 93.584 313,717 LINCOLN LYON MURRAY HUMAN SERVICE CFDA 10.561 13,955 CFDA 93.558 123,561	Yes	Yes		
CFDA 93.575 16,484 CFDA 93.645 9,812 CFDA 93.658 208,738 CFDA 93.667 275,148 CFDA 93.674 2,682 CFDA 93.958 13,864 621,687 LIFETRACK RESOURCES CFDA 93.584 313,717 LINCOLN LYON MURRAY HUMAN SERVICE CFDA 10.561 13,955 CFDA 93.558 123,561				
CFDA 93.645 9,812 CFDA 93.658 208,738 CFDA 93.667 275,148 CFDA 93.674 2,682 CFDA 93.958 13,864 621,687 LIFETRACK RESOURCES CFDA 93.584 313,717 LINCOLN LYON MURRAY HUMAN SERVICE CFDA 10.561 13,955 CFDA 93.558 123,561				
CFDA 93.658 CFDA 93.667 CFDA 93.667 CFDA 93.674 CFDA 93.958 LIFETRACK RESOURCES CFDA 93.584 LINCOLN LYON MURRAY HUMAN SERVICE CFDA 10.561 CFDA 93.558 123,561				
CFDA 93.667 275,148 CFDA 93.674 2,682 CFDA 93.958 13,864 621,687 LIFETRACK RESOURCES CFDA 93.584 313,717 LINCOLN LYON MURRAY HUMAN SERVICE CFDA 10.561 13,955 CFDA 93.558 123,561				
CFDA 93.674 2,682 CFDA 93.958 13,864 621,687 LIFETRACK RESOURCES CFDA 93.584 313,717 LINCOLN LYON MURRAY HUMAN SERVICE CFDA 10.561 13,955 CFDA 93.558 123,561				
CFDA 93.958 13,864 621,687 LIFETRACK RESOURCES CFDA 93.584 313,717 LINCOLN LYON MURRAY HUMAN SERVICE CFDA 10.561 13,955 CFDA 93.558 123,561				
LIFETRACK RESOURCES CFDA 93.584 LINCOLN LYON MURRAY HUMAN SERVICE CFDA 10.561 CFDA 93.558 123,561				
LIFETRACK RESOURCES CFDA 93.584 LINCOLN LYON MURRAY HUMAN SERVICE CFDA 10.561 CFDA 93.558 123,561				
CFDA 93.584 313,717 LINCOLN LYON MURRAY HUMAN SERVICE CFDA 10.561 13,955 CFDA 93.558 123,561				
LINCOLN LYON MURRAY HUMAN SERVICE CFDA 10.561 13,955 CFDA 93.558 123,561	Yes			
CFDA 10.561 13,955 CFDA 93.558 123,561				
CFDA 10.561 13,955 CFDA 93.558 123,561				
CFDA 93.558 123,561	Yes	Yes		
CFDA 93.596 438,807				
OTT 1 00 515				
CFDA 93.645 12,197				
CFDA 93.658 124,569				
CFDA 93.667 531,770				
CFDA 93.674 19,558				
1,264,417				
LUTHERAN SOCIAL SERVICE OF MN				
CFDA 10.570 125,139	Yes			
CFDA 93.044 14,062	Yes			
CFDA 93.045 230,775	Yes			
CFDA 93.584 82,364	Yes			
CFDA 93.658 159,427	Yes			
165	Yes			

Exhibit 4 (Continued)

Entity Total Report Acceptable Non-federal Non-federal Non-compliance CFDA 93.670 52.534 57.331 721.632 *** *** *** ** *** ** <th>Adminstering Agency</th> <th></th> <th>Audit</th> <th colspan="2">Crosscutting Findings</th> <th colspan="2">Grant</th>	Adminstering Agency		Audit	Crosscutting Findings		Grant	
CFDA 93.559 57.331 MAHNOMEN COUNTY Yes Yes CFDA 10.561 3.852 CPDA 93.556 42.943 CPDA 93.558 29.784 CFDA 93.558 4.366 CFDA 93.645 4.366 4.366 CFDA 93.658 71.221 CFDA 93.658 71.221 CFDA 93.674 477 CFDA 93.674 477 477 CFDA 93.674 477 477 CFDA 93.658 22.500 268.353 A8 22.500 268.353 A8 22.500 268.353 A8 A8 44.07 CFDA 93.658 60.431 CFDA 93.658 60.431 CFDA 93.658 60.431 CFDA 93.658 60.431 CFDA 93.667 120.112 48.75 245.086 A8	Entity	Total	Report		Federal	Non-	
T21.632 Yes Yes Yes Yes CFDA 10.561 3.852 CFDA 93.556 42.943 CFDA 93.556 42.943 CFDA 93.558 29.784 4.366 CFDA 93.645 4.366 CFDA 93.658 71.221 CFDA 93.667 93.210 CFDA 93.674 477 CFDA 93.674 477 CFDA 93.958 22.500 268.353	CFDA 93.670	52,534					
MAHNOMEN COUNTY	CFDA 93.959						
CFDA 10.561 3.882 CFDA 93.556 42.943 CFDA 93.558 29.784 CFDA 93.645 4.366 CFDA 93.658 71.221 CFDA 93.667 93.210 CFDA 93.674 477 CFDA 93.958 22.500 268.353 22.500 MARSHALL COUNTY Yes CFDA 10.561 14.407 CFDA 93.658 66.431 CFDA 93.658 41.699 CFDA 93.667 120.112 CFDA 93.667 120.112 CFDA 93.667 120.112 CFDA 93.667 120.112 CFDA 93.668 14.090 CFDA 93.658 159.303 CFDA 93.658 140.905 CFDA 93.658 140.905 CFDA 93.667 358.874 CFDA 93.674 848 CFDA 93.674 848 CFDA 93.674 848 CFDA 93.674 848 CFDA 93.675 358.874 CFDA 93.676 246.036 CFDA 93.675 246.036 CFDA 93.676 246.036		721,632					
CFDA 93.556 42,943 CFDA 93.558 29,784 CFDA 93.645 4,366 CFDA 93.667 93,210 CFDA 93.674 477 CFDA 93.958 22,500 268,353 447 CFDA 93.58 22,500 CFDA 10.561 14,407 CFDA 93.58 60,431 CFDA 93.645 3,562 CFDA 93.658 41,699 CFDA 93.667 120,112 CFDA 93.667 120,112 CFDA 93.674 4,875 245.086 Yes MCLEOD COUNTY Yes CFDA 93.645 9,626 CFDA 93.658 140,905 CFDA 93.658 140,905 CFDA 93.667 358,874 CFDA 93.674 848 CFDA 93.674 848 CFDA 93.58 155,381 CFDA 93.58 155,381 CFDA 93.658 50,829 CFDA 93.658 50,829 CFDA 93.674 7,245 CFDA 93.674 7,245 CFDA 93.674 7,245 CF			Yes	Yes			
CFDA 93.558 29,784 CFDA 93.645 4,366 CFDA 93.658 71,221 CFDA 93.667 93,210 CFDA 93.674 477 CFDA 93.958 22,500 268.353 Yes MARSHALL COUNTY Yes CFDA 10.561 14,407 CFDA 93.658 60,431 CFDA 93.658 41,699 CFDA 93.667 120,112 CFDA 93.674 4,875 245.086 Yes MCLEOD COUNTY Yes CFDA 93.674 4,875 245.086 Yes MCLEOD COUNTY Yes CFDA 93.658 140,905 CFDA 93.658 140,905 CFDA 93.658 140,905 CFDA 93.667 358,874 CFDA 93.674 848 CFDA 93.958 360 699.213 Yes MEEKER COUNTY Yes CFDA 93.658 155,381 CFDA 93.658 50,829 CFDA 93.659 246.036 CFDA 93.674 7,							
CFDA 93.645 4,366 CFDA 93.658 71,221 CFDA 93.667 93.210 CFDA 93.674 477 CFDA 93.958 22,500 208,353 228,353 MARSHALL COUNTY Yes Yes CFDA 10.561 14,407 CFDA 93.558 60,431 CFDA 93.658 41,699 CFDA 93.658 41,699 CFDA 93.667 120,112 CFDA 93.674 4,875 245.086 4,875 4,8							
CFDA 93.658 71,221 CFDA 93.667 93,210 CFDA 93.674 477 CFDA 93.958 22,500 268,353 22,500 MARSHALL COUNTY Yes CFDA 10,561 14,407 CFDA 93.558 60,431 CFDA 93.658 41,699 CFDA 93.667 120,112 CFDA 93.674 4,875 245,086 Yes MCLEOD COUNTY Yes CFDA 93.558 159,303 CFDA 93.658 140,905 CFDA 93.658 140,905 CFDA 93.667 358,874 CFDA 93.674 848 CFDA 93.674 848 CFDA 93.674 848 CFDA 93.558 360 699,213 MEEKER COUNTY Yes CFDA 93.658 155,381 CFDA 93.667 246,036 CFDA 93.667 246,036 CFDA 93.667 246,036 CFDA 93.667 246,036 CFDA 93.674 7,245 CFDA 93.674 7,245 CFDA 93.675							
CFDA 93.667 93.210 CFDA 93.674 477 CFDA 93.958 22,500 268.353 22,500 MARSHALL COUNTY Yes CFDA 10.561 14,407 CFDA 93.558 60,431 CFDA 93.6645 3,562 CFDA 93.667 120,112 CFDA 93.674 4,875 245.086 Yes MCLEOD COUNTY Yes CFDA 93.578 159,303 CFDA 93.581 159,303 CFDA 93.645 9,626 CFDA 93.658 140,905 CFDA 93.667 358,874 CFDA 93.667 358,874 CFDA 93.667 358,874 CFDA 93.667 358,874 CFDA 93.667 38,874 CFDA 93.674 848 CFDA 93.674 848 CFDA 93.558 155,381 CFDA 93.658 155,381 CFDA 93.645 3,617 CFDA 93.667 246,036 CFDA 93.674 7,245 CFDA 93.674 7,245 CFDA 93.674 7,245							
CFDA 93.674 477 CFDA 93.958 22,500 228,353 *** MARSHALL COUNTY Yes CFDA 10.561 14,407 CFDA 93.558 60,431 CFDA 93.658 41,699 CFDA 93.667 120,112 CFDA 93.674 4,875 245,086 MCLEOD COUNTY Yes CFDA 10.561 29,297 CFDA 93.658 159,303 CFDA 93.658 140,905 CFDA 93.658 140,905 CFDA 93.674 848 CFDA 93.674 848 CFDA 93.574 848 CFDA 93.575 360 699,213 Yes MEEKER COUNTY Yes CFDA 93.58 155,381 CFDA 93.658 50,829 CFDA 93.667 246,036 CFDA 93.674 7,245 CFDA 93.667 36,034 CFDA 93.674 7,245 CFDA 93.675 36,034 CFDA 93.674 7,245 CFDA 93.674 7,245 CFDA 93.959 36,							
CFDA 93.958 22,500 268,353 MARSHALL COUNTY Yes Yes CFDA 10.561 14,407 CFDA 93.558 60,431 CFDA 93.645 3,562 CFDA 93.667 120,112 CFDA 93.667 Yes Yes CFDA 10.561 29,297 CFDA 93.558 159,303 CFDA 93.645 9,626 CFDA 93.667 358,874 CFDA 93.674 848 CFDA 93.558 155,381 CFDA 93.651 70.019 CFDA 93.658 50.829 CFDA 93.667 246,036 CFDA 93.667 246,036 CFDA 93.674 7,245 CFDA 93.674 7,245 CFDA 93.667 246,0		93,210					
MARSHALL COUNTY	CFDA 93.674	477					
MARSHALL COUNTY Yes Yes CFDA 10.561 14,407 CFDA 93.558 60,431 CFDA 93.645 3,562 CFDA 93.658 41,699 CFDA 93.667 120,112 CFDA 93.674 4,875 CFDA 93.674 4,875 245,086 MCLEOD COUNTY Yes Yes CFDA 10.561 29,297 CFDA 93.558 159,303 CFDA 93.645 9,626 CFDA 93.665 140,905 CFDA 93.667 358,874 CFDA 93.667 358,874 CFDA 93.674 848 48 48 CFDA 93.674 848 48 <td< td=""><td>CFDA 93.958</td><td>22,500</td><td></td><td></td><td></td><td></td></td<>	CFDA 93.958	22,500					
CFDA 10.561 14,407 CFDA 93.558 60,431 CFDA 93.655 3,562 CFDA 93.658 41,699 CFDA 93.667 120,112 CFDA 93.674 4,875 245,086 Yes MCLEOD COUNTY Yes CFDA 10.561 29,297 CFDA 93.558 159,303 CFDA 93.645 9,626 CFDA 93.658 140,905 CFDA 93.667 358,874 CFDA 93.674 848 CFDA 93.674 848 CFDA 93.675 360 699,213 Yes MEEKER COUNTY Yes Yes CFDA 10.561 70,019 Yes CFDA 93.658 155,381 Yes CFDA 93.645 3,617 Yes CFDA 93.658 50,829 Yes CFDA 93.667 246,036 Yes CFDA 93.674 7,245 Yes CFDA 93.959 36,034 569,161 MID-MINNESOTA DEVELOPMENT COMM Yes Yes CFDA 93.043 9,200		268,353					
CFDA 93.558 60,431 CFDA 93.645 3,562 CFDA 93.658 41,699 CFDA 93.667 120,112 CFDA 93.674 4,875 245,086 245,086 MCLEOD COUNTY Yes Yes CFDA 10.561 29,297 CFDA 93.558 159,303 CFDA 93.645 9,626 140,905 140,905 CFDA 93.658 140,905 140,905 140,905 CFDA 93.674 848 140,905 140,905 140,905 CFDA 93.674 848 140,905 <			Yes	Yes			
CFDA 93.645 3,562 CFDA 93.658 41,699 CFDA 93.667 120,112 CFDA 93.674 4,875 245,086 245,086 MCLEOD COUNTY Yes Yes CFDA 10.561 29,297 CFDA 93.558 159,303 CFDA 93.658 140,905 CFDA 93.6658 140,905 CFDA 93.667 358,874 CFDA 93.674 848 48 48 CFDA 93.958 360 699,213 MEEKER COUNTY Yes Yes CFDA 10.561 70,019 70,019 CFDA 93.558 155,381 155,381 CFDA 93.645 3,617 70,019 CFDA 93.658 50,829 70,019 CFDA 93.658 50,829 70,019 CFDA 93.667 246,036 72,245 CFDA 93.674 7,245 72 CFDA 93.959 36,034 569,161 MID-MINNESOTA DEVELOPMENT COMM Yes Yes CFDA 93.043 9,200							
CFDA 93.658 41,699 CFDA 93.667 120,112 CFDA 93.674 4,875 245,086 MCLEOD COUNTY Yes CFDA 10.561 29,297 CFDA 93.558 159,303 CFDA 93.645 9,626 CFDA 93.667 358,874 CFDA 93.674 848 CFDA 93.958 360 699,213 MEEKER COUNTY Yes CFDA 93.558 155,381 CFDA 93.645 3,617 CFDA 93.658 50,829 CFDA 93.658 50,829 CFDA 93.667 246,036 CFDA 93.674 7,245 CFDA 93.959 36,034 MID-MINNESOTA DEVELOPMENT COMM Yes Yes CFDA 93.043 9,200							
CFDA 93.667 120,112 CFDA 93.674 4,875 245,086 245,086 MCLEOD COUNTY Yes CFDA 10.561 29,297 CFDA 93.558 159,303 CFDA 93.645 9,626 CFDA 93.658 140,905 CFDA 93.667 358,874 CFDA 93.674 848 CFDA 93.958 360 699,213 70,019 MEEKER COUNTY Yes CFDA 10.561 70,019 CFDA 93.658 155,381 CFDA 93.645 3,617 CFDA 93.667 246,036 CFDA 93.674 7,245 CFDA 93.675 246,036 CFDA 93.674 7,245 CFDA 93.959 36,034 569,161 MID-MINNESOTA DEVELOPMENT COMM Yes Yes CFDA 10.570 104,361 7,200 CFDA 93.043 9,200 104,361	CFDA 93.645						
CFDA 93.674 4,875 / 245,086 MCLEOD COUNTY Yes Yes CFDA 10.561 29,297 / CFDA 93.558 159,303 / CFDA 93.645 9,626 / CFDA 93.658 140,905 / CFDA 93.667 358,874 / CFDA 93.667 358,874 / CFDA 93.674 848 / CFDA 93.674 848 / CFDA 93.958 360 / CFDA 93.958 360 / CFDA 93.958 360 / CFDA 93.558 155,381 / CFDA 93.658 155,381 / CFDA 93.645 3,617 / CFDA 93.658 50,829 / CFDA 93.667 246,036 / CFDA 93.674 7,245 / CFDA 93.674 7,245 / CFDA 93.959 36,034 / 569,161 MID-MINNESOTA DEVELOPMENT COMM CFDA 93.043 Yes Yes Yes MID-MINNESOTA DEVELOPMENT COMM CFDA 93.043 Yes Yes	CFDA 93.658	41,699					
MCLEOD COUNTY	CFDA 93.667	120,112					
MCLEOD COUNTY Yes Yes CFDA 10.561 29,297 CFDA 93.558 159,303 CFDA 93.645 9,626 60 CFDA 93.658 140,905 60 CFDA 93.667 358,874 60 CFDA 93.674 848 848 CFDA 93.958 360 699,213 MEEKER COUNTY Yes Yes CFDA 93.558 155,381 70,019 CFDA 93.645 3,617 70,019 CFDA 93.658 50,829 70 CFDA 93.667 246,036 7,245 CFDA 93.674 7,245 7,245 CFDA 93.959 36,034 569,161 MID-MINNESOTA DEVELOPMENT COMM Yes Yes CFDA 10.570 104,361 7,245 CFDA 93.043 9,200	CFDA 93.674	4,875					
CFDA 10.561 29,297 CFDA 93.558 159,303 CFDA 93.645 9,626 CFDA 93.658 140,905 CFDA 93.667 358,874 CFDA 93.674 848 CFDA 93.958 360 699,213 MEEKER COUNTY Yes Yes CFDA 93.558 155,381 CFDA 93.645 3,617 CFDA 93.658 50,829 CFDA 93.667 246,036 CFDA 93.694 7,245 CFDA 93.695 36,034 CFDA 93.959 36,034 MID-MINNESOTA DEVELOPMENT COMM Yes Yes CFDA 93.043 9,200		245,086					
CFDA 93.558 159,303 CFDA 93.645 9,626 CFDA 93.658 140,905 CFDA 93.667 358,874 CFDA 93.958 360 699,213 MEEKER COUNTY Yes Yes CFDA 10.561 70,019 CFDA 93.558 155,381 CFDA 93.645 3,617 CFDA 93.658 50,829 CFDA 93.667 246,036 CFDA 93.674 7,245 CFDA 93.959 36,034 569,161 MID-MINNESOTA DEVELOPMENT COMM Yes Yes CFDA 10.570 104,361 CFDA 93.043 9,200	MCLEOD COUNTY		Yes	Yes			
CFDA 93.645 9,626 CFDA 93.658 140,905 CFDA 93.667 358,874 CFDA 93.674 848 CFDA 93.958 360 699,213 MEEKER COUNTY Yes Yes CFDA 10.561 70,019 CFDA 93.558 155,381 CFDA 93.645 3,617 CFDA 93.658 50,829 CFDA 93.667 246,036 CFDA 93.674 7,245 CFDA 93.959 36,034 569,161 MID-MINNESOTA DEVELOPMENT COMM Yes Yes CFDA 93.043 9,200	CFDA 10.561	29,297					
CFDA 93.658 140,905 CFDA 93.667 358,874 CFDA 93.958 360	CFDA 93.558	159,303					
CFDA 93.667 358,874 CFDA 93.674 848 CFDA 93.958 360 699,213 699,213 MEEKER COUNTY Yes CFDA 10.561 70,019 CFDA 93.558 155,381 CFDA 93.645 3,617 CFDA 93.658 50,829 CFDA 93.667 246,036 CFDA 93.674 7,245 CFDA 93.959 36,034 569,161 MID-MINNESOTA DEVELOPMENT COMM Yes Yes CFDA 10.570 104,361 CFDA 93.043 9,200	CFDA 93.645	9,626					
CFDA 93.674 848 CFDA 93.958 360 699,213 MEEKER COUNTY Yes CFDA 10.561 70,019 CFDA 93.558 155,381 CFDA 93.645 3,617 CFDA 93.658 50,829 CFDA 93.667 246,036 CFDA 93.674 7,245 CFDA 93.959 36,034 569,161 Yes MID-MINNESOTA DEVELOPMENT COMM Yes CFDA 93.043 9,200	CFDA 93.658	140,905					
CFDA 93.958 360 699,213 MEEKER COUNTY Yes Yes CFDA 10.561 70,019 70,019 CFDA 93.558 155,381 70,019 CFDA 93.645 3,617 70,019 CFDA 93.658 50,829 70,019 CFDA 93.667 246,036 70,019 CFDA 93.674 7,245 70,019 CFDA 93.959 36,034 70,019 MID-MINNESOTA DEVELOPMENT COMM Yes Yes CFDA 10.570 104,361 70,019 CFDA 93.043 9,200	CFDA 93.667	358,874					
MEEKER COUNTY Yes Yes	CFDA 93.674	848					
MEEKER COUNTY CFDA 10.561 CFDA 93.558 CFDA 93.645 CFDA 93.658 CFDA 93.667 CFDA 93.667 CFDA 93.674 CFDA 93.959 MID-MINNESOTA DEVELOPMENT COMM The second of the s	CFDA 93.958	360					
CFDA 10.561 70,019 CFDA 93.558 155,381 CFDA 93.645 3,617 CFDA 93.658 50,829 CFDA 93.667 246,036 CFDA 93.674 7,245 CFDA 93.959 36,034 569,161 MID-MINNESOTA DEVELOPMENT COMM Yes Yes CFDA 10.570 104,361 CFDA 93.043 9,200		699,213					
CFDA 93.558 155,381 CFDA 93.645 3,617 CFDA 93.658 50,829 CFDA 93.667 246,036 CFDA 93.674 7,245 CFDA 93.959 36,034 569,161 MID-MINNESOTA DEVELOPMENT COMM Yes Yes CFDA 10.570 104,361 CFDA 93.043 9,200	MEEKER COUNTY		Yes	Yes			
$ \begin{array}{cccccccccccccccccccccccccccccccccccc$	CFDA 10.561	70,019					
$ \begin{array}{cccccccccccccccccccccccccccccccccccc$	CFDA 93.558	155,381					
CFDA 93.667 CFDA 93.674 CFDA 93.959 MID-MINNESOTA DEVELOPMENT COMM CFDA 10.570 CFDA 93.043 Per Service Servi	CFDA 93.645	3,617					
CFDA 93.674 CFDA 93.959 36,034 569,161 MID-MINNESOTA DEVELOPMENT COMM CFDA 10.570 CFDA 93.043 9,200 7,245 Yes Yes	CFDA 93.658	50,829					
CFDA 93.959 36,034/569,161 MID-MINNESOTA DEVELOPMENT COMM Yes Yes CFDA 10.570 104,361 CFDA 93.043 9,200	CFDA 93.667	246,036					
569,161 MID-MINNESOTA DEVELOPMENT COMM Yes Yes CFDA 10.570 104,361 104,361 CFDA 93.043 9,200	CFDA 93.674	7,245					
MID-MINNESOTA DEVELOPMENT COMM Yes Yes CFDA 10.570 104,361 CFDA 93.043 9,200	CFDA 93.959	36,034					
CFDA 10.570 104,361 CFDA 93.043 9,200		569,161					
CFDA 93.043 9,200	MID-MINNESOTA DEVELOPMENT CO	OMM	Yes	Yes			
	CFDA 10.570	104,361					
166	CFDA 93.043	9,200					
		166					

Exhibit 4 (Continued)

Adminstering Agency Entity CFDA Number		Audit	Crosscutting Findings		Grant
	Total	Report Acceptable	Non- federal	Federal	Non- compliance
CFDA 93.044	118,463				
CFDA 93.045	240,168				
	472,192				
MIGRANT HEALTH SERVICES		Yes	Yes		
CFDA 93.959	70,594				
MILLE LACS BAND OF CHIPPEWA IN	DIANS	Yes			
CFDA 93.958	50,987				
MILLE LACS COUNTY		Yes	Yes		
CFDA 10.561	11,304				
CFDA 93.558	199,799				
CFDA 93.645	8,965				
CFDA 93.658	369,278				
CFDA 93.667	315,482				
CFDA 93.674	5,778 910,606				
MN INSTITUTE OF PUBLIC HEALTH		Yes			
CFDA 93.959	622,145				
MORRISON COUNTY		Yes	Yes		
CFDA 10.561	11,061				
CFDA 84.181	8,720				
CFDA 93.558	256,241				
CFDA 93.645	8,284				
CFDA 93.658	167,296				
CFDA 93.667	417,734				
CFDA 93.674	6,020				
CFDA 93.958	2,538				
CFDA 93.959	28,962 906,856				
MOWER COUNTY		Yes	Yes		
CFDA 10.561	16,643				
CFDA 93.558	360,997				
CFDA 93.561	26,787				
CFDA 93.645	16,113				
CFDA 93.658	78,031				
CFDA 93.667	534,295				
CFDA 93.674	2,574				
CFDA 93.958	1,999				
	1,037,439				
	1.77				

Exhibit 4 (Continued)

Adminstering Agency		Audit	Crosscutting Findings		Grant
Entity CFDA Number	Total	Report Acceptable	Non- federal	Federal	Non- compliance
MPLS YOUTH COORDINATING BD		Yes			
CFDA 93.563	122,931	105			
0.211 /3.003					
NICOLLET COUNTY		Yes	Yes		
CFDA 84.181	3,254				
CFDA 93.558	142,962				
CFDA 93.584	162				
CFDA 93.643	3,214				
CFDA 93.645	24,967				
CFDA 93.658	29,245				
CFDA 93.667	285,362				
CFDA 93.674	4,709				
CFDA 93.958	2,522				
	496,397				
NOBLES COUNTY		Yes	Yes		
CFDA 10.561	3,705	105	105		
CFDA 93.558	157,579				
CFDA 93.643	1,831				
CFDA 93.645	3,837				
CFDA 93.658	64,452				
CFDA 93.667	254,897				
	4,147				
CFDA 93.674					
CFDA 93.958	1,319 491,767				
NODALLY GOVERNMY	491,707	**	• •		
NORMAN COUNTY	7.707	Yes	Yes		
CFDA 10.561	7,707				
CFDA 93.558	40,334				
CFDA 93.645	3,599				
CFDA 93.658	47,101				
CFDA 93.667	117,204				
CFDA 93.674	593				
	216,538				
NW REG DEVELOP COMM		Yes			
CFDA 10.570	94,896				
CFDA 93.043	8,428				
CFDA 93.044	236,509				
CFDA 93.045	171,679				
CFDA 93.048	4,199				
CFDA 93.779	2,200				
	517,911				
OLMSTED COUNTY		Yes	Yes		
CFDA 10.551	43,367				
	168				

Exhibit 4 (Continued)

Adminstering Agency		Audit	Crosscutting Findings		Grant	
Entity CFDA Number	Total	Report Acceptable	Non- federal	Federal	Non- compliance	
CFDA 10.561	40,592					
CFDA 14.231	166,986					
CFDA 93.556	49,993					
CFDA 93.558	980,617					
CFDA 93.568	502,043					
CFDA 93.569	94,034					
CFDA 93.575	12,161					
CFDA 93.596	2,707,332					
CFDA 93.603	11,984					
CFDA 93.645	47,479					
CFDA 93.658	763,495					
CFDA 93.667	1,334,333					
CFDA 93.674	26,616					
CFDA 93.958	61,073					
	6,842,105					
OTTER TAIL COUNTY		Yes	Yes			
CFDA 10.561	44,115					
CFDA 93.558	489,451					
CFDA 93.643	4,500					
CFDA 93.645	15,543					
CFDA 93.658	419,697					
CFDA 93.667	723,758					
CFDA 93.674	14,836					
CFDA 93.917	120					
CFDA 93.958	15,755					
	1,727,775					
PACER CENTER		Yes				
CFDA 93.958	71,508					
PACT 4 FAMILIES COLLABORATIVE		Yes	Yes			
CFDA 93.556	78,971	103	105			
CFDA 93.958	11,325					
GFB/1 73.730	90,296					
PARENTS IN COMMUNITY ACTION IN		Vac				
CFDA 93.558		Yes				
CFDA 95.338	85,235					
PENNINGTON COUNTY		Yes	Yes			
CFDA 10.561	10,621	105	103			
CFDA 93.558	134,489					
CFDA 93.643	518					
CFDA 93.645	4,053					
CFDA 93.658	136,368					
CI D11 75.050	130,300					

State of Minnesota Office of the State Auditor Statewide Single Audit

Adminstering Agency		Audit		cutting lings	Grant
Entity		Report	Non-		Non-
CFDA Number	Total	Acceptable	federal	Federal	compliance
CFDA 93.667	187,873				
CFDA 93.674	9,232				
CFDA 93.958	2,010				
erzir seisee	485,164				
PERSPECTIVES INC		Yes			
CFDA 93.959	86,238				
PINE COUNTY		Yes	Yes		
CFDA 10.561	16,900				
CFDA 93.658	163,138				
CFDA 93.667	332,900				
CFDA 93.674	6,587				
CFDA 93.958	612				
	520,137				
PIPESTONE COUNTY		Yes	Yes		
CFDA 10.561	3,181				
CFDA 93.645	3,356				
CFDA 93.658	56,808				
CFDA 93.667	135,306				
CFDA 93.674	3,082				
CFDA 93.958	4,015 205,748				
	203,748				
POLK COUNTY	• 4 • • • •	Yes	Yes		
CFDA 10.561	24,608				
CFDA 93.558	458,317				
CFDA 93.645	12,474				
CFDA 93.658	734,700				
CFDA 93.667 CFDA 93.674	496,270 16,569				
CFDA 93.074 CFDA 93.959	46,803				
CFDA 93.939	1,789,741				
POPE COUNTY		Yes	Yes		
CFDA 10.561	1,970				
CFDA 93.558	36,849				
CFDA 93.645	2,971				
CFDA 93.658	19,676				
CFDA 93.667	139,185				
CFDA 93.674	2,824				
	203,475				
RAMSEY COUNTY		Yes	Yes		
CFDA 93.217	300,728				

Exhibit 4 (Continued)

Adminstering Agency		Audit		Crosscutting Findings	
Entity CFDA Number	Total	Report Acceptable	Non- federal	Federal	Grant Non- compliance
CFDA 93.556	137,232				
CFDA 93.558	8,760,050				
CFDA 93.536 CFDA 93.645	157,215				
CFDA 93.658	2,507,714				
CFDA 93.638 CFDA 93.667	5,196,425				
CFDA 93.674	27,333				
CFDA 93.958	27,535				
CFDA 93.959 CFDA 93.959	48,941				
CFDA 95.959	17,410,222				
RED LAKE BAND OF CHIPPE	WA INDIANS	Yes	Yes	Yes	
CFDA 93.958	149,169				
REDWOOD COUNTY	7,541	Yes	Yes		
CFDA 10.561 CFDA 93.558	· · · · · · · · · · · · · · · · · · ·				
CFDA 93.596	77,822				
	141,016				
CFDA 93.643 CFDA 93.645	4,345 5,828				
CFDA 93.658	28,103				
CFDA 93.667	232,089				
CFDA 93.674	5,770				
CFDA 95.074	502,514				
REGION NINE DEVELOPMEN	NT COMMISSION	Yes			
CFDA 10.570	143,812				
CFDA 93.041	12,029				
CFDA 93.043	17,053				
CFDA 93.044	361,079				
CFDA 93.045	387,051				
CFDA 93.046	5,805				
CFDA 93.048	5,376				
CFDA 93.230	277,989				
CFDA 93.779	17,000				
CFDA 93.915	147,046				
	1,374,240				
RENVILLE COUNTY		Yes	Yes		
CFDA 10.561	5,066				
CFDA 84.181	5,116				
CFDA 93.558	100,114				
CFDA 93.645	5,504				
CFDA 93.658	248,095				
CFDA 93.667	211,164				
	575,059				
	171				

State of Minnesota Office of the State Auditor Statewide Single Audit

Adminstering Agency		Audit	Crosscutting Findings		Grant	
Entity CFDA Number	Total	Report Acceptable	Non- federal	Federal	Non- compliance	
RICE COUNTY		Yes	Yes			
CFDA 10.561	22,791					
CFDA 93.558	318,916					
CFDA 93.645	14,072					
CFDA 93.658	107,932					
CFDA 93.667	526,162					
CFDA 93.674	8,636					
	998,509					
ROCK COUNTY		Yes	Yes			
CFDA 10.561	1,185	100	100			
CFDA 93.558	43,776					
CFDA 93.645	3,539					
CFDA 93.658	76,419					
CFDA 93.667	109,303					
CFDA 93.674	12,326					
CFDA 93.958	1,351					
CI DI 75.750	247,899					
ROSEAU COUNTY		Yes	Yes			
CFDA 10.561	3,715	105	105			
CFDA 93.558	40,614					
CFDA 93.596	167,597					
CFDA 93.645	4,499					
CFDA 93.658	71,555					
CFDA 93.667	149,080					
CFDA 93.674	1,984					
CFDA 93.958	541					
CFDA 93.959	37,550					
	477,135					
SCOTT CARVER DAKOTA COMM ACT	AGEN	Yes				
CFDA 93.575	425,486					
=						
SCOTT COUNTY		Yes	Yes			
CFDA 10.561	4,603					
CFDA 93.283	4,200					
CFDA 93.558	87,339					
CFDA 93.596	713,073					
CFDA 93.645	22,096					
CFDA 93.658	125,269					
CFDA 93.667	733,620					
CFDA 93.674	16,030					
01211 /0.07 .						
CFDA 93.958	31,449					
	31,449 1,737,679					

State of Minnesota Office of the State Auditor Statewide Single Audit

Adminstering Agency Entity CFDA Number		Audit	Crosscutting Findings		Grant	
	Total	Report Acceptable	Non- federal	Federal	Non- compliance	
SHERBURNE COUNTY		Yes	Yes			
CFDA 10.561	7,565					
CFDA 93.558	401,340					
CFDA 93.645	16,524					
CFDA 93.658	130,503					
CFDA 93.667	452,771					
CFDA 93.674	7,061					
	1,015,764					
SIBLEY COUNTY		Yes	Yes			
CFDA 10.561	6,239					
CFDA 93.558	46,055					
CFDA 93.643	8,328					
CFDA 93.645	5,547					
CFDA 93.658	81,231					
CFDA 93.667	166,457					
CFDA 93.674	9,560					
CFDA 93.959	13,629					
	337,046					
SSD 1 MINNEAPOLIS		Yes				
CFDA 93.959	133,833					
ST LOUIS COUNTY		Yes	Yes			
CFDA 10.561	146,215					
CFDA 93.045	178,294					
CFDA 93.558	2,406,790					
CFDA 93.584	5,901					
CFDA 93.645	93,604					
CFDA 93.658	1,543,582					
CFDA 93.667	3,190,044					
CFDA 93.674	31,946					
CFDA 93.958	205,413					
CFDA 93.959	116,567 7,918,356					
GERTA DATE COLLABORY		3 7	3 7			
STEARNS COUNTY	20 522	Yes	Yes			
CFDA 10.561 CFDA 93.558	28,532 656,607					
CFDA 93.558 CFDA 93.645	32,518					
CFDA 93.645 CFDA 93.658	32,518 472,605					
CFDA 93.658 CFDA 93.667	1,270,667					
CFDA 93.007 CFDA 93.674	8,224					
CFDA 93.074 CFDA 93.958	92,136					
CI DA 93.930	72,130					

State of Minnesota Office of the State Auditor Statewide Single Audit

Adminstering Agency Entity CFDA Number		Audit _			Grant	
	Total	Report Acceptable	Non- federal	Federal	Non- compliance	
CFDA 93.959	73,210					
	2,634,499					
STEELE COUNTY		Yes	Yes			
CFDA 10.561	15,046					
CFDA 93.558	207,707					
CFDA 93.643	1,944					
CFDA 93.658	76,644					
CFDA 93.667	329,929					
CFDA 93.674	5,526					
CFDA 93.958	3,428					
	640,224					
STEVENS COUNTY		Yes	Yes			
CFDA 10.561	12,508					
CFDA 93.558	59,416					
CFDA 93.645	3,448					
CFDA 93.658	90,300					
CFDA 93.667	125,010					
CFDA 93.674	1,158					
CFDA 93.958	14,070					
	305,910					
SWIFT COUNTY		Yes	Yes			
CFDA 10.561	4,542					
CFDA 84.181	1,298					
CFDA 93.558	48,924					
CFDA 93.574	5,345					
CFDA 93.645	3,415					
CFDA 93.658	36,060					
CFDA 93.667	155,619					
CFDA 93.958	2,259					
	257,462					
TODD COUNTY		Yes	Yes			
CFDA 10.561	30,270					
CFDA 16.583	1,021					
CFDA 83.523	2,900					
CFDA 93.658	135,653					
CFDA 93.667	342,611					
CFDA 93.674	5,588					
CFDA 93.958	11,630					
CFDA 93.959	20,596					
	550,269					

Exhibit 4 (Continued)

CFDA Number	Adminstering Agency		Audit		cutting lings	Grant	
CFDA 93.667 621,205 UPPER MN VALLEY REG DEVELOP COMM Yes CFDA 10.570 77,576 CFDA 93.043 8,251 CFDA 93.044 159,553 CFDA 93.045 175,384 CFDA 93.046 5,979 CFDA 93.046 5,979 CFDA 93.048 550 427,293 WABASHA COUNTY Yes Yes CFDA 10.561 5,183 CFDA 93.558 53,786 CFDA 93.558 53,786 CFDA 93.657 CFDA 93.667 210,392 GFDA 93.667 210,392 358,928 Yes Yes WADENA COUNTY Yes Yes Yes CFDA 93.667 228,983 CFDA 93.658 231,356 CFDA 93.658 CFDA 93.667 228,983 CFDA 93.674 4,524 693,114 WASECA COUNTY Yes Yes Yes Yes Yes CFDA 93.667 194,351 CFDA 93.667 194,351 Yes Yes CFDA 93.668 191,527 CFDA 93.667 194,351 CFDA 93.667 194,351 CFDA 93.667 194,351 CFDA 93.668 191,527 <	Entity	Total			Federal	Non- compliance	
UPPER MN VALLEY REG DEVELOP COMM CFDA 10.570 CFDA 93.043 8.251 CFDA 93.044 159.553 CFDA 93.044 159.553 CFDA 93.046 5,979 CFDA 93.048 550 427.293 WABASHA COUNTY CFDA 10.561 CFDA 93.558 CFDA 93.645 CFDA 93.667 CFDA 93.658 CFDA 93.558 CFDA 93.6667 CFDA 93.667 CFDA 93.668 CFDA 93.667 CFDA 93.668 CFDA 93.669 CFDA 93.668 CFDA 93.668 CFDA 93.667 CFDA 93.668 CFDA 93.668 CFDA 93.667 CFDA 93.668 CFDA 93.668 CFDA 93.668 CFDA 93.668 CFDA 93.667 CFDA 93.658 CFDA 93.658 CFDA 93.668 CFDA 93.658 CFDA 93.658 CFDA 93.658 CFDA 93.658 CFDA 93.658 CFDA 93.667 CFDA 93.658 CFDA 93.667 CFDA 93.658 CFDA 93.667 CFDA 93.667 CFDA 93.674 3.963 556.841 WASHINGTON COUNTY CFDA 10.561 CFDA 93.558 T82.671 CFDA 93.603 1.239 CFDA 93.645 37.358	TRI-VALLEY OPPORTUNITY COU	JNCIL INC	Yes				
CFDA 10.570 77,576 CFDA 93.043 8,251 CFDA 93.044 159.553 CFDA 93.046 5,979 CFDA 93.046 5,979 CFDA 93.048 550 WABASHA COUNTY Yes Yes CFDA 10.561 5,183 CFDA 93.658 83,110 CFDA 93.658 83,110 CFDA 93.667 210,392 CFDA 93.658 231,356 CFDA 93.658 231,356 CFDA 93.658 231,356 CFDA 93.667 228,983 CFDA 93.667 228,983 CFDA 93.667 4,524 CFDA 93.667 4,524 CFDA 93.667 5,003 CFDA 93.667 7,652 CFDA 93.667 194,351 CFDA 93.658 191,527 CFDA 93.667 194,351 CFDA 93.667 3,963 CFDA 93.667 194,351 CFDA 93.667 194,351 CFDA 93.667 3,963 CFDA 93.667 194,351 CFDA 93.667 13,963 556,841 WASHINGTON COUNTY Yes CFDA 10.561 17,621 CFDA 93.558 782,671 CFDA 93.596 2,397,378 CFDA 93.603 1,239 CFDA 93.603 1,239 CFDA 93.605 37,358	CFDA 93.667	621,205					
CFDA 10.570 77,576 CFDA 93.043 8,251 CFDA 93.044 159.553 CFDA 93.046 5,979 CFDA 93.046 5,979 CFDA 93.048 550 WABASHA COUNTY Yes Yes CFDA 10.561 5,183 CFDA 93.658 83,110 CFDA 93.658 83,110 CFDA 93.667 210,392 CFDA 93.658 231,356 CFDA 93.658 231,356 CFDA 93.658 231,356 CFDA 93.667 228,983 CFDA 93.667 228,983 CFDA 93.667 4,524 CFDA 93.667 4,524 CFDA 93.667 5,003 CFDA 93.667 7,652 CFDA 93.667 194,351 CFDA 93.658 191,527 CFDA 93.667 194,351 CFDA 93.667 3,963 CFDA 93.667 194,351 CFDA 93.667 194,351 CFDA 93.667 3,963 CFDA 93.667 194,351 CFDA 93.667 13,963 556,841 WASHINGTON COUNTY Yes CFDA 10.561 17,621 CFDA 93.558 782,671 CFDA 93.596 2,397,378 CFDA 93.603 1,239 CFDA 93.603 1,239 CFDA 93.605 37,358	UPPER MN VALLEY REG DEVELO	OP COMM	Yes				
CFDA 93.043 8,251 CFDA 93.044 159,553 CFDA 93.045 175,384 CFDA 93.046 5,979 CFDA 93.048 550 427,293 WABASHA COUNTY Yes Yes CFDA 10.561 5,183 CFDA 93.558 53,786 CFDA 93.658 83,110 CFDA 93.667 210,392 CFDA 93.658 160,289 CFDA 93.658 231,356 CFDA 93.658 231,356 CFDA 93.658 231,356 CFDA 93.667 228,983 CFDA 93.667 228,983 CFDA 93.667 228,983 CFDA 93.667 228,983 CFDA 93.667 4,524 693,114 WASECA COUNTY Yes Yes CFDA 10.561 8,759 CFDA 93.658 191,527 CFDA 93.667 194,351 CFDA 93.674 3,963 CFDA 93.658 191,527 CFDA 93.667 194,351 CFDA 93.674 3,963 CFDA 93.558 782,671 CFDA 93.558 782,671 CFDA 93.596 2,397,378 CFDA 93.603 1,239 CFDA 93.645 37,358							
CFDA 93.044 159,553 CFDA 93.045 175,384 CFDA 93.046 5,979 CFDA 93.048 550 427,293 WABASHA COUNTY Yes Yes CFDA 10.561 5,183 CFDA 93.645 6,457 CFDA 93.658 83,110 CFDA 93.667 210,392 CFDA 93.658 231,356 CFDA 93.658 231,356 CFDA 93.658 231,356 CFDA 93.667 228,983 CFDA 93.667 228,983 CFDA 93.667 228,983 CFDA 93.667 14,524 CFDA 10.561 8,759 CFDA 93.658 150,589 CFDA 93.667 26,759 CFDA 93.667 27,000 CFDA 93.667 194,351 CFDA 93.667 194,351 CFDA 93.667 194,351 CFDA 93.674 3,963 CFDA 93.674 3,963 CFDA 93.674 3,963 CFDA 93.674 3,963 CFDA 93.674 194,351 CFDA 93.674 3,963 CFDA 93.558 782,671 CFDA 93.558 782,671 CFDA 93.558 782,671 CFDA 93.558 782,671 CFDA 93.560 2,397,378 CFDA 93.603 1,239 CFDA 93.645 37,358							
CFDA 93.045							
CFDA 93.046 5,979 CFDA 93.048 550 427,293 WABASHA COUNTY Yes CFDA 10.561 5,183 CFDA 93.558 53,786 CFDA 93.645 6,457 CFDA 93.658 83,110 CFDA 93.667 210,392 358,928 Yes WADENA COUNTY Yes CFDA 10.561 62,759 CFDA 93.658 231,356 CFDA 93.658 231,356 CFDA 93.667 228,983 CFDA 93.674 4,524 693,114 WASECA COUNTY Yes Yes Yes CFDA 93.658 150,589 CFDA 93.658 150,589 CFDA 93.658 191,527 CFDA 93.667 194,551 CFDA 93.667 194,551 CFDA 93.674 3,963 SEG.841 Yes WASHINGTON COUNTY Yes CFDA 93.674 3,963 CFDA 93.558 782,671 CFDA 93.558 782,671 CFDA 93.569 2,397,378 <td></td> <td></td> <td></td> <td></td> <td></td> <td></td>							
CFDA 93.048 550 427,293 WABASHA COUNTY Yes Yes CFDA 10.561 5,183 CFDA 93.558 53,786 CFDA 93.658 83,110 210,392 358,928 CFDA 93.667 210,392 358,928 WADENA COUNTY Yes Yes CFDA 10.561 62,759 CFDA 93.558 160,289 CFDA 93.645 7 CFDA 93.645 5,203 5,203 CFDA 93.658 231,356 CFDA 93.658 231,356 CFDA 93.667 CFDA 93.667 228,983 4,524 693,114 Yes WASECA COUNTY Yes Yes CFDA 93.658 150,589 CFDA 93.658 150,589 CFDA 93.658 CFDA 93.658 191,527 CFDA 93.658 191,527 CFDA 93.667 CFDA 93.667 194,351 CFDA 93.674 Yes WASHINGTON COUNTY Yes CFDA 93.588 79,00 CFDA 93.558 79,00 CFDA 93.558 CFDA 93.596 2,397,378 CFDA 93.603 1,239 CFDA 93.605 CFDA 93.645 37,358							
WABASHA COUNTY Yes Yes							
CFDA 10.561 5,183 CFDA 93.558 53,786 CFDA 93.645 6,457 CFDA 93.658 83,110 CFDA 93.667 210,392 358,928 Yes WADENA COUNTY Yes CFDA 10.561 62,759 CFDA 93.558 160,289 CFDA 93.645 5,203 CFDA 93.658 231,356 CFDA 93.667 228,983 CFDA 93.674 4,524 693,114 4693,114 WASECA COUNTY Yes Yes Yes CFDA 93.658 150,589 CFDA 93.658 150,589 CFDA 93.658 191,527 CFDA 93.667 194,351 CFDA 93.674 3,963 556,841 556,841 WASHINGTON COUNTY Yes CFDA 93.58 782,671 CFDA 93.596 2,397,378 CFDA 93.603 1,239 CFDA 93.645 37,358	G1211 35.0 To						
CFDA 93.645 6,457 CFDA 93.667 210,392 358,928 210,392 WADENA COUNTY Yes Yes CFDA 10.561 62,759 CFDA 93.558 160,289 CFDA 93.658 231,356 CFDA 93.667 228,983 CFDA 93.667 228,983 CFDA 93.674 4,524 693,114 4524 693,114 WASECA COUNTY Yes Yes CFDA 93.558 150,589 Yes CFDA 93.645 7,652 7,652 CFDA 93.658 191,527 7,652 CFDA 93.667 194,351 7,652 CFDA 93.674 3,963 556,841 WASHINGTON COUNTY Yes WASHINGTON COUNTY Yes CFDA 93.283 9,700 CFDA 93.596 2,397,378 CFDA 93.603 1,239 CFDA 93.645 37,358			Yes	Yes			
CFDA 93.645 6,457 CFDA 93.667 210,392 358,928 210,392 WADENA COUNTY Yes Yes CFDA 10.561 62,759 CFDA 93.558 160,289 CFDA 93.645 5,203 CFDA 93.667 228,983 CFDA 93.667 228,983 CFDA 93.674 4,524 693,114 4693,114 48 WASECA COUNTY Yes Yes CFDA 93.651 8,759 Yes CFDA 93.658 150,589 Yes CFDA 93.667 194,351 Yes CFDA 93.667 194,351 Yes CFDA 93.674 3,963 556,841 WASHINGTON COUNTY Yes CFDA 93.693 9,700 CFDA 93.596 2,397,378 CFDA 93.603 1,239 CFDA 93.645 37,358							
CFDA 93.658 83,110 CFDA 93.667 210,392 358,928 358,928 WADENA COUNTY Yes Yes CFDA 10.561 62,759 62,759 CFDA 93.558 160,289 62,759 CFDA 93.645 5,203 62,759 CFDA 93.658 231,356 62,759 CFDA 93.667 228,983 62,759 CFDA 93.667 228,983 72,24 CFDA 93.674 4,524 693,114 WASECA COUNTY Yes Yes CFDA 93.651 8,759 7,652 CFDA 93.658 150,589 7,652 CFDA 93.658 191,527 7,652 CFDA 93.667 194,351 7,652 CFDA 93.667 194,351 7,652 CFDA 93.667 194,351 7,652 CFDA 93.674 3,963 556,841 WASHINGTON COUNTY Yes CFDA 93.283 9,700 CFDA 93.596 2,397,378 CFDA 93.603 1,239 CFDA 93.645 37,358		,					
CFDA 93.667 210,392 / 358,928 WADENA COUNTY Yes Yes CFDA 10.561 62,759 / CFDA 93.558 160,289 / CFDA 93.658 160,289 / CFDA 93.658 231,356 / CFDA 93.658 231,356 / CFDA 93.667 228,983 / CFDA 93.667 228,983 / CFDA 93.674 4,524 / 693,114 WASECA COUNTY Yes Yes Yes CFDA 10.561 8,759 / CFDA 93.658 150,589 / CFDA 93.658 150,589 / CFDA 93.658 191,527 / CFDA 93.667 194,351 / CFDA 93.667 194,351 / CFDA 93.667 194,351 / CFDA 93.674 3,963 / 756,841 WASHINGTON COUNTY Yes Yes Yes CFDA 93.693 / 756,841 Yes WASHINGTON COUNTY Yes CFDA 93.596 / 2,397,378 / CFDA 93.596 2,397,378 / 758,671 / 2,297,378 / 2,39	CFDA 93.645						
358,928	CFDA 93.658	83,110					
WADENA COUNTY CFDA 10.561 CFDA 93.558 CFDA 93.645 CFDA 93.658 CFDA 93.667 CFDA 93.667 CFDA 93.674 WASECA COUNTY CFDA 10.561 CFDA 93.558 CFDA 93.558 CFDA 93.558 CFDA 93.651 CFDA 93.658 CFDA 93.658 CFDA 93.558 CFDA 93.658 CFDA 93.658 CFDA 93.645 CFDA 93.667 CFDA 93.667 CFDA 93.667 CFDA 93.667 CFDA 93.667 CFDA 93.674 WASHINGTON COUNTY CFDA 10.561 T7,621 CFDA 93.283 P,700 CFDA 93.596 CFDA 93.596 CFDA 93.603 CFDA 93.603 CFDA 93.603 CFDA 93.603 CFDA 93.665	CFDA 93.667	210,392					
CFDA 10.561 62,759 CFDA 93.558 160,289 CFDA 93.645 5,203 CFDA 93.658 231,356 CFDA 93.667 228,983 CFDA 93.674 4,524 693,114 WASECA COUNTY Yes CFDA 10.561 8,759 CFDA 93.558 150,589 CFDA 93.645 7,652 CFDA 93.667 194,351 CFDA 93.674 3,963 556,841 WASHINGTON COUNTY Yes CFDA 93.283 9,700 CFDA 93.558 782,671 CFDA 93.558 782,671 CFDA 93.603 1,239 CFDA 93.645 37,358		358,928					
CFDA 93.558 160,289 CFDA 93.645 5,203 CFDA 93.658 231,356 CFDA 93.667 228,983 CFDA 93.674 4,524 693,114 WASECA COUNTY Yes CFDA 10.561 8,759 CFDA 93.558 150,589 CFDA 93.645 7,652 CFDA 93.667 194,351 CFDA 93.674 3,963 556,841 WASHINGTON COUNTY Yes CFDA 93.283 9,700 CFDA 93.558 782,671 CFDA 93.596 2,397,378 CFDA 93.603 1,239 CFDA 93.645 37,358	WADENA COUNTY		Yes	Yes			
CFDA 93.645 5,203 CFDA 93.658 231,356 CFDA 93.667 228,983 CFDA 93.674 4,524 693,114 WASECA COUNTY Yes Yes CFDA 10.561 8,759 CFDA 93.558 150,589 CFDA 93.645 7,652 CFDA 93.658 191,527 CFDA 93.667 194,351 CFDA 93.674 3,963 556,841 WASHINGTON COUNTY Yes CFDA 10.561 17,621 CFDA 93.283 9,700 CFDA 93.558 782,671 CFDA 93.596 2,397,378 CFDA 93.603 1,239 CFDA 93.645 37,358	CFDA 10.561	62,759					
CFDA 93.658 231,356 CFDA 93.667 228,983 CFDA 93.674 4,524 693,114 WASECA COUNTY Yes Yes CFDA 10.561 8,759 CFDA 93.558 150,589 CFDA 93.645 7,652 CFDA 93.667 194,351 CFDA 93.674 3,963 EVERTARY Tyes CFDA 10.561 17,621 CFDA 93.283 9,700 CFDA 93.558 782,671 CFDA 93.596 2,397,378 CFDA 93.603 1,239 CFDA 93.645 37,358	CFDA 93.558	160,289					
CFDA 93.667 228,983 CFDA 93.674 4,524 693,114 693,114 WASECA COUNTY Yes Yes CFDA 10.561 8,759 Yes CFDA 93.558 150,589 Yes CFDA 93.645 7,652 Yes CFDA 93.667 194,351 Yes CFDA 93.674 3,963 556,841 WASHINGTON COUNTY Yes CFDA 93.283 9,700 CFDA 93.558 782,671 CFDA 93.596 2,397,378 CFDA 93.603 1,239 CFDA 93.645 37,358	CFDA 93.645	5,203					
CFDA 93.674 4,524 693,114 WASECA COUNTY Yes Yes CFDA 10.561 8,759 CFDA 93.558 150,589 CFDA 93.645 7,652 CFDA 93.658 CFDA 93.658 191,527 CFDA 93.667 194,351 CFDA 93.674 3,963 S56,841 WASHINGTON COUNTY Yes CFDA 10.561 17,621 CFDA 93.283 9,700 CFDA 93.558 782,671 CFDA 93.596 CFDA 93.603 1,239 CFDA 93.645 37,358	CFDA 93.658	231,356					
WASECA COUNTY Yes Yes CFDA 10.561 8,759 CFDA 93.558 150,589 CFDA 93.645 7,652 7,652 CFDA 93.658 191,527 7,652 CFDA 93.667 194,351 7,652 CFDA 93.674 3,963 7,963 WASHINGTON COUNTY Yes CFDA 10.561 17,621 7,621 CFDA 93.283 9,700 7,700 CFDA 93.558 7,700 7,700 CFDA 93.596 2,397,378 7,378 CFDA 93.603 1,239 CFDA 93.645 37,358	CFDA 93.667	228,983					
WASECA COUNTY CFDA 10.561 8,759 CFDA 93.558 150,589 CFDA 93.645 7,652 CFDA 93.658 191,527 CFDA 93.667 194,351 CFDA 93.674 3,963 556,841 WASHINGTON COUNTY Yes CFDA 10.561 17,621 CFDA 93.283 9,700 CFDA 93.558 782,671 CFDA 93.596 2,397,378 CFDA 93.603 1,239 CFDA 93.645 37,358	CFDA 93.674	4,524					
CFDA 10.561 8,759 CFDA 93.558 150,589 CFDA 93.645 7,652 CFDA 93.658 191,527 CFDA 93.667 194,351 CFDA 93.674 3,963 556,841 WASHINGTON COUNTY Yes CFDA 10.561 17,621 CFDA 93.283 9,700 CFDA 93.558 782,671 CFDA 93.596 2,397,378 CFDA 93.603 1,239 CFDA 93.645 37,358		693,114					
CFDA 93.558 150,589 CFDA 93.645 7,652 CFDA 93.658 191,527 CFDA 93.667 194,351 CFDA 93.674 3,963 556,841 WASHINGTON COUNTY Yes CFDA 10.561 17,621 CFDA 93.283 9,700 CFDA 93.558 782,671 CFDA 93.596 2,397,378 CFDA 93.603 1,239 CFDA 93.645 37,358	WASECA COUNTY		Yes	Yes			
$ \begin{array}{cccccccccccccccccccccccccccccccccccc$	CFDA 10.561	8,759					
$ \begin{array}{cccccccccccccccccccccccccccccccccccc$	CFDA 93.558	150,589					
CFDA 93.667 194,351 CFDA 93.674 3,963 556,841 556,841 WASHINGTON COUNTY Yes CFDA 10.561 17,621 CFDA 93.283 9,700 CFDA 93.558 782,671 CFDA 93.596 2,397,378 CFDA 93.603 1,239 CFDA 93.645 37,358	CFDA 93.645	7,652					
CFDA 93.667 194,351 CFDA 93.674 3,963 556,841 556,841 WASHINGTON COUNTY Yes CFDA 10.561 17,621 CFDA 93.283 9,700 CFDA 93.558 782,671 CFDA 93.596 2,397,378 CFDA 93.603 1,239 CFDA 93.645 37,358	CFDA 93.658	191,527					
CFDA 93.674 3,963 WASHINGTON COUNTY Yes CFDA 10.561 17,621 CFDA 93.283 9,700 CFDA 93.558 782,671 CFDA 93.596 2,397,378 CFDA 93.603 1,239 CFDA 93.645 37,358							
556,841 WASHINGTON COUNTY Yes CFDA 10.561 17,621 CFDA 93.283 9,700 CFDA 93.558 782,671 CFDA 93.596 2,397,378 CFDA 93.603 1,239 CFDA 93.645 37,358							
CFDA 10.561 17,621 CFDA 93.283 9,700 CFDA 93.558 782,671 CFDA 93.596 2,397,378 CFDA 93.603 1,239 CFDA 93.645 37,358							
CFDA 93.283 9,700 CFDA 93.558 782,671 CFDA 93.596 2,397,378 CFDA 93.603 1,239 CFDA 93.645 37,358			Yes				
CFDA 93.558 782,671 CFDA 93.596 2,397,378 CFDA 93.603 1,239 CFDA 93.645 37,358							
CFDA 93.596 2,397,378 CFDA 93.603 1,239 CFDA 93.645 37,358	CFDA 93.283						
CFDA 93.603 1,239 CFDA 93.645 37,358	CFDA 93.558	782,671					
CFDA 93.645 37,358	CFDA 93.596	2,397,378					
	CFDA 93.603	1,239					
CFDA 93.658 47,532	CFDA 93.645	37,358					
	CFDA 93.658	47,532					
175		175					

State of Minnesota Office of the State Auditor Statewide Single Audit

Adminstering Agency		Audit		Crosscutting Findings		Grant	
Entity CFDA Number	Total	Report Acceptable	Non- federal	Federal	Non- compliance		
CFDA 93.667		1,300,078					
CFDA 93.674		19,776					
CFDA 93.958		24,207					
		4,637,560					
WATONWAN CO	UNTY		Yes	Yes			
CFDA 10.561		5,093					
CFDA 93.558		46,685					
CFDA 93.645		6,889					
CFDA 93.658		87,960					
CFDA 93.667		174,981					
CFDA 93.674		13,946					
CFDA 93.958		1,914					
		337,468					
WEST CENTRAL	MN COMM ACTION I	INC	Yes				
CFDA 94.002		54,315					
WILKIN COUNTY	7		Yes	Yes			
CFDA 10.561		17,225					
CFDA 93.558		76,447					
CFDA 93.645		4,072					
CFDA 93.658		3,516					
CFDA 93.667		87,547					
CFDA 93.674		5,838					
		194,645					
WINONA COUNT	Y		Yes	Yes			
CFDA 10.561		21,476					
CFDA 93.558		285,201					
CFDA 93.645		12,127					
CFDA 93.658		97,823					
CFDA 93.667		464,088					
CFDA 93.674		6,064					
		886,779					
WRIGHT COUNT	Y		Yes	Yes			
CFDA 10.561		13,640					
CFDA 93.556		37,417					
CFDA 93.558		362,576					
CFDA 93.643		6,500					
CFDA 93.645		34,630					
CFDA 93.658		428,269					
CFDA 93.667		826,757					
CFDA 93.674		15,268					

State of Minnesota Office of the State Auditor Statewide Single Audit

Adminstering Agency Entity CFDA Number		Audit	Crosscutting Findings		Grant
	Total	Report Acceptable	Non- federal	Federal	Non- compliance
CFDA 93.958	47,873				
CFDA 93.938	1,772,930				
YELLOW MEDICINE COUNTY		Yes	Yes		
CFDA 10.561	10,083				
CFDA 83.539	46,405				
CFDA 93.558	43,566				
CFDA 93.643	8,579				
CFDA 93.645	3,797				
CFDA 93.658	180,265				
CFDA 93.667	169,156				
CFDA 93.674	10,151				
	472,002				
MN - DEPARTMENT OF LABOR AND	INDUSTRY				
BENTON COUNTY		Yes	Yes		
CFDA 17.503	168				
MN - DEPARTMENT OF NATURAL RI	ESOURCES				
AITKIN COUNTY		Yes	Yes		
CFDA 15.611	2,771				
CFDA 84.002	33,203 35,974				
ANOKA COUNTY		Yes	Yes		
CFDA 20.005	9,996				
BECKER COUNTY		Yes	Yes		
CFDA 20.005	4,732				
CARVER COUNTY		Yes	Yes		
CFDA 20.005	10,000				
CITY OF FARIBAULT		Yes	Yes		
CFDA 20.219	14,133				
CITY OF RED WING		Yes			
CFDA 10.664	1,500				
COOK COUNTY		Yes	Yes		
CFDA 20.005	830				

State of Minnesota Office of the State Auditor Statewide Single Audit

Adminstering Agency Entity CFDA Number		Audit	Crosscutting Findings		Grant
	Total	Report Acceptable	Non- federal	Federal	Non- compliance
CFDA 20.219	28,487 29,317				
CROW WING COUNTY		Yes	Yes		
CFDA 84.002	14,002				
DAKOTA COUNTY		Yes	Yes		
CFDA 84.002	31,100				
GOODHUE COUNTY		Yes	Yes		
CFDA 20.005	7,500				
HUBBARD COUNTY		Yes	Yes		
CFDA 20.005	4,715				
ITASCA COUNTY		Yes	Yes		
CFDA 20.005	8,080				
KANDIYOHI COUNTY		Yes	Yes		
CFDA 20.005	6,547				
LAKE COUNTY		Yes	Yes		
CFDA 20.005	5,000				
OTTER TAIL COUNTY		Yes	Yes		
CFDA 20.005	2,268				
RAMSEY COUNTY		Yes	Yes		
CFDA 20.005	10,000				
RICE COUNTY		Yes	Yes		
CFDA 84.002	19,435				
ROSEAU COUNTY		Yes	Yes		
CFDA 15.611					
SHERBURNE COUNTY		Yes	Yes		
CFDA 20.005	1,665				

State of Minnesota Office of the State Auditor Statewide Single Audit

Adminstering Agency	Audit		Crosscutting Findings		Grant	
Entity CFDA Number	Total	Report Acceptable	Non- federal	Federal	Non- compliance	
ST LOUIS COUNTY		Yes	Yes			
CFDA 15.611	7,880	103	103			
CFDA 20.005	10,000					
20000	17,880					
STEARNS COUNTY		Yes	Yes			
CFDA 20.005	3,101					
CFDA 20.219	62,500					
	65,601					
WASHINGTON COUNTY		Yes				
CFDA 20.005	20,000					
CFDA 20.205	4,934,974					
CFDA 20.601	312					
	4,955,286					
WRIGHT COUNTY		Yes	Yes			
CFDA 20.005	7,500					
MN - DEPARTMENT OF PUBLIC SAFETY						
AITKIN COUNTY		Yes	Yes			
CFDA 16.575	20,006					
CFDA 16.579	92,529					
CFDA 83.534	4,001					
	116,536					
ANOKA COUNTY		Yes	Yes			
CFDA 16.004	1,683					
CFDA 16.597	57,796					
CFDA 20.600	5,872					
CFDA 83.552	48,741					
	114,092					
BECKER COUNTY		Yes	Yes			
CFDA 20.600	42,261					
CFDA 20.601	1,752					
CFDA 83.534	4,261					
CFDA 83.544	225,172 273,446					
BELTRAMI COUNTY	, <u> </u>	Yes	Yes			
CFDA 16.575	3,100					
CFDA 20.600	11,284					
CFDA 20.601	1,609					
CFDA 83.552	3,998					
	19,991					

Exhibit 4 (Continued)

Adminstering Agency		Audit	Cross Fine	Grant	
Entity CFDA Number	Total	Report Acceptable	Non- federal	Federal	Non- compliance
	<u> </u>				
BENTON COUNTY		Yes	Yes		
CFDA 16.575	15,075				
CFDA 20.601	200				
CFDA 20.703	2,200				
CFDA 83.552	5,233				
	22,708				
BLUE EARTH COUNTY		Yes	Yes		
CFDA 16.575	25,006	105	108		
CFDA 10.575 CFDA 20.205	793,132				
CFDA 20.203 CFDA 20.600	22,000				
CFDA 20.600 CFDA 20.601	22,000 567				
CFDA 20.001 CFDA 83.552	7,737				
CFDA 83.332	848,442				
BRIDGES MEDICAL SERVICES		Yes	Yes	Yes	
CFDA 83.544	1,694,743				
BROWN COUNTY		Yes	Yes		
CFDA 16.575	12,314				
CFDA 20.601	539				
CFDA 83.544	19,997				
CFDA 83.552	8,868				
	41,718				
CARLTON COUNTY		Yes	Yes		
CFDA 16.575	27,500				
CFDA 83.552	4,722				
	32,222				
CARVER COUNTY		Yes	Yes		
CFDA 16.523	16,526				
CFDA 16.588	40,795				
CFDA 16.710	149,817				
CFDA 20.600	31,149				
CFDA 83.552	14,876				
	253,163				
CASS COUNTY		Yes	Yes		
CFDA 16.523	13,872				
CFDA 16.540	5,394				
CFDA 16.575	22,446				
CFDA 16.579	1,234				
CFDA 20.600	22,007				
CFDA 20.601	544				
CFDA 83.544	13,601				
	180				

State of Minnesota Office of the State Auditor Statewide Single Audit

Adminstering Agency Entity CFDA Number		Audit	Crosscutting Findings		Grant	
	Total	Report Acceptable	Non- federal	Federal	Non- compliance	
CED 4 92 552	4.000					
CFDA 83.552	4,089 83,187					
CHIPPEWA COUNTY		Yes	Yes			
CFDA 16.575	26,832					
CFDA 83.523	1,391					
CFDA 83.534	16,069					
CFDA 83.552	4,000 48,292					
CHISAGO COUNTY		Yes	Yes			
CFDA 83.534	5,807					
CITY OF ADA		Yes	Yes	Yes		
CFDA 83.544	289,853					
CFDA 83.548	20,491 310,344					
CITY OF ALBERT LEA		Yes				
CFDA 16.541	3,360					
CITY OF BEMIDJI		Yes	Yes			
CFDA 16.579	71,579					
CITY OF CAMBRIDGE		Yes	Yes			
CFDA 20.600	7,266					
CITY OF CROOKSTON		Yes	Yes	Yes		
CFDA 20.600	26,284					
CFDA 83.544	95,738 122,022					
CITY OF CRYSTAL		Yes	Yes			
CFDA 16.579	91,579	200	200			
CFDA 20.600	4,303					
	95,882					
CITY OF DULUTH		Yes	Yes			
CFDA 16.595	165,910					
CFDA 20.601	733					
CFDA 83.544	157,560					
	324,203					

State of Minnesota Office of the State Auditor Statewide Single Audit

Adminstering Agency Entity CFDA Number		Audit		Crosscutting Findings	
	Total	Report Acceptable	Non- federal	Federal	Grant Non- compliance
CITY OF EAST GRAND FORKS		Yes			
CFDA 83.544	4,344,090				
CITY OF GRANITE FALLS		Yes	Yes	Yes	
CFDA 83.534	1,768				
CFDA 83.544	1,389,181				
	1,390,949				
CITY OF HIBBING		Yes	Yes		
CFDA 16.541	2,040				
CFDA 20.601	481				
CFDA 20.703	2,500				
CFDA 83.544	149,392				
CFDA 83.548	258,836				
CFDA 83.552	931				
	414,180				
CITY OF HUTCHINSON		Yes			
CFDA 16.711	79,175				
CITY OF MANKATO		Yes			
CFDA 16.541	4,920				
CFDA 16.710	75,000				
	79,920				
CITY OF MINNEAPOLIS		Yes	Yes	Yes	
CFDA 20.600	42,724				
CITY OF MONTEVIDEO		Yes			
CFDA 83.534	38,283	103			
C1D11 03.33 !					
CITY OF MOORHEAD		Yes		Yes	
CFDA 16.579	77,876				
CFDA 83.544	190,321 268,197				
CITY OF NEW ULM		Yes			
CFDA 20.600	14,483				
CFDA 83.548	632,400				
2-2-1 00:0 :0	646,883				
CITY OF NORTH MANKATO		Yes			
CFDA 16.710	27,000				

Exhibit 4 (Continued)

Adminstering Agency		Audit		cutting dings	Grant
Entity CFDA Number	Total	Report Acceptable	Non- federal	Federal	Non- compliance
CITY OF MODELLEIELD		Yes			
CITY OF NORTHFIELD CFDA 16.579	71 277	ies			
CFDA 10.379	71,377				
CITY OF PLYMOUTH		Yes			
CFDA 20.600	11,780				
CITY OF RED WING		Yes			
CFDA 16.541	2,100				
CFDA 83.534	6,016				
	8,116				
CITY OF RICHFIELD		Yes			
CFDA 16.541	4,400				
CFDA 16.592	37,250				
	41,650				
CITY OF ROCHESTER		Yes			
CFDA 16.588	36,474				
CFDA 20.600	26,676				
	63,150				
CITY OF ROSEMOUNT		Yes			
CFDA 83.544	274,065				
CITY OF ROSEVILLE		Yes			
CFDA 16.523	10,429				
CFDA 83.544	32,093				
	42,522				
CITY OF SAVAGE		Yes	Yes		
CFDA 20.600	17,720				
CITY OF SPRING VALLEY		Yes	Yes		
CFDA 83.544	25,919				
CITY OF ST CLOUD		Yes	Yes		
CFDA 20.600	31,793				
CITY OF ST PAUL		Yes			
CFDA 16.541	4,980				
CFDA 16.595	9,125				
CFDA 20.600	41,055				
CFDA 20.601	1,580				

State of Minnesota Office of the State Auditor Statewide Single Audit

Adminstering Agency		Audit		cutting dings	Grant
Entity CFDA Number	Total	Report Acceptable	Non- federal	Federal	Non- compliance
CFDA 83.534	422,125				
CFDA 83.534	27,667				
CFDA 83.544	36,277				
	542,809				
CITY OF ST PETER		Yes	Yes		
CFDA 20.600	10,681				
CITY OF VIRGINIA		Yes	Yes		
CFDA 16.579	59,800	105	105		
CFDA 20.601	252				
20.001	60,052				
CITY OF WARREN		Yes			
CFDA 83.544	19,545	168			
CFDA 83.544 CFDA 83.548	158,963				
CI DA 03.340	178,508				
a a					
CLAY COUNTY	22 400	Yes	Yes		
CFDA 16.575	32,480				
CFDA 20.601	560				
CFDA 83.534	56,842				
CFDA 83.544 CFDA 83.552	180,339 7,612				
CFDA 65.552	277,833				
CLEARWATER COUNTY	- 1	Yes	Yes		
CFDA 20.601	614				
CFDA 83.544	29,250				
CFDA 83.552	5,500				
	35,364				
COOK COUNTY		Yes	Yes		
CFDA 83.544	403,144				
CFDA 83.548	607,773				
CFDA 83.552	4,000				
	1,014,917				
COTTONWOOD COUNTY		Yes	Yes		
CFDA 83.552	4,000				
CROW WING COUNTY		Yes	Yes		
CFDA 16.575	3,300	200	2 00		
CFDA 20.601	1,001				
CFDA 83.552	9,231				
	13,532				
	104				

State of Minnesota Office of the State Auditor Statewide Single Audit

Entity CFDA Number	Adminstering Agency		Audit		cutting lings	Grant
CFDA 16.004 721 CFDA 16.541 232 CFDA 16.575 18,920 CFDA 16.579 33,957 CFDA 16.710 74,100 CFDA 20.600 40,000 CFDA 20.600 40,000 CFDA 83.544 28,141 CFDA 83.552 31,615 CFDA 16.004 733 CFDA 20.600 15,548 CFDA 83.554 36,592 CFDA 83.552 4,000 56.873 DOUGLAS COUNTY Yes Yes CFDA 20.601 18,118 CFDA 20.601 18,118 CFDA 20.205 28,763 CFDA 20.600 1,000 CFDA 83.552 4,547 CFDA 20.600 1,000 CFDA 83.552 4,547 CFDA 83.552 4,547 CFDA 20.600 1,000 CFDA 83.552 4,547 CFDA 20.600 1,000 CFDA 83.552 4,547 CFDA 20.600 1,000 CFDA 83.552 4,547 CFDA 83.552 4,547 CFDA 83.552 6,641 CFDA 83.552 6,642 CFDA 83.552 7,963 CFDA 20.601 1,000 CFDA 83.552 6,154,47 CFDA 83.552 6,154,47 CFDA 83.552 7,963 CFDA 20.600 1,000 CFDA 83.552 6,154,47 CFDA 83.552 6,154,47 CFDA 83.552 7,963 CFDA 20.601 7,96	Entity	Total	Report		Federal	Non-
CFDA 16.541 232 CFDA 16.575 18,920 CFDA 16.579 33,957 CFDA 16.710 74,100 CFDA 20.600 40,000 CFDA 83.544 28,141 CFDA 83.552 31,615 227,686 DODGE COUNTY Yes CFDA 16.004 733 CFDA 20.600 15,548 CFDA 83.544 36,592 CFDA 83.552 4,000 56,873 Yes DOUGLAS COUNTY Yes CFDA 83.552 2,017 20,135 Yes FILLMORE COUNTY Yes CFDA 20.600 1,000 CFDA 83.552 4,547 CFDA 83.552 4,547 CFDA 84.181 1,280 35.590 35.590 FREEBORN COUNTY Yes Yes CFDA 83.523 61 CFDA 83.552 6.421 157.963 Yes Yes GOODHUE COUNTY Yes Yes CFDA 83.552 13,684 140.97 140.97	DAKOTA COUNTY		Yes	Yes		
CFDA 16.575 18,920 CFDA 16.579 33,957 CFDA 16.710 74,100 CFDA 20.600 40,000 CFDA 83.544 28,141 CFDA 83.552 31,615 227,686 227,686 DODGE COUNTY Yes CFDA 16.004 733 CFDA 20.600 15,548 CFDA 83.544 36,592 CFDA 83.552 4,000 56.873 Yes DOUGLAS COUNTY Yes CFDA 20.601 18,118 CFDA 83.552 2,017 20,135 Yes FILLMORE COUNTY Yes CFDA 20.205 28,763 CFDA 20.600 1,000 CFDA 83.552 4,547 CFDA 84.181 1,280 35,590 35,590 FREEBORN COUNTY Yes Yes CFDA 83.523 61 CFDA 83.544 151,481 CFDA 83.552 6,421 157,963 157,963 GOODHUE COUNTY Yes Yes CFDA 20,601	CFDA 16.004	721				
CFDA 16.579 33,957 CFDA 16.710 74,100 CFDA 20.600 40,000 CFDA 83.544 28,141 CFDA 83.552 31,615 227,686 227,686 DODGE COUNTY CFDA 16.004 733 CFDA 20.600 15,548 CFDA 83.544 36,592 CFDA 83.552 4,000 56.873 Yes DOUGLAS COUNTY Yes CFDA 20.601 18,118 CFDA 83.552 2,017 20.135 Yes FILLMORE COUNTY Yes CFDA 20.205 28,763 CFDA 20.600 1,000 CFDA 83.552 4,547 CFDA 84.181 1,280 TFREBORN COUNTY Yes Yes CFDA 83.544 151,481 CFDA 83.552 6421 157,963 GOODHUE COUNTY Yes Yes CFDA 83.552 13,684 14,097 140,097	CFDA 16.541	232				
CFDA 16.710 74,100 CFDA 20.600 40,000 CFDA 83.544 28,141 CFDA 83.552 31,615 227,686 227,686 DODGE COUNTY Yes CFDA 16.004 733 CFDA 20.600 15,548 CFDA 83.544 36,592 CFDA 83.552 4,000 56.873 20 DOUGLAS COUNTY Yes Yes CFDA 20.601 18,118 CFDA 83.552 2,017 20.135 20,135 Yes Yes FILLMORE COUNTY Yes Yes Yes CFDA 20.205 28,763 Yes Yes CFDA 20.600 1,000 Yes Yes CFDA 83.552 4,547 Yes Yes CFDA 83.523 61 Yes Yes CFDA 83.523 61 Yes Yes CFDA 83.552 6,421 157,963 GOODHUE COUNTY Yes Yes Yes CFDA 20.601 413 Yes Yes CFDA 83.552 13,684 14,09	CFDA 16.575	18,920				
CFDA 20.600 40,000 CFDA 83.544 28,141 CFDA 83.552 31,615 227,686 DODGE COUNTY CFDA 16.004 733 CFDA 20.600 15,548 CFDA 83.544 36,592 CFDA 83.552 4,000 56,873 Yes DOUGLAS COUNTY Yes CFDA 20.601 18,118 CFDA 83.552 2,017 20,135 Yes FILLMORE COUNTY Yes CFDA 20.205 28,763 CFDA 20.600 1,000 CFDA 83.552 4,547 CFDA 84.181 1,280 35,590 Yes FREEBORN COUNTY Yes Yes CFDA 83.523 61 CFDA 83.544 151,481 CFDA 83.552 6,421 157,963 Yes GOODHUE COUNTY Yes Yes CFDA 83.552 13,684 14,097	CFDA 16.579	33,957				
CFDA 83.544 CFDA 83.552 227,686 DODGE COUNTY CFDA 16.004 733 CFDA 20.600 15,548 CFDA 83.544 30,592 CFDA 83.552 4,000 56,873 DOUGLAS COUNTY CFDA 20.601 18,118 CFDA 20.601 20,135 FILLMORE COUNTY CFDA 20.205 CFDA 20.600 1,000 CFDA 83.552 4,547 CFDA 20.600 1,000 CFDA 83.552 4,547 CFDA 84.181 1,280 35.590 FREEBORN COUNTY Yes Yes Yes Yes CFDA 83.523 61 CFDA 83.523 61 CFDA 83.523 61 CFDA 83.544 151,481 CFDA 83.552 6,421 157,963 GOODHUE COUNTY Yes Yes Yes Yes Yes Yes Yes Yes Yes Ye	CFDA 16.710	74,100				
DODGE COUNTY	CFDA 20.600	40,000				
DODGE COUNTY	CFDA 83.544	28,141				
DODGE COUNTY	CFDA 83.552	31,615				
CFDA 16.004 733 CFDA 20.600 15,548 CFDA 83.544 36,592 CFDA 83.552 4,000 DOUGLAS COUNTY Y CFDA 20.601 18,118 CFDA 83.552 2,017 20,135 FILLMORE COUNTY Y CFDA 20.205 28,763 CFDA 20.600 1,000 CFDA 83.552 4,547 CFDA 84.181 1,280 35,590 FREEBORN COUNTY Y CFDA 83.523 61 CFDA 83.523 61 CFDA 83.552 6,421 157,963 GOODHUE COUNTY Y CFDA 20.601 413 CFDA 83.552 13,684 14,097 GRAND PORTAGE RESERVATION Yes Yes Yes		227,686				
CFDA 20.600 15,548 CFDA 83.544 36,592 CFDA 83.552 4,000 56,873 DOUGLAS COUNTY Yes CFDA 20.601 18,118 CFDA 83.552 2,017 20,135 FILLMORE COUNTY Yes CFDA 20.205 28,763 CFDA 20.600 1,000 CFDA 83.552 4,547 CFDA 84.181 1,280 35,590 Yes FREEBORN COUNTY Yes Yes CFDA 83.523 61 CFDA 83.544 151,481 CFDA 83.552 6,421 157,963 Yes GOODHUE COUNTY Yes Yes CFDA 20.601 413 CFDA 83.552 13,684 14,097 Yes Yes	DODGE COUNTY		Yes	Yes		
CFDA 83.544 36,592 CFDA 83.552 4,000 56,873 56,873 DOUGLAS COUNTY Yes CFDA 20,601 18,118 CFDA 83.552 2,017 20,135 Yes FILLMORE COUNTY Yes CFDA 20,205 28,763 CFDA 20,600 1,000 CFDA 83.552 4,547 CFDA 84.181 1,280 35,590 Yes FREEBORN COUNTY Yes Yes CFDA 83.523 61 CFDA 83.544 151,481 CFDA 83.552 6,421 157,963 GOODHUE COUNTY Yes Yes CFDA 20,601 413 CFDA 83.552 13,684 14,097 14,097	CFDA 16.004	733				
CFDA 83.552	CFDA 20.600	15,548				
DOUGLAS COUNTY	CFDA 83.544	36,592				
DOUGLAS COUNTY CFDA 20.601 CFDA 83.552 FILLMORE COUNTY CFDA 20.205 CFDA 20.600 CFDA 83.552 FREEBORN COUNTY CFDA 83.552 FREEBORN COUNTY CFDA 83.552 FREEBORN COUNTY CFDA 83.552 FREE CFDA 83.552 GFDA 83.552 FREEDORN COUNTY CFDA 83.552 FREEDORN COUNTY CFDA 83.552 GFDA 83.552 GFDA 83.552 GFDA 83.552 GRAND PORTAGE RESERVATION Yes Yes Yes Yes Yes Yes Yes Ye	CFDA 83.552	4,000				
CFDA 20.601 18,118 CFDA 83.552 2,017 20,135 Yes FILLMORE COUNTY CFDA 20.205 28,763 CFDA 20.600 1,000 CFDA 83.552 4,547 CFDA 84.181 1,280 35,590 Yes Yes FREEBORN COUNTY Yes Yes CFDA 83.523 61 CFDA 83.544 CFDA 83.552 6,421 157,963 GOODHUE COUNTY Yes Yes CFDA 20.601 413 CFDA 83.552 13,684 CFDA 83.552 13,684 14,097 GRAND PORTAGE RESERVATION Yes Yes Yes		56,873				
CFDA 83.552 2,017 20,135 FILLMORE COUNTY Yes Yes CFDA 20.205 28,763 CFDA 20.600 1,000 CFDA 83.552 4,547 CFDA 84.181 CFDA 84.181 1,280 35,590 FREEBORN COUNTY Yes Yes Yes CFDA 83.523 61 CFDA 83.544 151,481 CFDA 83.552 6,421 157,963 GOODHUE COUNTY Yes Yes Yes CFDA 20.601 413 CFDA 83.552 13,684 14,097 GRAND PORTAGE RESERVATION Yes Yes Yes	DOUGLAS COUNTY		Yes	Yes		
FILLMORE COUNTY CFDA 20.205 CFDA 20.600 CFDA 83.552 CFDA 84.181 1,280 35,590 FREEBORN COUNTY Yes Yes CFDA 83.523 CFDA 83.523 CFDA 83.544 CFDA 83.552 6421 157,963 GOODHUE COUNTY Yes Yes CFDA 20.601 413 CFDA 83.552 13,684 14,097 GRAND PORTAGE RESERVATION Yes Yes Yes	CFDA 20.601	18,118				
FILLMORE COUNTY CFDA 20.205 CFDA 20.600 CFDA 83.552 4,547 CFDA 84.181 1,280 35,590 FREEBORN COUNTY Yes Yes Yes CFDA 83.523 CFDA 83.544 CFDA 83.552 61 CFDA 83.552 6,421 157,963 GOODHUE COUNTY Yes Yes Yes Yes Yes GFDA 20.601 413 CFDA 83.552 13,684 14,097 GRAND PORTAGE RESERVATION Yes Yes Yes	CFDA 83.552	2,017				
CFDA 20.205 28,763 CFDA 20.600 1,000 CFDA 83.552 4,547 CFDA 84.181 1,280 35,590 35,590 FREEBORN COUNTY		20,135				
CFDA 20.600 1,000 CFDA 83.552 4,547 CFDA 84.181 1,280 35,590 35,590 FREEBORN COUNTY Yes Yes CFDA 83.523 61 CFDA 83.544 151,481 CFDA 83.552 6,421 157,963 GOODHUE COUNTY Yes Yes CFDA 20.601 413 CFDA 83.552 13,684 14,097 14,097 GRAND PORTAGE RESERVATION Yes Yes Yes	FILLMORE COUNTY		Yes	Yes		
CFDA 83.552 4,547 CFDA 84.181 1,280 35,590 35,590 FREEBORN COUNTY Yes Yes Yes CFDA 83.523 61 <t< td=""><td>CFDA 20.205</td><td>28,763</td><td></td><td></td><td></td><td></td></t<>	CFDA 20.205	28,763				
CFDA 84.181 1,280 35,590 35,590 FREEBORN COUNTY Yes Yes CFDA 83.523 61 CFDA 83.544 151,481 CFDA 83.552 6,421 157,963 Yes GOODHUE COUNTY Yes Yes CFDA 20.601 413 CFDA 83.552 13,684 14,097 Yes Yes	CFDA 20.600	1,000				
State	CFDA 83.552	4,547				
FREEBORN COUNTY CFDA 83.523 CFDA 83.544 CFDA 83.552 GOODHUE COUNTY FREEBORN COUNTY FREE	CFDA 84.181	1,280				
CFDA 83.523 61 CFDA 83.544 151,481 CFDA 83.552 6,421 157,963 Yes GOODHUE COUNTY Yes Yes CFDA 20.601 413 CFDA 83.552 13,684 14,097 Yes Yes GRAND PORTAGE RESERVATION Yes Yes		35,590				
CFDA 83.544 151,481 CFDA 83.552 6,421 157,963 Yes GOODHUE COUNTY Yes Yes CFDA 20.601 413 CFDA 83.552 13,684 14,097 GRAND PORTAGE RESERVATION Yes Yes Yes Yes	FREEBORN COUNTY		Yes	Yes	Yes	
CFDA 83.552 6,421 / 157,963 GOODHUE COUNTY Yes Yes CFDA 20.601 413 / 13,684 / 14,097 GRAND PORTAGE RESERVATION Yes Yes Yes	CFDA 83.523	61				
GOODHUE COUNTY Yes Yes CFDA 20.601 CFDA 83.552 13,684 14,097 GRAND PORTAGE RESERVATION Yes Yes Yes Yes	CFDA 83.544	151,481				
GOODHUE COUNTY CFDA 20.601 CFDA 83.552 GRAND PORTAGE RESERVATION Yes Yes Yes Yes Yes Yes Yes Yes	CFDA 83.552	6,421				
CFDA 20.601 413 CFDA 83.552 13,684 14,097 GRAND PORTAGE RESERVATION Yes Yes Yes		157,963				
	GOODHUE COUNTY		Yes	Yes		
GRAND PORTAGE RESERVATION Yes Yes Yes	CFDA 20.601	413				
GRAND PORTAGE RESERVATION Yes Yes Yes	CFDA 83.552	13,684				
		14,097				
CFDA 16.575 33,811	GRAND PORTAGE RESERVATION		Yes	Yes	Yes	
	CFDA 16.575	33,811				

State of Minnesota Office of the State Auditor Statewide Single Audit

Adminstering Agency		Audit	Crosscutting Findings		Grant
Entity CFDA Number	Total	Report Acceptable	Non- federal	Federal	Non- compliance
GRANT COUNTY		Yes	Yes		
CFDA 83.544	1,893	103	105		
0.2.1. 60.6					
HENNEPIN COUNTY		Yes			
CFDA 16.542	85,515				
CFDA 16.575	97,413				
CFDA 16.579	2,290,194				
CFDA 16.588	721,131				
CFDA 83.552	560,644				
	3,754,897				
HOUSTON COUNTY		Yes	Yes		
CFDA 20.600	1,680				
CFDA 83.544	84,411				
CFDA 83.552	4,000				
	90,091				
HUBBARD COUNTY		Yes	Yes		
CFDA 16.575	16,451				
CFDA 20.600	12,223				
CFDA 83.544	20,400				
CFDA 83.552	4,000				
	53,074				
ISANTI COUNTY		Yes	Yes		
CFDA 83.552	5,206				
ISD 0191 BURNSVILLE		Yes			
CFDA 83.544	16,244				
ITASCA COUNTY		Yes	Yes		
CFDA 16.575	22,273				
CFDA 83.544	152,661				
CFDA 83.552	11,559				
	186,493				
JACKSON COUNTY		Yes	Yes		
CFDA 83.552	6,179				
KANABEC COUNTY		Yes	Yes		
CFDA 16.541	720				
CFDA 83.552	4,000				
	4,720				

State of Minnesota Office of the State Auditor Statewide Single Audit

Adminstering Agency		Audit	Crosscutting Findings		Grant
Entity CFDA Number	Total	Report Acceptable	Non- federal	Federal	Non- compliance
KANDIYOHI COUNTY		Yes	Yes		
CFDA 20.600	1,718				
CFDA 20.601	307				
CFDA 20.703	1,250				
CFDA 83.552	6,490				
	9,765				
KITTSON COUNTY		Yes	Yes		
CFDA 83.544	33,441				
CFDA 83.548	16,693				
CFDA 83.552	4,000				
	54,134				
KOOCHICHING COUNTY		Yes	Yes		
CFDA 20.703	1,250				
CFDA 83.552	800				
	2,050				
LAKE COUNTY		Yes	Yes		
CFDA 16.004	1,006				
CFDA 16.541	2,220				
CFDA 83.544	48,902				
CFDA 83.548	53,064				
CFDA 83.552	6,488				
	111,680				
LAKE OF THE WOODS COUNTY		Yes	Yes		
CFDA 83.552	4,000				
LE SUEUR COUNTY		Yes	Yes		
CFDA 16.575	3,007	105	105		
CFDA 16.579	25,000				
CFDA 83.552	4,000				
CFDA 93.596	168,333				
0.2.1. /0.0/0	200,340				
MAHNOMEN COUNTY	<u></u>	Yes	Yes		
CFDA 20.600	12,189				
CFDA 83.544	75,867				
CFDA 83.552	4,000				
	92,056				
MARSHALL COUNTY		Yes	Yes		
CFDA 16.575	12,093				
CFDA 83.544	213,597				

State of Minnesota Office of the State Auditor Statewide Single Audit

Adminstering Agency		Audit		cutting lings	Grant	
Entity CFDA Number	Total	Report Acceptable	Non- federal	Federal	Non- compliance	
CFDA 83.552	4,000					
	407,434					
MARTIN COUNTY		Yes	Yes	Yes		
CFDA 16.575	20,579					
CFDA 83.552	4,980 25,559					
MCLEOD COUNTY		Yes	Yes			
CFDA 20.601	363					
CFDA 83.552	6,932 7,295					
MEEKER COUNTY		Yes	Yes			
CFDA 16.575	23,126					
CFDA 20.703	1,500					
CFDA 83.552	4,720					
	29,346					
MIGRANT HEALTH SERVICES		Yes	Yes			
CFDA 16.575	27,726					
CFDA 16.588	38,270					
	65,996					
MILLE LACS COUNTY		Yes	Yes			
CFDA 16.575	14,022					
CFDA 83.552	1,374					
	15,396					
MN INSTITUTE OF PUBLIC HEALTH		Yes				
CFDA 16.541	81,221					
MOWER COUNTY		Yes	Yes			
CFDA 20.601	527					
CFDA 83.544	205,651					
CFDA 83.548 CFDA 83.552	88,637 6,210					
CFDA 85.552	301,025					
NICOLLET COUNTY		Yes	Yes			
CFDA 20.601	456					
CFDA 83.552	6,900 7,356					
NOBLES COUNTY		Yes	Yes			
CFDA 20.601	146					
CFDA 20.703	321					

State of Minnesota Office of the State Auditor Statewide Single Audit

Adminstering Agency		Audit		cutting lings	Grant	
Entity CFDA Number	Total	Report Acceptable	Non- federal	Federal	Non- compliance	
CFDA 83.552	4,382 4,849					
NORMAN COUNTY		Yes	Yes			
CFDA 83.544 CFDA 83.552	241,295 4,000 245,295					
OLMSTED COUNTY		Yes	Yes			
CFDA 83.534	21,388					
OTTER TAIL COUNTY CFDA 16.541 CFDA 20.601	1,000 694 1,694	Yes	Yes			
PACT 4 FAMILIES COLLABORATIVE		Yes	Yes			
CFDA 16.579	62,857					
PENNINGTON COUNTY		Yes	Yes			
CFDA 20.601 CFDA 83.534 CFDA 83.544	475 4,000 20,763 25,238					
PINE COUNTY		Yes	Yes			
CFDA 16.592 CFDA 83.534	14,729 4,246 18,975					
PIPESTONE COUNTY		Yes	Yes			
CFDA 20.601 CFDA 83.552	193 4,000 4,193					
POLK COUNTY		Yes	Yes			
CFDA 14.228	403,371					
CFDA 16.575	19,332					
CFDA 83.544	55,720					
CFDA 83.548	570,148					
CFDA 83.552	5,421 1,053,992					
POPE COUNTY		Yes	Yes			
CFDA 20.601	425					
CFDA 83.534	1,061					

Exhibit 4 (Continued)

Adminstering Agency		Audit		Crosscutting Findings Grant	
Entity CFDA Number	Total	Report Acceptable	Non- federal	Federal	Non- compliance
CFDA 83.552	4,000				
	5,486				
RAMSEY COUNTY		Yes	Yes		
CFDA 16.575	20,230				
CFDA 16.579	722,024				
CFDA 83.552	44,000				
	786,254				
RED LAKE BAND OF CHIPPEWA IND	DIANS	Yes	Yes	Yes	
CFDA 16.575	11,666	100	100	105	
CFDA 16.588	165,893				
	177,559				
REDWOOD COUNTY		Yes	Yes		
CFDA 20.703	1,500	103	103		
CFDA 83.552	6,200				
CI BIT 03.302	7,700				
DENIVILLE COLINITY		V	V		
RENVILLE COUNTY CFDA 20.600	2 000	Yes	Yes		
CFDA 20.600 CFDA 83.534	3,000				
CFDA 83.534 CFDA 83.548	1,821 11,610				
CFDA 63.346	16,431				
RICE COUNTY		Yes	Vac		
CFDA 20.600	31,574	ies	Yes		
CFDA 20.000 CFDA 83.534	10,197				
CFDA 83.534 CFDA 83.544	36,271				
CFDA 65.544	78,042				
D 0 011 0 011 1					
ROCK COUNTY	2.465	Yes	Yes		
CFDA 20.600	3,465				
CFDA 83.548	3,070				
	6,535				
ROSEAU COUNTY		Yes	Yes		
CFDA 83.544	838,880				
CFDA 83.552	4,000				
	842,880				
SCOTT COUNTY		Yes	Yes		
CFDA 83.534	990				
CFDA 83.544	48,957				
CFDA 83.552	15,073				
	65,020				
SHERBURNE COUNTY		Yes	Yes		
CFDA 16.542	12,495				

State of Minnesota Office of the State Auditor Statewide Single Audit

Adminstering Agency		Audit		Crosscutting Findings	
Entity CFDA Number	Total	Report Acceptable	Non- federal	Federal	Grant Non- compliance
CFDA 16.575	22,820				
CFDA 83.552	10,941				
	46,256				
SIBLEY COUNTY		Yes	Yes		
CFDA 16.541	3,960				
CFDA 83.544	42,013				
CFDA 83.552	4,000				
	49,973				
ST LOUIS COUNTY		Yes	Yes		
CFDA 16.004	495				
CFDA 16.579	261,806				
CFDA 20.600	30,875				
CFDA 20.601	818				
CFDA 83.544	7,951				
CFDA 83.548	80,964				
CFDA 83.552	25,405				
	408,314				
STEARNS COUNTY		Yes	Yes		
CFDA 83.552	27,266				
STEELE COUNTY		Yes	Yes		
CFDA 83.551	215,670	105	1 00		
CFDA 83.552	4,089				
	219,759				
STEVENS COUNTY		Yes	Yes		
CFDA 83.544	647				
CFDA 83.552	4,000				
	4,647				
TODD COUNTY		Yes	Yes		
CFDA 83.552	3,553				
WADAGUA COUNTRY		17	1 7.		
WABASHA COUNTY	12 604	Yes	Yes		
CFDA 20.600 CFDA 83.552	12,694				
CFDA 03.332	4,468				
WADENA COUNTY		Yes	Yes		
CFDA 83.552	5,500	103	103		
CI DA 03.332	=======================================				

State of Minnesota Office of the State Auditor Statewide Single Audit

Adminstering Agency		Audit		cutting dings	Grant
Entity CFDA Number	Total	Report Acceptable	Non- federal	Federal	Non- compliance
WASECA COUNTY		Yes	Yes		
CFDA 83.552	5,104				
WASHINGTON COUNTY		Yes			
CFDA 16.541	2,820	105			
CFDA 16.575	21,152				
CFDA 83.551	23,370				
CFDA 83.552	52,699				
GFB/1 05.552	100,041				
WATONWAN COUNTY		Yes	Yes		
CFDA 16.575	29,984				
CFDA 20.600	12,500				
CFDA 20.601	106				
CFDA 83.552	4,000				
	46,590				
WILKIN COUNTY		Yes	Yes		
CFDA 83.544	415,972				
CFDA 83.552	4,000				
	419,972				
WINONA COUNTY		Yes	Yes		
CFDA 16.004	358				
CFDA 16.575	3,480				
CFDA 16.588	25,471				
CFDA 20.601	774				
CFDA 83.534	12,824				
CFDA 83.544	39,961				
CFDA 83.552	6,847				
	89,715				
WRIGHT COUNTY		Yes	Yes		
CFDA 16.004	1,999				
CFDA 83.552	11,219				
	13,218				
YELLOW MEDICINE COUNTY		Yes	Yes		
CFDA 83.523	2,142				
CFDA 83.544	36,585				
CFDA 83.552	4,000				
	42,727				
MN - DEPARTMENT OF PUBLIC SERVICE	CE				
ISD 2853 LAC QUI PARLE VALLEY		Yes			
CFDA 81.041	8,044				

State of Minnesota Office of the State Auditor Statewide Single Audit

Adminstering Agency Entity CFDA Number		Audit		cutting dings	Grant
	Total	Report Acceptable	Non- federal	Federal	Non- compliance
CFDA 81.087	7,802				
	15,846				
MN - DEPARTMENT OF TRADE AND	ECONOMIC DEVE	LOPMENT			
CASS COUNTY		Yes	Yes		
CFDA 14.228	450,582				
CITY OF ADA		Yes	Yes	Yes	
CFDA 14.228	333,332				
CITY OF ALBERT LEA		Yes			
CFDA 14.228	392,166				
CITY OF BEMIDJI		Yes	Yes		
CFDA 14.228	375,548				
CITY OF BOCK		Yes	Yes	Yes	
CFDA 14.218	375,162				
CITY OF BRAINERD		Yes			
CFDA 14.228	295,222				
CITY OF CHISAGO CITY		Yes	Yes	Yes	
CFDA 14.228	555,901				
CITY OF CROOKSTON		Yes	Yes	Yes	
CFDA 14.228	97,924				
CITY OF DEER RIVER		Yes	Yes	Yes	
CFDA 14.228	933,742				
CITY OF DETROIT LAKES		Yes			
CFDA 14.228	582,555				
CITY OF DULUTH		Yes	Yes		
CFDA 17.246	45,126				

State of Minnesota Office of the State Auditor Statewide Single Audit

Adminstering Agency		Audit	Crosscutting Findings		Grant	
Entity CFDA Number	Total	Report Acceptable	Non- federal	Federal	Non- compliance	
CITY OF DUNNELL		Yes				
CFDA 14.228	163,559					
CITY OF EAST GRAND FORKS		Yes				
CFDA 14.228	2,885,316					
CITY OF EDEN VALLEY		Yes	Yes	Yes		
CFDA 14.228	444,453					
CITY OF FARIBAULT		Yes	Yes			
CFDA 14.228	181,193					
CITY OF FOLEY		Yes	Yes			
CFDA 14.228	442,000					
CITY OF FRAZEE		Yes	Yes		Yes	
CFDA 14.228	476,634					
CITY OF FROST		Yes	Yes			
CFDA 14.228	439,442					
CITY OF HACKENSACK		Yes	Yes	Yes		
CFDA 14.228	592,498					
CITY OF HUTCHINSON		Yes				
CFDA 14.228	548,511					
CITY OF KILKENNY		Yes	Yes	Yes		
CFDA 14.228	532,834					
CITY OF LAKE CITY		Yes	Yes	Yes		
CFDA 14.228	379,000					
CITY OF MAHNOMEN		Yes				
CFDA 14.228	710,101					

State of Minnesota Office of the State Auditor Statewide Single Audit

Adminstering Agency Entity CFDA Number		Audit	Crosscutting Findings		Grant
	Total A	Report Acceptable	Non- federal	Federal	Non- compliance
CITY OF MANKATO		Yes			
CFDA 14.228	304,580				
CITY OF MINNEAPOLIS		Yes	Yes	Yes	
CFDA 17.246	251,144				
CITY OF MONTICELLO CFDA 14.228	500,000	Yes			
CITY OF MOUNTAIN LAKE		Yes	Yes	Yes	
CFDA 14.228	300,000				
CITY OF PALISADE		Yes			
CFDA 14.228	683,507				
CITY OF PERHAM		Yes	Yes	Yes	
CFDA 14.218	405,730				
CITY OF ROYALTON		Yes	Yes	Yes	
CFDA 14.228	565,833				
CITY OF SPRING VALLEY		Yes	Yes		
CFDA 14.228	363,811				
CITY OF ST PAUL		Yes			
CFDA 14.228	300,000				
CFDA 66.458	5,053,225 5,353,225				
CITY OF ST PETER		Yes	Yes		
CFDA 14.228	369,420				
CITY OF VERGAS		Yes	Yes	Yes	
CFDA 14.228	242,599				
CITY OF WARREN		Yes			
CFDA 14.228	1,129,082				

State of Minnesota Office of the State Auditor Statewide Single Audit

Adminstering Agency Entity CFDA Number		Audit	Crosscutting Findings		Grant
		Report Acceptable	Non- federal	Federal	Non- compliance
CLAY COUNTY		Yes	Yes		
CFDA 14.228	45,425				
DAKOTA COUNTY		Yes	Yes		
CFDA 17.246	150,194				
INTER-COUNTY COMMUNITY COUN	CIL	Yes			
CFDA 14.231	11,063				
CFDA 14.235	4,650 15,713				
KANDIYOHI COUNTY		Yes	Yes		
CFDA 66.458	4,270,702				
CFDA 66.468	1,974,940				
	6,245,642				
KITTSON COUNTY		Yes	Yes		
CFDA 14.228	423,440	100	100		
LAKES & PINES COMM ACT COUNCIL	L	Yes			
CFDA 14.228	1,166,137				
MARSHALL COUNTY		Yes	Yes		
CFDA 14.228	405,661	100	100		
MEEKER COUNTY		Yes	Yes		
CFDA 14.228	240,000	103	103		
01211 11.220					
MID-MINNESOTA DEVELOPMENT CO	OMM	Yes	Yes		
CFDA 14.228	838,875	103	105		
CI DI 11.220					
MN VALLEY ACTION COUNCIL		Yes			
CFDA 17.246	67,165	103			
CI DII 17.210					
OLMSTED COUNTY		Yes	Yes		
CFDA 14.228	161,806	105	103		
5.2					
RAMSEY COUNTY		Yes	Yes		
CFDA 17.255	204,533	1 68	1 68		
CIDII 11.233					

State of Minnesota Office of the State Auditor Statewide Single Audit

Adminstering Agency		Audit	Crosscutting Findings		Grant	
Entity CFDA Number		Report Acceptable	Non- federal	Federal	Non- compliance	
DED WING UP (**				
RED WING HRA	201 551	Yes				
CFDA 14.228	391,771					
REGION NINE DEVELOPMENT COMM	IISSION	Yes				
CFDA 59.037	122,924					
		**				
ST PAUL REGIONAL WATER SERVICE		Yes				
CFDA 66.468	1,104,921					
STEARNS-BENTON EMPLOYMENT TI	RNG CN	Yes	Yes			
CFDA 17.255	200,055					
SW MN PIC		Yes				
CFDA 17.255	665,202					
THREE RIVERS COMM ACT PROG		Yes				
CFDA 10.420	20,298	108				
C1 D11 10.120						
TRI-COUNTY ACTION PROGRAMS		Yes	Yes	Yes		
CFDA 14.219	301,399					
UPPER MN VALLEY REG DEVELOP C	OMM	Yes				
CFDA 14.228	994,110					
WASECA COUNTY		Yes	Yes			
CFDA 14.228	12,027					
WEST CENTRAL MN COMM ACTION	INC	Yes				
CFDA 14.228	619,976	103				
5.2 1 <u></u> -0	=====					
WESTERN LAKE SUPERIOR SANITAR		Yes	Yes			
CFDA 66.458	16,635,494					
WODVEODCE DEVELOPMENT INC		Vac	Vaa	Vaa		
WORKFORCE DEVELOPMENT INC	260.057	Yes	Yes	Yes		
CFDA 17.255	360,957					

State of Minnesota Office of the State Auditor Statewide Single Audit

Adminstering Agency		Audit		Crosscutting Findings	
Entity CFDA Number	Total	Report Acceptable	Non- federal	Federal	Grant Non- compliance
MN - DEPARTMENT OF TRANSPORTATION	ON				
AITKIN COUNTY		Yes	Yes		
CFDA 20.205	402,216				
ANOKA COUNTY		Yes	Yes		
CFDA 20.205	2,866,600				
ARROWHEAD REG DEVELOP COMM		Yes			
CFDA 20.205	387,798				
BECKER COUNTY		Yes	Yes		
CFDA 20.219	26,500				
CFDA 20.509	71,353 97,853				
BROWN COUNTY		Yes	Yes		
CFDA 20.509	50,636				
CARLTON COUNTY		Yes	Yes		
CFDA 20.106	629,320				
CFDA 20.205	632,629 1,261,949				
CARVER COUNTY		Yes	Yes		
CFDA 20.509	66,448				
CASS COUNTY		Yes	Yes		
CFDA 20.205	407,524				
CHISAGO COUNTY		Yes	Yes		
CFDA 20.509	78,508				
CITY OF ALBERT LEA		Yes			
CFDA 20.600	29,945				
CITY OF ALEXANDRIA		Yes	Yes		
CFDA 20.205	303,533				
CITY OF BEMIDJI		Yes	Yes		
CFDA 20.106	71,282				

State of Minnesota Office of the State Auditor Statewide Single Audit

Adminstering Agency		Audit	Crosscutting Findings		Grant
Entity CFDA Number	Total	Report Acceptable	Non- federal	Federal	Non- compliance
CFDA 20.509	50,557				
	121,839				
CITY OF BRAINERD		Yes			
CFDA 16.541	2,220				
CFDA 20.106	93,338				
CFDA 20.509	98,044				
CFDA 20.600	22,501				
CFDA 20.601	1,104 217,207				
CITY OF CAMBRIDGE		Yes	Yes		Yes
CFDA 20.106	702,550	100	105		100
CITY OF DILL LITTL		V	V		
CITY OF DULUTH CFDA 20.205	3,815,069	Yes	Yes		
CFDA 20.203	3,813,009				
CITY OF FARIBAULT		Yes	Yes		
CFDA 20.106	389,979				
CFDA 20.509	21,672 411,651				
CITY OF GRANITE FALLS		Yes	Yes	Yes	
CFDA 20.509	60,544				
CITY OF HIBBING		Yes	Yes		
CFDA 20.509	21,837				
CITY OF HUTCHINSON		Yes			
CFDA 20.106	26,767				
CITY OF MANKATO		Yes			
CFDA 20.106	192,474				
CFDA 20.509	337,185				
CFDA 20.600	25,976				
	555,635				
CITY OF MONTEVIDEO		Yes			
CFDA 20.509	16,459				
CITY OF MONTICELLO		Yes			
CFDA 20.509	7,070	105			
CI DI1 20.50)					

State of Minnesota Office of the State Auditor Statewide Single Audit

Adminstering Agency Entity CFDA Number		Audit	Crosscutting Findings		Grant	
	Total	Report Acceptable	Non- federal	Federal	Non- compliance	
CITY OF MOORHEAD		Yes		Yes		
CFDA 20.509	269					
CFDA 20.600	26,000					
CFDA 20.601	441					
	26,710					
CITY OF NEW ULM		Yes				
CFDA 20.601	534					
CITY OF NORTH MANKATO		Yes				
CFDA 20.205	600,712					
CITY OF NORTHFIELD		Yes				
CFDA 20.509	72,640					
CITY OF RAMSEY		Yes	Yes			
CFDA 20.205	4,329,124					
CITY OF RED WING		Yes				
CFDA 20.106	2,034,865					
CFDA 20.509	52,280 2,087,145					
CITY OF RICHFIELD		Yes				
CFDA 20.205	629,259					
CITY OF ROCHESTER		Yes				
CFDA 20.106	3,993,967					
CFDA 20.205	171,139					
	4,165,106					
CITY OF ROSEVILLE		Yes				
CFDA 20.205	1,760,863					
CITY OF ST CLOUD		Yes	Yes			
CFDA 20.106	3,928,852					
CFDA 20.205	1,032,503 4,961,355					
CITY OF ST PAUL		Yes				
CFDA 20.205	536,938					

State of Minnesota Office of the State Auditor Statewide Single Audit

Adminstering Agency Entity CFDA Number		Audit	Crosscutting Findings		Grant	
	Total	Report Acceptable	Non- federal	Federal	Non- compliance	
CITY OF ST PETER	45.050	Yes	Yes			
CFDA 20.509	65,379					
CITY OF VIRGINIA		Yes	Yes			
CFDA 20.509	17,033					
CLAY COUNTY		Yes	Yes			
CFDA 20.509	28,840					
CLEARWATER COUNTY		Yes	Yes			
CFDA 20.509	25,821					
COTTONWOOD COUNTY		Yes	Yes			
CFDA 20.509	53,472					
CFDA 20.601	193 53,665					
DAKOTA COUNTY		Yes	Yes			
CFDA 20.205	5,365,917					
DULUTH AIRPORT AUTHORITY		Yes	Yes			
CFDA 20.106	635,734					
DULUTH TRANSIT AUTHORITY		Yes				
CFDA 20.509	<u>814</u>					
FILLMORE COUNTY		Yes	Yes			
CFDA 83.544	<u>253,882</u>					
GOODHUE COUNTY		Yes	Yes			
CFDA 20.205	111,280					
CFDA 20.600	1,000 112,280					
HENNEPIN COUNTY		Yes				
CFDA 20.205	6,001,459					
HUBBARD COUNTY		Yes	Yes			
CFDA 20.205	402,000					

State of Minnesota Office of the State Auditor Statewide Single Audit

Exhibit 4 (Continued)

Adminstering Agency		Audit		cutting dings	Grant	
Entity CFDA Number	Total	Report Acceptable	Non- federal	Federal	Non- compliance	
CFDA 20.509	68,744 470,744					
ISANTI COUNTY		Yes	Yes			
CFDA 20.509	112,989					
KITTSON COUNTY		Yes	Yes			
CFDA 20.205	216,000					
LAKE COUNTY		Yes	Yes			
CFDA 20.205	721,372					
LAKE OF THE WOODS COUNTY		Yes	Yes			
CFDA 20.205	335,626					
CFDA 20.509	6,647					
	342,273					
MAHNOMEN COUNTY		Yes	Yes			
CFDA 20.509	15,784					
MARTIN COUNTY		Yes	Yes	Yes		
CFDA 20.205	166,303					
CFDA 20.509	40,170					
	206,473					
METRO AIRPORTS COMMISSION		Yes				
CFDA 20.106	30,824,374					
METROPOLITAN COUNCIL		Yes	Yes			
CFDA 20.106	31,689					
CFDA 20.205	2,720,615					
CFDA 20.505	608,224					
CFDA 20.507	142,859 3,503,387					
MILLE LACS COUNTY		Yes	Yes			
CFDA 20.005	2,209					
CFDA 20.601	210 2,419					
MORRISON COUNTY		Yes	Yes			
CFDA 20.205	443,189					
CFDA 20.509	17,946					
	461,135					
	401,133					

State of Minnesota Office of the State Auditor Statewide Single Audit

Adminstering Agency Entity CFDA Number		Audit		cutting lings	Grant
	Total	Report Acceptable	Non- federal	Federal	Non- compliance
MOWER COUNTY		Yes	Yes		
CFDA 20.509	195,398				
MPLS PARK & RECREATION BD		Yes			
CFDA 20.205	103,128				
NOBLES COUNTY		Yes	Yes		
CFDA 20.205	535,777				
OLMSTED COUNTY		Yes	Yes		
CFDA 20.205	2,865,193				
CFDA 20.505	266,174				
CFDA 20.600	17,583				
CFDA 20.601	1,126				
	3,150,076				
OTTER TAIL COUNTY		Yes	Yes		
CFDA 20.205	600,000				
PINE COUNTY		Yes	Yes		
CFDA 20.205	120,735				
POLK COUNTY		Yes	Yes		
CFDA 20.205	473,512				
POPE COUNTY		Yes	Yes		
CFDA 20.205	180,359				
RAINBOW RIDER		Yes	Yes		
CFDA 20.509	488,587				
RAMSEY COUNTY		Yes	Yes		
CFDA 20.205	7,860,979				
CFDA 20.507	1,028,193				
CFDA 20.601	1,217 8,890,389				
RED LAKE BAND OF CHIPPEWA INDI	IANS	Yes	Yes	Yes	
CFDA 20.513	38,748	- ••			

State of Minnesota Office of the State Auditor Statewide Single Audit

Adminstering Agency		Audit	Crosscutting Findings		Grant
Entity CFDA Number	Total	Report Acceptable	Non- federal	Federal	Non- compliance
ROCK COUNTY		Yes	Yes		
CFDA 20.205	248,539	105	105		
CFDA 20.509	32,914				
	281,453				
ROSEAU COUNTY		Yes	Yes		
CFDA 20.205	840,000				
SCOTT COUNTY		Yes	Yes		
CFDA 20.005	6,221				
CFDA 20.509	73,571				
CFDA 20.601	1,271				
=	81,063				
SEMCAC INC		Yes			
CFDA 93.044	92,570				
SHERBURNE COUNTY		Yes	Yes		
CFDA 20.205	759,929				
CFDA 20.509	146,838				
=	906,767				
SIBLEY COUNTY		Yes	Yes		
CFDA 20.205	16,311				
SOUTHWEST METRO TRANSIT COMM	IISSIO	Yes	Yes	Yes	
CFDA 20.500	2,173,653				
STEARNS COUNTY		Yes	Yes		
CFDA 20.205	2,304,976	105	105		
-					
STEELE COUNTY		Yes	Yes		
CFDA 20.509	22,249				
CFDA 20.600	21,583				
CFDA 20.703	1,500 45,332				
SW MN OPPORTUNITY CNL		Yes			
CFDA 20.509	57,002				
THREE RIVERS COMM ACT PROG		Yes			
CFDA 20.509	65,519	105			
CI DI1 20.307					

State of Minnesota Office of the State Auditor Statewide Single Audit

Adminstering Agency		Audit	Crosscutting Findings		Grant
Entity CFDA Number	Total	Report Acceptable	Non- federal	Federal	Non- compliance
TODD COUNTY		Yes	Yes		
CFDA 20.205	134,764				
TRI-COUNTY ACTION PROGRAMS		Yes	Yes	Yes	
CFDA 20.507	38,766				
TRI-VALLEY OPPORTUNITY COUNC	IL INC	Yes			
CFDA 20.509	254,303				
UPPER MN VALLEY REG DEVELOP C	COMM	Yes			
CFDA 20.205	37,809				
CFDA 20.205	5,693 43,502				
WADENA COUNTY		Yes	Yes		
CFDA 20.205	1,626,879	100	100		
WASECA COUNTY		Yes	Yes		
CFDA 20.205	970,576				
WATONWAN COUNTY		Yes	Yes		
CFDA 20.205	276,978				
CFDA 20.509	11,356 288,334				
WESTERN COMMUNITY ACTION INC		Yes	Yes	Yes	
CFDA 20.509	488,074				
WRIGHT COUNTY		Yes	Yes		
CFDA 20.205	664				
MN - HISTORICAL SOCIETY					
CITY OF EDEN PRAIRIE		Yes			
CFDA 15.904	2,142				
CITY OF MINNEAPOLIS		Yes	Yes	Yes	
CFDA 15.904	9,000				

State of Minnesota Office of the State Auditor Statewide Single Audit

Adminstering Agency		Audit	Crosscutting Findings		Grant	
Entity CFDA Number	Total	Report Acceptable	Non- federal	Federal	Non- compliance	
MN - HOUSING FINANCE AGENCY						
BI-COUNTY COMM ACTION COUNCIL		Yes				
CFDA 14.239	40,055					
CITY OF CRYSTAL		Yes	Yes			
CFDA 14.239	76,000					
CLAY COUNTY		Yes	Yes			
CFDA 93.558	27,870					
HEARTLAND COMMUNITY ACTION A		Yes				
CFDA 14.239	116,624					
CFDA 93.558	61,626					
	178,250					
KOOTASCA COMM ACTION INC		Yes				
CFDA 14.239	153,963					
CFDA 93.558	109,655					
- -	263,618					
METROPOLITAN COUNCIL		Yes	Yes			
CFDA 14.241	148,978					
MN VALLEY ACTION COUNCIL		Yes				
CFDA 14.239	692,995					
NW COMM ACTION INC		Yes				
CFDA 14.239	93,971					
=						
OLMSTED COUNTY		Yes	Yes			
CFDA 14.238	6,933					
PERSPECTIVES INC		Yes				
CFDA 14.238	52,251					
THREE RIVERS COMM ACT PROG		Yes				
CFDA 14.239	12,500					
CFDA 93.558	281,253					
_	293,753					

State of Minnesota Office of the State Auditor Statewide Single Audit

Total Report Non-federal Federal Non-federal Federal Non-federal Federal Non-federal Report	Adminstering Agency		Audit		cutting dings	Grant
TRI-VALLEY OPPORTUNITY COUNCIL INC	Entity	Total	Report		Federal	Non-
TRI-VALLEY OPPORTUNITY COUNCIL INC CFDA 14.239 218,775 CFDA 93.558 113,537 332,312 WEST CENTRAL MN COMM ACTION INC CFDA 14.239 288,909 WESTERN COMMUNITY ACTION INC CFDA 14.239 266,844 WORKFORCE DEVELOPMENT INC CFDA 14.863 24,071 MN - MINNESOTA PLANNING GOODWILL INDUSTRIES/EASTER SEALS CFDA 17.253 175,788 MN - POLLUTION CONTROL AGENCY AITKIN COUNTY Yes Yes Yes CFDA 66.458 8,500 BROWN COUNTY Yes Yes Yes CHIPPEWA COUNTY CFDA 61.041 92,629 CHIPPEWA COUNTY CFDA 81.041 92,629 CITY OF MOUNTAIN LAKE CFDA 81.079 13,233 COOK COUNTY Yes Yes Yes	TRI-COUNTY ACTION PROGRAMS		Yes	Yes	Yes	
CFDA 14.239	CFDA 14.239 =	198,604				
CFDA 93.558	TRI-VALLEY OPPORTUNITY COUNCIL	INC	Yes			
WEST CENTRAL MN COMM ACTION INC CFDA 14.239 288,909 WESTERN COMMUNITY ACTION INC CFDA 14.239 266,844 WORKFORCE DEVELOPMENT INC Yes Yes Yes Yes	CFDA 14.239	218,775				
WEST CENTRAL MN COMM ACTION INC CFDA 14.239 Yes Yes WESTERN COMMUNITY ACTION INC CFDA 14.239 Yes Yes Yes WORKFORCE DEVELOPMENT INC CFDA 14.863 Yes Yes Yes MN - MINNESOTA PLANNING 	CFDA 93.558	113,537				
WESTERN COMMUNITY ACTION INC		332,312				
WESTERN COMMUNITY ACTION INC	WEST CENTRAL MN COMM ACTION IN	IC.	Yes			
WESTERN COMMUNITY ACTION INC CFDA 14.239 266,844 WORKFORCE DEVELOPMENT INC CFDA 14.863 24,071 MN - MINNESOTA PLANNING GOODWILL INDUSTRIES/EASTER SEALS CFDA 17.253 175,788 MN - POLLUTION CONTROL AGENCY AITKIN COUNTY CFDA 66.458 BROWN COUNTY TOFDA 66.458 CHIPPEWA COUNTY CFDA 66.458 CHIPPEWA COUNTY TOFDA 81.041 92,629 CITY OF MOUNTAIN LAKE CFDA 81.079 13,233 COOK COUNTY Yes Yes Yes Yes Yes Yes Yes Yes Yes Ye			105			
CFDA 14.239	=					
WORKFORCE DEVELOPMENT INC	WESTERN COMMINITY ACTION INC		Vac	Vac	Vac	
WORKFORCE DEVELOPMENT INC CFDA 14.863 24,071 MN - MINNESOTA PLANNING GOODWILL INDUSTRIES/EASTER SEALS CFDA 17.253 175,788 MN - POLLUTION CONTROL AGENCY AITKIN COUNTY CFDA 66.458 BROWN COUNTY CFDA 66.458 CHIPPEWA COUNTY CFDA 66.458 CHIPPEWA COUNTY CFDA 81.041 92,629 CITY OF MOUNTAIN LAKE CFDA 81.079 13,233 COOK COUNTY Yes Yes Yes Yes Yes Yes Yes Yes Yes Ye		266 944	res	res	res	
CFDA 14.863	CFDA 14.239 =	200,644				
CFDA 14.863	WODIZEODCE DEVELODMENTE INC		3 7	37	W.	
MN - MINNESOTA PLANNING GOODWILL INDUSTRIES/EASTER SEALS CFDA 17.253 MN - POLLUTION CONTROL AGENCY AITKIN COUNTY CFDA 66.458 BROWN COUNTY Yes Yes CFDA 66.458 CHIPPEWA COUNTY CFDA 81.041 P2,629 CITY OF MOUNTAIN LAKE CFDA 81.079 13,233 COOK COUNTY Yes Yes Yes Yes Yes Yes		24.071	Yes	Yes	Yes	
GOODWILL INDUSTRIES/EASTER SEALS	CFDA 14.803 =	24,071				
CFDA 17.253 175,788 MN - POLLUTION CONTROL AGENCY AITKIN COUNTY Yes Yes CFDA 66.458 8,500 Yes BROWN COUNTY Yes Yes CFDA 66.458 78,289 Yes CHIPPEWA COUNTY Yes Yes CFDA 81.041 92,629 CITY OF MOUNTAIN LAKE Yes Yes CFDA 81.079 13,233 COOK COUNTY Yes Yes	MN - MINNESOTA PLANNING					
MN - POLLUTION CONTROL AGENCY AITKIN COUNTY CFDA 66.458 BROWN COUNTY CFDA 66.458 78,289 CHIPPEWA COUNTY CFDA 81.041 92,629 CITY OF MOUNTAIN LAKE CFDA 81.079 13,233 COOK COUNTY Yes Yes Yes Yes Yes Yes Yes Y	GOODWILL INDUSTRIES/EASTER SEAL	LS.	Yes			
AITKIN COUNTY CFDA 66.458 BROWN COUNTY CFDA 66.458 CHIPPEWA COUNTY CFDA 81.041 CITY OF MOUNTAIN LAKE CFDA 81.079 13,233 COOK COUNTY Yes Yes Yes Yes Yes Yes Yes Yes Yes Ye	CFDA 17.253	175,788				
AITKIN COUNTY CFDA 66.458 BROWN COUNTY CFDA 66.458 CHIPPEWA COUNTY CFDA 81.041 CITY OF MOUNTAIN LAKE CFDA 81.079 13,233 COOK COUNTY Yes Yes Yes Yes Yes Yes Yes Yes Yes Ye	NO. DOLLWEYON CONTROL ACTIVITY					
CFDA 66.458 8,500 BROWN COUNTY Yes Yes CFDA 66.458 78,289 CHIPPEWA COUNTY Yes Yes CFDA 81.041 92,629 CITY OF MOUNTAIN LAKE Yes Yes CFDA 81.079 13,233 COOK COUNTY Yes Yes			V	V		
BROWN COUNTY CFDA 66.458 78,289 CHIPPEWA COUNTY CFDA 81.041 92,629 CITY OF MOUNTAIN LAKE CFDA 81.079 13,233 COOK COUNTY Yes Yes Yes Yes Yes Yes Yes		9.500	res	res		
CFDA 66.458 78,289 CHIPPEWA COUNTY Yes Yes CFDA 81.041 92,629 CITY OF MOUNTAIN LAKE CFDA 81.079 13,233 COOK COUNTY Yes Yes	CrDA 00.438 =	8,300				
CFDA 66.458 78,289 CHIPPEWA COUNTY Yes Yes CFDA 81.041 92,629 CITY OF MOUNTAIN LAKE CFDA 81.079 13,233 COOK COUNTY Yes Yes	BROWN COUNTY		Yes	Yes		
CFDA 81.041 92,629 CITY OF MOUNTAIN LAKE Yes Yes Yes CFDA 81.079 13,233 COOK COUNTY Yes Yes	CFDA 66.458	78,289				
CFDA 81.041 92,629 CITY OF MOUNTAIN LAKE Yes Yes Yes CFDA 81.079 13,233 COOK COUNTY Yes Yes	_					
CITY OF MOUNTAIN LAKE CFDA 81.079 13,233 COOK COUNTY Yes Yes Yes			Yes	Yes		
CFDA 81.079 13,233 Yes Yes	CFDA 81.041	92,629				
CFDA 81.079 13,233 Yes Yes						
COOK COUNTY Yes Yes		12 222	Yes	Yes	Yes	
	CFDA 81.079 =	13,233				
	COOK COUNTY		Yes	Yes		
C1 D11 UU:T3U 17:3U1	CFDA 66.458	79,307				

State of Minnesota Office of the State Auditor Statewide Single Audit

Adminstering Agency		Audit	Crosscutting Findings		Grant
Entity CFDA Number	Total	Report Acceptable	Non- federal	Federal	Non- compliance
COTTONWOOD COUNTY		Yes	Yes		
CFDA 66.458	26,463				
LAKE COUNTY		Yes	Yes		
CFDA 66.458	70,000				
LE SUEUR COUNTY		Yes	Yes		
CFDA 81.041	91,878				
MILLE LACS COUNTY		Yes	Yes		
CFDA 81.079	18,100				
OLMSTED COUNTY		Yes	Yes		
CFDA 66.458	26,013				
ST LOUIS COUNTY		Yes	Yes		
CFDA 66.458	18,000				
WINONA COUNTY		Yes	Yes		
CFDA 66.032	2,665				
MN - PUBLIC FACILITIES AUTHORITY					
CITY OF BEJOU		Yes	Yes	Yes	
CFDA 66.458	699,711				
CITY OF COKATO		Yes	Yes	Yes	
CFDA 66.468	476,574				
CITY OF ELY		Yes	Yes	Yes	
CFDA 66.458	361,214				
CFDA 66.468	460,111 821,325				
CITY OF FROST		Yes	Yes		
CFDA 66.458	158,500				
CITY OF HACKENSACK		Yes	Yes	Yes	
	380 347	103	105	105	
CFDA 66.458	380,347				

State of Minnesota Office of the State Auditor Statewide Single Audit

Adminstering Agency		Audit	Crosscutting Findings		Grant
Entity CFDA Number	Total	Report Acceptable	Non- federal	Federal	Non- compliance
CITY OF HANOVER		Yes	Yes	Yes	
CFDA 66.458	1,702,674				
CITY OF JORDAN		Yes			
CFDA 66.458	4,594,342				
CITY OF LAKE CITY		Yes	Yes	Yes	
CFDA 66.458	862,017				
CITY OF LITCHFIELD		Yes			
CFDA 66.468	968,715				
CITY OF MAYER		Yes	Yes	Yes	
CFDA 66.458	689,274				
CITY OF MELROSE		Yes			
CFDA 66.468	415,965				
CITY OF NASHWAUK		Yes	Yes		
CFDA 66.468	448,273				
CITY OF NORTHFIELD		Yes			
CFDA 66.458	8,112,802				
CITY OF PERHAM		Yes	Yes	Yes	
CFDA 66.468	574,541				
CITY OF ROYALTON		Yes	Yes	Yes	
CFDA 66.468	279,480				
CITY OF SAVAGE		Yes	Yes		
CFDA 66.468	4,373,989				
CITY OF ST MICHAEL		Yes	Yes	Yes	
CFDA 66.458	4,005,519				

State of Minnesota Office of the State Auditor Statewide Single Audit

Adminstering Agency	ring Agency Audit			cutting lings	Grant
Entity CFDA Number	Total	Report Acceptable	Non- federal	Federal	Non- compliance
CITY OF TOWER		Yes	Yes	Yes	
CFDA 66.468	775,944				
CITY OF TWO HARBORS		Yes	Yes	Yes	
CFDA 66.468	667,125				
CITY OF VIRGINIA		Yes	Yes		
CFDA 66.468	2,965,932				
CITY OF WALKER		Yes			
CFDA 66.468	<u>475,264</u>				
LITCHFIELD PUBLIC UTILITIES COM	MISSIO	Yes			
CFDA 66.468	968,715				
MARSHALL-POLK RURAL WATER		Yes			
CFDA 10.760	708,000				
METROPOLITAN COUNCIL		Yes	Yes		
CFDA 66.458	26,982,651				
MN - STATE COLLEGES AND UNIVERSIT	ΓIES				
ANOKA COUNTY		Yes	Yes		
CFDA 17.250	2,307				
CITY OF ST PAUL		Yes			
CFDA 17.250	19,514				
INTERMEDIATE SCHOOL DISTRICT 2	287	Yes			
CFDA 84.243	131,400				
INTERMEDIATE SCHOOL DISTRICT 9	17	Yes	Yes		
CFDA 84.243	94,914				
ISD 0011 ANOKA-HENNEPIN		Yes	Yes		
CFDA 84.048	10,410				

State of Minnesota Office of the State Auditor Statewide Single Audit

Adminstering Agency		Audit	Crosscutting Findings		Grant	
Entity CFDA Number	Total	Report Acceptable	Non- federal	Federal	Non- compliance	
MN ASSN OF COMMUNITY REHABILITA	TION ORGANI	ZATIONS				
LIFETRACK RESOURCES		Yes				
CFDA 17.253	12,192					
MN CHIPPEWA TRIBE						
BOIS FORTE RES BUS COMM		Yes	Yes			
CFDA 11.303	14,238					
CFDA 66.600	3,590 17,828					
GRAND PORTAGE RESERVATION		Yes	Yes	Yes		
CFDA 93.045	12,154					
ISD 0316 COLERAINE		Yes	Yes	Yes		
CFDA 15.130	3,761					
ISD 0625 ST PAUL		Yes				
CFDA 15.130	14,129					
ISD 0706 VIRGINIA		Yes	Yes	Yes		
CFDA 15.130	645					
SSD 1 MINNEAPOLIS		Yes				
CFDA 15.130	4,184					
MN HOUSING PARTNERSHIP						
KOOTASCA COMM ACTION INC		Yes				
CFDA 14.169	559					
SCOTT CARVER DAKOTA COMM ACT	AGEN	Yes				
CFDA 14.231	12,116					
THREE RIVERS COMM ACT PROG		Yes				
CFDA 14.231	10,000					
TRI-VALLEY OPPORTUNITY COUNCIL	L INC	Yes				
CFDA 14.231	10,000					

State of Minnesota Office of the State Auditor Statewide Single Audit

Adminstering Agency	Audit			Crosscutting Findings		
Entity CFDA Number	Total	Report Acceptable	Non- federal	Federal	Non- compliance	
MN INDIAN AREA AGENCY ON AGING						
BOIS FORTE RES BUS COMM		Yes	Yes			
CFDA 93.045	14,548					
MN RIVER VALLEY ED DISTRICT						
ISD 0378 DAWSON-BOYD		Yes	Yes			
CFDA 84.027	85,203					
CFDA 84.173	8,894					
CFDA 84.181	16,171					
_	110,268					
ISD 2853 LAC QUI PARLE VALLEY		Yes				
CFDA 84.027	93,507	105				
=						
MN RIVER VALLEY SPEC ED COOP						
ISD 0717 JORDAN		Yes	Yes	Yes		
CFDA 84.027	47,532					
ISD 0720 SHAKOPEE		Yes				
CFDA 84.027	262,756					
CFDA 84.173	31,783					
	294,539					
ISD 2890 RENVILLE COUNTY WEST		Yes	Yes	Yes		
CFDA 84.027	50,193					
=						
MPLS MED RESEARCH FOUNDATION						
PARK NICOLLET HEALTH SERVICES		Yes				
CFDA 93.837	124,232					
NAT'L ASSOC OF PRIVATE INDUSTRY CO	OUNCILS					
CITY OF ST PAUL		Yes				
CFDA 17.253	147,799	100				
=	,					
NAT'L SENIOR CITIZENS & RESEARCH C	ENTER					
CITY OF DULUTH		Yes	Yes			
CITTOF DULUTH		103	1 05			

State of Minnesota Office of the State Auditor Statewide Single Audit

Adminstering Agency Entity CFDA Number		Audit		cutting dings	Grant	
	Total	Report Acceptable	Non- federal	Federal	Non- compliance	
NE METRO INTERDISTRICT NO 916						
ISD 0624 WHITE BEAR LAKE		Yes	Yes			
CFDA 84.048	22,380					
ISD 0831 FOREST LAKE		Yes	Yes	Yes		
CFDA 84.048	21,405					
ISD 0832 MAHTOMEDI		Yes	Yes	Yes		
CFDA 84.048	7,969					
NICOLLET COUNTY						
MN VALLEY ACTION COUNCIL		Yes				
CFDA 10.551	6,163					
CFDA 93.558	144,950 151,113					
NOBLES COUNTY						
SW MN OPPORTUNITY CNL		Yes				
CFDA 93.778	20,696					
NORTH CENTRAL SERVICE COOP						
ISD 0882 MONTICELLO		Yes	Yes	Yes		
CFDA 84.027	33,795					
CFDA 84.173	2,100					
	35,895					
NORTH COUNTRY CHS						
BELTRAMI COUNTY		Yes	Yes			
CFDA 93.110	37,419					
CFDA 93.575	10,514					
CFDA 93.994	44,836					
	92,769					
NORTH COUNTRY VOCATIONAL CENT	ΓER					
ISD 0115 CASS LAKE - BENA		Yes	Yes	Yes		
CFDA 84.048	982					
CFDA 84.048	11,514					
CFDA 84.278	2,426					
	14,922					

State of Minnesota Office of the State Auditor Statewide Single Audit

Exhibit 4 (Continued)

Adminstering Agency Entity CFDA Number		Audit	Crosscutting Findings		Grant	
	Total	Report Acceptable	Non- federal	Federal	Non- compliance	
NORTH DAKOTA - DEPT OF EDUCATION						
MIGRANT HEALTH SERVICES		Yes	Yes			
CFDA 84.011	9,962					
TRI-VALLEY OPPORTUNITY COUNCIL	L INC	Yes				
CFDA 84.011	81,136					
NORTH DAKOTA-DEPT OF HUMAN SERV	/ICES					
CLAY-WILKIN OPPORTUNITY COUNC	CIL	Yes				
CFDA 93.110	26,557					
CFDA 93.575	322,894					
	349,451					
TRI-VALLEY OPPORTUNITY COUNCIL	LINC	Yes				
CFDA 93.575	207,978	105				
=						
NORTHWEST AREA AGENCY ON AGING						
NW COMM ACTION INC		Yes				
CFDA 93.046	4,500					
POLK COUNTY		Yes	Yes			
CFDA 93.043	2,788					
NW PRIVATE INDUSTRY COUNCIL						
INTER-COUNTY COMMUNITY COUNC	CIL	Yes				
CFDA 17.255	92,200					
NW REG DEVELOP COMM						
INTER-COUNTY COMMUNITY COUNC	ווי	Yes				
CFDA 93.044	2,903	103				
GIBIT 73.044	2,703					
KITTSON COUNTY		Yes	Yes			
CFDA 93.044	2,742					
=						
MULTI-COUNTY NURSING SERVICE		Yes	Yes			
CFDA 93.044	3,452					
=						
PENNINGTON COUNTY		Yes	Yes			
CFDA 93.044	14,000	108	103			
Crua 33.044	14,000					

State of Minnesota Office of the State Auditor Statewide Single Audit

Adminstering Agency		Audit	Crosscutting Findings		Grant	
Entity CFDA Number	Total	Report Acceptable	Non- federal	Federal	Non- compliance	
QUIN COUNTY COMM HEALTH SERV	VICE	Yes				
CFDA 93.043	11,558					
ROSEAU COUNTY		Yes	Yes			
CFDA 93.044	6,000					
TRI-VALLEY OPPORTUNITY COUNC	IL INC	Yes				
CFDA 93.044	23,661					
OTTERTAIL, GREAT PLAINS, PEOPLE G	SAS COMPANIES	S				
WESTERN COMMUNITY ACTION INC	C	Yes	Yes	Yes		
CFDA 81.042	12,546					
PINE TO PRAIRIE VOCATIONAL CENTE	CR.					
ISD 0435 WAUBUN		Yes	Yes	Yes		
CFDA 84.048	9,589					
PLANNED PARENTHOOD OF MN & SD						
SW MN OPPORTUNITY CNL		Yes				
CFDA 93.217	12,500					
TRI-COUNTY ACTION PROGRAMS		Yes	Yes	Yes		
CFDA 93.217	72,531					
CFDA 93.778	44,864					
PUBLIC HSG AGENCY OF ST PAUL						
CITY OF ST PAUL		Yes				
CFDA 14.854	712,154					
RAMSEY ACTION PROGRAMS						
LIFETRACK RESOURCES		Yes				
CFDA 93.600	35,234					
RAMSEY COUNTY						
CITY OF ROSEVILLE		Yes				
CFDA 14.218	109,973					

State of Minnesota Office of the State Auditor Statewide Single Audit

Adminstering Agency		Audit	Crosscutting Findings		Grant
Entity CFDA Number	Total	Report Acceptable	Non- federal	Federal	Non- compliance
CITY OF ST PAUL		Yes			
CFDA 93.558	767,146				
ISD 0621 MOUNDS VIEW		Yes			
CFDA 93.045	70,487				
ISD 0624 WHITE BEAR LAKE		Yes	Yes		
CFDA 10.570	28,138				
ISD 0831 FOREST LAKE		Yes	Yes	Yes	
CFDA 84.278	13,135				
LIFETRACK RESOURCES		Yes			
CFDA 17.253	513,236				
CFDA 93.558	1,864,941				
	2,378,177				
LUTHERAN SOCIAL SERVICE OF MN		Yes			
CFDA 14.218	10,074				
CFDA 83.523	4,500				
	14,574				
RED LAKE BAND OF CHIPPEWA INDIAN	I S				
ISD 0038 RED LAKE		Yes			
CFDA 15.130	14,000				
REGION 5 AREA AGENCY ON AGING					
MORRISON COUNTY		Yes	Yes		
CFDA 93.043	561		- 40		
CFDA 93.044	29,715				
	30,276				
REGION 5 DEVELOP COMM					
TODD COUNTY		Yes	Yes		
CFDA 93.043	2,552	103	103		
CFDA 93.043 CFDA 93.044	3,048				
CFDA 93.558	253,161				
CFDA 93.645	6,943				
CLDIA 75.0TJ	265,704				
WADENA COUNTY		Yes	Yes		

State of Minnesota Office of the State Auditor Statewide Single Audit

Adminstering Agency		Audit		cutting dings	Grant	
Entity CFDA Number	Total	Report Acceptable	Non- federal	Federal	Non- compliance	
CFDA 93.044	8,343					
	11,773					
REGION NINE AREA AGENCY ON AGING	G					
LUTHERAN SOCIAL SERVICE OF MN		Yes				
CFDA 93.044	10,695					
CFDA 93.045	10,965					
	21,660					
REGIONS HOSPITAL						
MPLS MED RESEARCH FOUNDATION	N	Yes				
CFDA 93.918	340,198					
RENVILLE COUNTY						
HEARTLAND COMMUNITY ACTION	AGENC	Yes				
CFDA 83.523	1,068					
RICE COUNTY						
ALLINA HEALTH SYSTEM		Yes				
CFDA 93.988	770					
RIVER BEND EDUCATION DISTRICT						
ISD 2365 GIBBON-FAIRFAX-WINTHR		Yes	Yes	Yes		
CFDA 84.027	20,486					
CFDA 84.048	1,104					
CFDA 84.158	5,011					
	26,601					
RIVER BEND SPECIAL ED COOP						
ISD 0088 NEW ULM	11.510	Yes				
CFDA 84.276	11,513					
ROCK COUNTY						
SW MN OPPORTUNITY CNL		Yes				
CFDA 93.778	15,552					
RUM RIVER SPECIAL EDUCATION COO	PERATIVE	V	V	V		
ISD 0477 PRINCETON	110 (72	Yes	Yes	Yes		
CFDA 84.027	119,672					
CFDA 84.173	42,190					
	161,862					

State of Minnesota Office of the State Auditor Statewide Single Audit

Adminstering Agency		Audit	Crosscutting Findings		Grant
Entity CFDA Number	Total	Report Acceptable	Non- federal	Federal	Non- compliance
SE MN AREA AGY ON AGING					
CITY OF FARIBAULT		Yes	Yes		
CFDA 93.044	16,514				
GOODHUE COUNTY		Yes	Yes		
CFDA 93.044	6,707				
SEMCAC INC		Yes			
CFDA 93.044	66,239				
CFDA 93.045	802,110 868,349				
THREE RIVERS COMM ACT PROG		Yes			
CFDA 10.558	10,989				
CFDA 93.044	9,017				
CFDA 93.045	31,763 51,769				
SEMCAC INC					
FREEBORN COUNTY		Yes	Yes	Yes	
CFDA 93.568	2,000				
HOUSTON COUNTY		Yes	Yes		
CFDA 93.912	11,532				
SIBLEY COUNTY					
MN VALLEY ACTION COUNCIL		Yes			
CFDA 10.551	4,882				
CFDA 93.558	73,040 77,922				
SOUTH CENTRAL PIC					
ISD 0241 ALBERT LEA		Yes			
CFDA 84.048	2,605				
SOUTH CENTRAL SERVICE COOP					
ISD 0088 NEW ULM		Yes			
CFDA 84.281	9,485				

State of Minnesota Office of the State Auditor Statewide Single Audit

Adminstering Agency		Audit	Crosscutting Findings		Grant	
Entity CFDA Number	Total	Report Acceptable	Non- federal	Federal	Non- compliance	
ST CLOUD HRA						
CITY OF ST CLOUD		Yes	Yes			
CFDA 14.218	21,146					
ST LOUIS COUNTY						
BOIS FORTE RES BUS COMM		Yes	Yes			
CFDA 10.912	2,083					
CITY OF DULUTH		Yes	Yes			
CFDA 83.552	6,052					
CITY OF ELY		Yes	Yes	Yes		
CFDA 14.218	21,244					
CITY OF VIRGINIA		Yes	Yes			
CFDA 14.218	8,527					
ISD 2142 ST LOUIS COUNTY		Yes	Yes			
CFDA 10.665	122,784					
KOOTASCA COMM ACTION INC		Yes				
CFDA 14.239	132,114					
STEARNS COUNTY						
TRI-COUNTY ACTION PROGRAMS		Yes	Yes	Yes		
CFDA 93.994	6,410					
SW & WEST CENTRAL SERVICE COOP						
ISD 0129 MONTEVIDEO		Yes				
CFDA 84.027	78,000					
CFDA 84.173	9,000					
ISD 0345 NEW LONDON-SPICER		Yes				
CFDA 84.027	75,362					
ISD 0777 BENSON		Yes				
CFDA 84.027	40,000					

State of Minnesota Office of the State Auditor Statewide Single Audit

Adminstering Agency		Audit	Crosscutti Findings		Grant
Entity CFDA Number	Total	Report Acceptable	Non- federal	Federal	Non- compliance
ISD 2169 MURRAY COUNTY		Yes			
CFDA 84.027	30,328				
CFDA 84.253	2,387				
CFDA 84.278	3,108 35,823				
ISD 2184 LUVERNE		Yes			
CFDA 84.027	75,916				
ISD 2190 YELLOW MEDICINE EAST		Yes	Yes	Yes	
CFDA 84.027	76,580				
CFDA 84.173	18,596 95,176				
ISD 2534 BIRD ISLAND		Yes			
CFDA 84.027	53,871				
ISD 2689 PIPESTONE-JASPER		Yes	Yes	Yes	
CFDA 84.027	50,139				
CFDA 84.048	6,327				
CFDA 84.278	2,169 58,635				
ISD 2758 REDWOOD FALLS		Yes	Yes	Yes	
CFDA 84.027	64,000				
CFDA 84.173	10,000 74,000				
ISD 2895 JACKSON COUNTY CENTRAL	_	Yes			
CFDA 84.027	19,761				
SW MN AREA AGENCY ON AGING					
WESTERN COMMUNITY ACTION INC		Yes	Yes	Yes	
CFDA 93.045	434,652				
SW MN HSG PARTNERSHIP					
HEARTLAND COMMUNITY ACTION A	GENC	Yes			
CFDA 14.228	46,788				
WESTERN COMMUNITY ACTION INC		Yes	Yes	Yes	
CFDA 14.228	75,376				

State of Minnesota Office of the State Auditor Statewide Single Audit

Adminstering Agency		Audit	Crosscutting Findings		Grant
Entity CFDA Number		Report Acceptable	Non- federal	Federal	Non- compliance
SW REG DEVELOP COMM					
LINCOLN-LYON-MURRAY-PIPESTONI	E CHS	Yes	Yes		
CFDA 93.044	5,258				
PIPESTONE COUNTY		Yes	Yes		
CFDA 93.044	5,280				
SYSTEMS TECHNOLOGY INCORPORATE	ED				
ALLINA HEALTH SYSTEM		Yes			
CFDA 93.929	7,179				
THREE RIVERS COMM ACT PROG					
SEMCAC INC	51 505	Yes			
CFDA 14.235	71,727				
TRI-VALLEY OPPORTUNITY COUNCIL I	NC				
MIGRANT HEALTH SERVICES		Yes	Yes		
CFDA 93.600	31,968				
U.S CORP FOR NATL AND COMM SERV	VICE .				
ANOKA COUNTY		Yes	Yes		
CFDA 94.002	38,383				
CITY OF ST CLOUD		Yes	Yes		
CFDA 94.002	52,275				
CROW WING COUNTY		Yes	Yes		
CFDA 94.002	37,662				
HEARTLAND COMMUNITY ACTION A		Yes			
CFDA 94.002	41,240				
INTER-COUNTY COMMUNITY COUNC		Yes			
CFDA 94.006	121,368				
KOOTASCA COMM ACTION INC		Yes			
CFDA 94.002	97,827				

State of Minnesota Office of the State Auditor Statewide Single Audit

Adminstering Agency		Audit	Crosscutting Findings		Grant
Entity CFDA Number	Total	Report Acceptable	Non- federal	Federal	Non- compliance
		-			
LUTHERAN SOCIAL SERVICE OF MN		Yes			
CFDA 94.002	112,040				
CFDA 94.011	701,287				
CFDA 94.016	431,268				
	1,244,595				
MAHUBE COMMUNITY COUNCIL		Yes			
CFDA 84.002	48,294				
_					
MILLE LACS BAND OF CHIPPEWA INDIA	ANS	Yes			
CFDA 94.004	61,587				
CFDA 94.006	207,909				
CFDA 94.007	2,500				
_	271,996				
OTTERTAIL-WADENA COMM ACT CNCI	L	Yes			
CFDA 94.002	76,651				
RED LAKE BAND OF CHIPPEWA INDIAN	JS	Yes	Yes	Yes	
CFDA 94.006	196,761	103	103	103	
=					
SEMCAC INC		Yes			
CFDA 94.002	98,506	103			
=					
ST LOUIS COUNTY		Yes	Yes		
CFDA 94.002	101,014	105	105		
=					
TRI-VALLEY OPPORTUNITY COUNCIL I	NC	Yes			
CFDA 94.011	204,077				
=					
U.S DEPARTMENT OF AGRICULTURE					
BOIS FORTE RES BUS COMM		Yes	Yes		
CFDA 10.567	101,376				
=					
CITY OF BEJOU		Yes	Yes	Yes	
CFDA 10.760	17,338				
=					
CITY OF BOCK		Yes	Yes	Yes	
		100	103	105	

State of Minnesota Office of the State Auditor Statewide Single Audit

Exhibit 4 (Continued)

Adminstering Agency		Audit	Crosscutting Findings		Grant	
Entity CFDA Number	Total	Report Acceptable	Non- federal	Federal	Non- compliance	
CITY OF CDOOVSTON		Vac	Vac	Vac		
CITY OF CROOKSTON CFDA 10.767	502 507	Yes	Yes	Yes		
CFDA 10.707	593,587					
CITY OF DUNNELL		Yes				
CFDA 10.760	428,056					
CITY OF FROST		Yes	Yes			
CFDA 10.766	347,800					
CITY OF HACKENSACK		Yes	Yes	Yes		
CFDA 10.760	386,348					
CITY OF KILKENNY		Yes	Yes	Yes		
CFDA 10.760	456,000					
CITY OF MAHNOMEN		Yes				
CFDA 10.766	531,554					
CFDA 10.769	12,630 544,184					
CITY OF MOUNTAIN LAKE		Yes	Yes	Yes		
CFDA 10.760	52,259					
CITY OF PERHAM		Yes	Yes	Yes		
CFDA 10.760	382,000					
CFDA 10.760	870,100					
CFDA 10.767	1,645,902 2,898,002					
CITY OF RED WING		Yes				
CFDA 10.767	120,000					
CITY OF VERGAS		Yes	Yes	Yes		
CFDA 10.760	446,234					
COOK COUNTY		Yes	Yes			
CFDA 10.000	16,899					
FOND DU LAC RESERVATION		Yes	Yes			
CFDA 10.000 CFDA 10.203	36,202 9,700					
	223					

State of Minnesota Office of the State Auditor Statewide Single Audit

Adminstering Agency		Audit	Crosscutting Findings		Grant
Entity CFDA Number	Total	Report Acceptable	Non- federal	Federal	Non- compliance
CFDA 10.221	50,743				
CFDA 10.443	57,628				
CFDA 10.500	49,122				
CFDA 10.570	23,957				
CFDA 10.573	96,392				
CFDA 10.769	3,801				
CFDA 10.903	67,888				
CFDA 10.912	4,407				
	399,840				
GRAND PORTAGE RESERVATION		Yes	Yes	Yes	
CFDA 10.567	22,020				
CFDA 10.570	2,147				
	24,167				
ISD 0113 WALKER-AKELEY		Yes			
CFDA 10.550	17,766				
ISD 0115 CASS LAKE - BENA		Yes	Yes	Yes	
CFDA 10.665	81,608				
ISD 0118 REMER		Yes	Yes	Yes	
CFDA 10.665	155,257				
ISD 0317 DEER RIVER		Yes	Yes	Yes	
CFDA 10.665	93,461				
ISD 0332 MORA		Yes			
CFDA 10.550	21,007				
ISD 0333 OGILVIE		Yes	Yes		
CFDA 10.550	15,875				
ISD 0381 LAKE SUPERIOR		Yes	Yes	Yes	
CFDA 10.665	107,386				
ISD 0593 CROOKSTON		Yes	Yes	Yes	
CFDA 10.550	33,655	200	200	200	

State of Minnesota Office of the State Auditor Statewide Single Audit

Adminstering Agency	ng Agency Audit				Grant
Entity CFDA Number	Total	Report Acceptable	Non- federal	Federal	Non- compliance
ISD 0695 CHISHOLM		Yes	Yes	Yes	
CFDA 10.550	10,584	103	103	103	
ISD 0701 HIBBING		Yes	Yes		
CFDA 10.550	35,467				
ISD 2159 BUFFALO LAKE-HECTOR		Yes	Yes		
CFDA 10.855	278,102				
ISD 2165 HINCKLEY-FINLAYSON		Yes			
CFDA 10.550	17,292				
ISD 2190 YELLOW MEDICINE EAST		Yes	Yes	Yes	
CFDA 10.550	27,151				
ITASCA COUNTY		Yes	Yes		
CFDA 10.665	117,321				
KANDIYOHI COUNTY		Yes	Yes		
CFDA 10.069	43,083				
KOOCHICHING COUNTY		Yes	Yes		
CFDA 10.665	3,135				
LAKE COUNTY		Yes	Yes		
CFDA 10.000	26,875				
MID-MINNESOTA DEVELOPMENT CO	OMM	Yes	Yes		
CFDA 10.443	33,515				
MILLE LACS BAND OF CHIPPEWA IN		Yes			
CFDA 10.567	76,130				
NW COMM ACTION INC		Yes			
CFDA 10.558	19,305				

State of Minnesota Office of the State Auditor Statewide Single Audit

Adminstering Agency		Audit	Crosscutting Findings		Grant
Entity CFDA Number	Total	Report Acceptable	Non- federal	Federal	Non- compliance
RED LAKE BAND OF CHIPPEWA INDI	ANS	Yes	Yes	Yes	
CFDA 10.567	363,030				
RICE COUNTY		Yes	Yes		
CFDA 10.433	40,000				
TRI-VALLEY OPPORTUNITY COUNCI	L INC	Yes			
CFDA 10.405	25,463				
U.S DEPARTMENT OF COMMERCE					
ARROWHEAD REG DEVELOP COMM		Yes			
CFDA 11.302	65,870				
CITY OF BEMIDJI		Yes	Yes		
CFDA 11.300	237,717				
CITY OF EAST GRAND FORKS		Yes			
CFDA 11.307	720,869				
CITY OF HACKENSACK		Yes	Yes	Yes	
CFDA 11.300	298,159				
CITY OF MINNEAPOLIS		Yes	Yes	Yes	
CFDA 11.552	81,315				
CITY OF MONTEVIDEO		Yes			
CFDA 11.307	762,657				
CITY OF WARREN		Yes			
CFDA 11.307	49,440				
EAST CENTRAL REG DEVELOP COMM		Yes			
CFDA 11.302	96,488				
CFDA 11.307	386,587 483,075				
MID-MINNESOTA DEVELOPMENT CC		Yes	Yes		
CFDA 11.302	51,187				

State of Minnesota Office of the State Auditor Statewide Single Audit

Adminstering Agency		Audit		cutting lings	Grant
Entity CFDA Number	Total	Report Acceptable	Non- federal	Federal	Non- compliance
CFDA 11.307	642,916				
	694,103				
NW REG DEVELOP COMM		Yes			
CFDA 11.302	82,451				
CFDA 11.307	2,112,092				
	2,194,543				
RED LAKE BAND OF CHIPPEWA IN	DIANS	Yes	Yes	Yes	
CFDA 11.300	368,652				
REGION NINE DEVELOPMENT COM	MMISSION	Yes			
CFDA 11.302	59,068	100			
CFDA 11.307	21,581				
	80,649				
SE AND SOUTH CENTRAL MN INIT	TATIVE E	Yes			
CFDA 11.307	1,008,663	168			
CIDA 11.507					
LIDDED MALLIEU DEG DEVELOR	0.000.00	X 7			
UPPER MN VALLEY REG DEVELOP		Yes			
CFDA 11.302	55,000				
CFDA 11.307	182,253 237,253				
U.S DEPARTMENT OF DEFENSE					
DULUTH AIRPORT AUTHORITY		Yes	Yes		
CFDA 12.401	899,774				
ISD 0625 ST PAUL		Yes			
CFDA 12.000	245,829				
ISD 0695 CHISHOLM		Yes	Yes	Yes	
CFDA 12.000	34,665				
ISD 0709 DULUTH		Yes	Yes		
CFDA 12.000	46,393	103	103		
01211 12.000					
LACUCON COLINTRA		V.	V		
JACKSON COUNTY	5 720	Yes	Yes		
CFDA 12.106	5,739				

State of Minnesota Office of the State Auditor Statewide Single Audit

Adminstering Agency	stering Agency Audit		Crosscutting Findings		Grant
Entity CFDA Number	Total	Report Acceptable	Non- federal	Federal	Non- compliance
PARK NICOLLET HEALTH SERVICES		Yes			
CFDA 12.420 ==	4,928				
U.S DEPARTMENT OF EDUCATION					
ALLINA HEALTH SYSTEM		Yes			
CFDA 84.235	194,721				
_					
ANOKA COUNTY		Yes	Yes		
CFDA 84.181	30,292				
FOND DU LAC RESERVATION		Yes	Yes		
CFDA 84.060	40,293	105	100		
CFDA 84.120	5,631				
CFDA 84.258	112,634				
CFDA 84.336	21,234				
	179,792				
GOODWILL INDUSTRIES/EASTER SEALS	S	Yes			
CFDA 84.128	79,940				
ISD 0004 MCGREGOR		Yes	Yes	Yes	
CFDA 84.060	12,490				
ISD 0011 ANOKA-HENNEPIN		Yes	Yes		
CFDA 84.060	75,869				
ISD 0012 CENTENNIAL	12.120	Yes			
CFDA 84.060	13,139				
ISD 0013 COLUMBIA HEIGHTS		Yes	Yes		
CFDA 84.287	215,218				
_					
ISD 0014 FRIDLEY		Yes	Yes	Yes	
CFDA 84.060 ==	44,139				
ISD 0022 DETROIT LAKES		Yes	Yes	Yes	
CFDA 84.060	47,820				

State of Minnesota Office of the State Auditor Statewide Single Audit

Entity CFDA Number Total Report Record Rederal Reder	Adminstering Agency		Audit	Crosscutting Findings		Grant
ISD 0025 PINE POINT	Entity	Total			Federal	
ISD 0025 PINE POINT	ISD 0023 FRAZEE		Yes			
CFDA 84.060	CFDA 84.060	14,294				
CFDA 84.060	ISD 0025 PINE POINT		Yes	Yes		
SD 0031 BEMIDII	CFDA 84.041	215,483				
CFDA 84.041 61,331 167,446 228,777 ISD 0032 BLACKDUCK Yes Yes Yes CFDA 84.041 22,537 24,095 24,095 27,749 26 27,748 231,752 27,748 2	CFDA 84.060					
CFDA 84.060	ISD 0031 BEMIDJI		Yes	Yes		
SD 0032 BLACKDUCK	CFDA 84.041	61,331				
CFDA 84.041 22,537 CFDA 84.060 14,038 36,575 14,038 ISD 0038 RED LAKE Yes CFDA 84.041 5,306,748 CFDA 84.060 219,125 CFDA 84.290 224,095 5,749,968 Yes ISD 0093 CARLTON Yes CFDA 84.041 164,653 CFDA 84.060 19,949 184.602 Yes ISD 0094 CLOQUET Yes CFDA 84.318 272,748 331,752 331,752 ISD 0113 WALKER-AKELEY Yes CFDA 84.041 171,054 CFDA 84.060 44,302 CFDA 84.340 33,596 248,952 Yes ISD 0115 CASS LAKE - BENA Yes Yes CFDA 84.041 1,615,850 CFDA 84.060 154,880 1,770,730 Yes Yes ISD 0118 REMER Yes Yes Yes	CFDA 84.060					
CFDA 84.060	ISD 0032 BLACKDUCK		Yes	Yes	Yes	
CFDA 84.060 14,038 / 36,575 ISD 0038 RED LAKE Yes CFDA 84.041 5,306,748 / 224,095 / 5,749,968 CFDA 84.290 224,095 / 5,749,968 ISD 0093 CARLTON Yes CFDA 84.041 164,653 / 19,949 / 184,602 ISD 0094 CLOQUET Yes CFDA 84.318 272,748 / 331,752 ISD 0113 WALKER-AKELEY Yes CFDA 84.041 171,054 / 27,748 / 27,748 / 331,752 ISD 0115 CASS LAKE - BENA Yes Yes CFDA 84.040 33,596 / 248,952 ISD 0115 CASS LAKE - BENA Yes Yes Yes CFDA 84.041 1,615,850 / 248,952 ISD 0118 REMER Yes Yes Yes ISD 0118 REMER Yes Yes Yes	CFDA 84.041	22,537				
SD 0038 RED LAKE	CFDA 84.060					
CFDA 84.060 219,125 CFDA 84.290 224,095 5,749,968 ISD 0093 CARLTON Yes CFDA 84.060 19,949 184.602 ISD 0094 CLOQUET Yes Yes CFDA 84.318 272,748 331,752 ISD 0113 WALKER-AKELEY CFDA 84.060 44,302 CFDA 84.340 33,596 CFDA 84.340 33,596 248,952 ISD 0115 CASS LAKE - BENA CFDA 84.060 154,880 1,770,730 ISD 0118 REMER Yes Yes Yes						
CFDA 84.060 CFDA 84.290 219,125 CFDA 84.290 224,095 5,749,968 ISD 0093 CARLTON CFDA 84.041 CFDA 84.060 19,949 184,602 ISD 0094 CLOQUET Yes Yes CFDA 84.060 CFDA 84.318 272,748 331,752 ISD 0113 WALKER-AKELEY CFDA 84.041 CFDA 84.060 CFDA 84.340 CFDA 84.340 33,596 248,952 ISD 0115 CASS LAKE - BENA CFDA 84.060 154,880 1,770,730 ISD 0118 REMER Yes Yes Yes	ISD 0038 RED LAKE		Yes			
CFDA 84.060 219,125 CFDA 84.290 224,095 5,749,968 1SD 0093 CARLTON CFDA 84.041 164,653 CFDA 84.060 19,949 184,602 Yes ISD 0094 CLOQUET Yes CFDA 84.060 59,004 CFDA 84.318 272,748 331,752 Yes ISD 0113 WALKER-AKELEY Yes CFDA 84.041 171,054 CFDA 84.060 44,302 CFDA 84.340 33,596 248,952 ISD 0115 CASS LAKE - BENA Yes Yes CFDA 84.041 1,615,850 CFDA 84.040 154,880 1,770,730 1SD 0118 REMER Yes Yes	CFDA 84.041	5,306,748				
CFDA 84.290 224,095 5,749,968 ISD 0093 CARLTON Yes CFDA 84.041 164,653 CFDA 84.060 19,949 184,602 Yes ISD 0094 CLOQUET Yes CFDA 84.060 59,004 CFDA 84.318 272,748 331,752 Yes ISD 0113 WALKER-AKELEY Yes CFDA 84.041 171,054 CFDA 84.340 33,596 248,952 ISD 0115 CASS LAKE - BENA Yes Yes CFDA 84.041 1,615,850 CFDA 84.060 154,880 1,770,730 150,018 REMER Yes Yes Yes	CFDA 84.060					
S,749,968 S S,749,968 S S,749,968 S S,749,968 S S,749,968 S S S S S S S S S						
CFDA 84.041 164,653 CFDA 84.060 19,949 184,602 Yes ISD 0094 CLOQUET Yes CFDA 84.060 59,004 CFDA 84.318 272,748 331,752 331,752 ISD 0113 WALKER-AKELEY Yes CFDA 84.041 171,054 CFDA 84.060 44,302 CFDA 84.340 33,596 248,952 ISD 0115 CASS LAKE - BENA Yes Yes CFDA 84.041 1,615,850 CFDA 84.060 154,880 1,770,730 Yes Yes ISD 0118 REMER Yes Yes Yes						
Temperature	ISD 0093 CARLTON		Yes			
Temperature	CFDA 84.041	164,653				
ISD 0094 CLOQUET Yes Yes Yes	CFDA 84.060					
CFDA 84.060 59,004 CFDA 84.318 272,748 331,752 331,752 ISD 0113 WALKER-AKELEY Yes CFDA 84.041 171,054 CFDA 84.060 44,302 CFDA 84.340 33,596 248,952 ISD 0115 CASS LAKE - BENA Yes Yes Yes CFDA 84.041 1,615,850 CFDA 84.060 154,880 1,770,730 150,0118 REMER Yes Yes Yes						
CFDA 84.060 59,004 CFDA 84.318 272,748 331,752 331,752 ISD 0113 WALKER-AKELEY Yes CFDA 84.041 171,054 CFDA 84.060 44,302 CFDA 84.340 33,596 248,952 ISD 0115 CASS LAKE - BENA Yes Yes Yes CFDA 84.041 1,615,850 CFDA 84.060 154,880 1,770,730 150,0118 REMER Yes Yes Yes	ISD 0094 CLOQUET		Yes	Yes		
SD 0113 WALKER-AKELEY Yes		59,004				
ISD 0113 WALKER-AKELEY	CFDA 84.318	272,748				
$ \begin{array}{cccccccccccccccccccccccccccccccccccc$		331,752				
CFDA 84.060 44,302 CFDA 84.340 33,596 248,952 ISD 0115 CASS LAKE - BENA Yes Yes Yes CFDA 84.041 1,615,850 CFDA 84.060 154,880 CFDA 84.060 1,770,730 Yes Yes Yes ISD 0118 REMER Yes Yes Yes Yes	ISD 0113 WALKER-AKELEY		Yes			
CFDA 84.060 44,302 CFDA 84.340 33,596 248,952 ISD 0115 CASS LAKE - BENA Yes Yes Yes CFDA 84.041 1,615,850 CFDA 84.060 154,880 1,770,730 Yes Yes Yes ISD 0118 REMER Yes Yes Yes	CFDA 84.041	171,054				
CFDA 84.340 33,596 / 248,952 ISD 0115 CASS LAKE - BENA Yes Yes Yes CFDA 84.041 1,615,850 / 1,770,730 CFDA 84.060 154,880 / 1,770,730 ISD 0118 REMER Yes Yes Yes	CFDA 84.060					
ISD 0115 CASS LAKE - BENA Yes Yes Yes CFDA 84.041 1,615,850 CFDA 84.060 154,880 1,770,730 ISD 0118 REMER Yes Yes Yes	CFDA 84.340	33,596				
CFDA 84.041 1,615,850 CFDA 84.060 154,880 1,770,730 ISD 0118 REMER Yes Yes		248,952				
CFDA 84.041 1,615,850 CFDA 84.060 154,880 1,770,730 ISD 0118 REMER Yes Yes	ISD 0115 CASS LAKE - BENA		Yes	Yes	Yes	
	CFDA 84.041	1,615,850				
1,770,730 ISD 0118 REMER Yes Yes Yes						
	ISD 0118 REMER		Yes	Yes	Yes	
- · · · · · · · · · · · · · · · · · · ·	CFDA 84.041	65,448				

State of Minnesota Office of the State Auditor Statewide Single Audit

Exhibit 4 (Continued)

Adminstering Agency		Audit		cutting lings	Grant	
Entity CFDA Number	Total	Report Acceptable	Non- federal	Federal	Non- compliance	
CFDA 84.060	21,991					
	87,439					
ISD 0152 MOORHEAD		Yes	Yes			
CFDA 84.060	50,644					
ISD 0162 BAGLEY		Yes	Yes	Yes		
CFDA 84.041	58,928					
CFDA 84.060	37,699					
CFDA 84.287	77,045					
	173,672					
ISD 0166 COOK COUNTY		Yes	Yes	Yes		
CFDA 84.041	76,925					
CFDA 84.060	16,336					
	93,261					
ISD 0181 BRAINERD		Yes	Yes			
CFDA 84.287	64,374					
ISD 0191 BURNSVILLE		Yes				
CFDA 84.060	3,000					
ISD 0196 ROSEMOUNT		Yes	Yes			
CFDA 84.060	18,849	103	105			
CFDA 84.215	340,362					
CFDA 84.289	106,644					
0.2.1. 0.1.20)	465,855					
ISD 0256 RED WING		Yes				
CFDA 84.060	20,541	103				
CIDII onoco						
ISD 0270 HOPKINS		Yes	Yes			
CFDA 84.048	21,567					
ISD 0281 ROBBINSDALE		Yes		Yes		
CFDA 84.060	22,248	2 20		2 20		
ISD 0316 COLERAINE		Yes	Yes	Yes		
CFDA 84.060	31,416					
ISD 0317 DEER RIVER		Yes	Yes	Yes		

State of Minnesota Office of the State Auditor Statewide Single Audit

CFDA Number	Adminstering Agency		Audit	Crosscutting Findings		Grant
SD 0318 GRAND RAPIDS	· · · · · · · · · · · · · · · · · · ·		Report		Federal	Non-
SD 0361 INTERNATIONAL FALLS	CFDA 84.060					
ISD 0361 INTERNATIONAL FALLS	ISD 0318 GRAND RAPIDS		Yes	Yes		
SD 0432 MAHNOMEN	CFDA 84.060	41,531				
ISD 0432 MAHNOMEN	ISD 0361 INTERNATIONAL FALLS		Yes	Yes	Yes	
CFDA 84.041 901,182 CFDA 84.060 72,256 CFDA 84.318 250,000 1,223,438 ISD 0435 WAUBUN Yes Yes CFDA 84.041 440,003 70,950 CFDA 84.060 70,950 510,953 ISD 0480 ONAMIA Yes Yes Yes CFDA 84.041 59,907 Yes Yes ISD 0535 ROCHESTER Yes Yes Yes CFDA 84.060 3,789 Yes Yes ISD 0564 THIEF RIVER FALLS Yes Yes Yes CFDA 84.060 10,210 Yes Yes ISD 0593 CROOKSTON Yes Yes Yes CFDA 84.060 9,354 Yes Yes ISD 0595 EAST GRAND FORKS Yes Yes Yes CFDA 84.060 14,451 Yes Yes ISD 0599 FERTILE-BELTRAMI Yes Yes Yes CFDA 84.060 3,000 Yes Yes	CFDA 84.060	29,360				
CFDA 84.060 72,256 CFDA 84.318 250,000 ISD 0435 WAUBUN Yes Yes CFDA 84.041 440,003 CFDA 84.060 70,950 510,953 Yes Yes ISD 0480 ONAMIA Yes Yes CFDA 84.041 59,907 ISD 0535 ROCHESTER Yes Yes CFDA 84.060 3,789 ISD 0564 THIEF RIVER FALLS Yes Yes CFDA 84.060 10,210 ISD 0593 CROOKSTON Yes Yes CFDA 84.060 9,354 ISD 0595 EAST GRAND FORKS Yes Yes CFDA 84.060 14,451 ISD 0599 FERTILE-BELTRAMI Yes Yes CFDA 84.060 3,000 ISD 0601 FOSSTON Yes Yes			Yes	Yes	Yes	
CFDA 84.318						
1,223,438 ISD 0435 WAUBUN						
CFDA 84.041 440,003 CFDA 84.060 70,950 510,953 1SD 0480 ONAMIA Yes Yes Yes CFDA 84.041 59,907 Yes Yes Yes ISD 0535 ROCHESTER Yes Yes Yes Yes Yes Yes CFDA 84.060 3,789 Yes Ye	CFDA 84.318					
CFDA 84.060 70,950 / 510,953 ISD 0480 ONAMIA Yes Yes Yes CFDA 84.041 59,907 Yes Yes ISD 0535 ROCHESTER Yes Yes Yes CFDA 84.060 3,789 Yes Yes ISD 0564 THIEF RIVER FALLS Yes Yes Yes CFDA 84.060 10,210 Yes Yes Yes ISD 0593 CROOKSTON Yes Yes Yes Yes CFDA 84.060 9,354 Yes Yes Yes ISD 0595 EAST GRAND FORKS Yes Yes Yes Yes CFDA 84.060 14,451 Yes Yes Yes ISD 0599 FERTILE-BELTRAMI Yes Yes Yes Yes ISD 0501 FOSSTON Yes Yes Yes Yes	ISD 0435 WAUBUN		Yes	Yes	Yes	
S10,953 S10,953 Yes Ye	CFDA 84.041	440,003				
SD 0535 ROCHESTER	CFDA 84.060					
ISD 0535 ROCHESTER	ISD 0480 ONAMIA		Yes	Yes	Yes	
SD 0564 THIEF RIVER FALLS	CFDA 84.041	59,907				
ISD 0564 THIEF RIVER FALLS	ISD 0535 ROCHESTER		Yes	Yes		
CFDA 84.060 10,210 ISD 0593 CROOKSTON Yes Yes Yes CFDA 84.060 9,354 Yes Yes ISD 0595 EAST GRAND FORKS Yes Yes Yes CFDA 84.060 14,451 Yes Yes CFDA 84.060 3,000 Yes Yes ISD 0601 FOSSTON Yes Yes Yes	CFDA 84.060	3,789				
CFDA 84.060 10,210 ISD 0593 CROOKSTON Yes Yes Yes CFDA 84.060 9,354 Yes Yes ISD 0595 EAST GRAND FORKS Yes Yes Yes CFDA 84.060 14,451 Yes Yes CFDA 84.060 3,000 Yes Yes ISD 0601 FOSSTON Yes Yes Yes	ISD 0564 THIEF RIVER FALLS		Yes	Yes		
CFDA 84.060 9,354 ISD 0595 EAST GRAND FORKS Yes Yes CFDA 84.060 14,451 ISD 0599 FERTILE-BELTRAMI Yes Yes CFDA 84.060 3,000 ISD 0601 FOSSTON Yes Yes	CFDA 84.060	10,210				
CFDA 84.060 9,354 ISD 0595 EAST GRAND FORKS Yes Yes CFDA 84.060 14,451 ISD 0599 FERTILE-BELTRAMI Yes Yes CFDA 84.060 3,000 ISD 0601 FOSSTON Yes Yes	ISD 0593 CROOKSTON		Ves	Ves	Yes	
CFDA 84.060 14,451 ISD 0599 FERTILE-BELTRAMI Yes Yes CFDA 84.060 3,000 ISD 0601 FOSSTON Yes Yes		9,354	103	103	105	
ISD 0599 FERTILE-BELTRAMI CFDA 84.060 ISD 0601 FOSSTON Yes Yes Yes	ISD 0595 EAST GRAND FORKS		Yes	Yes		
CFDA 84.060 3,000 ISD 0601 FOSSTON Yes Yes	CFDA 84.060	14,451				
ISD 0601 FOSSTON Yes Yes	ISD 0599 FERTILE-BELTRAMI		Yes	Yes		
	CFDA 84.060	3,000				
	ISD 0601 FOSSTON		Yes	Yes		
7° -	CFDA 84.060	13,928				

State of Minnesota Office of the State Auditor Statewide Single Audit

Adminstering Agency		Audit	Crosscutting Findings		Grant	
Entity CFDA Number	Total	Report Acceptable	Non- federal	Federal	Non- compliance	
ISD 0621 MOUNDS VIEW		Yes				
CFDA 84.060	17,593					
ISD 0625 ST PAUL		Yes				
CFDA 84.041	5,480					
CFDA 84.060	146,240					
CFDA 84.165	127,926					
CFDA 84.181	1,428,774					
CFDA 84.195	12,527					
CFDA 84.215	201,064					
CFDA 84.287	1,077,756					
CFDA 84.290	635,035					
	3,634,802					
ISD 0690 WARROAD		Yes	Yes	Yes		
CFDA 84.060	19,007					
CFDA 84.287	411,820					
	430,827					
ISD 0695 CHISHOLM		Yes	Yes	Yes		
CFDA 84.060	7,854					
ISD 0701 HIBBING		Vac	Vac			
CFDA 84.060	15,708	Yes	Yes			
CFDA 64.000	=======================================					
ISD 0706 VIRGINIA		Yes	Yes	Yes		
CFDA 84.060	11,624					
ACD OF CONTROL AND		**	**	**		
ISD 0707 NETT LAKE	207.126	Yes	Yes	Yes		
CFDA 84.041	307,136					
CFDA 84.060	10,210					
	317,346					
ISD 0709 DULUTH		Yes	Yes			
CFDA 84.048	81,604					
CFDA 84.060	108,541					
CFDA 84.332	73,178					
CFDA 84.340	409,911					
	673,234					
ISD 0720 SHAKOPEE		Yes				
CFDA 84.060	17,907					

State of Minnesota Office of the State Auditor Statewide Single Audit

Adminstering Agency		Audit		cutting lings	Grant	
Entity CFDA Number	Total	Report Acceptable	Non- federal	Federal	Non- compliance	
ISD 0742 ST CLOUD		Yes	Yes	Yes		
CFDA 84.184	447,169		2 42			
CFDA 84.215	289,807 736,976					
ISD 0911 CAMBRIDGE		Yes	Yes			
CFDA 84.158	6,517					
ISD 2142 ST LOUIS COUNTY		Yes	Yes			
CFDA 84.041	114,461					
CFDA 84.060	53,250 167,711					
ISD 2165 HINCKLEY-FINLAYSON		Yes				
CFDA 84.041	28,514					
CFDA 84.060	7,226 35,740					
ISD 2580 ASKOV-SANDSTONE		Yes	Yes	Yes		
CFDA 84.041	28,525					
CFDA 84.060	14,294 42,819					
ISD 2689 PIPESTONE-JASPER		Yes	Yes	Yes		
CFDA 84.060	161					
ISD 2758 REDWOOD FALLS		Yes	Yes	Yes		
CFDA 84.041	60,430					
CFDA 84.060	30,745 91,175					
MILLE LACS BAND OF CHIPPEWA IN	NDIANS	Yes				
CFDA 84.060	37,204					
CFDA 84.278	208,623					
CFDA 84.341	26,877 272,704					
NEW VISIONS SCHOOL		Yes				
CFDA 84.287	121,100					
CFDA 84.340	10,788 131,888					
NW SERVICE COOP		Yes	Yes			
CFDA 84.287	978,789					

Exhibit 4 (Continued)

Adminstering Agency		Audit	Crosscutting Findings		Grant
Entity CFDA Number	Total	Report Acceptable	Non- federal	Federal	Non- compliance
PACER CENTER		Yes			
CFDA 84.029	1,407,852				
CFDA 84.235	215,416				
CFDA 84.310	615,068				
CFDA 84.324	207,534				
CFDA 84.326	1,550,551				
CFDA 84.328	283,884				
CFDA 04.320	4,280,305				
=	4,260,303				
RED LAKE BAND OF CHIPPEWA INDIA		Yes	Yes	Yes	
CFDA 84.250	226,545				
SSD 1 MINNEAPOLIS		Yes			
CFDA 84.060	292,979				
CFDA 84.184	322,706				
CFDA 84.206	196,593				
CFDA 84.287	355,838				
CFDA 84.288	131,624				
CFDA 84.290	474,868				
CFDA 84.291	26,259				
CFDA 84.293	5,935				
CFDA 84.351	92,676				
_	1,899,478				
SW & WEST CENTRAL SERVICE COOP		Yes			
CFDA 84.027	100,563				
CFDA 84.173	27,035				
CFDA 84.195	188,390				
CFDA 84.278	246,062				
CFDA 84.342	34,077				
_	596,127				
U.S DEPARTMENT OF HEALTH & HUMA	N SERVICES				
ALLINA HEALTH SYSTEM		Yes			
CFDA 93.211	264,048				
ANOKA COUNTY COMM ACTION PROC		Yes			
CFDA 93.600		ies			
CFDA 93.000 =	2,964,349				
BI-COUNTY COMM ACTION COUNCIL		Yes			
CFDA 93.600	1,684,020				
=					
BOIS FORTE RES BUS COMM		Yes	Yes		
CFDA 93.047	70,159				
	234				

Exhibit 4 (Continued)

Adminstering Agency		Audit	Crosscutting Findings		Grant
Entity CFDA Number	Total	Report Acceptable	Non- federal	Federal	Non- compliance
CFDA 93.228	2,387,204				
CFDA 93.237	34,699				
CFDA 93.575	97,146				
CFDA 93.581	197,133				
CFDA 93.592	87,607				
CFDA 93.600	406,821				
CFDA 93.612	80,907				
CFDA 93.671	20,707				
20 200 70.000	3,382,383				
CLAY COUNTY		Yes	Yes		
CFDA 93.110	41,667				
CLAY-WILKIN OPPORTUNITY COUN	ICIL	Yes			
CFDA 93.600	1,299,475	105			
GFB11 73.000					
FOND DU LAC RESERVATION		Yes	Yes		
CFDA 93.047	87,390				
CFDA 93.210	4,358,096				
CFDA 93.237	150,759				
CFDA 93.576	92,387				
CFDA 93.600	478,828				
CFDA 93.612	7,350				
CFDA 93.671	20,332				
	5,195,142				
GOODWILL INDUSTRIES/EASTER SE	EALS	Yes			
CFDA 93.558	100,115				
GRAND PORTAGE RESERVATION		Yes	Yes	Yes	
CFDA 93.047	55,882				
CFDA 93.228	581,186				
CFDA 93.237	22,720				
CFDA 93.441	99,782				
CFDA 93.575	36,400				
CFDA 93.600	169,906				
CFDA 93.671	19,318				
	985,194				
HEARTLAND COMMUNITY ACTION	AGENC	Yes			
CFDA 93.600	1,621,026				
HENNEPIN COUNTY		Yes			
CFDA 93.151	822,426				

Exhibit 4 (Continued)

Adminstering Agency		Audit	Crosscutting Findings		Grant	
Entity CFDA Number	Total	Report Acceptable	Non- federal	Federal	Non- compliance	
CFDA 93.914	2,462,165 3,284,591					
INTER-COUNTY COMMUNITY COUN	CIL	Yes				
CFDA 93.600	823,682					
ISD 0625 ST PAUL		Yes				
CFDA 93.995	150,935					
ISD 0709 DULUTH		Yes	Yes			
CFDA 93.600	1,525,662					
KOOTASCA COMM ACTION INC		Yes				
CFDA 93.600	1,383,256					
LAKES & PINES COMM ACT COUNCI	L	Yes				
CFDA 93.600	1,895,289					
LUTHERAN SOCIAL SERVICE OF MN		Yes				
CFDA 93.557	121,915					
CFDA 93.590	27,072					
CFDA 93.623	385,207 534,194					
MAHUBE COMMUNITY COUNCIL		Yes				
CFDA 93.600	2,135,265					
MEEKER-MCLEOD-SIBLEY CHS		Yes				
CFDA 93.110	40,000					
MID-MINNESOTA DEVELOPMENT CO	OMM	Yes	Yes			
CFDA 93.044	74,667					
CFDA 93.048	4,245 78,912					
MIGRANT HEALTH SERVICES		Yes	Yes			
CFDA 93.246	1,569,534					
CFDA 93.912	114,968 1,684,502					
MILLE LACS BAND OF CHIPPEWA IN	IDIANS	Yes				
CFDA 93.047	69,679					
CFDA 93.210	2,151,837					

State of Minnesota Office of the State Auditor Statewide Single Audit

Adminstering Agency		Audit		cutting lings	Grant
Entity CFDA Number	Total	Report Acceptable	Non- federal	Federal	Non- compliance
CFDA 93.228	76,359				
CFDA 93.237	52,559				
CFDA 93.558	539,924				
CFDA 93.576	85,602				
CFDA 93.594	61,723				
CFDA 93.600	738,901				
CFDA 93.623	95,462				
_	3,872,046				
MILLE LACS COUNTY		Yes	Yes		
CFDA 93.110 =	81,996				
MN INSTITUTE OF PUBLIC HEALTH		Yes			
CFDA 93.194	11,235				
CFDA 93.230	1,968,525				
_	1,979,760				
MN VALLEY ACTION COUNCIL		Yes			
CFDA 93.558	116,725				
CFDA 93.600	2,268,929				
_	2,385,654				
MPLS MED RESEARCH FOUNDATION		Yes			
CFDA 93.121	56,988				
CFDA 93.135	1,171,985				
CFDA 93.213	825,898				
CFDA 93.226	42,631				
CFDA 93.242	95,700				
CFDA 93.278	311,521				
CFDA 93.279	768,589				
CFDA 93.837	178,448				
CFDA 93.839	77,416				
CFDA 93.846	27,784				
CFDA 93.847	264,709				
CFDA 93.848	198,743				
CFDA 93.849	35,809				
CFDA 93.853	151,251				
CFDA 93.856	235,031				
CFDA 93.859	281,280				
CFDA 93.864	30,380				
=	4,754,163				
NEW VISIONS SCHOOL	2.42.276	Yes			
CFDA 93.853 =	242,379				

State of Minnesota Office of the State Auditor Statewide Single Audit

Adminstering Agency		Audit	Crosscutting Findings		Grant
Entity CFDA Number	Total	Report Acceptable	Non- federal	Federal	Non- compliance
NW COMM ACTION INC		Yes			
CFDA 93.600	1,381,625				
OTTERTAIL-WADENA COMM ACT C	NCL	Yes			
CFDA 93.600	952,647				
PACER CENTER		Yes			
CFDA 93.110	245,511				
CFDA 93.230	64,271 309,782				
PACT 4 FAMILIES COLLABORATIVE		Yes	Yes		
CFDA 93.104	1,047,869	2 00			
PARENTS IN COMMUNITY ACTION I		Yes			
CFDA 93.600	11,310,139				
PARK NICOLLET HEALTH SERVICES		Yes			
CFDA 93.399	967,110				
PRAIRIE FIVE COMM ACT CNL		Yes			
CFDA 93.600	1,054,959				
REACH-UP INCORPORATED		Yes	Yes	Yes	
CFDA 93.600	3,224,318				
RED LAKE BAND OF CHIPPEWA INDI		Yes	Yes	Yes	
CFDA 93.047	87,160				
CFDA 93.210	6,398,405				
CFDA 93.228	1,799,591				
CFDA 93.273	105,389				
CFDA 93.556	2,373				
CFDA 93.558	79,131				
CFDA 93.575	77,142				
CFDA 93.576	250,278				
CFDA 93.581	33,179				
CFDA 93.600	890,862				
CFDA 93.612	152,107				
CFDA 93.671	48,717				
CFDA 93.959	1,008,030				
	10,932,364				

State of Minnesota Office of the State Auditor Statewide Single Audit

Adminstering Agency		Audit		cutting lings	Grant
Entity CFDA Number	Total	Report Acceptable	Non- federal	Federal	Non- compliance
ROOT RIVER EDUCATION DISTRICT		Yes	Yes	Yes	
CFDA 93.658	259,046				
CFDA 93.778	99,626 358,672				
SCOTT CARVER DAKOTA COMM ACT A	AGEN	Yes			
CFDA 93.600 ==	1,848,256				
SEMCAC INC		Yes			
CFDA 93.600	1,589,743				
SSD 1 MINNEAPOLIS		Yes			
CFDA 93.110 ==	41,647				
SW MN OPPORTUNITY CNL		Yes			
CFDA 93.600 ==	861,403				
THE BRIDGE FOR RUNAWAY YOUTH, I	NC	Yes			
CFDA 93.550	247,625				
CFDA 93.623	150,000				
CFDA 93.623	91,672				
=	489,297				
THREE RIVERS COMM ACT PROG		Yes			
CFDA 93.600 ==	1,009,692				
TRI-COUNTY COMM ACTION PROGRAM	Л	Yes			
CFDA 93.600	1,960,814	105			
TRY VALUE OF SPECIAL WITH GOVERNMENT	nya.	**			*7
TRI-VALLEY OPPORTUNITY COUNCIL I CFDA 93.600		Yes			Yes
CFDA 95.000 =	5,437,376				
WEST CENTRAL MN COMM ACTION IN		Yes			
CFDA 93.044	8,936				
CFDA 93.046	2,386				
CFDA 93.600	1,296,167 1,307,489				
WESTERN COMMUNITY ACTION INC		Yes	Yes	Yes	
CFDA 93.600	1,083,505				

State of Minnesota Office of the State Auditor Statewide Single Audit

Adminstering Agency	ng Agency Audit		Crosscutting Findings		Grant
Entity CFDA Number	Total	Report Acceptable	Non- federal	Federal	Non- compliance
WRIGHT COUNTY COMMUNITY ACTIO	N IN	Yes			
CFDA 93.600	1,190,827	105			
=					
U.S DEPARTMENT OF HOUSING & URBA	N DEVELOP	MENT			
ANOKA COUNTY		Yes	Yes		
CFDA 14.218	2,121,734				
CFDA 14.239	274,431				
=	2,396,165				
ANOKA COUNTY COMM ACTION PROC		Yes			
CFDA 14.239 =	1,263,379				
BI-COUNTY COMM ACTION COUNCIL		Yes			
CFDA 14.243	249,910	105			
CFDA 14.250	321,823				
	571,733				
POIC FORTE DEC DUC COMM	371,733	Van	Vaa		
BOIS FORTE RES BUS COMM CFDA 14.239	9,817	Yes	Yes		
CFDA 14.852	43,625				
CFDA 14.862 CFDA 14.867	831,560 1,368,406				
CFDA 14.607	2,253,408				
= CITY OF COLUMBIA HEIGHTS		Yes	Yes		
CFDA 14.850	40,176				
CFDA 14.852	260,554				
CFDA 14.855	194,647				
_	495,377				
CITY OF DULUTH	_	Yes	Yes		
CFDA 14.218	3,617,206				
CFDA 14.231	150,459				
CFDA 14.239	919,605				
_	4,687,270				
CITY OF EAST GRAND FORKS		Yes			
CFDA 14.228	6,646,520				
CFDA 14.855	581,286				
CFDA 14.855	30,956				
CFDA 14.857	396,382				
=	7,655,144				
CITY OF FARIBAULT		Yes	Yes		
CFDA 14.850	136,474	100	105		

State of Minnesota Office of the State Auditor Statewide Single Audit

Adminstering Agency		Audit		cutting dings	Grant
Entity CFDA Number	Total	Report Acceptable	Non- federal	Federal	Non- compliance
CITY OF MINNEAPOLIS		Yes	Yes	Yes	
CFDA 14.218	15,348,855	105	100	100	
CFDA 14.231	622,840				
CFDA 14.239	4,756,271				
CFDA 14.241	442,156				
CFDA 14.246	300,000				
CFDA 14.301	1,278				
CFDA 14.866	85,306				
CFDA 14.900	1,605,974				
0.2.1.1.000	23,162,680				
CITY OF MOORHEAD	=======================================	Yes		Yes	
CFDA 14.218	534,796	168		168	
CFDA 14.218 CFDA 14.850	289,061				
CFDA 14.857	67,307				
CFDA 14.837	891,164				
CITY OF PLYMOUTH	245.020	Yes			
CFDA 14.218	346,020				
CFDA 14.855	1,696,680				
	2,042,700				
CITY OF RICHFIELD		Yes			
CFDA 14.855	1,187,687				
CITY OF ROCHESTER		Yes			
CFDA 14.218	522,820				
CITY OF ST CLOUD		Yes	Yes		
CFDA 14.218	649,938	105	105		
CITY OF ST PAUL		Yes			
CFDA 14.169	39,806				
CFDA 14.218	8,493,408				
CFDA 14.231	306,632				
CFDA 14.246	507,934				
CFDA 14.248	670,400				
	10,018,180				
DAKOTA COUNTY		Yes	Yes		
CFDA 14.218	2,666,792				
		V		V	
DULUTH HRA CFDA 14.191	103,369	Yes		Yes	
CI'DA 14.171	103,309				

State of Minnesota Office of the State Auditor Statewide Single Audit

Adminstering Agency		Audit	Crosscutting Findings		Grant
Entity		Report	Non-		Non-
CFDA Number	Total	Acceptable	federal	Federal	compliance
CFDA 14.850	795,637				
CFDA 14.854	382,093				
CFDA 14.855	3,461,302				
CFDA 14.856	190,985				
CFDA 14.857	322,866				
CFDA 14.859	1,943,088				
CFDA 14.870	45,803				
	7,245,143				
FOND DU LAC RESERVATION		Yes	Yes		Yes
CFDA 14.851	1,682,925				
CFDA 14.859	647,157				
CFDA 14.862	160,000				
CFDA 14.864	11,199				
CFDA 14.867	1,335,000				
	3,836,281				
GOODWILL INDUSTRIES/EASTER SEALS	5	Yes			
CFDA 14.235	269,020				
HENNEPIN COUNTY		Yes			
CFDA 14.218	4,749,725				
CFDA 14.231	110,584				
CFDA 14.235	1,053,952				
CFDA 14.239	2,229,889				
	8,144,150				
KOOTASCA COMM ACTION INC		Yes			
CFDA 14.235	28,536				
LAKES & PINES COMM ACT COUNCIL		Yes			
CFDA 14.235	50				
METROPOLITAN COUNCIL		Yes	Yes		
CFDA 14.238	584,540				
CFDA 14.855	23,732,460				
CFDA 14.857	1,527,175				
_	25,844,175				
MID-MINNESOTA DEVELOPMENT COM	M	Yes	Yes		
CFDA 14.228	54,577				

Exhibit 4 (Continued)

Adminstering Agency		Audit	Crosscutting Findings		Grant
Entity CFDA Number	Total	Report Acceptable	Non- federal	Federal	Non- compliance
MILLE LACS BAND OF CHIPPEWA INI	DIANS	Yes			
CFDA 14.239	312,097				
PERSPECTIVES INC		Yes			
CFDA 14.235	171,416	103			
CI DIT 11.235	======				
RAMSEY COUNTY		Yes	Yes		
CFDA 14.218	1,163,146	105	105		
CFDA 14.239	373,359				
CFDA 14.900	243,192				
GFB11 1900	1,779,697				
RED WING HRA		Yes			
CFDA 14.852	133,626	103			
CFDA 14.855	436,194				
CFDA 14.856	556,935				
CFDA 14.857	21,195				
CFDA 14.037	1,147,950				
RICE COUNTY		Yes	Yes		
CFDA 14.855	806,399	168	1 68		
CFDA 14.855 CFDA 14.857	189,990				
CFDA 14.837	996,389				
		3 7	3 7		
ST LOUIS COUNTY	2 100 260	Yes	Yes		
CFDA 14.218	3,198,369				
CFDA 14.231 CFDA 14.239	127,488				
CFDA 14.239	552,555 3,878,412				
	3,676,412				
THREE RIVERS COMM ACT PROG	04.536	Yes			
CFDA 14.235	94,526				
CFDA 14.239	320,000				
CFDA 14.250	50,000 464,526				
	404,320				
U.S DEPARTMENT OF INTERIOR		• •			
ARROWHEAD REG DEVELOP COMM	10.520	Yes			
CFDA 15.809	12,538				
BOIS FORTE RES BUS COMM		Yes	Yes		
CFDA 15.022	1,283,788	103	103		
CFDA 15.022 CFDA 15.033	306,792				
CFDA 15.033 CFDA 15.041	20,907				
CIDI1 13.041	1,611,487				
	243				

State of Minnesota Office of the State Auditor Statewide Single Audit

Adminstering Agency		Audit	Crosscutting Findings		Grant
Entity CFDA Number	Total	Report Acceptable	Non- federal	Federal	Non- compliance
CARLTON COUNTY		Yes	Yes		
CFDA 20.205	265,781				
COOK COUNTY		Yes	Yes		
CFDA 15.000	62,351				
FOND DU LAC RESERVATION		Yes	Yes		
CFDA 15.022	1,475,072				
CFDA 15.027	299,458				
CFDA 15.033	979,616				
CFDA 15.035	12,500				
CFDA 15.041	24,680				
CFDA 15.042	3,402,519				
CFDA 15.046	494,642				
CFB11 13.0 10	6,688,487				
GRAND PORTAGE RESERVATION		Yes	Yes	Yes	
CFDA 15.022	994,838	168	1 68	168	
CFDA 15.022 CFDA 15.035	6,605				
CFDA 13.033	1,001,443				
	1,001,443				
ISD 0011 ANOKA-HENNEPIN		Yes	Yes		
CFDA 15.130	5,804				
ISD 0094 CLOQUET		Yes	Yes		
CFDA 15.130	13,564				
ISD 0115 CASS LAKE - BENA		Yes	Yes	Yes	
CFDA 15.130	59,954				
ISD 0701 HIBBING		Yes	Yes		
CFDA 15.130	1,128	103	103		
KOOCHICHING COUNTY		Yes	Yes		
CFDA 15.808	1,522	103	103		
LAKE COUNTY		Yes	Yes		
CFDA 15.000	109,671				
MILLE LACS BAND OF CHIPPEWA I	NDIANS	Yes			
CFDA 15.000	1,522,419	105			

State of Minnesota Office of the State Auditor Statewide Single Audit

Adminstering Agency		Audit	Crosscutting Findings		Grant	
Entity CFDA Number	Total	Report Acceptable	Non- federal	Federal	Non- compliance	
CFDA 15.130	5,018,076					
CFDA 15.904	89,291					
	6,629,786					
MPLS PARK & RECREATION BD		Yes				
CFDA 15.000	6,375					
RED LAKE BAND OF CHIPPEWA INI	DIANS	Yes	Yes	Yes	Yes	
CFDA 15.022	9,664,808					
CFDA 15.032	28,444					
CFDA 15.033	13,707					
CFDA 15.035	455,238					
CFDA 15.039	1,906,803					
CFDA 15.041	31,555					
CFDA 15.623	13,679					
	12,114,234					
U.S DEPARTMENT OF JUSTICE						
AITKIN COUNTY		Yes	Yes			
CFDA 16.710	35,048					
BECKER COUNTY		Yes	Yes			
CFDA 16.710	119,492					
BENTON COUNTY		Yes	Yes			
CFDA 16.710	29,908					
BOIS FORTE RES BUS COMM		Yes	Yes			
CFDA 16.711	84,903	res	i es			
CIDA 10.711	=======================================					
CARLTON COUNTY		Yes	Yes			
CFDA 16.710	25,000					
CASS COUNTY		Yes	Yes			
CFDA 16.592	72,887					
CITY OF ALEXANDRIA		Yes	Yes			
CFDA 16.710	2,500					

State of Minnesota Office of the State Auditor Statewide Single Audit

Adminstering Agency		Audit	Crosscutting Findings		Grant
Entity CFDA Number	Total	Report Acceptable	Non- federal	Federal	Non- compliance
CITY OF BRAINERD		Yes			
CFDA 16.710	56,250				
CITY OF CAMBRIDGE		Yes	Yes		
CFDA 16.710	110,225				
CITY OF CHISAGO CITY		Yes	Yes	Yes	
CFDA 16.710	34,258				
CITY OF COLUMBIA HEIGHTS		Yes	Yes		
CFDA 16.580	21,799				
CFDA 16.592	23,618				
CFDA 16.607	1,499				
CFDA 16.710	34,679 81,595				
CITY OF CRYSTAL		Yes	Yes		
CFDA 16.592	15,293				
CFDA 16.607	3,000				
	18,293				
CITY OF DETROIT LAKES		Yes			
CFDA 16.710	14,470				
CITY OF DULUTH		Yes	Yes		
CFDA 16.592	111,155				
CFDA 16.595	120,879				
CFDA 16.607	8,500				
CFDA 16.710	153,625				
	394,159				
CITY OF EDEN PRAIRIE		Yes			
CFDA 16.710	153,425				
CITY OF FARIBAULT		Yes	Yes		
CFDA 16.592	9,144				
CITY OF HIBBING		Yes	Yes		
CFDA 16.710	12,260				

State of Minnesota Office of the State Auditor Statewide Single Audit

Adminstering Agency Entity CFDA Number		Audit	Crosscutting Findings		Grant
	Total	Report Acceptable	Non- federal	Federal	Non- compliance
CITY OF JORDAN		Yes			
CFDA 16.710	78,616				
CITY OF MELROSE		Yes			
CFDA 16.710	68,744				
CITY OF MINNEAPOLIS		Yes	Yes	Yes	
CFDA 16.007	94,045				
CFDA 16.579	455,674				
CFDA 16.592	970,314				
CFDA 16.595	107,271				
CFDA 16.710	548,209				
	2,175,513				
CITY OF MONTEVIDEO		Yes			
CFDA 16.710	18,882				
CITY OF MOORHEAD		Yes		Yes	
CFDA 16.579	24,461				
CFDA 16.595	30,051				
	54,512				
CITY OF RAMSEY		Yes	Yes		
CFDA 16.710	48,002				
CITY OF ROCHESTER		Yes			
CFDA 16.592	122,047				
CFDA 16.607	2,140				
CFDA 16.710	150,518 274,705				
CITY OF ROSEMOUNT		Yes			
CFDA 16.710	17,652				
CITY OF ROSEVILLE		Yes			
CFDA 16.592	27,315				
CFDA 16.710	71,041 98,356				
CITY OF SAVAGE		Yes	Yes		
CFDA 16.710	76,536				

State of Minnesota Office of the State Auditor Statewide Single Audit

Adminstering Agency	nstering Agency Audit			Crosscutting Findings		
Entity CFDA Number	Total	Report Acceptable	Non- federal	Federal	Non- compliance	
CITY OF ST CLOUD		Yes	Yes			
CFDA 16.592	89,763	103	103			
CITY OF ST PAUL		Yes				
CFDA 16.592	738,928					
CFDA 16.595	166,297					
CFDA 16.607	3,900					
CFDA 16.710	660,957 1,570,082					
CLAY COUNTY		Yes	Yes			
CFDA 16.579	15,399					
CLEARWATER COUNTY		Yes	Yes			
CFDA 16.607	1,600					
DODGE COUNTY		Yes	Yes			
CFDA 16.592	3,903					
DOUGLAS COUNTY		Yes	Yes			
CFDA 16.710	81,834					
FOND DU LAC RESERVATION		Yes	Yes			
CFDA 16.710	88,093					
GOODHUE COUNTY		Yes	Yes			
CFDA 16.710	32,506					
HENNEPIN COUNTY		Yes				
CFDA 16.710	118,583					
CFDA 16.729	42,202 160,785					
ISD 0518 WORTHINGTON		Yes	Yes	Yes		
CFDA 16.579	9,969					
KANABEC COUNTY		Yes	Yes			
CFDA 16.710	11,604					

State of Minnesota Office of the State Auditor Statewide Single Audit

Adminstering Agency		Audit			Grant	
Entity CFDA Number	Total A	Report Acceptable	Non- federal	Federal	Non- compliance	
KANDIYOHI COUNTY		Yes	Yes			
CFDA 16.710	38,421					
KOOCHICHING COUNTY		Yes	Yes			
CFDA 16.710	23,869					
LE SUEUR COUNTY		Yes	Yes			
CFDA 16.710	33,852					
LUTHERAN SOCIAL SERVICE OF MN		Yes				
CFDA 16.575	72,946					
MAHNOMEN COUNTY		Yes	Yes			
CFDA 16.710	54,560					
MARTIN COUNTY		Yes	Yes	Yes		
CFDA 16.710	66,066					
MCLEOD COUNTY		Yes	Yes			
CFDA 16.710	35,513					
MILLE LACS BAND OF CHIPPEWA IN	DIANS	Yes				
CFDA 16.582	1,281					
CFDA 16.587	8,252					
CFDA 16.608	14,933					
CFDA 16.710	434,238					
CFDA 16.731	35,526 494,230					
MILLE LACS COUNTY		Yes	Yes			
CFDA 16.710	28,030					
MOWER COUNTY		Yes	Yes			
CFDA 16.592	39,520					
MPLS MED RESEARCH FOUNDATION		Yes				
CFDA 16.560	193,025					

State of Minnesota Office of the State Auditor Statewide Single Audit

Adminstering Agency		Audit	Crosscutting Findings		Grant	
Entity CFDA Number	Total	Report Acceptable	Non- federal	Federal	Non- compliance	
MPLS PARK & RECREATION BD		Yes				
CFDA 16.710	107,500					
NOBLES COUNTY		Yes	Yes			
CFDA 16.710	14,276					
OLMSTED COUNTY		Yes	Yes			
CFDA 16.710	10,002					
OTTER TAIL COUNTY		Yes	Yes			
CFDA 16.579 CFDA 16.710	9,053 25,052					
PINE COUNTY	34,105	V	Vas			
CFDA 16.710	50,000	Yes	Yes			
•						
RAMSEY COUNTY		Yes	Yes			
CFDA 16.710	68,192					
RED LAKE BAND OF CHIPPEWA INDI	ANS	Yes	Yes	Yes		
CFDA 16.582	30,877					
CFDA 16.587	6,499					
CFDA 16.589	64,597					
CFDA 16.596	535,559					
CFDA 16.710	345,853					
CFDA 16.727	12,149					
CFDA 16.731	54,746 1,050,280					
REGION NINE DEVELOPMENT COMM		Yes				
CFDA 16.729	84,188					
ROSEAU COUNTY		Yes	Yes			
CFDA 16.710	4,182					
SCOTT COUNTY		Yes	Yes			
CFDA 16.710	13,714					

Exhibit 4 (Continued)

Adminstering Agency Entity CFDA Number		Audit	Crosscutting Findings		Grant
	Total	Report Acceptable	Non- federal	Federal	Non- compliance
SHERBURNE COUNTY		Yes	Yes		
CFDA 16.710	88,648	100	100		
ST LOUIS COUNTY		Yes	Yes		
CFDA 16.588 CFDA 16.592 CFDA 16.607 CFDA 16.710	6,327 14,538 5,372 60,625 86,862				
STEARNS COUNTY		Yes	Yes		
CFDA 16.607 CFDA 16.710	2,295 20,000 22,295				
TODD COUNTY		Yes	Yes		
CFDA 16.710	30,140				
WABASHA COUNTY		Yes	Yes		
CFDA 16.710	22,463				
WADENA COUNTY		Yes	Yes		
CFDA 16.710	60,360				
WASECA COUNTY		Yes	Yes		
CFDA 16.710	41,933				
WASHINGTON COUNTY		Yes			
CFDA 16.710	196,349				
WINONA COUNTY		Yes	Yes		
CFDA 16.592	33,952				
WRIGHT COUNTY		Yes	Yes		
CFDA 16.710	146,263				
U.S DEPARTMENT OF LABOR					
CITY OF MINNEAPOLIS		Yes	Yes	Yes	
CFDA 17.207 CFDA 17.249	38,339 176,989 215,328				

State of Minnesota Office of the State Auditor Statewide Single Audit

Adminstering Agency		Audit	Crosscutting Findings		Grant
Entity CFDA Number	Total A	Report Acceptable	Non- federal	Federal	Non- compliance
FOND DU LAC RESERVATION		Yes	Yes		
CFDA 17.251	239,850	100	100		
ISD 0038 RED LAKE		Yes			
CFDA 17.251	136,598				
MILLE LACS BAND OF CHIPPEWA IN	DIANS	Yes			
CFDA 17.246	62,358				
CFDA 17.249	75,574				
CFDA 17.254	50,658				
	188,590				
RED LAKE BAND OF CHIPPEWA INDI		Yes	Yes	Yes	
CFDA 17.254	2,417				
SSD 1 MINNEAPOLIS		Yes			
CFDA 17.249	496,442				
U.S DEPARTMENT OF TRANSPORTATI	ION				
ARROWHEAD REG DEVELOP COMM		Yes			
CFDA 20.205	1,283,640				
CITY OF EAST GRAND FORKS		Yes			
CFDA 20.500	54,336				
CFDA 20.507	53,685				
	108,021				
CITY OF MINNEAPOLIS		Yes	Yes	Yes	
CFDA 20.500	109,476				
CITY OF MOORHEAD		Yes		Yes	
CFDA 20.507	310,102	105		105	
CITY OF ROCHESTER		Yes			
CFDA 20.500	950,769				
CFDA 20.507	287,000				
CFDA 20.703	1,500 1,239,269				
DULUTH TRANSIT AUTHORITY		Yes			

State of Minnesota Office of the State Auditor Statewide Single Audit

Adminstering Agency Entity CFDA Number		Audit	Crosscutting Findings		Grant
	Total	Report Acceptable	Non- federal	Federal	Non- compliance
HENNEPIN COUNTY		Yes			
CFDA 20.512	950,355				
CFDA 20.600	17,582				
	967,937				
METROPOLITAN COUNCIL		Yes	Yes		
CFDA 20.500	26,057,633				
CFDA 20.507	30,754,616				
	56,812,249				
U.S DEPARTMENT OF TREASURY					
CITY OF MOORHEAD		Yes		Yes	
CFDA 21.052	42,981				
CFDA 21.053	15,588				
	58,569				
U.S ENVIRONMENTAL PROTECTION	AGENCY				
BOIS FORTE RES BUS COMM	HGEIVE I	Yes	Yes		
CFDA 66.419	204,375				
CFDA 66.808	54,031				
CFDA 66.926	85,494				
	343,900				
CITY OF EDEN VALLEY		Yes	Yes	Yes	
CFDA 66.468	703,221				
CITY OF MINNEAPOLIS		Yes	Yes	Yes	
CFDA 66.811	89,852				
CITY OF VIRGINIA		Yes	Yes		
CFDA 66.811	50,481				
FOND DU LAC RESERVATION		Yes	Yes		
CFDA 66.001	99,365				
CFDA 66.419	184,694				
CFDA 66.461	59,872				
CFDA 66.606	9,468				
CFDA 66.707	33,844				
CFDA 66.808	28,266				
CFDA 66.810	15,000				
CFDA 66.926	61,445				
	491,954				
GRAND PORTAGE RESERVATION		Yes	Yes	Yes	
CFDA 66.461	29,613				

State of Minnesota Office of the State Auditor Statewide Single Audit

Adminstering Agency		Audit	Crosscutting Findings		Grant	
Entity CFDA Number	Total	Report Acceptable	Non- federal	Federal	Non- compliance	
CFDA 66.463	100,701					
CFDA 66.926	98,220 228,534					
HENNEPIN COUNTY		Yes				
CFDA 66.811 =	81,519					
MILLE LACS BAND OF CHIPPEWA INDI		Yes				
CFDA 66.001	32,910					
CFDA 66.419	163,512					
CFDA 66.606	12,174					
CFDA 66.808	45,000					
CFDA 66.926	102,829					
	356,425					
RED LAKE BAND OF CHIPPEWA INDIA	NS	Yes	Yes	Yes		
CFDA 66.419	302,344					
CFDA 66.461	36,721					
CFDA 66.804	7,719					
CFDA 66.926	91,729					
	438,513					
U.S EQUAL EMPLOYMENT OPPORTUNI	TY COMMISS	ION				
BOIS FORTE RES BUS COMM		Yes	Yes			
CFDA 30.009	31,219					
CITY OF ST PAUL		Yes				
CFDA 30.002	36,000	108				
=						
FOND DU LAC RESERVATION		Yes	Yes			
CFDA 30.009 =	25,000					
U.S FEDERAL EMERGENCY MANAGEMI	ENT AGENCY					
ANOKA COUNTY COMM ACTION PROC		Yes				
CFDA 83.523	18,362					
BI-COUNTY COMM ACTION COUNCIL		Yes				
CFDA 83.523	29,269					
_						
CITY OF EDEN PRAIRIE		Yes				
CFDA 83.534 =	5,359					

State of Minnesota Office of the State Auditor Statewide Single Audit

Adminstering Agency		Audit	Crosscutting Findings		Grant
Entity CFDA Number	Total	Report Acceptable	Non- federal	Federal	Non- compliance
CITY OF ST PETER		Yes	Yes		
CFDA 83.544	2,564,243				
INTER-COUNTY COMMUNITY COUN	CIL	Yes			
CFDA 83.523	942				
KOOTASCA COMM ACTION INC CFDA 83.523	8,455	Yes			
NW COMM ACTION INC		Yes			
CFDA 83.523	2,326				
RED LAKE BAND OF CHIPPEWA INDI	ANS	Yes	Yes	Yes	
CFDA 83.544	55,439				
SECOND HARVEST FOOD BANK OF M	MPLS	Yes	Yes		
CFDA 83.523	8,000				
SEMCAC INC		Yes			
CFDA 83.523	6,910				
SW MN OPPORTUNITY CNL		Yes			
CFDA 83.523	9,484				
TRI-VALLEY OPPORTUNITY COUNCI	L INC	Yes			
CFDA 83.523	3,205				
WEST CENTRAL MN COMM ACTION	INC	Yes			
CFDA 83.523	1,961				
WESTERN COMMUNITY ACTION INC	1	Yes	Yes	Yes	
CFDA 83.523	16,825				
U.S NATIONAL SCIENCE FOUNDATION	V				
FOND DU LAC RESERVATION		Yes	Yes		
CFDA 47.070	42,192				

State of Minnesota Office of the State Auditor Statewide Single Audit

Adminstering Agency Entity CFDA Number		Audit		cutting dings	Grant
	Total	Report Acceptable	Non- federal	Federal	Non- compliance
ISD 0011 ANOKA-HENNEPIN		Yes	Yes		
CFDA 47.076	16,272				
SSD 1 MINNEAPOLIS		Yes			
CFDA 47.076	1,161,612				
UNITED CEREBRAL PALSY					
PACER CENTER		Yes			
CFDA 84.327	66,417				
UNITED WAY OF AMERICA					
MN VALLEY ACTION COUNCIL		Yes			
CFDA 83.523	13,756				
OTTERTAIL-WADENA COMM ACT CN	NCL	Yes			
CFDA 83.523	1,586				
SCOTT CARVER DAKOTA COMM ACT	Γ AGEN	Yes			
CFDA 83.523	5,753				
UNITED WAY-MPLS					
THE BRIDGE FOR RUNAWAY YOUTH	, INC	Yes			
CFDA 83.523	3,500				
UNIVERSITY OF ARIZONA					
MPLS MED RESEARCH FOUNDATION		Yes			
CFDA 93.839	13,571				
UNIVERSITY OF CALIFORNIA - LOS ANG	GELES				
MPLS MED RESEARCH FOUNDATION		Yes			
CFDA 93.226	12,700				
PARK NICOLLET HEALTH SERVICES		Yes			
CFDA 93.848	17,120				

State of Minnesota Office of the State Auditor Statewide Single Audit

Adminstering Agency Entity CFDA Number		Audit	Crosscutting Findings		Grant
	Total	Report Acceptable	Non- federal	Federal	Non- compliance
UNIVERSITY OF HOUSTON					
ALLINA HEALTH SYSTEM		Yes			
CFDA 93.929	15,354				
UNIVERSITY OF IOWA					
BOIS FORTE RES BUS COMM		Yes	Yes		
CFDA 93.279	20,679				
MILLE LACS BAND OF CHIPPEWA IND	IANS	Yes			
CFDA 93.000	158,820				
UNIVERSITY OF MINNESOTA					
ALLINA HEALTH SYSTEM		Yes			
CFDA 93.395	1,237,095				
CFDA 93.917	72,375				
CFDA 93.919	4,538 1,314,008				
FOND DU LAC RESERVATION		Yes	Yes		
CFDA 10.500	80,565				
GOODWILL INDUSTRIES/EASTER SEA	LS	Yes			
CFDA 10.500	79,122				
KANABEC COUNTY		Yes	Yes		
CFDA 10.551	13,975				
MN INSTITUTE OF PUBLIC HEALTH		Yes			
CFDA 93.273	31,237				
MPLS MED RESEARCH FOUNDATION		Yes			
CFDA 93.226	50,899				
CFDA 93.279	345,122				
CFDA 93.333	997,514				
CFDA 93.779	26,271				
CFDA 93.837	9,046				
CFDA 93.838	44,336				
CFDA 93.839	101,452				
CFDA 93.848	36,349				
CFDA 93.856	69,016				

State of Minnesota Office of the State Auditor Statewide Single Audit

Adminstering Agency		Audit	Crosscutting Findings		Grant
Entity CFDA Number	Total	Report Acceptable	Non- federal	Federal	Non- compliance
CFDA 93.988	69,444				
=	1,749,449				
PACER CENTER		Yes			
CFDA 84.158	18,736				
CFDA 84.326	25,770				
_	44,506				
PARK NICOLLET HEALTH SERVICES		Yes			
CFDA 93.226	13,234				
CFDA 93.837	8,488				
_	21,722				
RED LAKE BAND OF CHIPPEWA INDIA	NS	Yes	Yes	Yes	
CFDA 93.173	40,410	100	100	105	
=					
SSD 1 MINNEAPOLIS		Yes			
CFDA 47.076	83,210				
CFDA 66.500	30,487				
CFDA 84.342	188,754				
_	302,451				
UNIVERSITY OF OREGON					
SSD 1 MINNEAPOLIS		Yes			
CFDA 84.324	6,573				
UNIVERSITY OF TENNESSEE					
MPLS MED RESEARCH FOUNDATION		Yes			
CFDA 93.279	38,013				
=					
UNIVERSITY OF TEXAS					
MPLS MED RESEARCH FOUNDATION		Yes			
CFDA 93.837	183,930				
=					
UPPER MIDWEST COMMUNITY POLICING	G INST				
CITY OF ST PAUL		Yes			
CFDA 16.710	100,552				
=					
UPPER MN VALLEY REG DEVELOP COMM	М				
CITY OF MONTEVIDEO		Yes			
CFDA 93.046	6,620				

State of Minnesota Office of the State Auditor Statewide Single Audit

Adminstering Agency		Audit	Crosscutting Findings		Grant
Entity CFDA Number	Total	Report Acceptable	Non- federal	Federal	Non- compliance
COUNTRYSIDE PUBLIC HEALTH SER	RVICE	Yes	Yes	Yes	
CFDA 93.043	8,350				
PRAIRIE FIVE COMM ACT CNL		Yes			
CFDA 10.550	86,621				
CFDA 93.044	29,039				
CFDA 93.045	165,574 281,234				
WAKE FORREST					
MPLS MED RESEARCH FOUNDATION		Yes			
CFDA 93.394	7,443				
WASECA COUNTY					
MN VALLEY ACTION COUNCIL		Yes			
CFDA 10.551	9,417				
CFDA 14.228	3,000				
CFDA 93.558	122,246 134,663				
WATONWAN COUNTY					
MN VALLEY ACTION COUNCIL		Yes			
CFDA 10.551	3,355				
CFDA 93.558	57,478				
	60,833				
WEST CENTRAL AREA AGENCY ON AG	ING				
DOUGLAS COUNTY		Yes	Yes		
CFDA 93.043	7,060				
CFDA 93.044	21,699				
CFDA 93.045	27,721				
	56,480				
GRANT COUNTY		Yes	Yes		
CFDA 93.044	15,284				
OTTER TAIL COUNTY		Yes	Yes		
CFDA 93.044	35,275				
POPE COUNTY		Yes	Yes		
CFDA 93.044	25,652				

State of Minnesota Office of the State Auditor Statewide Single Audit

Adminstering Agency Entity CFDA Number		Audit		cutting dings	Grant
	Total	Report Acceptable	Non- federal	Federal	Non- compliance
STEARNS COUNTY		Yes	Yes		
CFDA 93.044	22,080	103	103		
WILKIN COUNTY		Yes	Yes		
CFDA 93.044	16,172				
WILDERNESS INQUIRY INC					
PACER CENTER		Yes			
CFDA 84.128	9,682				
WISCONSIN COULEE CAP					
HOUSTON COUNTY		Yes	Yes		
CFDA 93.260 =	3,446				
SEMCAC INC		Yes			
CFDA 93.912	24,767				
WORKFORCE DEVELOPMENT INC					
INTERCULTURAL MUTUAL ASSIST AS	SSN	Yes			
CFDA 93.558	218,115				
WRIGHT COUNTY					
WRIGHT COUNTY COMMUNITY ACTION	ON IN	Yes			
CFDA 93.994	834				
WRIGHT VOCATIONAL CENTER					
ISD 0876 ANNANDALE		Yes	Yes		
CFDA 84.278	16,085				
YOUTHBUILD USA INC					
BI-COUNTY COMM ACTION COUNCIL		Yes			
CFDA 17.253	150,392				
Grand Total	1,420,069,027				

EXHIBIT 5

NONFEDERAL CROSSCUTTING FINDINGS

The following exhibit is a summary of nonfederal crosscutting findings by subrecipient entity by type. A nonfederal crosscutting finding is a non-monetary finding that does not pertain to any federal programs. The finding is reported in the independent auditor's report on internal control over financial reporting based on an audit of financial statements performed in accordance with government auditing standards. This exhibit is a complement to Exhibit 4 as it categorizes the crosscutting findings. Findings are classified into one of the following categories:

- **S** Cash management/revenues (receivables, investments, etc.)
- **S** Expenditures (purchasing, payroll, etc.)
- **S** Fixed assets
- **S** General administration, adequacy/propriety of procedures
- **S** Security for bank deposits
- **S** Segregation of duties
- State and local compliance (claims and disbursements, contracting and bidding, deposits and investments, public indebtedness, conflicts of interest, other)

The resolution of crosscutting findings is the responsibility of the administering agency.

Summary of Nonfederal Crosscutting Findings by Agency Type For the Year Ended June 30, 2001

CITIES

CITY OF ADA

Internal Control/Management Findings

Fixed Assets General Administration - Adequacy/Propriety of Procedures Segregation of Duties State and Local Compliance

CITY OF ALBERT LEA

Internal Control/Management Findings

CITY OF ALEXANDRIA

Internal Control/Management Findings

CITY OF BEJOU

Internal Control/Management Findings Segregation of Duties

CITY OF BEMIDJI

Internal Control/Management Findings

CITY OF BLOOMINGTON

Internal Control/Management Findings

CITY OF BOCK

Internal Control/Management Findings Segregation of Duties

CITY OF BRAINERD

Internal Control/Management Findings

CITY OF BURNSVILLE

Internal Control/Management Findings

CITY OF CAMBRIDGE

Internal Control/Management Findings Fixed Assets

CITY OF CHISAGO CITY

Internal Control/Management Findings Segregation of Duties

CITY OF COKATO

Internal Control/Management Findings Fixed Assets

CITY OF COLUMBIA HEIGHTS

Internal Control/Management Findings State and Local Compliance

CITY OF COMFREY

Internal Control/Management Findings

State of Minnesota Office of the State Auditor Statewide Single Audit

Summary of Nonfederal Crosscutting Findings by Agency Type For the Year Ended June 30, 2001

CITIES (continued)

CITY OF CROOKSTON

Internal Control/Management Findings

Fixed Assets

Segregation of Duties

CITY OF CRYSTAL

Internal Control/Management Findings

State and Local Compliance

CITY OF DEER RIVER

Internal Control/Management Findings

Segregation of Duties

CITY OF DETROIT LAKES

Internal Control/Management Findings

CITY OF DULUTH

Internal Control/Management Findings

General Administration - Adequacy/Propriety of Procedures

Segregation of Duties

State and Local Compliance

CITY OF DUNNELL

Internal Control/Management Findings

CITY OF EAST GRAND FORKS

Internal Control/Management Findings

CITY OF EDEN PRAIRIE

Internal Control/Management Findings

CITY OF EDEN VALLEY

Internal Control/Management Findings

Segregation of Duties

CITY OF ELY

Internal Control/Management Findings

Fixed Assets

Segregation of Duties

CITY OF FARIBAULT

Internal Control/Management Findings

Cash Management/Revenues

CITY OF FOLEY

Internal Control/Management Findings

Fixed Assets

Segregation of Duties

CITY OF FOSSTON

Internal Control/Management Findings

State of Minnesota Office of the State Auditor Statewide Single Audit

Summary of Nonfederal Crosscutting Findings by Agency Type For the Year Ended June 30, 2001

CITIES (continued)

CITY OF FRAZEE

Internal Control/Management Findings

Expenditures

General Administration - Adequacy/Propriety of Procedures

Segregation of Duties

State and Local Compliance

CITY OF FROST

Internal Control/Management Findings

Fixed Assets

Segregation of Duties

CITY OF GRANITE FALLS

Internal Control/Management Findings

Segregation of Duties

CITY OF HACKENSACK

Internal Control/Management Findings

Segregation of Duties

CITY OF HANOVER

Internal Control/Management Findings

Fixed Assets

Segregation of Duties

CITY OF HIBBING

Internal Control/Management Findings

Segregation of Duties

CITY OF HUTCHINSON

Internal Control/Management Findings

CITY OF JORDAN

Internal Control/Management Findings

CITY OF KILKENNY

Internal Control/Management Findings

Segregation of Duties

CITY OF LAKE CITY

Internal Control/Management Findings

Segregation of Duties

CITY OF LITCHFIELD

Internal Control/Management Findings

CITY OF MAHNOMEN

Internal Control/Management Findings

CITY OF MANKATO

Internal Control/Management Findings

CITY OF MAYER

Internal Control/Management Findings Segregation of Duties

State of Minnesota Office of the State Auditor Statewide Single Audit

Summary of Nonfederal Crosscutting Findings by Agency Type For the Year Ended June 30, 2001

CITIES (continued)

CITY OF MELROSE

Internal Control/Management Findings

CITY OF MINNEAPOLIS

Internal Control/Management Findings
General Administration - Adequacy/Propriety of Procedures

CITY OF MONTEVIDEO

Internal Control/Management Findings

CITY OF MONTICELLO

Internal Control/Management Findings

CITY OF MOORHEAD

Internal Control/Management Findings

CITY OF MOUNTAIN LAKE

Internal Control/Management Findings Segregation of Duties

CITY OF NASHWAUK

Internal Control/Management Findings Segregation of Duties State and Local Compliance

CITY OF NEW ULM

Internal Control/Management Findings

CITY OF NORTH MANKATO

Internal Control/Management Findings

CITY OF NORTHFIELD

Internal Control/Management Findings

CITY OF PALISADE

Internal Control/Management Findings

CITY OF PERHAM

Internal Control/Management Findings Segregation of Duties

CITY OF PLYMOUTH

Internal Control/Management Findings

CITY OF RAMSEY

Internal Control/Management Findings Segregation of Duties

CITY OF RED WING

Internal Control/Management Findings

CITY OF RICHFIELD

Internal Control/Management Findings

CITY OF ROCHESTER

Internal Control/Management Findings

State of Minnesota Office of the State Auditor Statewide Single Audit

Summary of Nonfederal Crosscutting Findings by Agency Type For the Year Ended June 30, 2001

CITIES (continued)

CITY OF ROSEMOUNT

Internal Control/Management Findings

CITY OF ROSEVILLE

Internal Control/Management Findings

CITY OF ROYALTON

Internal Control/Management Findings Segregation of Duties

CITY OF SAVAGE

Internal Control/Management Findings Segregation of Duties

CITY OF SPRING VALLEY

Internal Control/Management Findings

Fixed Assets

General Administration - Adequacy/Propriety of Procedures Segregation of Duties

CITY OF ST CLOUD

Internal Control/Management Findings

General Administration - Adequacy/Propriety of Procedures Segregation of Duties

CITY OF ST MICHAEL

Internal Control/Management Findings

Fixed Assets

Segregation of Duties

State and Local Compliance

CITY OF ST PAUL

Internal Control/Management Findings

CITY OF ST PETER

Internal Control/Management Findings

Segregation of Duties

State and Local Compliance

CITY OF TOWER

Internal Control/Management Findings

Fixed Assets

Segregation of Duties

CITY OF TWO HARBORS

Internal Control/Management Findings

Segregation of Duties

CITY OF VERGAS

Internal Control/Management Findings

Segregation of Duties

CITY OF VIRGINIA

Internal Control/Management Findings Segregation of Duties

State of Minnesota Office of the State Auditor Statewide Single Audit

Summary of Nonfederal Crosscutting Findings by Agency Type For the Year Ended June 30, 2001

CITIES (continued)

CITY OF WALKER

Internal Control/Management Findings

CITY OF WARREN

Internal Control/Management Findings

COUNTIES

AITKIN COUNTY

Internal Control/Management Findings

Fixed Assets

General Administration - Adequacy/Propriety of Procedures

Segregation of Duties

State and Local Compliance

ANOKA COUNTY

Internal Control/Management Findings

General Administration - Adequacy/Propriety of Procedures

State and Local Compliance

BECKER COUNTY

Internal Control/Management Findings

Cash Management/Revenues

General Administration - Adequacy/Propriety of Procedures

Segregation of Duties

State and Local Compliance

BELTRAMI COUNTY

Internal Control/Management Findings

Segregation of Duties

BENTON COUNTY

Internal Control/Management Findings

Segregation of Duties

BLUE EARTH COUNTY

Internal Control/Management Findings

Cash Management/Revenues

State and Local Compliance

BROWN COUNTY

Internal Control/Management Findings

State and Local Compliance

CARLTON COUNTY

Internal Control/Management Findings

Fixed Assets

General Administration - Adequacy/Propriety of Procedures

Segregation of Duties

State and Local Compliance

CARVER COUNTY

Internal Control/Management Findings

Cash Management/Revenues

State of Minnesota Office of the State Auditor Statewide Single Audit

Summary of Nonfederal Crosscutting Findings by Agency Type For the Year Ended June 30, 2001

COUNTIES (continued)

CASS COUNTY

Internal Control/Management Findings

Cash Management/Revenues

Fixed Assets

Segregation of Duties

CHIPPEWA COUNTY

Internal Control/Management Findings

General Administration - Adequacy/Propriety of Procedures

Segregation of Duties

State and Local Compliance

CHISAGO COUNTY

Internal Control/Management Findings

Cash Management/Revenues

General Administration - Adequacy/Propriety of Procedures

Segregation of Duties

CLAY COUNTY

Internal Control/Management Findings

Cash Management/Revenues

Segregation of Duties

State and Local Compliance

CLEARWATER COUNTY

Internal Control/Management Findings

General Administration - Adequacy/Propriety of Procedures

Segregation of Duties

COOK COUNTY

Internal Control/Management Findings

Segregation of Duties

State and Local Compliance

COTTONWOOD COUNTY

Internal Control/Management Findings

Cash Management/Revenues

General Administration - Adequacy/Propriety of Procedures

Segregation of Duties

State and Local Compliance

CROW WING COUNTY

Internal Control/Management Findings

General Administration - Adequacy/Propriety of Procedures

Segregation of Duties

DAKOTA COUNTY

Internal Control/Management Findings

General Administration - Adequacy/Propriety of Procedures

State and Local Compliance

DODGE COUNTY

Internal Control/Management Findings

General Administration - Adequacy/Propriety of Procedures

State of Minnesota Office of the State Auditor Statewide Single Audit

Summary of Nonfederal Crosscutting Findings by Agency Type For the Year Ended June 30, 2001

COUNTIES (continued)

DOUGLAS COUNTY

Internal Control/Management Findings

Segregation of Duties

FILLMORE COUNTY

Internal Control/Management Findings

Fixed Assets

General Administration - Adequacy/Propriety of Procedures

Segregation of Duties

FREEBORN COUNTY

Internal Control/Management Findings

General Administration - Adequacy/Propriety of Procedures

Segregation of Duties

State and Local Compliance

GOODHUE COUNTY

Internal Control/Management Findings

General Administration - Adequacy/Propriety of Procedures

GRANT COUNTY

Internal Control/Management Findings

Fixed Assets

General Administration - Adequacy/Propriety of Procedures

Segregation of Duties

State and Local Compliance

HENNEPIN COUNTY

Internal Control/Management Findings

HOUSTON COUNTY

Internal Control/Management Findings

General Administration - Adequacy/Propriety of Procedures

Segregation of Duties

State and Local Compliance

HUBBARD COUNTY

Internal Control/Management Findings

Segregation of Duties

ISANTI COUNTY

Internal Control/Management Findings

Fixed Assets

Segregation of Duties

ITASCA COUNTY

Internal Control/Management Findings

Fixed Assets

Segregation of Duties

State and Local Compliance

JACKSON COUNTY

Internal Control/Management Findings

Fixed Assets

General Administration - Adequacy/Propriety of Procedures

State of Minnesota Office of the State Auditor Statewide Single Audit

Summary of Nonfederal Crosscutting Findings by Agency Type For the Year Ended June 30, 2001

COUNTIES (continued)

KANABEC COUNTY

Internal Control/Management Findings

Fixed Assets

General Administration - Adequacy/Propriety of Procedures

KANDIYOHI COUNTY

Internal Control/Management Findings

General Administration - Adequacy/Propriety of Procedures

Segregation of Duties

State and Local Compliance

KITTSON COUNTY

Internal Control/Management Findings

Segregation of Duties

KOOCHICHING COUNTY

Internal Control/Management Findings

Segregation of Duties

State and Local Compliance

LAKE COUNTY

Internal Control/Management Findings

Fixed Assets

General Administration - Adequacy/Propriety of Procedures

Segregation of Duties

State and Local Compliance

LAKE OF THE WOODS COUNTY

Internal Control/Management Findings

Segregation of Duties

State and Local Compliance

LE SUEUR COUNTY

Internal Control/Management Findings

Expenditures

General Administration - Adequacy/Propriety of Procedures

MAHNOMEN COUNTY

Internal Control/Management Findings

Segregation of Duties

MARSHALL COUNTY

Internal Control/Management Findings

General Administration - Adequacy/Propriety of Procedures

Segregation of Duties

State and Local Compliance

MARTIN COUNTY

Internal Control/Management Findings

Cash Management/Revenues

Expenditures

Fixed Assets

General Administration - Adequacy/Propriety of Procedures

State of Minnesota Office of the State Auditor Statewide Single Audit

Summary of Nonfederal Crosscutting Findings by Agency Type For the Year Ended June 30, 2001

COUNTIES (continued)

MCLEOD COUNTY

Internal Control/Management Findings

Expenditures

Fixed Assets

State and Local Compliance

MEEKER COUNTY

Internal Control/Management Findings

Expenditures

Segregation of Duties

State and Local Compliance

MILLE LACS COUNTY

Internal Control/Management Findings

Segregation of Duties

MORRISON COUNTY

Internal Control/Management Findings

Fixed Assets

General Administration - Adequacy/Propriety of Procedures

Segregation of Duties

MOWER COUNTY

Internal Control/Management Findings

Expenditures

Fixed Assets

General Administration - Adequacy/Propriety of Procedures

Segregation of Duties

State and Local Compliance

NICOLLET COUNTY

Internal Control/Management Findings

Fixed Assets

State and Local Compliance

NOBLES COUNTY

Internal Control/Management Findings

General Administration - Adequacy/Propriety of Procedures

Segregation of Duties

State and Local Compliance

NORMAN COUNTY

Internal Control/Management Findings

General Administration - Adequacy/Propriety of Procedures

Segregation of Duties

State and Local Compliance

OLMSTED COUNTY

Internal Control/Management Findings

General Administration - Adequacy/Propriety of Procedures

OTTER TAIL COUNTY

Internal Control/Management Findings

Cash Management/Revenues

General Administration - Adequacy/Propriety of Procedures

Segregation of Duties

State of Minnesota Office of the State Auditor Statewide Single Audit

Summary of Nonfederal Crosscutting Findings by Agency Type For the Year Ended June 30, 2001

COUNTIES (continued)

PENNINGTON COUNTY

Internal Control/Management Findings

Fixed Assets

Segregation of Duties

State and Local Compliance

PINE COUNTY

Internal Control/Management Findings

Fixed Assets

General Administration - Adequacy/Propriety of Procedures

Segregation of Duties

State and Local Compliance

PIPESTONE COUNTY

Internal Control/Management Findings

Expenditures

Segregation of Duties

State and Local Compliance

POLK COUNTY

Internal Control/Management Findings

Segregation of Duties

State and Local Compliance

POPE COUNTY

Internal Control/Management Findings

Fixed Assets

General Administration - Adequacy/Propriety of Procedures

Segregation of Duties

RAMSEY COUNTY

Internal Control/Management Findings

General Administration - Adequacy/Propriety of Procedures

Segregation of Duties

State and Local Compliance

REDWOOD COUNTY

Internal Control/Management Findings

Expenditures

General Administration - Adequacy/Propriety of Procedures

Segregation of Duties

State and Local Compliance

RENVILLE COUNTY

Internal Control/Management Findings

State and Local Compliance

RICE COUNTY

Internal Control/Management Findings

General Administration - Adequacy/Propriety of Procedures

Segregation of Duties

State and Local Compliance

ROCK COUNTY

Internal Control/Management Findings

Segregation of Duties

State of Minnesota Office of the State Auditor Statewide Single Audit

Summary of Nonfederal Crosscutting Findings by Agency Type For the Year Ended June 30, 2001

COUNTIES (continued)

ROSEAU COUNTY

Internal Control/Management Findings Segregation of Duties

SCOTT COUNTY

Internal Control/Management Findings

Cash Management/Revenues

Expenditures

Fixed Assets

State and Local Compliance

SHERBURNE COUNTY

Internal Control/Management Findings

Segregation of Duties

SIBLEY COUNTY

Internal Control/Management Findings

Expenditures

Fixed Assets

Segregation of Duties

ST LOUIS COUNTY

Internal Control/Management Findings

Cash Management/Revenues

General Administration - Adequacy/Propriety of Procedures

Segregation of Duties

State and Local Compliance

STEARNS COUNTY

Internal Control/Management Findings

Cash Management/Revenues

Segregation of Duties

STEELE COUNTY

Internal Control/Management Findings

Segregation of Duties

STEVENS COUNTY

Internal Control/Management Findings

Segregation of Duties

State and Local Compliance

SWIFT COUNTY

Internal Control/Management Findings

Segregation of Duties

State and Local Compliance

TODD COUNTY

Internal Control/Management Findings

Fixed Assets

State of Minnesota Office of the State Auditor Statewide Single Audit

Summary of Nonfederal Crosscutting Findings by Agency Type For the Year Ended June 30, 2001

COUNTIES (continued)

WABASHA COUNTY

Internal Control/Management Findings

Expenditures

Fixed Assets

General Administration - Adequacy/Propriety of Procedures

Segregation of Duties

State and Local Compliance

WADENA COUNTY

Internal Control/Management Findings

Segregation of Duties

WASECA COUNTY

Internal Control/Management Findings

General Administration - Adequacy/Propriety of Procedures

State and Local Compliance

WASHINGTON COUNTY

Internal Control/Management Findings

WATONWAN COUNTY

Internal Control/Management Findings

General Administration - Adequacy/Propriety of Procedures

WILKIN COUNTY

Internal Control/Management Findings

Segregation of Duties

State and Local Compliance

WINONA COUNTY

Internal Control/Management Findings

General Administration - Adequacy/Propriety of Procedures

Segregation of Duties

WRIGHT COUNTY

Internal Control/Management Findings

Fixed Assets

Segregation of Duties

State and Local Compliance

YELLOW MEDICINE COUNTY

Internal Control/Management Findings

Expenditures

General Administration - Adequacy/Propriety of Procedures

Segregation of Duties

State and Local Compliance

HOUSING AND REDEVELOPMENT AUTHORITIES

DULUTH HRA

Internal Control/Management Findings

RED WING HRA

State of Minnesota Office of the State Auditor Statewide Single Audit

Summary of Nonfederal Crosscutting Findings by Agency Type For the Year Ended June 30, 2001

NONPROFIT AGENCIES

ADULTS & CHILDRENS ALLIANCE INC

Internal Control/Management Findings

ALLINA HEALTH SYSTEM

Internal Control/Management Findings

AMHERST WILDER FOUNDATION

Internal Control/Management Findings

ANOKA COUNTY COMM ACTION PROG INC

Internal Control/Management Findings

ARROWHEAD ECON OPPORTUNITY AGENCY

Internal Control/Management Findings

BI-COUNTY COMM ACTION COUNCIL

Internal Control/Management Findings

BRIDGES MEDICAL SERVICES

Internal Control/Management Findings

General Administration - Adequacy/Propriety of Procedures Segregation of Duties

CHILD CARE AND NUTRITION INC

Internal Control/Management Findings

CHILD CARE CHOICES INC

Internal Control/Management Findings

CHILD CARE RESOURCES & REFERRAL INC

Internal Control/Management Findings

CHILDREN'S ADVOCATE PROG OF MANKATO

Internal Control/Management Findings

Segregation of Duties

CHILDRENS WORLD LEARNING CENTER

Internal Control/Management Findings

CLAY-WILKIN OPPORTUNITY COUNCIL

Internal Control/Management Findings

COMM ACTION FOR SUBURBAN HENNEPIN

Internal Control/Management Findings

COMMUNITY ACTION OF MPLS

Internal Control/Management Findings

COUNCIL FOR EXCELLENCE IN GOVT

Internal Control/Management Findings

DULUTH COMM ACTION PROG INC

State of Minnesota Office of the State Auditor Statewide Single Audit

Summary of Nonfederal Crosscutting Findings by Agency Type For the Year Ended June 30, 2001

NONPROFIT AGENCIES (continued)

GOODWILL INDUSTRIES/EASTER SEALS Internal Control/Management Findings

GREATER MPLS DAY CARE ASSOCIATION

Internal Control/Management Findings

HEARTLAND COMMUNITY ACTION AGENCY

Internal Control/Management Findings

INTER-COUNTY COMMUNITY COUNCIL

Internal Control/Management Findings

INTERCULTURAL MUTUAL ASSIST ASSN

Internal Control/Management Findings

KOOTASCA COMM ACTION INC

Internal Control/Management Findings

LAKES & PINES COMM ACT COUNCIL

Internal Control/Management Findings

LIFETRACK RESOURCES

Internal Control/Management Findings

LUTHERAN SOCIAL SERVICE OF MN

Internal Control/Management Findings

MAHUBE COMMUNITY COUNCIL

Internal Control/Management Findings

METRO AREA AGENCY ON AGING

Internal Control/Management Findings

MIGRANT HEALTH SERVICES

Internal Control/Management Findings

Segregation of Duties

MN AIDS PROJECT

Internal Control/Management Findings

MN CHILD CARE RESOURCE REFERRAL INC

Internal Control/Management Findings

MN INSTITUTE OF PUBLIC HEALTH

Internal Control/Management Findings

MN LICENSED FAMILY CHILD CARE ASSN

Internal Control/Management Findings

MN VALLEY ACTION COUNCIL

Internal Control/Management Findings

MPLS AMERICAN INDIAN CENTER

State of Minnesota Office of the State Auditor Statewide Single Audit

Summary of Nonfederal Crosscutting Findings by Agency Type For the Year Ended June 30, 2001

NONPROFIT AGENCIES (continued)

MPLS MED RESEARCH FOUNDATION

Internal Control/Management Findings

NW COMM ACTION INC

Internal Control/Management Findings

OTTERTAIL-WADENA COMM ACT CNCL

Internal Control/Management Findings

PACER CENTER

Internal Control/Management Findings

PACT 4 FAMILIES COLLABORATIVE

Internal Control/Management Findings

Fixed Assets

State and Local Compliance

PARENTS IN COMMUNITY ACTION INC

Internal Control/Management Findings

PARK NICOLLET HEALTH SERVICES

Internal Control/Management Findings

PERSPECTIVES INC

Internal Control/Management Findings

PILLSBURY UNITED NEIGHBORHOOD SRVS

Internal Control/Management Findings

PRAIRIE FIVE COMM ACT CNL

Internal Control/Management Findings

PRIME PROVIDERS INC

Internal Control/Management Findings

PROVIDERS CHOICE INC

Internal Control/Management Findings

RAMSEY ACTION PROGRAMS

Internal Control/Management Findings

REACH-UP INCORPORATED

Internal Control/Management Findings

Segregation of Duties

RESOURCE INC

Internal Control/Management Findings

RESOURCES FOR CHILD CARING INC

Internal Control/Management Findings

RURAL MN CEP INC

State of Minnesota Office of the State Auditor Statewide Single Audit

Summary of Nonfederal Crosscutting Findings by Agency Type For the Year Ended June 30, 2001

NONPROFIT AGENCIES (continued)

SCOPE RESOURCES CENTER INC

Internal Control/Management Findings

SCOTT CARVER DAKOTA COMM ACT AGENCY

Internal Control/Management Findings

SE AND SOUTH CENTRAL MN INITIATIVE FUND

Internal Control/Management Findings

SECOND HARVEST FOOD BANK OF MPLS

Internal Control/Management Findings Segregation of Duties

SEMCAC INC

Internal Control/Management Findings

ST THOMAS UNIVERSITY

Internal Control/Management Findings

SUSTAINABLE RESOURCES CENTER

Internal Control/Management Findings

SW MN OPPORTUNITY CNL

Internal Control/Management Findings

SW MN PIC

Internal Control/Management Findings

THE BRIDGE FOR RUNAWAY YOUTH, INC

Internal Control/Management Findings

THREE RIVERS COMM ACT PROG

Internal Control/Management Findings

TRI-COUNTY ACTION PROGRAMS

Internal Control/Management Findings

Segregation of Duties

TRI-COUNTY COMM ACTION PROGRAM

Internal Control/Management Findings

TRI-VALLEY OPPORTUNITY COUNCIL INC

Internal Control/Management Findings

WEST CENTRAL MIGRANTS

Internal Control/Management Findings

WEST CENTRAL MN COMM ACTION INC

Internal Control/Management Findings

WESTERN COMMUNITY ACTION INC

Internal Control/Management Findings

General Administration - Adequacy/Propriety of Procedures

State of Minnesota Office of the State Auditor Statewide Single Audit

Summary of Nonfederal Crosscutting Findings by Agency Type For the Year Ended June 30, 2001

NONPROFIT AGENCIES (continued)

WORKFORCE DEVELOPMENT INC

Internal Control/Management Findings

Segregation of Duties

WRIGHT COUNTY COMMUNITY ACTION INC

Internal Control/Management Findings

OTHER GOVERNMENTAL AGENCIES

ARROWHEAD REGIONAL CORRECTIONS

Internal Control/Management Findings

General Administration - Adequacy/Propriety of Procedures

Segregation of Duties

State and Local Compliance

CARLTON COOK LAKE ST LOUIS CO HL BD

Internal Control/Management Findings

Segregation of Duties

COTTONWOOD JACKSON CHS

Internal Control/Management Findings

Segregation of Duties

COUNTRYSIDE PUBLIC HEALTH SERVICE

Internal Control/Management Findings

DULUTH AIRPORT AUTHORITY

Internal Control/Management Findings

General Administration - Adequacy/Propriety of Procedures

State and Local Compliance

DULUTH TRANSIT AUTHORITY

Internal Control/Management Findings

HUMAN SERV OF FARIBAULT & MARTIN CO

Internal Control/Management Findings

LINCOLN LYON MURRAY HUMAN SERVICES

Internal Control/Management Findings

General Administration - Adequacy/Propriety of Procedures

Segregation of Duties

LINCOLN-LYON-MURRAY-PIPESTONE CHS

Internal Control/Management Findings

General Administration - Adequacy/Propriety of Procedures

LITCHFIELD PUBLIC UTILITIES COMMISSION

Internal Control/Management Findings

MARSHALL-POLK RURAL WATER

Internal Control/Management Findings

MEEKER-MCLEOD-SIBLEY CHS

Internal Control/Management Findings

METRO AIRPORTS COMMISSION

State of Minnesota Office of the State Auditor Statewide Single Audit

Summary of Nonfederal Crosscutting Findings by Agency Type For the Year Ended June 30, 2001

OTHER GOVERNMENTAL AGENCIES (continued)

MPLS PARK & RECREATION BD

Internal Control/Management Findings

MPLS YOUTH COORDINATING BD

Internal Control/Management Findings

MULTI-COUNTY NURSING SERVICE

Internal Control/Management Findings Segregation of Duties

NE MN OFFICE OF JOB TRAINING

Internal Control/Management Findings Segregation of Duties State and Local Compliance

NOBLES ROCK PUBLIC HEALTH

Internal Control/Management Findings

NORTH COUNTRY CHS

Internal Control/Management Findings

QUIN COUNTY COMM HEALTH SERVICE

Internal Control/Management Findings

RAINBOW RIDER

Internal Control/Management Findings
General Administration - Adequacy/Propriety of Procedures
Segregation of Duties
State and Local Compliance

SOUTHWEST METRO TRANSIT COMMISSION

Internal Control/Management Findings Segregation of Duties

ST PAUL REGIONAL WATER SERVICES

Internal Control/Management Findings

STEARNS-BENTON EMPLOYMENT TRNG CNCL

Internal Control/Management Findings
Cash Management/Revenues
Expenditures

UNIVERSITY OF MINNESOTA

Internal Control/Management Findings

WESTERN LAKE SUPERIOR SANITARY DIST

Internal Control/Management Findings

REGIONAL DEVELOPMENT COMMISSIONS

ARROWHEAD REG DEVELOP COMM

Internal Control/Management Findings

EAST CENTRAL REG DEVELOP COMM

State of Minnesota Office of the State Auditor Statewide Single Audit

Summary of Nonfederal Crosscutting Findings by Agency Type For the Year Ended June 30, 2001

REGIONAL DEVELOPMENT COMMISSIONS (continued)

METROPOLITAN COUNCIL

Internal Control/Management Findings

General Administration - Adequacy/Propriety of Procedures

MID-MINNESOTA DEVELOPMENT COMM

Internal Control/Management Findings

NW REG DEVELOP COMM

Internal Control/Management Findings

REGION 5 DEVELOP COMM

Internal Control/Management Findings

REGION NINE DEVELOPMENT COMMISSION

Internal Control/Management Findings

SW REG DEVELOP COMM

Internal Control/Management Findings

UPPER MN VALLEY REG DEVELOP COMM

Internal Control/Management Findings

SCHOOLS AND RELATED AGENCIES

AREA SPEC ED COOP

Internal Control/Management Findings

Segregation of Duties

BEMIDJI INTERDISTRICT COUNCIL

Internal Control/Management Findings

Fixed Assets

Segregation of Duties

BENTON-STEARNS EDUCATION DISTRICT

Internal Control/Management Findings

Fixed Assets

Segregation of Duties

State and Local Compliance

CARVER-SCOTT EDUCATIONAL COOP

Internal Control/Management Findings

CROW RIVER SPECIAL ED COOP

Internal Control/Management Findings

DULUTH PUBLIC SCHOOLS ACADEMY

Internal Control/Management Findings

Segregation of Duties

State and Local Compliance

FERGUS FALLS SPEC ED COOP

Internal Control/Management Findings

FRESHWATER EDUCATION DISTRICT

State of Minnesota Office of the State Auditor Statewide Single Audit

Summary of Nonfederal Crosscutting Findings by Agency Type For the Year Ended June 30, 2001

SCHOOLS AND RELATED AGENCIES (continued)

GOODHUE COUNTY EDUCATION DISTRICT

Internal Control/Management Findings

Segregation of Duties

HEART OF EARTH CHARTER SCHOOL

Internal Control/Management Findings

HIAWATHA VALLEY EDUCATION DISTRICT

Internal Control/Management Findings Segregation of Duties

HOPE COMMUNITY ACADEMY

Internal Control/Management Findings

INTERMEDIATE SCHOOL DISTRICT 287

Internal Control/Management Findings

INTERMEDIATE SCHOOL DISTRICT 917

Internal Control/Management Findings

Segregation of Duties

State and Local Compliance

ISD 0001 AITKIN

Internal Control/Management Findings

Segregation of Duties

State and Local Compliance

ISD 0004 MCGREGOR

Internal Control/Management Findings

Fixed Assets

Segregation of Duties

ISD 0011 ANOKA-HENNEPIN

Internal Control/Management Findings

Fixed Assets

ISD 0012 CENTENNIAL

Internal Control/Management Findings

ISD 0013 COLUMBIA HEIGHTS

Internal Control/Management Findings

Fixed Assets

Segregation of Duties

State and Local Compliance

ISD 0014 FRIDLEY

Internal Control/Management Findings

Fixed Assets

Segregation of Duties

ISD 0015 ST FRANCIS

Internal Control/Management Findings

Fixed Assets

State of Minnesota Office of the State Auditor Statewide Single Audit

Summary of Nonfederal Crosscutting Findings by Agency Type For the Year Ended June 30, 2001

SCHOOLS AND RELATED AGENCIES (continued)

ISD 0016 SPRING LAKE PARK

Internal Control/Management Findings

ISD 0022 DETROIT LAKES

Internal Control/Management Findings

Fixed Assets

Segregation of Duties

ISD 0023 FRAZEE

Internal Control/Management Findings

ISD 0025 PINE POINT

Internal Control/Management Findings

Fixed Assets

Segregation of Duties

State and Local Compliance

ISD 0031 BEMIDJI

Internal Control/Management Findings

Fixed Assets

ISD 0032 BLACKDUCK

Internal Control/Management Findings

Fixed Assets

Segregation of Duties

ISD 0038 RED LAKE

Internal Control/Management Findings

ISD 0047 SAUK RAPIDS

Internal Control/Management Findings

Segregation of Duties

State and Local Compliance

ISD 0051 FOLEY

Internal Control/Management Findings

Fixed Assets

Segregation of Duties

ISD 0077 MANKATO

Internal Control/Management Findings

ISD 0088 NEW ULM

Internal Control/Management Findings

ISD 0093 CARLTON

Internal Control/Management Findings

ISD 0094 CLOQUET

Internal Control/Management Findings

Segregation of Duties

State and Local Compliance

ISD 0110 WACONIA

Internal Control/Management Findings

State of Minnesota Office of the State Auditor Statewide Single Audit

Summary of Nonfederal Crosscutting Findings by Agency Type For the Year Ended June 30, 2001

SCHOOLS AND RELATED AGENCIES (continued)

ISD 0112 CHASKA

Internal Control/Management Findings Segregation of Duties State and Local Compliance

ISD 0113 WALKER-AKELEY

Internal Control/Management Findings

ISD 0115 CASS LAKE - BENA

Internal Control/Management Findings
Fixed Assets
Segregation of Duties
State and Local Compliance

ISD 0118 REMER

Internal Control/Management Findings Segregation of Duties

ISD 0129 MONTEVIDEO

Internal Control/Management Findings

ISD 0138 NORTH BRANCH

Internal Control/Management Findings

ISD 0152 MOORHEAD

Internal Control/Management Findings Fixed Assets

ISD 0162 BAGLEY

Internal Control/Management Findings Fixed Assets Segregation of Duties

ISD 0166 COOK COUNTY

Internal Control/Management Findings Fixed Assets Segregation of Duties

ISD 0177 COTTONWOOD & JACKSON

Internal Control/Management Findings Segregation of Duties

ISD 0181 BRAINERD

Internal Control/Management Findings Fixed Assets

ISD 0182 CROSBY

Internal Control/Management Findings

ISD 0191 BURNSVILLE

Internal Control/Management Findings

ISD 0192 FARMINGTON

Internal Control/Management Findings Segregation of Duties

State of Minnesota Office of the State Auditor Statewide Single Audit

Summary of Nonfederal Crosscutting Findings by Agency Type For the Year Ended June 30, 2001

SCHOOLS AND RELATED AGENCIES (continued)

ISD 0194 LAKEVILLE

Internal Control/Management Findings Cash Management/Revenues Fixed Assets

ISD 0196 ROSEMOUNT

Internal Control/Management Findings
State and Local Compliance

ISD 0197 WEST ST PAUL

Internal Control/Management Findings Fixed Assets Segregation of Duties

ISD 0199 INVER GROVE HEIGHTS

Internal Control/Management Findings Fixed Assets Segregation of Duties

ISD 0200 HASTINGS

Internal Control/Management Findings

ISD 0206 ALEXANDRIA

Internal Control/Management Findings

ISD 0241 ALBERT LEA

Internal Control/Management Findings

ISD 0256 RED WING

Internal Control/Management Findings

ISD 0270 HOPKINS

Internal Control/Management Findings Fixed Assets State and Local Compliance

ISD 0271 BLOOMINGTON

Internal Control/Management Findings Segregation of Duties

ISD 0272 EDEN PRAIRIE

Internal Control/Management Findings

ISD 0273 EDINA

Internal Control/Management Findings Fixed Assets

ISD 0276 MINNETONKA

Internal Control/Management Findings

ISD 0277 WESTONKA

Internal Control/Management Findings Fixed Assets Segregation of Duties

State of Minnesota Office of the State Auditor Statewide Single Audit

Summary of Nonfederal Crosscutting Findings by Agency Type For the Year Ended June 30, 2001

SCHOOLS AND RELATED AGENCIES (continued)

ISD 0278 ORONO

Internal Control/Management Findings

Fixed Assets

Segregation of Duties

State and Local Compliance

ISD 0279 OSSEO

Internal Control/Management Findings

ISD 0280 RICHFIELD

Internal Control/Management Findings

Fixed Assets

ISD 0281 ROBBINSDALE

Internal Control/Management Findings

ISD 0282 ST ANTHONY-NEW BRIGHTON

Internal Control/Management Findings

ISD 0283 ST LOUIS PARK

Internal Control/Management Findings

ISD 0284 WAYZATA

Internal Control/Management Findings

ISD 0286 BROOKLYN CENTER

Internal Control/Management Findings

Fixed Assets

Segregation of Duties

State and Local Compliance

ISD 0300 LA CRESCENT

Internal Control/Management Findings

Segregation of Duties

State and Local Compliance

ISD 0309 PARK RAPIDS

Internal Control/Management Findings

Fixed Assets

Segregation of Duties

ISD 0316 COLERAINE

Internal Control/Management Findings

Fixed Assets

Segregation of Duties

ISD 0317 DEER RIVER

Internal Control/Management Findings

Fixed Assets

Segregation of Duties

State and Local Compliance

ISD 0318 GRAND RAPIDS

Internal Control/Management Findings

State of Minnesota Office of the State Auditor Statewide Single Audit

Summary of Nonfederal Crosscutting Findings by Agency Type For the Year Ended June 30, 2001

SCHOOLS AND RELATED AGENCIES (continued)

ISD 0332 MORA

Internal Control/Management Findings

ISD 0333 OGILVIE

Internal Control/Management Findings

Fixed Assets

ISD 0345 NEW LONDON-SPICER

Internal Control/Management Findings

ISD 0347 WILLMAR

Internal Control/Management Findings

Fixed Assets

ISD 0361 INTERNATIONAL FALLS

Internal Control/Management Findings

Segregation of Duties

ISD 0378 DAWSON-BOYD

Internal Control/Management Findings

Fixed Assets

ISD 0381 LAKE SUPERIOR

Internal Control/Management Findings

Fixed Assets

Segregation of Duties

ISD 0394 MONTGOMERY-LONSDALE

Internal Control/Management Findings

ISD 0413 MARSHALL

Internal Control/Management Findings

Fixed Assets

General Administration - Adequacy/Propriety of Procedures

ISD 0423 HUTCHINSON

Internal Control/Management Findings

Fixed Assets

ISD 0432 MAHNOMEN

Internal Control/Management Findings

Fixed Assets

Segregation of Duties

ISD 0435 WAUBUN

Internal Control/Management Findings

Segregation of Duties

ISD 0465 LITCHFIELD

Internal Control/Management Findings

ISD 0466 DASSEL-COKATO

Internal Control/Management Findings

Fixed Assets

State of Minnesota Office of the State Auditor Statewide Single Audit

Summary of Nonfederal Crosscutting Findings by Agency Type For the Year Ended June 30, 2001

SCHOOLS AND RELATED AGENCIES (continued)

ISD 0477 PRINCETON

Internal Control/Management Findings

Fixed Assets

Segregation of Duties

ISD 0480 ONAMIA

Internal Control/Management Findings

Fixed Assets

Segregation of Duties

ISD 0482 LITTLE FALLS

Internal Control/Management Findings

ISD 0484 PIERZ

Internal Control/Management Findings

Segregation of Duties

ISD 0492 AUSTIN

Internal Control/Management Findings

ISD 0500 SOUTHLAND

Internal Control/Management Findings

Fixed Assets

General Administration - Adequacy/Propriety of Procedures

Segregation of Duties

ISD 0508 ST PETER

Internal Control/Management Findings

Fixed Assets

ISD 0518 WORTHINGTON

Internal Control/Management Findings

Fixed Assets

Segregation of Duties

State and Local Compliance

ISD 0535 ROCHESTER

Internal Control/Management Findings

Segregation of Duties

State and Local Compliance

ISD 0544 FERGUS FALLS

Internal Control/Management Findings

ISD 0548 PELICAN RAPIDS

Internal Control/Management Findings

Fixed Assets

Segregation of Duties

ISD 0549 PERHAM

Internal Control/Management Findings

ISD 0564 THIEF RIVER FALLS

Internal Control/Management Findings

Fixed Assets

State of Minnesota Office of the State Auditor Statewide Single Audit

Summary of Nonfederal Crosscutting Findings by Agency Type For the Year Ended June 30, 2001

SCHOOLS AND RELATED AGENCIES (continued)

ISD 0578 PINE CITY

Internal Control/Management Findings

Fixed Assets

Segregation of Duties

ISD 0593 CROOKSTON

Internal Control/Management Findings

Fixed Assets

ISD 0595 EAST GRAND FORKS

Internal Control/Management Findings

Fixed Assets

ISD 0599 FERTILE-BELTRAMI

Internal Control/Management Findings

Fixed Assets

Segregation of Duties

ISD 0601 FOSSTON

Internal Control/Management Findings

Fixed Assets

Segregation of Duties

ISD 0621 MOUNDS VIEW

Internal Control/Management Findings

ISD 0622 NORTH ST PAUL-MAPLEWOOD

Internal Control/Management Findings

Fixed Assets

ISD 0623 ROSEVILLE

Internal Control/Management Findings

State and Local Compliance

ISD 0624 WHITE BEAR LAKE

Internal Control/Management Findings

Segregation of Duties

ISD 0625 ST PAUL

Internal Control/Management Findings

ISD 0656 FARIBAULT

Internal Control/Management Findings

ISD 0659 NORTHFIELD

Internal Control/Management Findings

Fixed Assets

ISD 0682 ROSEAU

Internal Control/Management Findings

Fixed Assets

ISD 0690 WARROAD

Internal Control/Management Findings

Fixed Assets

State of Minnesota Office of the State Auditor Statewide Single Audit

Summary of Nonfederal Crosscutting Findings by Agency Type For the Year Ended June 30, 2001

SCHOOLS AND RELATED AGENCIES (continued)

ISD 0695 CHISHOLM

Internal Control/Management Findings

Fixed Assets

Segregation of Duties

ISD 0700 HERMANTOWN

Internal Control/Management Findings

Segregation of Duties

State and Local Compliance

ISD 0701 HIBBING

Internal Control/Management Findings

ISD 0704 PROCTOR

Internal Control/Management Findings

Segregation of Duties

State and Local Compliance

ISD 0706 VIRGINIA

Internal Control/Management Findings

Fixed Assets

Segregation of Duties

ISD 0707 NETT LAKE

Internal Control/Management Findings

Fixed Assets

Segregation of Duties

ISD 0709 DULUTH

Internal Control/Management Findings

State and Local Compliance

ISD 0712 MOUNTAIN IRON-BUHL

Internal Control/Management Findings

Fixed Assets

Segregation of Duties

ISD 0717 JORDAN

Internal Control/Management Findings

Fixed Assets

Segregation of Duties

ISD 0719 PRIOR LAKE

Internal Control/Management Findings

ISD 0720 SHAKOPEE

Internal Control/Management Findings

ISD 0727 BIG LAKE

Internal Control/Management Findings

Fixed Assets

ISD 0728 ELK RIVER

State of Minnesota Office of the State Auditor Statewide Single Audit

Summary of Nonfederal Crosscutting Findings by Agency Type For the Year Ended June 30, 2001

SCHOOLS AND RELATED AGENCIES (continued)

ISD 0739 KIMBALL

Internal Control/Management Findings

Fixed Assets

Segregation of Duties

ISD 0740 MELROSE

Internal Control/Management Findings

Fixed Assets

Segregation of Duties

ISD 0741 PAYNESVILLE

Internal Control/Management Findings

Segregation of Duties

ISD 0742 ST CLOUD

Internal Control/Management Findings

Fixed Assets

ISD 0743 SAUK CENTRE

Internal Control/Management Findings

Fixed Assets

Segregation of Duties

ISD 0745 ALBANY

Internal Control/Management Findings

Fixed Assets

Segregation of Duties

ISD 0748 SARTELL

Internal Control/Management Findings

Fixed Assets

Segregation of Duties

ISD 0750 ROCORI AREA SCHOOLS

Internal Control/Management Findings

Segregation of Duties

ISD 0761 OWATONNA

Internal Control/Management Findings

ISD 0777 BENSON

Internal Control/Management Findings

ISD 0786 BERTHA-HEWITT

Internal Control/Management Findings

Fixed Assets

Segregation of Duties

ISD 0820 SEBEKA

Internal Control/Management Findings

Fixed Assets

Segregation of Duties

ISD 0821 MENAHGA

State of Minnesota Office of the State Auditor Statewide Single Audit

Summary of Nonfederal Crosscutting Findings by Agency Type For the Year Ended June 30, 2001

SCHOOLS AND RELATED AGENCIES (continued)

ISD 0829 WASECA

Internal Control/Management Findings

Fixed Assets

ISD 0831 FOREST LAKE

Internal Control/Management Findings

Fixed Assets

ISD 0832 MAHTOMEDI

Internal Control/Management Findings

Segregation of Duties

ISD 0833 SO WASHINGTON COUNTY

Internal Control/Management Findings

Fixed Assets

ISD 0834 STILLWATER

Internal Control/Management Findings

Fixed Assets

ISD 0837 MADELIA

Internal Control/Management Findings

ISD 0840 ST JAMES

Internal Control/Management Findings

ISD 0846 BRECKENRIDGE

Internal Control/Management Findings

Fixed Assets

Segregation of Duties

ISD 0861 WINONA

Internal Control/Management Findings

ISD 0876 ANNANDALE

Internal Control/Management Findings

Fixed Assets

ISD 0877 BUFFALO

Internal Control/Management Findings

Fixed Assets

Segregation of Duties

ISD 0879 DELANO

Internal Control/Management Findings

Fixed Assets

ISD 0882 MONTICELLO

Internal Control/Management Findings

Fixed Assets

Segregation of Duties

ISD 0883 ROCKFORD

Internal Control/Management Findings

State of Minnesota Office of the State Auditor Statewide Single Audit

Summary of Nonfederal Crosscutting Findings by Agency Type For the Year Ended June 30, 2001

SCHOOLS AND RELATED AGENCIES (continued)

ISD 0891 CANBY

Internal Control/Management Findings

Fixed Assets

ISD 0911 CAMBRIDGE

Internal Control/Management Findings

Fixed Assets

State and Local Compliance

ISD 0912 MILACA

Internal Control/Management Findings

Fixed Assets

Segregation of Duties

ISD 2134 UNITED SOUTH CENTRAL

Internal Control/Management Findings

Segregation of Duties

ISD 2135 MAPLE RIVER

Internal Control/Management Findings

ISD 2137 KINGSLAND

Internal Control/Management Findings

Segregation of Duties

ISD 2142 ST LOUIS COUNTY

Internal Control/Management Findings

Expenditures

Segregation of Duties

State and Local Compliance

ISD 2143 WATERVILLE-ELYSIAN-MORRISTOWN

Internal Control/Management Findings

Fixed Assets

Segregation of Duties

ISD 2144 CHISAGO LAKES

Internal Control/Management Findings

Segregation of Duties

State and Local Compliance

ISD 2149 MINNEWASKA

Internal Control/Management Findings

ISD 2154 EVELETH-GILBERT

Internal Control/Management Findings

Fixed Assets

Segregation of Duties

ISD 2155 WADENA-DEER CREEK

Internal Control/Management Findings

Fixed Assets

ISD 2159 BUFFALO LAKE-HECTOR

Internal Control/Management Findings

Fixed Assets

State of Minnesota Office of the State Auditor Statewide Single Audit

Summary of Nonfederal Crosscutting Findings by Agency Type For the Year Ended June 30, 2001

SCHOOLS AND RELATED AGENCIES (continued)

ISD 2164 DILWORTH-GLYNDON-FELTON

Internal Control/Management Findings

Fixed Assets

Segregation of Duties

ISD 2165 HINCKLEY-FINLAYSON

Internal Control/Management Findings

ISD 2169 MURRAY COUNTY

Internal Control/Management Findings

ISD 2170 STAPLES-MOTLEY

Internal Control/Management Findings

ISD 2174 PINE RIVER - BACKUS

Internal Control/Management Findings

Fixed Assets

Segregation of Duties

ISD 2184 LUVERNE

Internal Control/Management Findings

ISD 2190 YELLOW MEDICINE EAST

Internal Control/Management Findings

Fixed Assets

ISD 2198 FILLMORE CENTRAL

Internal Control/Management Findings

Segregation of Duties

ISD 2310 SIBLEY EAST

Internal Control/Management Findings

Fixed Assets

Segregation of Duties

ISD 2342 WEST CENTRAL AREA SCHOOLS

Internal Control/Management Findings

ISD 2364 BELGRADE-BROOTEN-ELROSA

Internal Control/Management Findings

Fixed Assets

Segregation of Duties

ISD 2365 GIBBON-FAIRFAX-WINTHROP

Internal Control/Management Findings

Fixed Assets

Segregation of Duties

State and Local Compliance

ISD 2396 A.C.G.C.

Internal Control/Management Findings

Fixed Assets

State of Minnesota Office of the State Auditor Statewide Single Audit

Summary of Nonfederal Crosscutting Findings by Agency Type For the Year Ended June 30, 2001

SCHOOLS AND RELATED AGENCIES (continued)

ISD 2397 LESUEUR-HENDERSON

Internal Control/Management Findings

Fixed Assets

ISD 2448 MARTIN COUNTY WEST

Internal Control/Management Findings

Fixed Assets

Segregation of Duties

ISD 2534 BIRD ISLAND

Internal Control/Management Findings

ISD 2580 ASKOV-SANDSTONE

Internal Control/Management Findings

Fixed Assets

Segregation of Duties

ISD 2689 PIPESTONE-JASPER

Internal Control/Management Findings

Fixed Assets

Segregation of Duties

State and Local Compliance

ISD 2711 MESABI EAST SCHOOLS

Internal Control/Management Findings

Segregation of Duties

State and Local Compliance

ISD 2752 FAIRMONT AREA SCHOOLS

Internal Control/Management Findings

Fixed Assets

State and Local Compliance

ISD 2753 LONG PRAIRIE-GREY EAGLE

Internal Control/Management Findings

Fixed Assets

Segregation of Duties

ISD 2758 REDWOOD FALLS

Internal Control/Management Findings

Fixed Assets

Segregation of Duties

ISD 2853 LAC QUI PARLE VALLEY

Internal Control/Management Findings

ISD 2859 GLENCOE-SILVER LAKE

Internal Control/Management Findings

State and Local Compliance

ISD 2860 BLUE EARTH AREA SCHOOLS

Internal Control/Management Findings

Fixed Assets

State of Minnesota Office of the State Auditor Statewide Single Audit

Summary of Nonfederal Crosscutting Findings by Agency Type For the Year Ended June 30, 2001

SCHOOLS AND RELATED AGENCIES (continued)

ISD 2890 RENVILLE COUNTY WEST

Internal Control/Management Findings Fixed Assets

Segregation of Duties

ISD 2895 JACKSON COUNTY CENTRAL

Internal Control/Management Findings

LAKES COUNTRY SERVICE COOP

Internal Control/Management Findings

MEEKER-WRIGHT SPECIAL ED COOP

Internal Control/Management Findings

METROPOLITAN TWIN CITIES AREA ESCU

Internal Control/Management Findings Segregation of Duties

MID STATE EDUCATION DISTRICT

Internal Control/Management Findings

MIDWEST SPECIAL ED COOP

Internal Control/Management Findings Segregation of Duties

MN RIVER VALLEY ED DISTRICT

Internal Control/Management Findings

Fixed Assets

MN RIVER VALLEY SPEC ED COOP

Internal Control/Management Findings

MN VALLEY EDUCATION DISTRICT

Internal Control/Management Findings Segregation of Duties

NE SERVICE COOP

Internal Control/Management Findings State and Local Compliance

NEW VISIONS SCHOOL

Internal Control/Management Findings

NORTH CENTRAL SERVICE COOP

Internal Control/Management Findings Segregation of Duties

NORTHERN LAKES SP ED COOP

Internal Control/Management Findings Fixed Assets

NW SERVICE COOP

Internal Control/Management Findings Fixed Assets

State of Minnesota Office of the State Auditor Statewide Single Audit

Summary of Nonfederal Crosscutting Findings by Agency Type For the Year Ended June 30, 2001

SCHOOLS AND RELATED AGENCIES (continued)

RIVER BEND EDUCATION DISTRICT

Internal Control/Management Findings

Fixed Assets

Segregation of Duties

ROOT RIVER EDUCATION DISTRICT

Internal Control/Management Findings Segregation of Duties

SOUTH CENTRAL SERVICE COOP

Internal Control/Management Findings State and Local Compliance

SOUTHERN PLAINS ED COOP

Internal Control/Management Findings Fixed Assets

SSD 1 MINNEAPOLIS

Internal Control/Management Findings

SSD 6 SOUTH ST PAUL

Internal Control/Management Findings Fixed Assets Segregation of Duties

ST CROIX RIVER EDUCATION DISTRICT

Internal Control/Management Findings Segregation of Duties

SW & WEST CENTRAL SERVICE COOP

Internal Control/Management Findings

WEST CENTRAL EDUCATION DISTRICT

Internal Control/Management Findings Segregation of Duties

ZUMBRO EDUCATION DISTRICT

Internal Control/Management Findings Segregation of Duties

TRIBAL GOVERNMENTS

BOIS FORTE RES BUS COMM

Internal Control/Management Findings Expenditures

FOND DU LAC RESERVATION

Internal Control/Management Findings

Expenditures

Fixed Assets

General Administration - Adequacy/Propriety of Procedures

GRAND PORTAGE RESERVATION

Internal Control/Management Findings

General Administration - Adequacy/Propriety of Procedures

State of Minnesota Office of the State Auditor Statewide Single Audit

Summary of Nonfederal Crosscutting Findings by Agency Type For the Year Ended June 30, 2001

TRIBAL GOVERNMENTS (continued)

LEECH LAKE RESERVATION BUS COMM

Internal Control/Management Findings

MILLE LACS BAND OF CHIPPEWA INDIANS

Internal Control/Management Findings

RED LAKE BAND OF CHIPPEWA INDIANS

Internal Control/Management Findings

Expenditures

General Administration - Adequacy/Propriety of Procedures

EXHIBIT 6

FEDERAL CROSSCUTTING FINDINGS

The following exhibit is a summary of federal crosscutting findings by subrecipient entity by type. A federal crosscutting finding is a non-monetary finding that is not specifically identified by CFDA number and may affect more than one federal program. The finding is reported in the independent auditor's report on compliance with requirements applicable to each major program and internal control over compliance in accordance with OMB Circular A-133. This exhibit is a complement to Exhibit 4 as it categorizes the crosscutting findings. Findings are classified into one of the following categories:

- **S** Cash management/revenues (receivables, investments, etc.)
- **S** Expenditures (purchasing, payroll, indirect costs, etc.)
- **S** Fixed assets
- **S** General administration, adequacy/propriety of procedures
- **S** Segregation of duties

The resolution of crosscutting findings is the responsibility of the administering agency.

State of Minnesota Office of the State Auditor Statewide Single Audit

For the Year Ended June 30, 2001

Summary of Federal Crosscutting Findings by Agency Type

CITIES

CITY OF ADA

Internal Control/Management Findings

Fixed Assets

General Administration - Adequacy/Propriety of Procedures

Segregation of Duties

State and Local Compliance

CITY OF BEJOU

Internal Control/Management Findings

Segregation of Duties

CITY OF BOCK

Internal Control/Management Findings

Segregation of Duties

CITY OF CHISAGO CITY

Internal Control/Management Findings

Segregation of Duties

CITY OF COKATO

Internal Control/Management Findings

Fixed Assets

CITY OF CROOKSTON

Internal Control/Management Findings

Fixed Assets

Segregation of Duties

CITY OF DEER RIVER

Internal Control/Management Findings

Segregation of Duties

CITY OF EDEN VALLEY

Internal Control/Management Findings

Segregation of Duties

CITY OF ELY

Internal Control/Management Findings

Fixed Assets

Segregation of Duties

CITY OF GRANITE FALLS

Internal Control/Management Findings

Segregation of Duties

CITY OF HACKENSACK

Internal Control/Management Findings

Segregation of Duties

CITY OF HANOVER

Internal Control/Management Findings

Fixed Assets

Segregation of Duties

CITY OF KILKENNY

Internal Control/Management Findings

Segregation of Duties

CITY OF LAKE CITY

Internal Control/Management Findings

State of Minnesota Office of the State Auditor Statewide Single Audit

Summary of Federal Crosscutting Findings by Agency Type For the Year Ended June 30, 2001

CITIES (continued)

CITY OF MAYER

Internal Control/Management Findings

Segregation of Duties

CITY OF MINNEAPOLIS

Internal Control/Management Findings

General Administration - Adequacy/Propriety of Procedures

CITY OF MOORHEAD

Internal Control/Management Findings

Segregation of Duties

CITY OF MOUNTAIN LAKE

Internal Control/Management Findings

Segregation of Duties

CITY OF PERHAM

Internal Control/Management Findings

Segregation of Duties

CITY OF ROYALTON

Internal Control/Management Findings

Segregation of Duties

CITY OF ST MICHAEL

Internal Control/Management Findings

Fixed Assets

Segregation of Duties

CITY OF TOWER

Internal Control/Management Findings

Fixed Assets

Segregation of Duties

CITY OF TWO HARBORS

Internal Control/Management Findings

Segregation of Duties

CITY OF VERGAS

Internal Control/Management Findings

Segregation of Duties

COUNTIES

FREEBORN COUNTY

Internal Control/Management Findings

General Administration - Adequacy/Propriety of Procedures

MARTIN COUNTY

Internal Control/Management Findings

General Administration - Adequacy/Propriety of Procedures

HOUSING AND REDEVELOPMENT AUTHORITIES

DULUTH HRA

Internal Control/Management Findings

Fixed Assets

NONPROFIT AGENCIES

BRIDGES MEDICAL SERVICES

Internal Control/Management Findings

General Administration - Adequacy/Propriety of Procedures

State of Minnesota Office of the State Auditor Statewide Single Audit

Summary of Federal Crosscutting Findings by Agency Type For the Year Ended June 30, 2001

NONPROFIT AGENCIES (continued)

CHILDREN'S ADVOCATE PROG OF MANKATO

Internal Control/Management Findings

Segregation of Duties

REACH-UP INCORPORATED

Internal Control/Management Findings

Segregation of Duties

TRI-COUNTY ACTION PROGRAMS

Internal Control/Management Findings

Segregation of Duties

WESTERN COMMUNITY ACTION INC

Internal Control/Management Findings

General Administration - Adequacy/Propriety of Procedures

WORKFORCE DEVELOPMENT INC

Internal Control/Management Findings

Segregation of Duties

OTHER GOVERNMENTAL AGENCIES

COUNTRYSIDE PUBLIC HEALTH SERVICE

Internal Control/Management Findings

Segregation of Duties

SOUTHWEST METRO TRANSIT COMMISSION

Internal Control/Management Findings

Segregation of Duties

SCHOOLS AND RELATED AGENCIES

BEMIDJI INTERDISTRICT COUNCIL

Internal Control/Management Findings

Segregation of Duties

BENTON-STEARNS EDUCATION DISTRICT

Internal Control/Management Findings

Fixed Assets

Segregation of Duties

GOODHUE COUNTY EDUCATION DISTRICT

Internal Control/Management Findings

Segregation of Duties

ISD 0004 MCGREGOR

Internal Control/Management Findings

Fixed Assets

Segregation of Duties

ISD 0014 FRIDLEY

Internal Control/Management Findings

Fixed Assets

Segregation of Duties

ISD 0022 DETROIT LAKES

Internal Control/Management Findings

Fixed Assets

Segregation of Duties

ISD 0032 BLACKDUCK

Internal Control/Management Findings

State of Minnesota Office of the State Auditor Statewide Single Audit

Summary of Federal Crosscutting Findings by Agency Type For the Year Ended June 30, 2001

SCHOOLS AND RELATED AGENCIES (continued)

ISD 0047 SAUK RAPIDS

Internal Control/Management Findings

Segregation of Duties

ISD 0051 FOLEY

Internal Control/Management Findings

Fixed Assets

Segregation of Duties

ISD 0110 WACONIA

Internal Control/Management Findings

Segregation of Duties

ISD 0115 CASS LAKE - BENA

Internal Control/Management Findings

Fixed Assets

Segregation of Duties

ISD 0118 REMER

Internal Control/Management Findings

Segregation of Duties

ISD 0162 BAGLEY

Internal Control/Management Findings

Segregation of Duties

ISD 0166 COOK COUNTY

Internal Control/Management Findings

Fixed Assets

Segregation of Duties

ISD 0177 COTTONWOOD & JACKSON

Internal Control/Management Findings

Segregation of Duties

ISD 0192 FARMINGTON

Internal Control/Management Findings

Segregation of Duties

ISD 0199 INVER GROVE HEIGHTS

Internal Control/Management Findings

Fixed Assets

ISD 0271 BLOOMINGTON

Internal Control/Management Findings

Segregation of Duties

ISD 0277 WESTONKA

Internal Control/Management Findings

Fixed Assets

Segregation of Duties

ISD 0281 ROBBINSDALE

Internal Control/Management Findings

Fixed Assets

ISD 0286 BROOKLYN CENTER

Internal Control/Management Findings

Fixed Assets

Segregation of Duties

ISD 0316 COLERAINE

Internal Control/Management Findings

State of Minnesota Office of the State Auditor Statewide Single Audit

Summary of Federal Crosscutting Findings by Agency Type For the Year Ended June 30, 2001

SCHOOLS AND RELATED AGENCIES (continued)

ISD 0317 DEER RIVER

Internal Control/Management Findings

Fixed Assets

Segregation of Duties

ISD 0361 INTERNATIONAL FALLS

Internal Control/Management Findings

Segregation of Duties

ISD 0381 LAKE SUPERIOR

Internal Control/Management Findings

Fixed Assets

Segregation of Duties

ISD 0413 MARSHALL

Internal Control/Management Findings

General Administration - Adequacy/Propriety of Procedures

ISD 0432 MAHNOMEN

Internal Control/Management Findings

Segregation of Duties

ISD 0435 WAUBUN

Internal Control/Management Findings

Segregation of Duties

ISD 0477 PRINCETON

Internal Control/Management Findings

Fixed Assets

Segregation of Duties

ISD 0480 ONAMIA

Internal Control/Management Findings

Fixed Assets

Segregation of Duties

ISD 0484 PIERZ

Internal Control/Management Findings

Segregation of Duties

ISD 0518 WORTHINGTON

Internal Control/Management Findings

Fixed Assets

Segregation of Duties

ISD 0548 PELICAN RAPIDS

Internal Control/Management Findings

Fixed Assets

Segregation of Duties

ISD 0578 PINE CITY

Internal Control/Management Findings

Fixed Assets

Segregation of Duties

ISD 0593 CROOKSTON

Internal Control/Management Findings

Fixed Assets

ISD 0690 WARROAD

Internal Control/Management Findings

Expenditures

State of Minnesota Office of the State Auditor Statewide Single Audit

Summary of Federal Crosscutting Findings by Agency Type For the Year Ended June 30, 2001

SCHOOLS AND RELATED AGENCIES (continued)

ISD 0695 CHISHOLM

Internal Control/Management Findings

Fixed Assets

General Administration - Adequacy/Propriety of Procedures

Segregation of Duties

ISD 0706 VIRGINIA

Internal Control/Management Findings

Fixed Assets

Segregation of Duties

ISD 0707 NETT LAKE

Internal Control/Management Findings

Segregation of Duties

ISD 0712 MOUNTAIN IRON-BUHL

Internal Control/Management Findings

Fixed Assets

Segregation of Duties

ISD 0717 JORDAN

Internal Control/Management Findings

Fixed Assets

Segregation of Duties

ISD 0739 KIMBALL

Internal Control/Management Findings

Fixed Assets

Segregation of Duties

ISD 0740 MELROSE

Internal Control/Management Findings

Fixed Assets

Segregation of Duties

ISD 0741 PAYNESVILLE

Internal Control/Management Findings

Segregation of Duties

ISD 0742 ST CLOUD

Internal Control/Management Findings

Fixed Assets

ISD 0743 SAUK CENTRE

Internal Control/Management Findings

Fixed Assets

Segregation of Duties

ISD 0745 ALBANY

Internal Control/Management Findings

Fixed Assets

Segregation of Duties

ISD 0748 SARTELL

Internal Control/Management Findings

Fixed Assets

Segregation of Duties

ISD 0750 ROCORI AREA SCHOOLS

Internal Control/Management Findings

State of Minnesota Office of the State Auditor Statewide Single Audit

Summary of Federal Crosscutting Findings by Agency Type For the Year Ended June 30, 2001

SCHOOLS AND RELATED AGENCIES (continued)

ISD 0786 BERTHA-HEWITT

Internal Control/Management Findings

Fixed Assets

Segregation of Duties

ISD 0820 SEBEKA

Internal Control/Management Findings

Fixed Assets

Segregation of Duties

ISD 0831 FOREST LAKE

Internal Control/Management Findings

Fixed Assets

ISD 0832 MAHTOMEDI

Internal Control/Management Findings

Segregation of Duties

ISD 0834 STILLWATER

Internal Control/Management Findings

Fixed Assets

ISD 0846 BRECKENRIDGE

Internal Control/Management Findings

Fixed Assets

Segregation of Duties

ISD 0877 BUFFALO

Internal Control/Management Findings

Segregation of Duties

ISD 0882 MONTICELLO

Internal Control/Management Findings

Fixed Assets

Segregation of Duties

ISD 0912 MILACA

Internal Control/Management Findings

Fixed Assets

Segregation of Duties

ISD 2134 UNITED SOUTH CENTRAL

Internal Control/Management Findings

Segregation of Duties

ISD 2137 KINGSLAND

Internal Control/Management Findings

Segregation of Duties

ISD 2144 CHISAGO LAKES

Internal Control/Management Findings

Segregation of Duties

ISD 2154 EVELETH-GILBERT

Internal Control/Management Findings

Fixed Assets

Segregation of Duties

ISD 2155 WADENA-DEER CREEK

Internal Control/Management Findings

Fixed Assets

State of Minnesota Office of the State Auditor Statewide Single Audit

Summary of Federal Crosscutting Findings by Agency Type For the Year Ended June 30, 2001

SCHOOLS AND RELATED AGENCIES (continued)

ISD 2164 DILWORTH-GLYNDON-FELTON

Internal Control/Management Findings

Segregation of Duties

ISD 2174 PINE RIVER - BACKUS

Internal Control/Management Findings

Fixed Assets

Segregation of Duties

ISD 2190 YELLOW MEDICINE EAST

Internal Control/Management Findings

Fixed Assets

ISD 2198 FILLMORE CENTRAL

Internal Control/Management Findings

Segregation of Duties

ISD 2364 BELGRADE-BROOTEN-ELROSA

Internal Control/Management Findings

Fixed Assets

Segregation of Duties

ISD 2365 GIBBON-FAIRFAX-WINTHROP

Internal Control/Management Findings

Segregation of Duties

ISD 2396 A.C.G.C.

Internal Control/Management Findings

Fixed Assets

Segregation of Duties

ISD 2580 ASKOV-SANDSTONE

Internal Control/Management Findings

Fixed Assets

Segregation of Duties

ISD 2689 PIPESTONE-JASPER

Internal Control/Management Findings

Segregation of Duties

ISD 2753 LONG PRAIRIE-GREY EAGLE

Internal Control/Management Findings

Fixed Assets

Segregation of Duties

ISD 2758 REDWOOD FALLS

Internal Control/Management Findings

Segregation of Duties

ISD 2890 RENVILLE COUNTY WEST

Internal Control/Management Findings

Segregation of Duties

METROPOLITAN TWIN CITIES AREA ESCU

Internal Control/Management Findings

Segregation of Duties

MIDWEST SPECIAL ED COOP

Internal Control/Management Findings

Segregation of Duties

MN RIVER VALLEY ED DISTRICT

Internal Control/Management Findings

Fixed Assets

State of Minnesota Office of the State Auditor Statewide Single Audit

Summary of Federal Crosscutting Findings by Agency Type For the Year Ended June 30, 2001

SCHOOLS AND RELATED AGENCIES (continued)

MN VALLEY EDUCATION DISTRICT

Internal Control/Management Findings

Segregation of Duties

NORTH CENTRAL SERVICE COOP

Internal Control/Management Findings

Segregation of Duties

RIVER BEND EDUCATION DISTRICT

Internal Control/Management Findings

Segregation of Duties

ROOT RIVER EDUCATION DISTRICT

Internal Control/Management Findings

Segregation of Duties

ST CROIX RIVER EDUCATION DISTRICT

Internal Control/Management Findings

Segregation of Duties

WEST CENTRAL EDUCATION DISTRICT

Internal Control/Management Findings

Segregation of Duties

ZUMBRO EDUCATION DISTRICT

Internal Control/Management Findings

Segregation of Duties

TRIBAL GOVERNMENTS

GRAND PORTAGE RESERVATION

Internal Control/Management Findings

Expenditures

RED LAKE BAND OF CHIPPEWA INDIANS

Internal Control/Management Findings

Expenditures

General Administration - Adequacy/Propriety of Procedures