2000

LOCAL GOVERNMENT LOBBYING EXPENDITURES

The Office of the State Auditor is an office created by the state constitution. It serves as a watchdog for Minnesota taxpayers by helping to ensure financial integrity, accountability, and cost-effectiveness in local governments throughout the state.

Through financial, compliance, and special audits, the Office of the State Auditor oversees and ensures that local government funds are used for the purposes intended by law and that local governments hold themselves to the highest standards of financial accountability.

The Office performs approximately 250 financial and compliance audits per year. The State Auditor has oversight responsibilities for over 4,300 local units of government throughout the state. The office maintains seven divisions:

- ! Audit Practice conducts financial and legal compliance audits for local governments;
- Pension Oversight monitors investment, financial, and actuarial reporting for over 700 public pension funds;
- ! Special Investigations investigates allegations of misfeasance, malfeasance, and nonfeasance in local government;
- ! Tax Increment Financing (TIF) promotes compliance and accountability in local governments' use of TIF through financial and compliance audits;
- ! Government Information collects and analyzes financial information for cities, towns, counties, and special districts;
- Legal provides legal analysis and counsel to the Office and responds to outside inquiries about Minnesota local government law; and
- ! Constitutional provides senior management for the Office and supports the State Auditor's administrative and official operations.

The State Auditor serves on the State Executive Council, State Board of Investment, Land Exchange Board, Public Employee's Retirement Association Board, Minnesota Housing Finance Agency, Board of Government Innovation and Cooperation, and Rural Finance Administration Board.

Office of the State Auditor 525 Park Street, Suite 400 Saint Paul, Minnesota 55103 (651) 296-2551 stateauditor@osa.state.mn.us www.osa.state.mn.us

Local Government Lobbying Expenditures

For the Year Ended December 31, 2000



February 7, 2002

Government Information Division Office of the State Auditor State of Minnesota

525 Park Street, Suite 400, St. Paul, MN 55103 stateauditor@osa.state.mn.us www.osa.state.mn.us

This document can be made available in alternative formats upon request. Call 651-296-2551 [voice] or 1-800-627-3529 [relay service] for assistance; or visit the OSA web site: www.osa.state.mn.us.





TABLE OF CONTENTS

Summary of 2000 Local Government Lobbying Expenditures
Direct Lobbying Expenditures of Minnesota Local Governments
Trends in Direct Lobbying Expenditures
Other Lobbying Expenditures on Behalf of Local Governments
Many Local Governments Belong to Multiple Associations
DATA TABLES - 2000 Local Government Lobbying Expenditures
Table 1 - Employee and Contract Lobbyists9
Table 2 - Employee Lobbyists
Table 3 - Contract Lobbyists
Table 4 - Lobbying Expenditures Paid With Association Dues - Listed by Entity 20
Table 5 - Lobbying Expenditures by Associations of Local Governments
Scope and Methodology of Report145
Appendix A - Office of the State Auditor - 2000 Local Government Lobbying Expenditure Reporting Form
Appendix B - Office of the State Auditor - 2000 Lobbying Cost Reporting Form for Association of Local Governments



Local Government Lobbying in 2000

Summary of 2000 Local Government Lobbying Expenditures

In 2000, local governments spent \$4,277,977 in direct and indirect lobbying expenditures as reported to the Office of the State Auditor (OSA). This represents an increase of \$176,785 or 4.3 percent over the amount spent in 1999. The 2000 increase represents the first instance since 1989 (the year the OSA began compiling lobbying expenditures data) that lobbying expenditures increased in an even-numbered year. Lobbying expenditures have historically only increased during odd-numbered years when the legislature sets the biennial budget and more legislative days are typically used.

Fifty-four reporting local governments spent a total of \$2,801,869 in direct lobbying expenditures in 2000. This was \$162,534 more than in 1999. A direct lobbying expenditure is the amount paid to a local government employee or a contract lobbyist for the purpose of lobbying the legislature or state administrative agency. Direct lobbying expenditures do not include dues and membership fees paid to local government organizations.

In addition to the \$2.8 million in direct lobbying expenditures, local governments paid dues of \$7,395,197 in 2000 to associations that represented their interests before the legislature. Of the approximately \$7.4 million in dues, \$1,476,108 was spent on lobbying activities.\(^1\) These expenditures are considered indirect lobbying costs. In 1999, local governments paid association dues of approximately \$6.0 million, of which \$1,461,857 was spent on lobbying activities.

Direct Lobbying Expenditures of Minnesota Local Governments

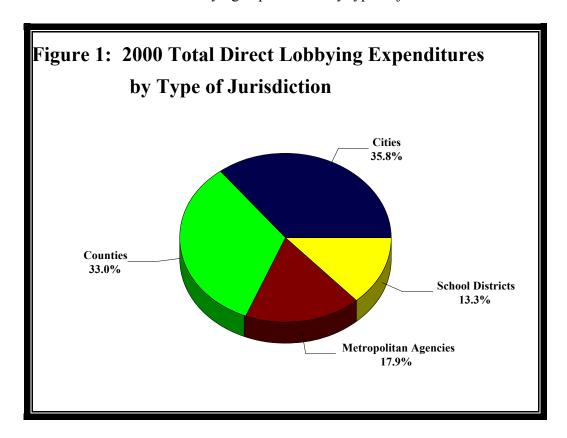
Fifty-four of Minnesota's cities, counties, school districts, and metropolitan agencies directly employ staff and/or contract with professional lobbyists to represent their interests before the legislature. Tables 1 through 3 detail direct lobbying expenditures.

Of the 54 entities reporting:

- ! Twenty-seven cities and the Minneapolis Park and Recreation Board reported a combined total of \$1,003,504 in direct lobbying expenditures;
- ! Thirteen counties reported a combined total of \$924,283 in direct lobbying expenditures;
- ! Eight school districts reported a combined total of \$371,812 in direct lobbying expenditures; and,
- ! Five metropolitan agencies reported a combined total of \$502,272 in direct lobbying expenditures.

This report analyzes the lobbying expenditures funded exclusively through member dues. Several associations reported that they had other sources of funding that helped support their lobbying activities.

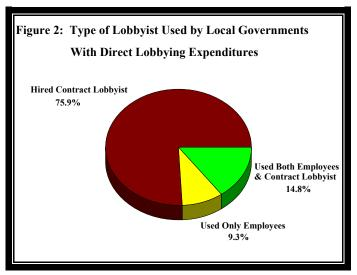
Figure 1 shows 2000 total direct lobbying expenditures by type of jurisdiction.



Direct lobbying expenditures by local governments included the use of hired contract lobbyists and local government employees. Approximately sixty percent (\$1,678,037) of the total direct lobbying expenditures were made to various contract lobbyists. The remaining forty percent (\$1,123,832) of the expenditures were made to employees of thirteen local governments to represent the local government's interests before the legislature or a state administrative agency.

During 2000:

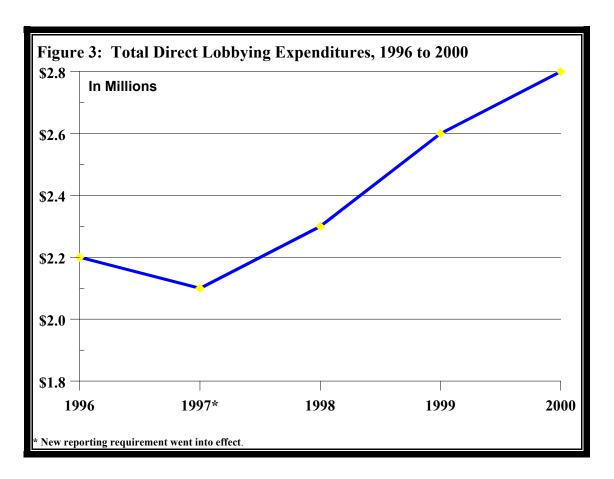
- ! 5 local units of government relied entirely upon their employees to represent them at the legislature;
- ! 41 units of government relied entirely upon contract lobbyists to represent their interests; and,
- ! 8 local units of government hired contract lobbyists <u>and</u> used their own employees for lobbying the legislature.



Trends in Direct Lobbying Expenditures

An analysis of the five-year trend in direct lobbying expenditures finds that after a decrease between 1996 and 1997, direct lobbying expenditures have risen every year. The decrease between 1996 and 1997 most likely reflects a change in the reporting requirement. Prior to 1997, associations of local governments were not required to report lobbying expenditures to the OSA. Because of confusion on the reporting requirements, some local governments would report dues paid to associations as contracts with lobbying firms. This caused their direct lobbying expenditures to be inflated. After the new reporting requirement went into effect, there was a clear delineation between contracts with lobbyists and dues paid to associations.

Figure three shows direct lobbying expenditures for the years 1996 to 2000.



Other Lobbying Expenditures on Behalf of Local Governments

While 54 local governments opted to hire lobbyists or use employees to lobby on their behalf, most local governments relied on various local government organizations to represent their interests at the legislature.² These local government organizations receive the majority of their funding from membership dues, although some receive other significant sources of revenue. Many associations representing local governments not only lobby on behalf of their members, but also act as service organizations. Groups such as the League of Minnesota Cities and the Association of Minnesota Counties provide a wide range of services to their members. For these associations, lobbying services account for a relatively minor share of their overall expenditures.

Other associations are formed for the explicit purpose of lobbying the legislature on a specific issue or range of issues for which the members share a common interest. Most of these associations hire a lobbyist or a lobbying firm to represent their interests before the legislature. The dues paid by members of these associations generally represent a percentage of the total amount paid to a contracted lobbyist. One would expect that most of the member dues from these arrangements would be used for lobbying, but some associations reported that less than ten percent of dues were used for lobbying activities.

Twenty-six associations representing local governments reported lobbying expenditures for 2000. The total amount spent on lobbying activities totaled \$1,936,912. Of the \$1.9 million spent on lobbying, \$1,476,108 or 76.2 percent was funded through the dues of the association members. Indirect lobbying expenditures increased \$14,251 or 0.97 percent over 1999.

The associations reporting lobbying expenditures included:

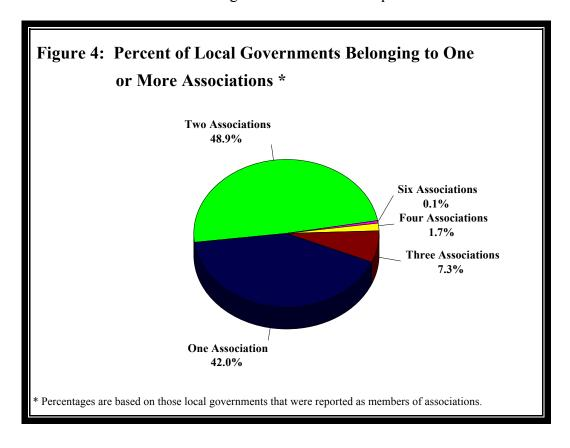
- ! Ten organizations that represented the interests of cities;
- ! Five organizations that represented the interests of counties;
- ! Six organizations that represented the interests of school districts;
- ! Two organizations that represented other local government interests; and
- ! Three organizations that represented more than one type of local government.


The local government organizations identified in this report do not include various professional organizations that lobby on behalf of specific professional occupations within local governments. For example, Education Minnesota is registered with the Campaign Finance and Public Disclosure Board. However, because the organization does not directly represent school districts or school district management personnel, its lobbying expenditures are not included in this report.

Many Local Governments Belong to Multiple Associations

The majority of reporting local governments (91.2%) belonged to two associations or less. The remaining 8.8 percent were members of between three and six associations. While there are no restrictions regarding the number of associations to which a local government may belong, local governments may want to evaluate whether they are receiving overlapping services. Tables 4 and 5 detail indirect lobbying expenditures.

Figure 4 details the distribution of local government memberships to associations.










Table 1 2000 Local Government Lobbying Expenditures Employee and Contract Lobbyists

ROBAC COUNTY Ronald A. Jerich & Associates 34,123 0 0 34,123 10 0 20,325 10 0 20,325 10 0 20,325 10 0 20,325 10 0 20,325 10 0 20,325 10 0 20,325 10 10 20,688 275 26,963 10 10 10 10 10 10 10 1	Name of Entity Contract or Employee Lobbyists	Amount of Contract & Expenses	Salary & Benefits Related to Lobbying	Employee Expenses Related to Lobbying	Total Lobbying Expenditures
Maureen W. Bellis 20,325 0 0 20,325 Lona Schreiber 54,448 26,688 275 20,681 54,448 26,688 275 31,411 ANOKA REGIONAL RAIL AUTHORITY 30,000 0 0 30,000 Government And Enterprise Services 25,000 0 0 25,000 Government And Enterprise Services 25,000 0 0 25,000 ANOKA-HENNEPIN - ISD 11 Service of the property of the p	ANOKA COUNTY				
Lona Schreiber 0 26,688 275 26,968 275 81,411 82,448 26,688 275 81,411 82,448 82,688 275 81,411 82,448 82,688 275 81,411 82,448 82,688 275 81,411 82,448 82,688 275 81,411 82,448 82,688 275 81,411 82,448 82,688 275 81,411 82,448 82,688 275 81,411 82,688 82,75 82,688 82,75 82,688 82,75 82,688 82,75 82,688 82,75 82,688 82,75 82,688 82,75 82,688 82,75 82,688 82,75 82,688 82,75 82,688 82,75 82,688 82,75 82,688 82,75 82,688 82,75 82,688 82,75 82,688 82,75 82,688 82,75 82,688 82,75 82,688 82,75 82,688 82,75 82,688 82,75 82,75 82,75 82,75 82,75 82,75 82,75 82,75 82,75 82,75 82,75 82,75 82,75 82,75 82,75 82,75 82,75 82,75 82,75 82,75 82,75 82,75 82,75 82,75 82,75 82,75 82,75 82,75 82,75 82,75 82,75 82,75 82,75 82,75 82,75 82,75 82,75 82,75 82,75 82,75 82,75 82,75 82,75 82,75 82,75 82,75 82,75 82,75 82,75 82,75 82,75 82,75 82,75 82,75 82,75 82,75 82,75 82,75 82,75 82,75 82,75 82,75 82,75 82,75 82,75 82,75 82,75 82,75 82,75 82,75 82,75 82,75 82,75 82,75 82,75 82,75 82,75 82,75 82,75 82,75 82,75 82,75 82,75 82,75 82,75 82,75 82,75 82,75 82,75 82,75 82,75 82,75 82,75 82,75 82,75 82,75 82,75 82,75 82,75 82,75 82,75 82,75 82,75 82,75 82,75 82,75 82,75 82,75 82,75 82,75 82,75 82,75 82,75 82,75 82,75 82,75 82,75 82,75 82,75 82,75 82,75 82,75 82,75 82,75 82,75 82,75 82,75 82,75 82,75 82,75 82,75 82,75 82,75 82,75 82,75 82,75 82,75 82,75 82,75 82,75 82,75 82,75 82,75 82,75 82,75 82,75 82,75 82,75 82,75 82,75 82,75 82,75 82,75 82,75 82,75 82,75 82,75 82,75 82,75 82,75 82,75 82,75 82,75 82,75 82,75 82,75 82,75 82,75 82,75 82,75 82,75 82,	Ronald A. Jerich & Associates	34,123	0	0	34,123
S4,448		20,325		0	20,325
Moska REGIONAL RAIL AUTHORITY Messerli & Kramer 30,000 0 0 30,000 0 0 25,000 0 0 25,000 0 0 25,000 0 0 25,000 0 0 25,000 0 0 25,000 0 0 25,000 0 0 25,000 0 0 25,000 0 0 0 25,000 0 0 0 0 0 0 0 0 0	Lona Schreiber				26,963
Messerli & Kramer 30,000 0 0 25,000 Government And Enterprise Services 25,000 0 0 25,000 ANOKA-HENNEPIN - ISD 11 TS.000 0 0 40,000 0 0 40,000 Brad Lundell 35,000 0 0 35,000 0 75,000 BENTON COUNTY Capitol Connections 3,000 0 0 3,000 CITY OF BAYPORT 3,300 0 0 3,000 Legislative Associates, Inc. 3,356 0 0 3,356 CITY OF BLOOMINGTON 3,356 0 0 14,000 Messerli & Kramer 14,000 0 0 14,000 CITY OF BROOKLYN PARK Kelm & Associates 53,707 0 0 53,707 North Metro Crossing Coalition 35,000 0 0 53,707 North Metro Crossing Coalition 88,707 0 0 5,325 CITY OF COTTAGE GROVE EDA S.252 0 0 5,325		54,448	26,688	275	81,411
Government And Enterprise Services 25,000 0 0 25,000 ANOKA-HENNEPIN - ISD 11 S5,000 0 0 40,000 Brad Lundell 35,000 0 0 35,000 Brad Lundell 35,000 0 0 35,000 BENTON COUNTY Capitol Connections 3,000 0 0 3,000 CITY OF BAYPORT Legislative Associates, Inc. 3,356 0 0 3,356 CITY OF BLOOMINGTON Messerii & Kramer 14,000 0 0 14,000 CITY OF BROOKLYN PARK Kelm & Associates 53,707 0 0 35,000 CITY OF COTTAGE GROVE EDA Kennedy & Graven 5,325 0 0 53,25 CITY OF DAYTON Legislative Associates, Inc. 8,938 0 0 5,325 CITY OF DAYTON Legislative Associates, Inc. 8,938 0 0 8,938 CITY OF DULUTH Fryberger, Buchanan, Smith & Frederick 41,695					
S5,000			0	0	
NOKA-HENNEPIN - ISD 11 Ronald A. Jerich & Associates 40,000 0 0 40,000 Brad Lundell 35,000 0 0 35,000 75,000 0 0 75,000 0 0 75,000 0 0 75,000 0 0 75,000 0 0 75,000 0 0 3,000 0 0 0 3,000 0 0 3,000 0 0 3,000 0 0 3,000 0 0 3,000 0 0 3,000 0 0 0 3,000 0 0 0 3,000 0 0 0 3,000 0 0 0 0 0 0 0 0 0	Government And Enterprise Services		0		
Ronald A. Jerich & Associates 40,000 0 0 40,000 Brad Lundell 35,000 0 0 35,000 75,000 0 0 35,000 BENTON COUNTY Capitol Connections 3,000 0 0 3,000 CITY OF BAYPORT Legislative Associates, Inc. 3,356 0 0 3,356 CITY OF BLOOMINGTON 3,356 0 0 3,356 Messerli & Kramer 14,000 0 0 14,000 CITY OF BROOKLYN PARK 14,000 0 0 14,000 CITY OF BROOKLYN PARK 8,3707 0 0 35,000 North Metro Crossing Coalition 35,000 0 0 35,000 Rennedy & Graven 5,325 0 0 5,325 CITY OF COTTAGE GROVE EDA 8,938 0 0 8,938 CITY OF DAYTON 8,938 0 0 8,938 CITY OF EXEST GRAND FORKS 41,695 <t< td=""><td></td><td>55,000</td><td>0</td><td>0</td><td>55,000</td></t<>		55,000	0	0	55,000
Brad Lundell 35,000 0 0 35,000 BENTON COUNTY Capitol Connections 3,000 0 0 3,000 Capitol Connections 3,000 0 0 3,000 CITY OF BAYPORT Legislative Associates, Inc. 3,356 0 0 3,356 CITY OF BLOOMINGTON Messerli & Kramer 14,000 0 0 14,000 CITY OF BROOKLYN PARK Kelm & Associates 53,707 0 0 53,707 North Metro Crossing Coalition 35,000 0 0 53,000 North Metro Crossing Coalition 35,000 0 0 53,200 CITY OF COTTAGE GROVE EDA Kennedy & Graven 5,325 0 0 5,325 CITY OF DAYTON Legislative Associates, Inc. 8,938 0 0 8,938 CITY OF DULUTH Fyberger, Buchanan, Smith & Frederick 41,695 0 0 41,695 CITY OF EAST					
Page		· · · · · · · · · · · · · · · · · · ·	0	0	
Serial Councetions 3,000 0 0 3,000 0 0 3,000 0 0 3,000 0 0 3,000 0 0 3,000 0 0 3,000 0 0 3,000 0 0 3,000 0 0 3,000 0 0 3,000 0 0 3,000 0 0 3,000 0 0 3,356 0 0 0 3,356 0 0 0 3,356 0 0 0 3,356 0 0 0 3,356 0 0 0 3,356 0 0 0 3,356 0 0 0 3,356 0 0 0 0 0 0 0 0 0	Brad Lundell				
Capitol Connections 3,000 0 0 3,000 CITY OF BAYPORT Legislative Associates, Inc. 3,356 0 0 3,356 CITY OF BLOOMINGTON Messerli & Kramer 14,000 0 0 14,000 CITY OF BROOKLYN PARK Kelm & Associates 53,707 0 0 53,707 North Metro Crossing Coalition 35,000 0 0 35,000 Nemedy & Graven 5,325 0 0 5,325 CITY OF COTTAGE GROVE EDA 5,325 0 0 5,325 CITY OF DAYTON Legislative Associates, Inc. 8,938 0 0 8,938 CITY OF DULUTH Fryberger, Buchanan, Smith & Frederick 41,695 0 0 41,695 CITY OF EAST GRAND FORKS 28,392 0 0 28,392 CITY OF EDINA 28,392 0 0 28,392 CITY OF EDINA 4625 0 0 46,625		75,000	0	0	75,000
CITY OF BAYPORT Legislative Associates, Inc. 3,356 0 0 3,356 0 0 3,356 0 0 3,356 0 0 3,356 0 0 3,356 0 0 3,356 0 0 3,356 0 0 3,356 0 0 3,356 0 0 3,356 0 0 3,356 0 0 3,356 0 0 3,356 0 0 0 3,356 0 0 0 0 0 0 0 0 0					
CITY OF BAYPORT Legislative Associates, Inc. 3,356 0 0 3,356 0 0 3,356 0 0 3,356 0 0 3,356 0 0 3,356 0 0 3,356 0 0 3,356 0 0 3,356 0 0 3,356 0 0 0 3,356 0 0 0 0 0 0 0 0 0	Capitol Connections				
Legislative Associates, Inc. 3,356 0 0 3,356 CITY OF BLOOMINGTON Messerli & Kramer 14,000 0 0 14,000 CITY OF BROOKLYN PARK Kelm & Associates 53,707 0 0 53,707 North Metro Crossing Coalition 35,000 0 0 35,000 North Metro Crossing Coalition 35,000 0 0 35,000 Rennedy & Graven 5,325 0 0 5,325 CITY OF DAYTON Legislative Associates, Inc. 8,938 0 0 8,938 CITY OF DULUTH Fryberger, Buchanan, Smith & Frederick 41,695 0 0 41,695 CITY OF EAST GRAND FORKS 41,695 0 0 28,392 CITY OF EDINA 28,392 0 0 28,392 CITY OF EDINA 4625 0 0 4,625		3,000	0	0	3,000
CITY OF BLOOMINGTON Messerli & Kramer 14,000 0 0 14,000 0 0 14,000 0 0 14,000 0 0 14,000 0 0 14,000 0 0 14,000 0 0 14,000 0 0 14,000 0 0 14,000 0 0 14,000 0 0 0 14,000 0 0 0 14,000 0 0 0 0 0 0 0 0 0	CITY OF BAYPORT				
CITY OF BLOOMINGTON Messerli & Kramer 14,000 0 0 14,000 0 0 14,000 0 0 14,000 0 0 14,000 0 0 14,000 0 0 14,000 0 0 14,000 0 0 14,000 0 0 0 14,000 0 0 0 0 0 0 0 0 0	Legislative Associates, Inc.			0	
Messerli & Kramer 14,000 0 0 14,000 CITY OF BROOKLYN PARK Kelm & Associates 53,707 0 0 53,707 North Metro Crossing Coalition 35,000 0 0 35,000 CITY OF COTTAGE GROVE EDA 88,707 0 0 5,325 Kennedy & Graven 5,325 0 0 5,325 CITY OF DAYTON 5,325 0 0 8,938 Legislative Associates, Inc. 8,938 0 0 8,938 CITY OF DULUTH Tryberger, Buchanan, Smith & Frederick 41,695 0 0 41,695 CITY OF EAST GRAND FORKS 28,392 0 0 28,392 CITY OF EDINA 28,392 0 0 28,392 CITY OF EDINA 4,625 0 0 4,625		3,356	0	0	3,356
14,000 0 0 14,000 0 0 14,000 0 14,000 0 14,000 0 14,000 0 0 14,000 0 0 14,000 0 0 53,707 0 0 0 53,707 0 0 0 35,000 0 0 0 35,000 0 0 0 35,000 0 0 0 35,000 0 0 0 35,000 0 0 0 35,000 0 0 0 35,000 0 0 0 35,000 0 0 0 35,000 0 0 0 0 0 0 0 0 0	CITY OF BLOOMINGTON				
CITY OF BROOKLYN PARK Kelm & Associates 53,707 0 0 53,707 North Metro Crossing Coalition 35,000 0 0 35,000 88,707 0 0 88,707 CITY OF COTTAGE GROVE EDA Sagate of the company	Messerli & Kramer	14,000			14,000
Kelm & Associates 53,707 0 0 53,707 North Metro Crossing Coalition 35,000 0 0 35,000 88,707 0 0 0 88,707 CITY OF COTTAGE GROVE EDA Kennedy & Graven 5,325 0 0 5,325 CITY OF DAYTON Legislative Associates, Inc. 8,938 0 0 8,938 CITY OF DULUTH Fryberger, Buchanan, Smith & Frederick 41,695 0 0 41,695 CITY OF EAST GRAND FORKS Flaherty & Hood 28,392 0 0 28,392 CITY OF EDINA 28,392 0 0 28,392 CITY OF EDINA 4,625 0 0 4,625		14,000	0	0	14,000
North Metro Crossing Coalition 35,000 0 0 35,000 88,707 0 0 88,707 CITY OF COTTAGE GROVE EDA 88,707 0 0 5,325 Kennedy & Graven 5,325 0 0 5,325 CITY OF DAYTON 38,938 0 0 8,938 Legislative Associates, Inc. 8,938 0 0 8,938 CITY OF DULUTH Tryberger, Buchanan, Smith & Frederick 41,695 0 0 41,695 CITY OF EAST GRAND FORKS 41,695 0 0 41,695 CITY OF EAST GRAND FORKS 28,392 0 0 28,392 CITY OF EDINA 4,625 0 0 4,625 Messerli & Kramer 4,625 0 0 4,625	CITY OF BROOKLYN PARK				
88,707 0 0 88,707 CITY OF COTTAGE GROVE EDA 5,325 0 0 5,325 Kennedy & Graven 5,325 0 0 5,325 CITY OF DAYTON Legislative Associates, Inc. Legislative Associates, Inc. 8,938 0 0 8,938 CITY OF DULUTH Fryberger, Buchanan, Smith & Frederick 41,695 0 0 41,695 CITY OF EAST GRAND FORKS Flaherty & Hood 28,392 0 0 28,392 CITY OF EDINA Messerli & Kramer 4,625 0 0 4,625			0	0	
CITY OF COTTAGE GROVE EDA Kennedy & Graven 5,325 0 0 5,325 CITY OF DAYTON Legislative Associates, Inc. 8,938 0 0 8,938 CITY OF DULUTH Fryberger, Buchanan, Smith & Frederick 41,695 0 0 41,695 CITY OF EAST GRAND FORKS Flaherty & Hood 28,392 0 0 28,392 CITY OF EDINA Messerli & Kramer 4,625 0 0 4,625	North Metro Crossing Coalition		0	0	
Kennedy & Graven 5,325 0 0 5,325 CITY OF DAYTON Legislative Associates, Inc. 8,938 0 0 8,938 CITY OF DULUTH Fryberger, Buchanan, Smith & Frederick 41,695 0 0 41,695 CITY OF EAST GRAND FORKS 41,695 0 0 41,695 CITY OF EAST GRAND FORKS 28,392 0 0 28,392 CITY OF EDINA 28,392 0 0 28,392 CITY OF EDINA 4,625 0 0 4,625		88,707	0	0	88,707
CITY OF DAYTON 5,325 0 0 5,325 Legislative Associates, Inc. 8,938 0 0 8,938 CITY OF DULUTH Fryberger, Buchanan, Smith & Frederick 41,695 0 0 41,695 CITY OF EAST GRAND FORKS 41,695 0 0 41,695 CITY OF EAST GRAND FORKS 28,392 0 0 28,392 CITY OF EDINA 4,625 0 0 4,625 Messerli & Kramer 4,625 0 0 4,625					
CITY OF DAYTON Legislative Associates, Inc. 8,938 0 0 8,938 CITY OF DULUTH Fryberger, Buchanan, Smith & Frederick 41,695 0 0 41,695 CITY OF EAST GRAND FORKS 41,695 0 0 41,695 CITY OF EAST GRAND FORKS 28,392 0 0 28,392 CITY OF EDINA 28,392 0 0 28,392 CITY OF EDINA 4,625 0 0 4,625	Kennedy & Graven				5,325
Legislative Associates, Inc. 8,938 0 0 8,938 CITY OF DULUTH Fryberger, Buchanan, Smith & Frederick 41,695 0 0 41,695 CITY OF EAST GRAND FORKS Flaherty & Hood 28,392 0 0 28,392 CITY OF EDINA 28,392 0 0 28,392 CITY OF EDINA 4,625 0 0 4,625		5,325	0	0	5,325
8,938 0 0 8,938 CITY OF DULUTH Fryberger, Buchanan, Smith & Frederick 41,695 0 0 41,695 CITY OF EAST GRAND FORKS Flaherty & Hood 28,392 0 0 0 28,392 CITY OF EDINA Messerli & Kramer 4,625 0 0 4,625					
CITY OF DULUTH Fryberger, Buchanan, Smith & Frederick 41,695 0 0 41,695 CITY OF EAST GRAND FORKS Flaherty & Hood 28,392 0 0 28,392 28,392 0 0 28,392 CITY OF EDINA Messerli & Kramer 4,625 0 0 4,625	Legislative Associates, Inc.	8,938	0	0	8,938
Fryberger, Buchanan, Smith & Frederick 41,695 0 0 41,695 CITY OF EAST GRAND FORKS 28,392 0 0 28,392 Flaherty & Hood 28,392 0 0 28,392 CITY OF EDINA Messerli & Kramer 4,625 0 0 4,625		8,938	0	0	8,938
41,695 0 0 41,695 CITY OF EAST GRAND FORKS Flaherty & Hood 28,392 0 0 28,392 28,392 0 0 28,392 CITY OF EDINA Messerli & Kramer 4,625 0 0 4,625					
CITY OF EAST GRAND FORKS Flaherty & Hood 28,392 0 0 28,392 28,392 0 0 28,392 CITY OF EDINA Messerli & Kramer 4,625 0 0 4,625	Fryberger, Buchanan, Smith & Frederick			0	41,695
Flaherty & Hood 28,392 0 0 28,392 28,392 0 0 28,392 CITY OF EDINA Messerli & Kramer 4,625 0 0 4,625		41,695	0	0	41,695
28,392 0 0 28,392 CITY OF EDINA 8 4,625 0 0 4,625 0 0 4,625 4,625 0 0 4,625 0 0 4,625 0 0 0 4,625 0 0 0 0 0 0 0 0 0 0 0 0 0 0 0 0 0 0 0 0 0 0 0 0 0 0 0 0 0 0 0 0 0 0 0 0 0 0 0 0 0 0 0 0 0 0 0 0 0 0 0 0 0 0 0 0 0 0 0 0 0 0 0 0 0 0 0 0 0 0 0 0 0 0 0 0 0 0 0 <	CITY OF EAST GRAND FORKS				
28,392 0 0 28,392 CITY OF EDINA Messerli & Kramer 4,625 0 0 4,625	Flaherty & Hood	28,392	0	0	28,392
Messerli & Kramer 4,625 0 0 4,625		28,392	0		28,392
	CITY OF EDINA				
	Messerli & Kramer	4,625	0	0	4,625
			0		

Table 1 2000 Local Government Lobbying Expenditures Employee and Contract Lobbyists

Name of Entity Contract or Employee Lobbyists	Amount of Contract & Expenses	Salary & Benefits Related to Lobbying	Employee Expenses Related to Lobbying	Total Lobbying Expenditures
CITY OF HERMANTOWN				
Messerli & Kramer	5,000	0	0	5,000
	5,000	0	0	5,000
CITY OF KELLIHER				
Robert Johnson Government Relations	3,645	0	0	3,645
	3,645	0	0	3,645
CITY OF LUVERNE	,			,
Flaherty And Associates	20,439	0	0	20,439
	20,439	0	0	20,439
CITY OF MADISON	,		v	,,,
Karen Novak	4,500	0	0	4,500
120201110101	4,500		0	4,500
CITY OF MANKATO	1,500	v	v	1,500
City Of Winona	4,080	0	0	4,080
City of Willolla	4,080		<u>0</u>	4,080
CITY OF MARSHALL	4,000	v	U	4,000
Legislative Associates, Inc.	16,800	0	0	16,800
Legislative Associates, file.	16,800		<u>0</u>	16,800
CITY OF MENDOTA HEIGHTS	10,000	U	U	10,000
Kevin Batchelder	0	18,865	0	18,865
Reviii Batcheidei	<u>0</u>	18,865	<u>0</u>	18,865
CUEV OF MININE A DOLLO	U	10,005	U	10,005
CITY OF MINNEAPOLIS	21,000	0		21 000
North State Advisors & Associates, Inc. Mc Grann, Shea, Franzen, Carnival	31,000 15,500	$0 \\ 0$	0	31,000 15,500
Jeff Van Wychen	10,500	0	0	10,500
Andrea Hart Kajer	0,300	42,762	0 899	43,661
William Barnhart	0	64,388	400	64,788
Karen Lowery Wagner	0	54,158	503	54,661
Patty Holm	0	20,921	0	20,921
Tutty Hom	57,000	182,229	1,802	241,031
CITY OF MOORHEAD	37,000	102,227	1,002	241,051
Flaherty & Hood	18,056	0	0	18,056
Transcript & Trood	18,056		<u>0</u>	18,056
CITY OF MOUNDS VIEW	10,030	U	U	10,030
Kennedy & Graven	72 455	0	0	72 455
Keilledy & Graven	72,455 72,455	<u>0</u>	<u>0</u>	72,455
CITY OF NEW YORK MILLS	12,433	U	U	72,455
CITY OF NEW YORK MILLS	1.770	0	_	1.550
Kennedy & Graven	1,558	0	0	1,558
CVEN OF OAK PARTIES	1,558	0	0	1,558
CITY OF OAK PARK HEIGHTS	2.25	-		2.2
Legislative Associates, Inc.	3,356	0	0	3,356
	3,356	0	0	3,356

Table 1
2000 Local Government Lobbying Expenditures
Employee and Contract Lobbyists

Name of Entity Contract or Employee Lobbyists	Amount of Contract & Expenses	Salary & Benefits Related to Lobbying	Employee Expenses Related to Lobbying	Total Lobbying Expenditures
CITY OF OSSEO				_
Mc Grann, Shea, Franzen, Et. Al.	7,521	0	0	7,521
	7,521	0	0	7,521
CITY OF PROCTOR				
Cathedral Hill Strategies Inc.,	16,800	0	0	16,800
	16,800	0	0	16,800
CITY OF RICHFIELD				
Kennedy & Graven	40,000	0	0	40,000
Lockridge, Grindahl & Holstein	68,528	0	0	68,528
Cathedral Hill Strategies	40,000	0	0	40,000
Messerli & Kramer	3,237	0	0	3,237
	151,765	0	0	151,765
CITY OF SAVAGE				
Flaherty & Associates	17,556	0	0	17,556
•	17,556	0	0	17,556
CITY OF ST. PAUL	ŕ			ŕ
Lockridge Grindahl Nauen	7,500	0	0	7,500
Mike Campbell	0	43,991	0	43,991
William Huepenbecker	0	23,690	0	23,690
1	7,500	67,681	0	75,181
CITY OF STILLWATER	,	,		,
Legislative Associates	49,600	0	0	49,600
.8	49,600	0	0	49,600
CITY OF WINONA	->,000	v	v	12,000
Flaherty & Associates	28,522	0	0	28,522
Transfer & Tissociates	28,522	0	0	28,522
DAKOTA COUNTY	20,322	v	v	20,322
Capitol Hill Consultants, Inc.	64,506	0	0	64,506
Margaret Schreiner	04,500	16,659	1.026	17,685
Wargaret Sememer	64,506	16,659	1,026 1,026	82,191
DULUTH - ISD 709	04,300	10,039	1,020	02,171
Ron Soberg	0	36,059	(021	42,890
Koli Sobeig	<u>0</u>		6,831	
HEMAIEDINI COLINITA	V	36,059	6,831	42,890
HENNEPIN COUNTY	65.000	0	_	(5,000
Best & Flanagan	65,000	0	0	65,000
Lockridge Grindal Nauen	50,000	0	0	50,000
Jeff Van Wychen	10,500	0 51 265	0	10,500
Mary Davidson Gregory Failor	0	51,365	707	52,072 45,706
~ ·	0	45,104 56,610	602	45,706 57,260
Peggy Rehder Jan Harrington	0	56,619 48,926	641	57,260 49,634
Jan Harrington			708	
	125,500	202,013	2,658	330,171

Table 1
2000 Local Government Lobbying Expenditures
Employee and Contract Lobbyists

Name of Entity Contract or Employee Lobbyists	Amount of Contract & Expenses	Salary & Benefits Related to Lobbying	Employee Expenses Related to Lobbying	Total Lobbying Expenditures
INTERMEDIATE SCHOOL DISTRICT 917				
Ewald Consulting Group, Inc.	11,033	0	0	11,033
	11,033	0	0	11,033
INTERMEDIATE DISTRICT 287	,			,
Ewald Consulting Group, Inc.	11,033	0	0	11,033
5 17	11,033	0	0	11,033
ITASCA COUNTY	,		-	,
T K & Associates	10,750	0	0	10,750
	10,750	0	0	10,750
KOOCHICHING COUNTY	20,700	v	Ů	10,.00
Flaherty & Associates	10,262	0	0	10,262
Transity & Tissociates	10,262		0	10,262
LYON COUNTY	10,202	v	v	10,202
Joel Carlson	31,573	0	0	31,573
Joel Carlson	31,573		<u>0</u>	31,573
METROPOLITAN AIRPORTS COMMISSION	31,373	v	v	31,373
Messerli & Kramer	30,000	0	0	30,000
Mc Grann, Shea, Franzen, Et. Al.	40,000	0	0	40,000
David Dombrowski	0	61,267	402	61,669
Mitchell Kilian	0	30,996	81	31,077
Fregre & Benson	5,833	0	0	5,833
3	75,833	92,263	483	168,579
METROPOLITAN COUNCIL	70,000	>=,=00	100	100,0.5
Maryann Campo	20,000	0	0	20,000
Eunice Groschen	0	37,411	0	37,411
Bob Lashomb	0	38,345	0	38,345
Mike Kuehn	0	28,361	0	28,361
Kim Isenberg	0	56,575	0	56,575
-	20,000	160,693	0	180,693
METROPOLITAN MOSQUITO CONTROL DISTRIC	T	ŕ		ŕ
Spano & Janecek	24,000	0	0	24,000
1	24,000	0	0	24,000
METROPOLITAN SPORTS FACILITIES COMM.	,			,
Mc Grann, Shea, Franzen, Et. Al.	50,000	0	0	50,000
Garcia & Associates	24,000	0	0	24,000
	74,000	0	0	74,000
MINNEAPOLIS PARK AND RECREATION BOARD	,			,
Maryann Campo	37,000	0	0	37,000
Rice, Michels, & Johnson, L.L.P.	14,736	0	0	14,736
	51,736	0	0	51,736

Table 1
2000 Local Government Lobbying Expenditures
Employee and Contract Lobbyists

Name of Entity Contract or Employee Lobbyists	Amount of Contract & Expenses	Salary & Benefits Related to Lobbying	Employee Expenses Related to Lobbying	Total Lobbying Expenditures
MINNEAPOLIS PUBLIC SCHOOLS				
Jim Grathwol	0	93,440	5,000	98,440
	0	93,440	5,000	98,440
NE METRO INTERMEDIATE SCHOOL DIST. 916				
Ewald Consulting Group, Inc.	9,517	0	0	9,517
	9,517	0	0	9,517
NOBLES COUNTY				
Gary Waller & Associates	33,072	0	0	33,072
	33,072	0	0	33,072
OLMSTED COUNTY				
Amy Caucutt	0	28,759	586	29,345
	0	28,759	586	29,345
OSSEO - ISD 279				
Government And Enterprise Services	36,000	0	0	36,000
·	36,000	0	0	36,000
RAMSEY COUNTY				
T. Speiker	0	41,685	3,720	45,405
Nick Riley	0	59,740	3,120	62,860
	0	101,425	6,840	108,265
SAINT PAUL PUBLIC SCHOOLS				
Mary D. Gilbert	71,899	0	0	71,899
Linda Sandvig	16,000	0	0	16,000
	87,899	0	0	87,899
SCOTT COUNTY				
Boland & Associates	48,000	0	0	48,000
	48,000	0	0	48,000
ST. LOUIS COUNTY				
Lockridge, Grindahl & Holstein	39,184	0	0	39,184
Craig & Assoc.	13,500	0	0	13,500
John Ongaro	0	71,559	0	71,559
	52,684	71,559	0	124,243
WASHINGTON COUNTY				
Capital Gains, Inc.	32,000	0	0	32,000
	32,000	0	0	32,000
Total	1,678,037	1,098,331	25,501	2,801,869

Table 2
2000 Local Government Lobbying Expenditures
Employee Lobbyists

Name of Entity Name of Employee	Annual Salary & Benefits	Percent of Time Spent Lobbying	Salary & Benefits Related to Lobbying	Expenses Related to Lobbying	Total Employee Lobbying Expenditures
ANOKA COUNTY					
Lona Schreiber	72,129	37.00%	26,688	275	26,963
	72,129		26,688	275	26,963
CITY OF MENDOTA HEIGHTS					
Kevin Batchelder	83,474	22.60%	18,865	0	18,865
	83,474		18,865	0	18,865
CITY OF MINNEAPOLIS					
Andrea Hart Kajer	96,746	44.20%	42,762	899	43,661
William Barnhart	96,389	66.80%	64,388	400	64,788
Karen Lowery Wagner	71,733	75.50%	54,158	503	54,661
Patty Holm	61,172	34.20%	20,921	0	20,921
	326,040		182,229	1,802	184,031
CITY OF ST. PAUL					
Mike Campbell	73,319	60.00%	43,991	0	43,991
William Huepenbecker	78,966	30.00%	23,690	0	23,690
	152,285		67,681	0	67,681
DAKOTA COUNTY					
Margaret Schreiner	64,072	26.00%	16,659	1,026	17,685
C	64,072		16,659	1,026	17,685
DULUTH - ISD 709	,		,	,	,
Ron Soberg	80,130	45.00%	36,059	6,831	42,890
Č	80,130		36,059	6,831	42,890
HENNEPIN COUNTY	,		,	-,	,
Mary Davidson	102,729	50.00%	51,365	707	52,072
Gregory Failor	60,139	75.00%	45,104	602	45,706
Peggy Rehder	75,492	75.00%	56,619	641	57,260
Jan Harrington	65,234	75.00%	48,926	708	49,634
-	303,594		202,013	2,658	204,671
METROPOLITAN AIRPORTS COMMISS	SION		•	•	ŕ
David Dombrowski	122,534	50.00%	61,267	402	61,669
Mitchell Kilian	88,561	35.00%	30,996	81	31,077
	211,095		92,263	483	92,746
METROPOLITAN COUNCIL	ŕ		•		ŕ
Eunice Groschen	70,189	53.30%	37,411	0	37,411
Bob Lashomb	54,160	70.80%	38,345	0	38,345
Mike Kuehn	68,013	41.70%	28,361	0	28,361
Kim Isenberg	106,145	53.30%	56,575	0	56,575
-	298,507		160,693	0	160,693
MINNEAPOLIS PUBLIC SCHOOLS	,		,		,
Jim Grathwol	93,440	100.00%	93,440	5,000	98,440
	93,440		93,440	5,000	98,440
	,			-,	~ ~ 7 0

Table 2
2000 Local Government Lobbying Expenditures
Employee Lobbyists

Name of Entity Name of Employee	Annual Salary & Benefits	Percent of Time Spent Lobbying	Salary & Benefits Related to Lobbying	Expenses Related to Lobbying	Total Employee Lobbying Expenditures
OLMSTED COUNTY					
Amy Caucutt	57,517	50.00%	28,759	586	29,345
	57,517		28,759	586	29,345
RAMSEY COUNTY					
T. Speiker	104,212	40.00%	41,685	3,720	45,405
Nick Riley	85,343	70.00%	59,740	3,120	62,860
	189,555		101,425	6,840	108,265
ST. LOUIS COUNTY					
John Ongaro	110,090	65.00%	71,559	0	71,559
	110,090		71,559	0	71,559
Total	2,041,928	•	1,098,331	25,501	1,123,832

Name of Entity Contract Lobbyists	Total Lobbying Expenditures	
ANOKA COUNTY		
Ronald A. Jerich & Associates	34,123	
Maureen W. Bellis	20,325	
Madroon W. Bonis	54,448	
ANOUA DECIONAL DAM AUGUODIEN	34,440	
ANOKA REGIONAL RAIL AUTHORITY	20.000	
Messerli & Kramer	30,000	
Government And Enterprise Services	25,000	
	55,000	
ANOKA-HENNEPIN - ISD 11		
Ronald A. Jerich & Associates	40,000	
Brad Lundell	35,000	
	75,000	
BENTON COUNTY	70,000	
Capitol Connections	3,000	
Capitor Connections		
	3,000	
CITY OF BAYPORT		
Legislative Associates, Inc.	3,356	
	3,356	
CITY OF BLOOMINGTON		
Messerli & Kramer	14,000	
	14,000	
CITY OF BROOKLYN PARK	1,,000	
Kelm & Associates	53,707	
North Metro Crossing Coalition	35,000	
	88,707	
CITY OF COTTAGE GROVE EDA		
Kennedy & Graven	5,325	
	5,325	
CITY OF DAYTON		
Legislative Associates, Inc.	8,938	
,	8,938	
CITY OF DULUTH	3,223	
Fryberger, Buchanan, Smith & Frederick	41,695	
Tryberger, Buchanan, Simul & Frederick		
	41,695	
CITY OF EAST GRAND FORKS		
Flaherty & Hood	28,392	
	28,392	
CITY OF EDINA		
Messerli & Kramer	4,625	
	4,625	
CITY OF HERMANTOWN	-,,,,,,,,,,,,,,,,,,,,,,,,,,,,,,,,,,,,,,	
Messerli & Kramer	5,000	
MOSSOIII & IXIAIIICI	·	
	5,000	

Name of Entity Contract Lobbyists	Total Lobbying Expenditures	
CITY OF KELLIHER		
Robert Johnson Government Relations	3,645	
	3,645	
CITY OF LUVERNE	- /	
Flaherty And Associates	20,439	
	20,439	
CITY OF MADISON	=0,102	
Karen Novak	4,500	
Turen 170 ture	4,500	
CITY OF MANUATO	4,500	
CITY OF MANKATO	4.000	
City Of Winona	4,080	
	4,080	
CITY OF MARSHALL	16.000	
Legislative Associates, Inc.	16,800	
	16,800	
CITY OF MINNEAPOLIS		
North State Advisors & Associates, Inc.	31,000	
Mc Grann, Shea, Franzen, Carnival	15,500	
Jeff Van Wychen	10,500	
•	57,000	
CITY OF MOORHEAD	- 1,000	
Flaherty & Hood	18,056	
	18,056	
CUTY OF MOUNDS WIEW	10,030	
CITY OF MOUNDS VIEW Kennedy & Graven	72,455	
Reiniedy & Graven		
	72,455	
CITY OF NEW YORK MILLS	1.550	
Kennedy & Graven	1,558	
	1,558	
CITY OF OAK PARK HEIGHTS		
Legislative Associates, Inc.	3,356	
	3,356	
CITY OF OSSEO		
Mc Grann, Shea, Franzen, Et. Al.	7,521	
	7,521	
CITY OF PROCTOR	,	
Cathedral Hill Strategies Inc.	16,800	
	16,800	
CITY OF RICHFIELD	10,000	
Kennedy & Graven	40,000	
Lockridge, Grindahl & Holstein	68,528	
Cathedral Hill Strategies Messerli & Kramer	40,000	
Messerii & Kramer	3,237	
	151,765	

Name of Entity Contract Lobbyists	Total Lobbying Expenditures	
CITY OF SAVAGE		
Flaherty & Associates	17,556 17,556	
CITY OF ST. PAUL)	
Lockridge Grindahl Nauen	7,500	
5	7,500	
CITY OF STILLWATER	. ,	
Legislative Associates	49,600	
208.0100.100.0000	49,600	
CITY OF WINONA	42,000	
Flaherty & Associates	28,522	
Talletty & Associates	28,522 28,522	
DAMORA COLINER	26,322	
DAKOTA COUNTY Conital Hill Congultants Inc.	64 506	
Capitol Hill Consultants, Inc.	64,506	
	64,506	
HENNEPIN COUNTY	(5,000	
Best & Flanagan	65,000	
Lockridge Grindal Nauen	50,000	
Jeff Van Wychen	10,500	
	125,500	
INTERMEDIATE SCHOOL DISTRICT 917		
Ewald Consulting Group, Inc.	11,033	
	11,033	
INTERMEDIATE DISTRICT 287		
Ewald Consulting Group, Inc.	11,033	
	11,033	
ITASCA COUNTY		
T K & Associates	10,750	
	10,750	
KOOCHICHING COUNTY		
Flaherty & Associates	10,262	
	10,262	
LYON COUNTY		
Joel Carlson	31,573	
	31,573	
METROPOLITAN AIRPORTS COMMISSION		
Messerli & Kramer	30,000	
Mc Grann, Shea, Franzen, Et. Al.	40,000	
Fregre & Benson	5,833	
	75,833	
METROPOLITAN COUNCIL		
Maryann Campo	20,000	
	20,000	

METROPOLITAN MOSQUITO CONTROL DISTRICT	24,000	
О ОТ 1	24,000	
Spano & Janecek		
	24,000	
METROPOLITAN SPORTS FACILITIES COMM.		
Mc Grann, Shea, Franzen, Et. Al.	50,000	
Garcia & Associates	24,000	
	74,000	
MINNEAPOLIS PARK AND RECREATION BOARD	,	
Maryann Campo	37,000	
Rice, Michels, & Johnson, L.L.P.	14,736	
11100, 11110110, 00 0011110011, 21211	51,736	
NE METDO INTERMEDIATE COLOOL DIST 01/	31,750	
NE METRO INTERMEDIATE SCHOOL DIST. 916 Ewald Consulting Group, Inc.	9,517	
Ewald Consulting Group, Inc.	9,517	
	9,517	
NOBLES COUNTY	22.072	
Gary Waller & Associates	33,072	
	33,072	
OSSEO - ISD 279		
Government And Enterprise Services	36,000	
	36,000	
SAINT PAUL PUBLIC SCHOOLS		
Mary D. Gilbert	71,899	
Linda Sandvig	16,000	
	87,899	
SCOTT COUNTY		
Boland & Associates	48,000	
	48,000	
ST. LOUIS COUNTY	-7	
Lockridge, Grindahl & Holstein	39,184	
Craig & Assoc.	13,500	
- 1 1 1 1 1 1 1 1 1 1 1 1 1 1 1 1 1 1 1	<u>52,684</u>	
WASHINGTON COUNTY	32900T	
Capital Gains, Inc.	32,000	
Capital Gallis, IIIC.		
	32,000	
Total	1,678,037	

Name of Entity Association Name	Total Dues Paid	Proportion of Dues Used for Lobbying	Total Dues Used for Lobbying
AITKIN COUNTY			
Association Of Minnesota Counties	6,193	11.16%	691
Minnesota Rural Counties	2,000	50.00%	1,000
Arrowhead Counties Association	2,400	53.00%	1,272
	10,593		2,963
AITKIN SOIL AND WATER CONSERVATION DISTRICT	1 002	2.100/	5 0
Minnesota Association Of Soil & Water Conservation Districts	1,903	3.10%	59 59
ALDEDT LEA TOWNSHID	1,903		59
ALBERT LEA TOWNSHIP	601	10 440/	71
League Of Minnesota Cities	681 681	10.44%	71 71
ALEXANDRIA LAKES AREA SANITARY SEWER DISTRICT	001		/1
League Of Minnesota Cities	1,031	10.44%	108
Minnesota Environmental Science And Economic Review Bd.	3,600	1.70%	61
	4,631		169
ANOKA COUNTY	Ź		
Association Of Minnesota Counties	33,428	11.16%	3,731
Metropolitan Inter-County Association	75,108	30.00%	22,532
	108,536		26,263
ANOKA SOIL AND WATER CONSERVATION DISTRICT			
Minnesota Association Of Soil & Water Conservation Districts	2,180	3.10%	68
ADDO TOWNSHIP	2,180		68
ARBO TOWNSHIP	215	50 000/	100
Range Association Of Municipalities & Schools	215 215	50.00%	108 108
BALKAN TOWNSHIP	213		100
Range Association Of Municipalities & Schools	215	50.00%	108
Runge Association of Municipanties & Schools	215	30.0070	108
BECKER COUNTY			
Association Of Minnesota Counties	9,363	11.16%	1,045
	9,363		1,045
BECKER SOIL AND WATER CONSERVATION DISTRICT			
Minnesota Association Of Soil & Water Conservation Districts	2,180	3.10%	68 68
	2,180		68
BELGRADE TOWNSHIP			
Highway 14 Partnership	50	32.00%	16 16
	50		16
BELTRAMI COUNTY	10.000	11 1 60 /	1 150
Association Of Minnesota Counties	10,303	11.16%	1,150
Minnesota Rural Counties	2,000 12,303	50.00%	1,000 2,150
BELTRAMI SOIL AND WATER CONSERVATION DISTRICT	12,303		2,130
Minnesota Association Of Soil & Water Conservation Districts	2,180	3.10%	68
Willingsola Association of Soil & Water Conservation Districts	2,180	J.1U/0	68
	2,100		UU

Name of Entity Association Name	Total Dues Paid	Proportion of Dues Used for Lobbying	Total Dues Used for Lobbying
BENTON COUNTY			
Association Of Minnesota Counties	9,902	11.16%	1,105
	9,902		1,105
BENTON SOIL AND WATER CONSERVATION DISTRICT	2 100	2 100/	60
Minnesota Association Of Soil & Water Conservation Districts	2,180	3.10%	68 68
BIG STONE COUNTY	2,180		Vo
Association Of Minnesota Counties	3,591	11.16%	401
Association of Minnesota Counties	3,591	11.10/0	401
BIG STONE SOIL AND WATER CONSERVATION DISTRICT	0,071		.01
Minnesota Association Of Soil & Water Conservation Districts	1,780	3.10%	55
	1,780		55 55
BIWABIK TOWNSHIP			
Range Association Of Municipalities & Schools	215	50.00%	108
	215		108
BLOOMING GROVE TOWNSHIP	50	22 000/	1.6
Highway 14 Partnership	50 50	32.00%	16 16
BLUE EARTH COUNTY	50		10
Association Of Minnesota Counties	14,143	11.16%	1,578
Highway 14 Partnership	500	32.00%	160
Metropolitan Inter-County Association	14,556	30.00%	4,367
Minnesota Counties Utility Coalition	1,416	100.00%	1,416
	30,615		7,521
BLUE EARTH SOIL AND WATER CONSERVATION DISTRICT			
Minnesota Association Of Soil & Water Conservation Districts	2,180	3.10%	68
BOIS DE SIOUX WATERSHED DISTRICT	2,180		68
Minnesota Association Of Watershed Districts	2,000	17.50%	350
League Of Minnesota Cities	1,031	17.30%	108
League of Minnesota Cities	3,031	10.4470	458
BREITUNG TOWNSHIP	-)		
League Of Minnesota Cities	519	10.44%	54 54
	519		54
BROWN COUNTY			
Association Of Minnesota Counties	9,008	11.16%	1,005
Highway 14 Partnership	500	32.00%	160
BROWN SOIL AND WATER CONSERVATION DISTRICT	9,508		1,165
	2 120	2 100/	66
Minnesota Association Of Soil & Water Conservation Districts	2,130 2,130	3.10%	66 66
BROWN'S CREEK WATERSHED DISTRICT	2,130		O O
Minnesota Association Of Watershed Districts	2,000	17.50%	350
Triningsom Association Of Tratorshop Districts	2,000	17.50/0	550

Name of Entity Association Name	Total Dues Paid	Proportion of Dues Used for Lobbying	Total Dues Used for Lobbying
League Of Minnesota Cities	1,031	10.44%	108
BUFFALO CREEK WATERSHED DISTRICT	3,031	17.500/	458
Minnesota Association Of Watershed Districts	2,000 2,000	17.50%	350 350
BUFFALO-RED RIVER WATERSHED DISTRICT	2,000		330
Minnesota Association Of Watershed Districts	2,000	17.50%	350
	2,000		350
CAPITOL REGION WATERSHED DISTRICT	• • • •	4 = = 00.4	2.50
Minnesota Association Of Watershed Districts	2,000	17.50%	350
CARLTON COUNTY	2,000		350
Association Of Minnesota Counties	9,318	11.16%	1,040
Arrowhead Counties Association	2,400	53.00%	1,272
	11,718		2,312
CARLTON SOIL AND WATER CONSERVATION DISTRICT			
Minnesota Association Of Soil & Water Conservation Districts	2,180	3.10%	68
CADMELIAN MADINE WATERCHED DICTRICT	2,180		68
CARNELIAN-MARINE WATERSHED DISTRICT Minnesota Association Of Watershed Districts	1,134	17.50%	198
League Of Minnesota Cities	1,134	17.30%	198
League of Minnesona Crites	2,165	10.1170	306
CARVER COUNTY	,		
Association Of Minnesota Counties	15,486	11.16%	1,728
Metropolitan Inter-County Association	16,160	30.00%	4,848
CARVER SOIL AND WATER CONSERVATION DISTRICT	31,646		6,576
Minnesota Association Of Soil & Water Conservation Districts	2,180	3.10%	68
Willingsota Association of Son & Water Conservation Districts	2,180	3.1070	68
CASS COUNTY	,		
Association Of Minnesota Counties	9,498	11.16%	1,060
Minnesota Rural Counties	2,000	50.00%	1,000
CACCCOLLAND WATER CONCERNATION DICTRICT	11,498		2,060
CASS SOIL AND WATER CONSERVATION DISTRICT Minnesota Association Of Soil & Water Conservation Districts	1 0 4 2	2 100/	57
Minnesota Association Of Soil & Water Conservation Districts	1,843 1,843	3.10%	57 57
CHIPPEWA COUNTY	1,043		31
Association Of Minnesota Counties	5,555	11.16%	620
	5,555	-	620
CHIPPEWA SOIL AND WATER CONSERVATION DISTRICT			
Minnesota Association Of Soil & Water Conservation Districts	1,780	3.10%	<u>55</u>
	1,780		55

Name of Entity Association Name	Total Dues Paid	Proportion of Dues Used for Lobbying	Total Dues Used for Lobbying
CHISAGO COUNTY			
Association Of Minnesota Counties	11,626	11.16%	1,297
	11,626		1,297
CHISAGO SOIL AND WATER CONSERVATION DISTRICT	2 100	2 100/	60
Minnesota Association Of Soil & Water Conservation Districts	2,180 2,180	3.10%	68 68
CITY OF ADA	2,100		00
League Of Minnesota Cities	1,215	10.44%	127
Minnesota Association Of Small Cities	523	100.00%	523
	1,738		650
CITY OF ADAMS			
League Of Minnesota Cities	598	10.44%	62 62
CHEVI OF ADDIAN	598		62
CITY OF ADRIAN	0.5.6	10 440/	00
League Of Minnesota Cities	856 856	10.44%	89 89
CITY OF AFTON	030		0)
League Of Minnesota Cities	2,066	10.44%	216
Deugue of Minneson Cities	2,066	10.1170	216
CITY OF AITKIN	,		
League Of Minnesota Cities	1,277	10.44%	133
	1,277		133
CITY OF AKELEY			
League Of Minnesota Cities	365	10.44%	38
Minnesota Association Of Small Cities	197 562	100.00%	197 235
CITY OF ALBANY	302		233
League Of Minnesota Cities	1,255	10.44%	131
Minnesota Association Of Small Cities	544	100.00%	544
	1,799		675
CITY OF ALBERT LEA			
Coalition Of Greater Minnesota Cities	18,953	20.00%	3,791
League Of Minnesota Cities	9,917	10.44%	1,035
CITY OF ALBERTA	28,870		4,826
League Of Minnesota Cities	254	10.44%	27
League Of Millinesota Cities	254 254	10.44 / 0	27 27
CITY OF ALBERTVILLE	201		2,
League Of Minnesota Cities	2,260	10.44%	236
	2,260		236
CITY OF ALDEN	•		
League Of Minnesota Cities	500	10.44%	52
Minnesota Association Of Small Cities	245	100.00%	245
	745		298

Name of Entity Association Name	Total Dues Paid	Proportion of Dues Used for Lobbying	Total Dues Used for Lobbying
CITY OF ALDRICH			
League Of Minnesota Cities	254	10.44%	27
	254		27 27
CITY OF ALEXANDRIA			
Coalition Of Greater Minnesota Cities	9,599	20.00%	1,920
League Of Minnesota Cities	5,439	10.44%	568
	15,038		2,488
CITY OF ALPHA			
League Of Minnesota Cities	254	10.44%	27
	254		27
CITY OF ALTURA			
League Of Minnesota Cities	345	10.44%	36
Minnesota Association Of Small Cities	188	100.00%	188
	533		224
CITY OF ALVARADO			
League Of Minnesota Cities	326	10.44%	34
Minnesota Association Of Small Cities	183	100.00%	183
	509		217
CITY OF AMBOY			
League Of Minnesota Cities	450	10.44%	47 47
CITY OF ANDOVER	450		47
	12 121	10 440/	1.266
League Of Minnesota Cities Association Of Metropolitan Municipalities	12,131 5,757	10.44% 29.00%	1,266 1,670
Association of Metropolitan Municipalities	17,888	29.0070	2,936
CITY OF ANNANDALE	17,000		2,750
League Of Minnesota Cities	1,769	10.44%	185
Minnesota Association Of Small Cities	777	100.00%	777
Willingsom Association of Shair Offices	2,546	100.0070	962
CITY OF ANOKA	2,010		702
Association Of Metropolitan Municipalities	4,913	29.00%	1,425
League Of Minnesota Cities	10,021	10.44%	1,046
North Metro Mayors Association	9,542	11.23%	1,072
·	24,476		3,543
CITY OF APPLE VALLEY			,
Association Of Metropolitan Municipalities	8,625	29.00%	2,501
League Of Minnesota Cities	17,954	10.44%	1,874
Municipal Legislative Commission	10,867	70.00%	7,607
Suburban Transit Association	8,500	75.00%	6,375
	45,946		18,358
CITY OF APPLETON			
League Of Minnesota Cities	1,719	10.44%	179
Minnesota Association Of Small Cities	764	100.00%	764
	2,483		944

Name of Entity Association Name	Total Dues Paid	Proportion of Dues Used for Lobbying	Total Dues Used for Lobbying
CITY OF ARCO			
League Of Minnesota Cities	254	10.44%	27 27
	254		27
CITY OF ARDEN HILLS			
Association Of Metropolitan Municipalities	3,014	29.00%	874
League Of Minnesota Cities	6,022	10.44%	629
North Metro I35W Corridor Coalition	6,351	3.11%	197
CITY OF A DCVI F	15,387		1,700
CITY OF ARGYLE	502	10 440/	50
League Of Minnesota Cities Minnesota Association Of Small Cities	502 247	10.44% 100.00%	52 247
Willingsola Association of Sinan Cities	749	100.0070	299
CITY OF ARLINGTON	742		2))
League Of Minnesota Cities	1,376	10.44%	144
Minnesota Association Of Small Cities	592	100.00%	592
	1,968		735
CITY OF ASHBY	Ź		
League Of Minnesota Cities	409	10.44%	43
Minnesota Association Of Small Cities	213	100.00%	213
	622		255
CITY OF ASKOV			
League Of Minnesota Cities	320	10.44%	33
Minnesota Association Of Small Cities	180	100.00%	180
CHEN OF A TWA TEN	500		214
CITY OF ATWATER	006	10 440/	0.4
League Of Minnesota Cities	806 806	10.44%	84 84
CITY OF AUDUBON	800		04
League Of Minnesota Cities	360	10.44%	38
Minnesota Association Of Small Cities	196	100.44%	36 196
Willinesota Association of Sman Cities	556	100.0070	234
CITY OF AURORA	220		20 .
League Of Minnesota Cities	1,380	10.44%	144
Range Association Of Municipalities & Schools	347	50.00%	174
	1,727		318
CITY OF AUSTIN			
Coalition Of Greater Minnesota Cities	25,892	20.00%	5,178
Minnesota Environmental Science And Economic Review Bd.	6,460	1.70%	110
League Of Minnesota Cities	11,465	10.44%	1,197
	43,817		6,485
CITY OF AVOCA		10.4407	
League Of Minnesota Cities	<u>254</u>	10.44%	27 27
	254		27

Name of Entity Association Name	Total Dues Paid	Proportion of Dues Used for Lobbying	Total Dues Used for Lobbying
CITY OF AVON			
League Of Minnesota Cities	858	10.44%	90
Minnesota Association Of Small Cities	393	100.00%	393
	1,251		483
CITY OF BABBITT			
League Of Minnesota Cities	1,147	10.44%	120
Range Association Of Municipalities & Schools	347	50.00%	174
Minnesota Association Of Small Cities	508	100.00%	508
	2,002		802
CITY OF BACKUS			
League Of Minnesota Cities	283	10.44%	30
Minnesota Association Of Small Cities	169	100.00%	169
	452		199
CITY OF BADGER			
League Of Minnesota Cities	398	10.44%	42
Minnesota Association Of Small Cities	210	100.00%	210
	608		251
CITY OF BAGLEY			
League Of Minnesota Cities	1,054	10.44%	110
Minnesota Association Of Small Cities	471	100.00%	471
	1,525		581
CITY OF BALATON	Ź		
League Of Minnesota Cities	525	10.44%	55
Minnesota Association Of Small Cities	269	100.00%	269
	794		323
CITY OF BARNESVILLE			
League Of Minnesota Cities	1,583	10.44%	165
Bound of Minimotor Civil	1,583	10,0	165
CITY OF BARNUM	,		
League Of Minnesota Cities	421	10.44%	44
Minnesota Association Of Small Cities	219	100.00%	219
Timile Sour Espooration of Sman Cities	640	100.0070	263
CITY OF BARRETT			
League Of Minnesota Cities	323	10.44%	34
Edugat of Millinesour Offices	323	10.1170	34 34
CITY OF BARRY	020		.
League Of Minnesota Cities	254	10.44%	27
League Of Willinesota Cities	254	10.77/0	27
CITY OF BATTLE LAKE	234		21
League Of Minnesota Cities	584	10.44%	61
Minnesota Association Of Small Cities	278	10.44%	278
IVIIIIICSULA ASSUCIALIUII UI SIIIAII CIUCS	862	100.0070	338
CITY OF BAUDETTE	002		330
	071	10 440/	Ω1
League Of Minnesota Cities	871	10.44%	91

Name of Entity Association Name	Total Dues Paid	Proportion of Dues Used for Lobbying	Total Dues Used for Lobbying
Minnesota Association Of Small Cities	405	100.00%	405
CITY OF BAXTER	1,276		495
Coalition Of Greater Minnesota Cities League Of Minnesota Cities	6,864 3,716	20.00% 10.44%	1,373 388
	10,580		1,761
CITY OF BAYPORT	1 105	20.000/	220
Association Of Metropolitan Municipalities League Of Minnesota Cities	1,105 2,155	29.00% 10.44%	320 225
Bougae of Himnesota Chies	3,260	10.1170	545
CITY OF BEARDSLEY			
League Of Minnesota Cities Minnesota Association Of Small Cities	266 161	10.44% 100.00%	28 161
Willinesota Association of Sman Cities	427	100.0070	189
CITY OF BEAVER BAY			
League Of Minnesota Cities	254	10.44%	27
Minnesota Association Of Small Cities	133 387	100.00%	133 1 59
CITY OF BEAVER CREEK	207		10)
League Of Minnesota Cities	257	10.44%	27 27
CITY OF DECIZED	257		27
CITY OF BECKER Coalition Of Utility Cities	39,570	19.00%	7,518
League Of Minnesota Cities	1,681	10.44%	175
	41,251		7,694
CITY OF BEJOU	254	10 440/	27
League Of Minnesota Cities	254 254	10.44%	27
CITY OF BELGRADE			_,
League Of Minnesota Cities	557	10.44%	58
Minnesota Association Of Small Cities	268 825	100.00%	268 326
CITY OF BELLE PLAINE	025		320
League Of Minnesota Cities	2,523	10.44%	263
Minnesota Association Of Small Cities	1,026	100.00%	1,026
CITY OF BELLECHESTER	3,549		1,289
League Of Minnesota Cities	254	10.44%	27
Minnesota Association Of Small Cities	133	100.00%	133
	387		159
CITY OF BELLINGHAM League Of Minnesota Cities	254	10.44%	27
Minnesota Association Of Small Cities	153	100.00%	153
	407		179

Name of Entity Association Name	Total Dues Paid	Proportion of Dues Used for Lobbying	Total Dues Used for Lobbying
CITY OF BELTRAMI			
League Of Minnesota Cities	254	10.44%	27
	254		27 27
CITY OF BELVIEW			
League Of Minnesota Cities	354	10.44%	37
Minnesota Association Of Small Cities	194	100.00%	194
CVEN OF DEPART I	548		231
CITY OF BEMIDJI	12 000	20.000/	2 (10
Coalition Of Greater Minnesota Cities	13,090 7,236	20.00%	2,618
League Of Minnesota Cities	20,326	10.44%	755 3,373
CITY OF BENA	20,320		3,373
League Of Minnesota Cities	254	10.44%	27
Edgae of Minnesota Ottos	254	10.1170	27 27
CITY OF BENSON			
Minnesota Environmental Science And Economic Review Bd.	1,019	1.70%	17
League Of Minnesota Cities	2,316	10.44%	242
	3,335		259
CITY OF BERTHA			
League Of Minnesota Cities	417	10.44%	44
Minnesota Association Of Small Cities	216	100.00%	216
CHTV OF DETHEL	633		259
CITY OF BETHEL	202	10 440/	40
League Of Minnesota Cities Minnesota Association Of Small Cities	383 203	10.44% 100.00%	40 203
Willingsota Association of Sman Cities	586	100.0070	243
CITY OF BIG FALLS	300		243
League Of Minnesota Cities	310	10.44%	32
Minnesota Association Of Small Cities	176	100.00%	176
	486		208
CITY OF BIG LAKE			
League Of Minnesota Cities	3,559	10.44%	372
Minnesota Association Of Small Cities	1,344	100.00%	1,344
	4,903		1,715
CITY OF BIGELOW		40.440/	
League Of Minnesota Cities	254	10.44%	27
Minnesota Association Of Small Cities	150 404	100.00%	150 177
CITY OF BIGFORK	404		1//
League Of Minnesota Cities	350	10.44%	37
Minnesota Association Of Small Cities	191	100.00%	191
Timesow rissoviation of Small Cities	541	100.0070	227
			 ·

Name of Entity Association Name	Total Dues Paid	Proportion of Dues Used for Lobbying	Total Dues Used for Lobbying
CITY OF BINGHAM LAKE			
League Of Minnesota Cities	254	10.44%	27
	254		27 27
CITY OF BIRCHWOOD			
League Of Minnesota Cities	783	10.44%	82 82
	783		82
CITY OF BIRD ISLAND			
League Of Minnesota Cities	970	10.44%	101
Minnesota Association Of Small Cities	442	100.00%	442
	1,412		544
CITY OF BISCAY	0.7.1	10.440/	
League Of Minnesota Cities	254	10.44%	27 27
CUTY OF DIVIA DIV	254		21
CITY OF BIWABIK	010	10.440/	0.5
League Of Minnesota Cities Panga Association Of Municipalities & Schools	810 275	10.44%	85
Range Association Of Municipalities & Schools	1,085	50.00%	138 222
CITY OF BLACKDUCK	1,003		
League Of Minnesota Cities	589	10.44%	61
League Of Millinesota Cities	589 589	10.44 / 0	61 61
CITY OF BLAINE	307		01
Association Of Metropolitan Municipalities	8,800	29.00%	2,552
League Of Minnesota Cities	18,338	10.44%	1,914
North Metro Mayors Association	23,604	11.23%	2,651
North Metro I35W Corridor Coalition	22,651	3.11%	703
	73,393		7,821
CITY OF BLOMKEST			
League Of Minnesota Cities	254	10.44%	27
	254		27
CITY OF BLOOMING PRAIRIE			
League Of Minnesota Cities	1,496	10.44%	156
Minnesota Association Of Small Cities	681	100.00%	681
CITY OF BLOOMINGTON	2,177		837
Association Of Metropolitan Municipalities	11,221	29.00%	3,254
League Of Minnesota Cities	22,462	10.44%	2,345
Municipal Legislative Commission	11,500	70.00%	8,050
	45,183		13,649
CITY OF BLUE EARTH	,		•
League Of Minnesota Cities	2,541	10.44%	265
	2,541		265
CITY OF BLUFFTON			_
League Of Minnesota Cities	254	10.44%	27

Name of Entity Association Name	Total Dues Paid	Proportion of Dues Used for Lobbying	Total Dues Used for Lobbying
Minnesota Association Of Small Cities	143	100.00%	143
	397		170
CITY OF BOCK	a = .	10.440/	
League Of Minnesota Cities	254	10.44%	27 27
CITY OF BORUP	254		21
League Of Minnesota Cities	254	10.44%	27
League Of Millinesota Cities	254 254	10.4470	27 27
CITY OF BOVEY	231		2,
League Of Minnesota Cities	529	10.44%	55
Range Association Of Municipalities & Schools	215	50.00%	108
Minnesota Association Of Small Cities	257	100.00%	257
	1,001		419
CITY OF BOWLUS			
League Of Minnesota Cities	257	10.44%	27 27
CHEVI OF BOARD	257		27
CITY OF BOYD	254	10.440/	27
League Of Minnesota Cities Minnesota Association Of Small Cities	254	10.44%	27
Minnesota Association Of Small Cities	149 403	100.00%	149 176
CITY OF BRAHAM	403		170
League Of Minnesota Cities	944	10.44%	99
Beagae of Minnesota Cities	944	10.11/0	99
CITY OF BRAINERD	,		
Coalition Of Greater Minnesota Cities	15,897	20.00%	3,179
League Of Minnesota Cities	7,668	10.44%	801
Minnesota Environmental Science And Economic Review Bd.	2,104	1.70%	36
	25,669		4,016
CITY OF BRANDON			
League Of Minnesota Cities	402	10.44%	42
	402		42
CITY OF BRECKENRIDGE	4.600	• • • • • • •	0.2.0
Coalition Of Greater Minnesota Cities	4,693	20.00%	939
League Of Minnesota Cities	2,584	10.44%	270
Minnesota Association Of Small Cities Minnesota Environmental Science And Economic Review Bd.	1,078 632	100.00% 1.70%	1,078 11
Willinesota Environmental Science And Economic Review Bd.	8,987	1./070	2,298
CITY OF BREEZY POINT	0,707		2,270
League Of Minnesota Cities	609	10.44%	64
Minnesota Association Of Small Cities	268	100.00%	268
	877	100.0070	332
CITY OF BREWSTER	-		
League Of Minnesota Cities	451	10.44%	<u>4</u> 7
	451		47 47

Name of Entity Association Name	Total Dues Paid	Proportion of Dues Used for Lobbying	Total Dues Used for Lobbying
CITY OF BRICELYN			
League Of Minnesota Cities	363	10.44%	38
Minnesota Association Of Small Cities	197	100.00%	197
	560		234
CITY OF BROOK PARK			
League Of Minnesota Cities	254	10.44%	27 27
	254		27
CITY OF BROOKLYN CENTER			
Association Of Metropolitan Municipalities	6,996	29.00%	2,029
League Of Minnesota Cities	13,338	10.44%	1,392
North Metro Mayors Association	16,074	11.23%	1,805
CITY OF BROOKI VALBARIA	36,408		5,226
CITY OF BROOKLYN PARK	10 175	20.000/	2.051
Association Of Metropolitan Municipalities League Of Minnesota Cities	10,175 20,656	29.00% 10.44%	2,951 2,156
North Metro Mayors Association	35,043	11.23%	3,935
1 volum fyletto fyld y or 5 / 1550 ciation	65,874	11.23/0	9,043
CITY OF BROOKS	00,071		7,010
League Of Minnesota Cities	254	10.44%	27
Deuglie of Hamileson Olives	254	10,0	27
CITY OF BROOTEN			
League Of Minnesota Cities	507	10.44%	53
Minnesota Association Of Small Cities	248	100.00%	248
	755		301
CITY OF BROWERVILLE			
League Of Minnesota Cities	607	10.44%	63
Minnesota Association Of Small Cities	284	100.00%	284
	891		348
CITY OF BROWNS VALLEY			
League Of Minnesota Cities	564	10.44%	59
Minnesota Association Of Small Cities	273	100.00%	273
CITY OF BROWNED AT E	837		332
CITY OF BROWNSDALE	562	10 440/	50
League Of Minnesota Cities	563 563	10.44%	59 59
CITY OF BROWNSVILLE	303		39
League Of Minnesota Cities	442	10.44%	46
Minnesota Association Of Small Cities	222	100.44%	222
Trimicoua Association of Small Cities	664	100.0070	269
CITY OF BROWNTON	001		=07
League Of Minnesota Cities	637	10.44%	67
Minnesota Association Of Small Cities	297	100.00%	297
	934		363

Name of Entity Association Name	Total Dues Paid	Proportion of Dues Used for Lobbying	Total Dues Used for Lobbying
CITY OF BRUNO			
League Of Minnesota Cities	254	10.44%	27
	254		27 27
CITY OF BUCKMAN			
League Of Minnesota Cities	254	10.44%	27
Minnesota Association Of Small Cities	142	100.00%	142
	396		169
CITY OF BUFFALO			
League Of Minnesota Cities	6,178	10.44%	645
	6,178		645
CITY OF BUFFALO LAKE			
League Of Minnesota Cities	583	10.44%	61
Minnesota Association Of Small Cities	277	100.00%	277
	860		337
CITY OF BUHL			
League Of Minnesota Cities	677	10.44%	71
Range Association Of Municipalities & Schools	275	50.00%	138
Minnesota Association Of Small Cities	311	100.00%	311
	1,263		519
CITY OF BURNSVILLE			
Association Of Metropolitan Municipalities	9,996	29.00%	2,899
League Of Minnesota Cities	20,186	10.44%	2,107
Municipal Legislative Commission	11,500	70.00%	8,050
Suburban Transit Association	8,500	75.00%	6,375
CHEV OF DUDEBLIN	50,182		19,431
CITY OF BURTRUM	254	10.440/	27
League Of Minnesota Cities	254	10.44%	27
CHEV. OF DATEMED FIELD	254		27
CITY OF BUTTERFIELD	460	10.440/	40
League Of Minnesota Cities	469	10.44%	49
CITY OF BYDON	469		49
CITY OF BYRON	27.5	22 000/	120
Highway 14 Partnership	375	32.00%	120
League Of Minnesota Cities	2,260 2,635	10.44%	236 356
CITY OF CALEDONIA	2,033		330
CITY OF CALEDONIA	2 110	10 440/	220
League Of Minnesota Cities	2,110	10.44%	220
CITY OF CALLAWAY	2,110		220
CITY OF CALLAWAY	254	10 440/	27
League Of Minnesota Cities Minnesota Association Of Small Cities	254	10.44%	27
Minnesota Association Of Small Cities	148 402	100.00%	148 175
CITY OF CALUMET	402		1/3
	240	10 440/	25
League Of Minnesota Cities	340	10.44%	35

Name of Entity Association Name	Total Dues Paid	Proportion of Dues Used for Lobbying	Total Dues Used for Lobbying
Range Association Of Municipalities & Schools	215	50.00%	108
Minnesota Association Of Small Cities	187	100.00%	187
CITY OF CAMBRIDGE	742		330
League Of Minnesota Cities	3,778	10.44%	394
CITY OF CAMPBELL	3,778		394
League Of Minnesota Cities	254	10.44%	27
Minnesota Association Of Small Cities	159	100.00%	159
CITY OF CANBY	413		185
League Of Minnesota Cities	1,334	10.44%	139
CITY OF CANNON FALLS	1,334		139
League Of Minnesota Cities	2,620	10.44%	274
CITY OF CANTON	2,620		274
League Of Minnesota Cities	329	10.44%	34
CITY OF CARLOS	329	10.4470	34
League Of Minnesota Cities	334	10.44%	35
Minnesota Association Of Small Cities	186	100.00%	186
CITY OF CARLTON	520		221
League Of Minnesota Cities	731	10.44%	76
Minnesota Association Of Small Cities	332	100.00%	332
CITY OF CARVER	1,063		408
League Of Minnesota Cities	860	10.44%	90
CITY OF CASS LAKE	860		90
League Of Minnesota Cities	705	10.44%	74
CITY OF CEDAR MILLS	705		74 74
League Of Minnesota Cities	254	10.44%	27
CITY OF CENTER CITY	254		27 27
League Of Minnesota Cities	545	10.44%	57
Minnesota Association Of Small Cities	259	100.00%	259
CITY OF CENTERVILLE	804		316
League Of Minnesota Cities	2,030	10.44%	212
	2,030		212

Name of Entity Association Name	Total Dues Paid	Proportion of Dues Used for Lobbying	Total Dues Used for Lobbying
CITY OF CEYLON			
League Of Minnesota Cities	373	10.44%	39
Minnesota Association Of Small Cities	200	100.00%	200
	573		239
CITY OF CHAMPLIN			
Association Of Metropolitan Municipalities	5,465	29.00%	1,585
League Of Minnesota Cities	11,188	10.44%	1,168
North Metro Mayors Association	10,158	11.23%	1,141
·	26,811		3,894
CITY OF CHANDLER	,		,
League Of Minnesota Cities	281	10.44%	29
Dougle of Himnesota Ottos	281	10.1170	29
CITY OF CHANHASSEN			_,
Association Of Metropolitan Municipalities	4,700	29.00%	1,363
League Of Minnesota Cities	10,315	10.44%	1,077
Suburban Transit Association	3,476	75.00%	2,607
OWO WITCH THE THE TENTON TO THE TENTON THE TENTON TO THE T	18,491	72.0070	5,047
CITY OF CHASKA	10,171		2,017
Association Of Metropolitan Municipalities	4,211	29.00%	1,221
League Of Minnesota Cities	8,923	10.44%	932
Suburban Transit Association	3,072	75.00%	2,304
Suburban Hansit Association	16,206	73.0070	4,457
CITY OF CHATFIELD	10,200		1,137
League Of Minnesota Cities	1,736	10.44%	181
Minnesota Association Of Small Cities	755	100.00%	755
Willinesota Association of Small Cities	2,491	100.0070	936
CITY OF CHICKAMAW BEACH	2,471		750
League Of Minnesota Cities	254	10.44%	27
League Of Willinesota Cities	254 254	10.44%	27
CITY OF CHICAGO CITY	234		21
CITY OF CHISAGO CITY	1 702	10 440/	170
League Of Minnesota Cities	1,703	10.44%	178
Minnesota Association Of Small Cities	725 2,428	100.00%	725 903
CITY OF CHICHOLM	2,420		903
CITY OF CHISHOLM	(110	20.000/	1 224
Coalition Of Greater Minnesota Cities	6,118	20.00%	1,224
League Of Minnesota Cities Page Association Of Manicipalities & Schools	3,492	10.44%	365
Range Association Of Municipalities & Schools	426	50.00%	213
CITY OF CHOKIO	10,036		1,801
	420	10.44%	15
League Of Minnesota Cities Minnesota Association Of Small Cities	430 223	10.44%	45 223
IVIIIIICSULA ASSOCIATION OT SIMAN CITICS	653	100.0070	268
CITY OF CIRCLE PINES	033		200
	1 (40	20.000/	470
Association Of Metropolitan Municipalities	1,648	29.00%	478

Name of Entity Association Name	Total Dues Paid	Proportion of Dues Used for Lobbying	Total Dues Used for Lobbying
League Of Minnesota Cities	3,301	10.44%	345
North Metro Mayors Association	2,233	11.23%	251
North Metro I35W Corridor Coalition	2,311	3.11%	72
	9,493		1,145
CITY OF CLARA CITY			
League Of Minnesota Cities	968	10.44%	101
Minnesota Association Of Small Cities	444	100.00%	444
	1,412		545
CITY OF CLAREMONT			
League Of Minnesota Cities	444	10.44%	46
Minnesota Association Of Small Cities	226	100.00%	226
CHEN OF CLAPSON	670		272
CITY OF CLARISSA	510	10.440/	- 4
League Of Minnesota Cities	518	10.44%	54
Minnesota Association Of Small Cities	252 770	100.00%	252 306
CITY OF CLARKFIELD	770		300
	740	10 440/	77
League Of Minnesota Cities Minnesota Association Of Small Cities	740 336	10.44% 100.00%	77 226
Minnesota Association Of Small Cities	1,076	100.00%	336 414
CITY OF CLARKS GROVE	1,070		414
League Of Minnesota Cities	545	10.44%	57
Minnesota Association Of Small Cities	263	100.44 / 6	263
Willingsota Association of Sman Cities	808	100.0070	320
CITY OF CLEAR LAKE	000		020
League Of Minnesota Cities	318	10.44%	33
League of Willinesota Cities	318	10.4470	33
CITY OF CLEARBROOK	010		
League Of Minnesota Cities	462	10.44%	48
Minnesota Association Of Small Cities	233	100.00%	233
	695		281
CITY OF CLEARWATER			
League Of Minnesota Cities	647	10.44%	68
Minnesota Association Of Small Cities	288	100.00%	288
	935		355
CITY OF CLEMENTS			
League Of Minnesota Cities	254	10.44%	27
	254		27 27
CITY OF CLEVELAND			
League Of Minnesota Cities	594	10.44%	62
Minnesota Association Of Small Cities	280	100.00%	280
	874		342

Name of Entity Association Name	Total Dues Paid	Proportion of Dues Used for Lobbying	Total Dues Used for Lobbying
CITY OF CLIMAX			
League Of Minnesota Cities	263	10.44%	27 27
	263		27
CITY OF CLINTON			
League Of Minnesota Cities	434	10.44%	45
Minnesota Association Of Small Cities	227	100.00%	227 272
CITY OF CLONTARF	661		212
League Of Minnesota Cities	254	10.44%	27
Minnesota Association Of Small Cities	135	100.44%	135
Willingsom Association of Silian Cities	389	100.0070	161
CITY OF CLOQUET			
League Of Minnesota Cities	6,757	10.44%	705
	6,757		705
CITY OF COATES			
League Of Minnesota Cities	254	10.44%	27
Minnesota Association Of Small Cities	139	100.00%	139
	393		166
CITY OF COHASSET			
Coalition Of Utility Cities	15,418	19.00%	2,929
League Of Minnesota Cities	1,691 17,109	10.44%	177 3,106
CITY OF COKATO	17,109		3,100
League Of Minnesota Cities	1,768	10.44%	185
Minnesota Association Of Small Cities	779	100.00%	779
THIMICOUNT ISSOCIATION OF SHIMIN OFFICE	2,547	100.0070	963
CITY OF COLD SPRING	,		
League Of Minnesota Cities	2,110	10.44%	220
Minnesota Association Of Small Cities	892	100.00%	892
	3,002		1,112
CITY OF COLERAINE			
League Of Minnesota Cities	807	10.44%	84
Range Association Of Municipalities & Schools	275	50.00%	138
Minnesota Association Of Small Cities	382 1,464	100.00%	382 604
CITY OF COLOGNE	1,707		004
League Of Minnesota Cities	673	10.44%	70
Deagae of Minnesota Ottes	673	10.1170	70
CITY OF COLUMBIA HEIGHTS	2.0		
Association Of Metropolitan Municipalities	5,136	29.00%	1,489
League Of Minnesota Cities	10,288	10.44%	1,074
North Metro Mayors Association	8,619	11.23%	968
	24,043		3,531

Name of Entity Association Name	Total Dues Paid	Proportion of Dues Used for Lobbying	Total Dues Used for Lobbying
CITY OF COMFREY			
League Of Minnesota Cities	342	10.44%	36
Minnesota Association Of Small Cities	200	100.00%	200
	542		236
CITY OF COMSTOCK	254	10.440/	27
League Of Minnesota Cities	254	10.44%	27 27
CITY OF CONCER	254		21
CITY OF CONGER League Of Minnesote Cities	254	10 440/	27
League Of Minnesota Cities	254 254	10.44%	27 27
CITY OF COOK	237		21
League Of Minnesota Cities	537	10.44%	56
Range Association Of Municipalities & Schools	215	50.00%	108
Minnesota Association Of Small Cities	261	100.00%	261
	1,013		425
CITY OF COON RAPIDS			
Association Of Metropolitan Municipalities	10,147	29.00%	2,943
League Of Minnesota Cities	20,442	10.44%	2,134
North Metro Mayors Association	32,839	11.23%	3,688
CITY OF CORCORAN	63,428		8,765
CITY OF CORCORAN	2 005	10 440/	106
League Of Minnesota Cities	3,885 3,885	10.44%	406 406
CITY OF CORRELL	3,003		400
League Of Minnesota Cities	254	10.44%	27
League Of Willinesota Cities	254	10.44/0	27 27
CITY OF COSMOS	201		-,
League Of Minnesota Cities	482	10.44%	50
Minnesota Association Of Small Cities	242	100.00%	242
	724		293
CITY OF COTTAGE GROVE			
Association Of Metropolitan Municipalities	6,851	29.00%	1,987
League Of Minnesota Cities	14,061	10.44%	1,468
	20,912		3,455
CITY OF COTTONWOOD	006	10.440/	0.4
League Of Minnesota Cities	806	10.44%	84
Minnesota Association Of Small Cities	381	100.00%	381 465
CITY OF COURTLAND	1,187		405
Highway 14 Partnership	375	32.00%	120
League Of Minnesota Cities	406	10.44%	42
Minnesota Association Of Small Cities	211	100.00%	211
	992	100.0070	373

Name of Entity Association Name	Total Dues Paid	Proportion of Dues Used for Lobbying	Total Dues Used for Lobbying
CITY OF CROMWELL			
League Of Minnesota Cities	254	10.44%	27
Minnesota Association Of Small Cities	146	100.00%	146
	400		172
CITY OF CROOKSTON			
Coalition Of Greater Minnesota Cities	9,137	20.00%	1,827
Minnesota Environmental Science And Economic Review Bd.	2,010	1.70%	34
League Of Minnesota Cities	5,203	10.44%	543
	16,350		2,405
CITY OF CROSBY			_,
League Of Minnesota Cities	1,524	10.44%	159
League of Minnesota Cities	1,524	10.4470	159
CITY OF CROSSLAKE	1,524		137
League Of Minnesota Cities	1,164	10.44%	122
Minnesota Association Of Small Cities	497	100.00%	497
Willingsota Association of Smail Cities	1,661	100.0070	618
CITY OF CRYSTAL	1,001		010
	6 104	20.000/	1.706
Association Of Metropolitan Municipalities	6,194	29.00%	1,796
League Of Minnesota Cities	11,933	10.44%	1,246
North Metro Mayors Association	11,458 29,585	11.23%	1,287 4,329
CITY OF CURRIE	29,505		4,329
CITY OF CURRIE	27.5	10 440/	20
League Of Minnesota Cities	275	10.44%	29 29
CHEN OF CHANA	275		29
CITY OF CUYUNA		40.440/	
League Of Minnesota Cities	254	10.44%	27
Minnesota Association Of Small Cities	149	100.00%	149
	403		175
CITY OF CYRUS			
League Of Minnesota Cities	306	10.44%	32 32
	306		32
CITY OF DAKOTA			
League Of Minnesota Cities	329	10.44%	34 34
	329		34
CITY OF DALTON			
League Of Minnesota Cities	254	10.44%	27
Minnesota Association Of Small Cities	154	100.00%	154
	408		180
CITY OF DANUBE			
League Of Minnesota Cities	460	10.44%	48
Minnesota Association Of Small Cities	232	100.00%	232
	692		280
CITY OF DANVERS	-		
League Of Minnesota Cities	254	10.44%	27
Lougue of Minimotom Cities	23-1	10. IT/U	21

Name of Entity Association Name	Total Dues Paid	Proportion of Dues Used for Lobbying	Total Dues Used for Lobbying
Minnesota Association Of Small Cities	120	100.00%	120
CITY OF DARFUR	374		147
League Of Minnesota Cities	254	10.44%	27 27
CITY OF DARWIN	254		27
League Of Minnesota Cities	254	10.44%	27
Dougae of Minnesota Cities	254	10.1170	27
CITY OF DASSEL			
League Of Minnesota Cities	852	10.44%	89
Minnesota Association Of Small Cities	399	100.00%	399
CITY OF DAWSON	1,251		488
League Of Minnesota Cities	1,138	10.44%	119
Minnesota Association Of Small Cities	510	100.00%	510
	1,648		629
CITY OF DAYTON			
League Of Minnesota Cities North Metro Mayors Association	3,542 2,233	10.44% 11.23%	370 251
North Metro Mayors Association	5,775	11.2370	621
CITY OF DEEPHAVEN	3,773		021
Association Of Metropolitan Municipalities	1,288	29.00%	374
League Of Minnesota Cities	2,577	10.44%	269
CITY OF DEER CREEK	3,865		643
League Of Minnesota Cities	292	10.44%	30
League Of Willinesota Cities	292	10.4470	30
CITY OF DEER RIVER			
League Of Minnesota Cities	657	10.44%	69
Minnesota Association Of Small Cities	303	100.00%	303
CITY OF DEERWOOD	960		371
League Of Minnesota Cities	443	10.44%	46
League Of Willinesota Cities	443	10.4470	46
CITY OF DEGRAFF			
League Of Minnesota Cities	254	10.44%	27
Minnesota Association Of Small Cities	128	100.00%	128
CITY OF DELANO	382		155
League Of Minnesota Cities	2,432	10.44%	254
Minnesota Association Of Small Cities	1,000	100.00%	1,000
	3,432		1,254

Name of Entity Association Name	Total Dues Paid	Proportion of Dues Used for Lobbying	Total Dues Used for Lobbying
CITY OF DELAVAN			
League Of Minnesota Cities	254	10.44%	27 27
	254		27
CITY OF DELHI			
League Of Minnesota Cities	254	10.44%	27 27
CUTY OF DELL WOOD	254		27
CITY OF DELLWOOD	720	10.440/	77
League Of Minnesota Cities	738 738	10.44%	77 77
CITY OF DENHAM	730		7.7
League Of Minnesota Cities	254	10.44%	27
League of Minnesota Cities	254	10.11/0	27 27
CITY OF DENNISON			
League Of Minnesota Cities	254	10.44%	27
Minnesota Association Of Small Cities	132	100.00%	132
	386		159
CITY OF DENT			
League Of Minnesota Cities	254	10.44%	27
Minnesota Association Of Small Cities	144 398	100.00%	144 170
CITY OF DETROIT LAKES	390		170
Coalition Of Greater Minnesota Cities	9,326	20.00%	1,865
Minnesota Environmental Science And Economic Review Bd.	2,097	1.70%	36
League Of Minnesota Cities	4,778	10.44%	499
Higher Education Cities Partnership	10,000	5.00%	500
	26,201		2,900
CITY OF DEXTER			
League Of Minnesota Cities	297	10.44%	31
	297		31
CITY OF DILWORTH	2 120	10.440/	222
League Of Minnesota Cities Minnesota Association Of Small Cities	2,129 911	10.44% 100.00%	222 911
Minnesota Association Of Small Cities	3,040	100.0076	1,133
CITY OF DODGE CENTER	3,040		1,133
Highway 14 Partnership	375	32.00%	120
League Of Minnesota Cities	1,536	10.44%	160
Minnesota Association Of Small Cities	693	100.00%	693
	2,604		973
CITY OF DONNELLY			
League Of Minnesota Cities	254	10.44%	27 27
	254		27
CITY OF DORAN	~ ·	10.440	
League Of Minnesota Cities	254	10.44%	27
	254		27

Name of Entity Association Name	Total Dues Paid	Proportion of Dues Used for Lobbying	Total Dues Used for Lobbying
CITY OF DOVER			
League Of Minnesota Cities	393	10.44%	41 41
	393		41
CITY OF DOVRAY			
League Of Minnesota Cities	254	10.44%	27 27
	254		27
CITY OF DULUTH			
League Of Minnesota Cities	22,237	10.44%	2,322
	22,237		2,322
CITY OF DUMONT			
League Of Minnesota Cities	254	10.44%	27
	254		27
CITY OF DUNDAS			
League Of Minnesota Cities	481	10.44%	50
Minnesota Association Of Small Cities	220	100.00%	220
	701		270
CITY OF DUNDEE			
League Of Minnesota Cities	254	10.44%	27
Minnesota Association Of Small Cities	119	100.00%	119
	373		146
CITY OF DUNNELL			
League Of Minnesota Cities	254	10.44%	27
Minnesota Association Of Small Cities	147	100.00%	147
	401		174
CITY OF EAGAN		• • • • • • •	• • • •
Association Of Metropolitan Municipalities	10,035	29.00%	2,910
League Of Minnesota Cities	20,332	10.44%	2,123
Municipal Legislative Commission	11,500	70.00%	8,050
Suburban Transit Association	8,500 50.3 (7	75.00%	6,375
CITY OF EAGLE BEND	50,367		19,458
	115	10 440/	16
League Of Minnesota Cities Minnesota Association Of Small Cities	445 226	10.44% 100.00%	46 226
Willinesota Association Of Sman Cities	671	100.00%	273
CITY OF EAGLE LAKE	0/1		213
	1 210	10 440/	120
League Of Minnesota Cities	1,319 1,319	10.44%	138 138
CITY OF EAST BETHEL	1,319		130
	6.206	10 440/	669
League Of Minnesota Cities	6,396 6,396	10.44%	668 668
CITY OF EAST GRAND FORKS	0,390		uuo
	10.000	20.000/	2.010
Coalition Of Greater Minnesota Cities	10,090	20.00% 10.44%	2,018 550
League Of Minnesota Cities	5,268	10.44%	330

Name of Entity Association Name	Total Dues Paid	Proportion of Dues Used for Lobbying	Total Dues Used for Lobbying
Minnesota Environmental Science And Economic Review Bd.	1,800	1.70%	31
CITY OF EAST GULL LAKE	17,158		2,599
League Of Minnesota Cities Minnesota Association Of Small Cities	699 317	10.44% 100.00%	73 317
Minnesota Association Of Small Cities	1,016	100.00%	390
CITY OF EASTON	1,010		370
League Of Minnesota Cities	254	10.44%	27
Minnesota Association Of Small Cities	157	100.00%	157
CITY OF ECHO	411		184
League Of Minnesota Cities	283	10.44%	30
Minnesota Association Of Small Cities	167	100.00%	167
CITY OF EDEN PRAIRIE	450		197
Association Of Metropolitan Municipalities	9,571	29.00%	2,776
League Of Minnesota Cities	19,589	10.44%	2,776
Municipal Legislative Commission	11,500	70.00%	8,050
Suburban Transit Association	8,500	75.00%	6,375
	49,160		19,246
CITY OF EDEN VALLEY	(22	10.440/	c =
League Of Minnesota Cities	622	10.44%	65
Minnesota Association Of Small Cities	286 908	100.00%	286 351
CITY OF EDGERTON	700		331
League Of Minnesota Cities	844	10.44%	88
Minnesota Association Of Small Cities	396	100.00%	396
	1,240		484
CITY OF EDINA			
Association Of Metropolitan Municipalities	9,292	29.00%	2,695
League Of Minnesota Cities Municipal Legislative Commission	18,653 11,500	10.44% 70.00%	1,947
Wunicipal Legislative Commission	39,445	70.0076	8,050 12,692
CITY OF EFFIE	57,443		12,072
League Of Minnesota Cities	254	10.44%	27
	254		27
CITY OF EITZEN			
League Of Minnesota Cities	254	10.44%	27
Minnesota Association Of Small Cities	155	100.00%	155
CITY OF FLDA	409		181
CITY OF ELBA	254	10 440/	27
League Of Minnesota Cities	254 2 54	10.44%	27 27
	434		41

Name of Entity Association Name	Total Dues Paid	Proportion of Dues Used for Lobbying	Total Dues Used for Lobbying
CITY OF ELBOW LAKE		Lobbying	
League Of Minnesota Cities	875	10.44%	91
	875		91
CITY OF ELGIN			
League Of Minnesota Cities	609	10.44%	64
Minnesota Association Of Small Cities	287	100.00%	287
CITY OF ELIZABETH	896		350
League Of Minnesota Cities	254	10.44%	27
Minnesota Association Of Small Cities	135	100.00%	135
THE STATE OF	389	100.0070	161
CITY OF ELK RIVER			
League Of Minnesota Cities	9,270	10.44%	968
	9,270		968
CITY OF ELKO			
League Of Minnesota Cities	355	10.44%	37
Minnesota Association Of Small Cities	207 562	100.00%	207 244
CITY OF ELKTON	302		244
League Of Minnesota Cities	254	10.44%	27
League of Willinesom Cities	254	10.4470	27
CITY OF ELLENDALE	_		
League Of Minnesota Cities	462	10.44%	48
	462		48
CITY OF ELLSWORTH			
League Of Minnesota Cities	461	10.44%	48
Minnesota Association Of Small Cities	234 695	100.00%	234 282
CITY OF ELMDALE	095		282
League Of Minnesota Cities	254	10.44%	27
League Of Willinesota Cities	254	10.4470	27 27
CITY OF ELMORE	_0.		
League Of Minnesota Cities	549	10.44%	57 57
	549		57
CITY OF ELROSA			
League Of Minnesota Cities	254	10.44%	27 27
CITY OF ELY	254		27
League Of Minnesota Cities	2,675	10.44%	279
Range Association Of Municipalities & Schools	347	50.00%	174
CITY OF ELYSIAN	3,022		453
League Of Minnesota Cities	417	10.44%	44

Name of Entity Association Name	Total Dues Paid	Proportion of Dues Used for Lobbying	Total Dues Used for Lobbying
Minnesota Association Of Small Cities	212	100.00%	212
CITY OF EMILY League Of Minnesota Cities Minnesota Association Of Small Cities	629 636 287	10.44% 100.00%	256 66 287
Willinesota Association of Sman Cities	923	100.0070	353
CITY OF EMMONS League Of Minnesota Cities	377 377	10.44%	39 39
CITY OF ERHARD	311		3)
League Of Minnesota Cities Minnesota Association Of Small Cities	254 137 391	10.44% 100.00%	27 137 164
CITY OF ERSKINE League Of Minnesota Cities Minnesota Association Of Small Cities	370 199	10.44% 100.00%	39 199
CITY OF EVAN League Of Minnesota Cities Minnesota Association Of Small Cities	569 254 116	10.44% 100.00%	237 27 116
CITY OF EVANSVILLE League Of Minnesota Cities Minnesota Association Of Small Cities	370 469 236	10.44% 100.00%	49 236
CITY OF EVELETH League Of Minnesota Cities Range Association Of Municipalities & Schools	705 2,730 347	10.44% 50.00%	285 285 174
CITY OF EXCELSIOR Association Of Metropolitan Municipalities League Of Minnesota Cities	3,077 839 1,683	29.00% 10.44%	243 176
CITY OF EYOTA League Of Minnesota Cities Minnesota Association Of Small Cities	2,522 1,180 544	10.44% 100.00%	123 544
CITY OF FAIRFAX League Of Minnesota Cities Minnesota Association Of Small Cities	1,724 980 445	10.44% 100.00%	102 445
CITY OF FAIRMONT Coalition Of Greater Minnesota Cities Minnesota Environmental Science And Economic Review Bd.	1,425 12,316 3,338	20.00% 1.70%	548 2,463 57

Name of Entity Association Name	Total Dues Paid	Proportion of Dues Used for Lobbying	Total Dues Used for Lobbying
League Of Minnesota Cities	6,799	10.44%	710
CITY OF FALCON HEIGHTS Association Of Metropolitan Municipalities League Of Minnesota Cities	1,832 3,671	29.00% 10.44%	3,230 531 383
	5,503		915
CITY OF FARIBAULT Coalition Of Greater Minnesota Cities Minnesota Environmental Science And Economic Review Bd. League Of Minnesota Cities Higher Education Cities Partnership	22,670 4,570 10,610 2,300	20.00% 1.70% 10.44% 5.00%	4,534 78 1,108 115
Ingher Baseshon Cities I artheremp	40,150	2.0070	5,834
CITY OF FARMINGTON League Of Minnesota Cities Association Of Metropolitan Municipalities	6,782 3,023 9,805	10.44% 29.00%	708 877 1,585
CITY OF FARWELL	- ,)
League Of Minnesota Cities	254	10.44%	27 27
CITY OF FEDERAL DAM League Of Minnesota Cities Minnesota Association Of Small Cities	254 254 124	10.44% 100.00%	27 124
CITY OF FELTON	378		150
League Of Minnesota Cities Minnesota Association Of Small Cities	254 144	10.44% 100.00%	27 144
CITY OF FERGUS FALLS Coalition Of Greater Minnesota Cities	398 15,943	20.00%	171 3,189
Minnesota Environmental Science And Economic Review Bd. League Of Minnesota Cities	3,431 7,767 27,141	1.70% 10.44%	58 811 4,058
CITY OF FERTILE League Of Minnesota Cities Minnesota Association Of Small Cities	662 307	10.44% 100.00%	69 307
CITY OF FIFTY LAKES League Of Minnesota Cities	969 376	10.44%	376 39
	376	20.11/0	39
CITY OF FINLAYSON League Of Minnesota Cities	266	10.44%	28
CITY OF FISHER League Of Minnesota Cities	266 361	10.44%	28 38

Name of Entity Association Name	Total Dues Paid	Proportion of Dues Used for Lobbying	Total Dues Used for Lobbying
Minnesota Association Of Small Cities	196	100.00%	196
CITY OF FLENSBURG League Of Minnesota Cities	557 254	10.44%	233
League Of Minnesota Cities	254	10.44/0	27 27
CITY OF FLOODWOOD			
League Of Minnesota Cities Minnesota Association Of Small Cities	473 236	10.44% 100.00%	49 236
CITY OF FOLEY	709		285
League Of Minnesota Cities Minnesota Association Of Small Cities	1,555 694	10.44% 100.00%	162 694
CHEM OF FOR A DA	2,249		856
CITY OF FORADA League Of Minnesota Cities	254	10.44%	27
League Of Minnesota Cities	254	10.4470	27 27
CITY OF FOREST LAKE			
League Of Minnesota Cities	4,528	10.44%	473
League Of Minnesota Cities	3,996 8,524	10.44%	417 890
CITY OF FORESTON	0,324		070
League Of Minnesota Cities	350	10.44%	37
	350		37
CITY OF FORT RIPLEY	254	10.440/	27
League Of Minnesota Cities	254 254	10.44%	27 27
CITY OF FOSSTON	237		21
League Of Minnesota Cities	1,098	10.44%	115
Minnesota Association Of Small Cities	490	100.00%	490
CITY OF FOUNTAIN	1,588		605
CITY OF FOUNTAIN League Of Minnesota Cities	300	10.44%	31
Minnesota Association Of Small Cities	175	100.00%	175
CITY OF FOXHOME	475		206
League Of Minnesota Cities	254	10.44%	27
Minnesota Association Of Small Cities	133	100.00%	133
CITY OF FRANKLIN	387	10.440	160
League Of Minnesota Cities Minnesota Association Of Small Cities	427 219	10.44%	45 210
Minnesota Association Of Small Cities	646	100.00%	219 263
CITY OF FRAZEE League Of Minnesota Cities	924	10.44%	96

Name of Entity Association Name	Total Dues Paid	Proportion of Dues Used for	Total Dues Used for
		Lobbying	Lobbying
Minnesota Association Of Small Cities	423 1,347	100.00%	423 519
CITY OF FREEBORN	1,347		319
League Of Minnesota Cities	285	10.44%	30
League Of Millinesota Cities	285	10.44 / 0	30
CITY OF FREEPORT	203		20
League Of Minnesota Cities	468	10.44%	49
Minnesota Association Of Small Cities	235	100.00%	235
	703		284
CITY OF FRIDLEY			
Association Of Metropolitan Municipalities	6,856	29.00%	1,988
League Of Minnesota Cities	13,345	10.44%	1,393
	20,201		3,381
CITY OF FROST	• • •	40.440/	
League Of Minnesota Cities	254	10.44%	27
Minnesota Association Of Small Cities	153 407	100.00%	153 179
CITY OF FULDA	407		1/9
League Of Minnesota Cities	930	10.44%	97
Minnesota Association Of Small Cities	430	100.00%	430
Timilesom rissociation of sinan Otics	1,360	100.0070	527
CITY OF GARFIELD	_,= -,=		
League Of Minnesota Cities	270	10.44%	28
	270		28
CITY OF GARRISON			
League Of Minnesota Cities	254	10.44%	27
Minnesota Association Of Small Cities	130	100.00%	130
	384		156
CITY OF GARVIN	254	10 440/	27
League Of Minnesota Cities	<u>254</u>	10.44%	27 27
CITY OF GARY	254		21
League Of Minnesota Cities	254	10.44%	27
Minnesota Association Of Small Cities	143	100.4476	143
Willingsom Association of Sman Cities	397	100.0070	169
CITY OF GAYLORD	571		107
League Of Minnesota Cities	1,491	10.44%	156
Minnesota Association Of Small Cities	681	100.00%	681
	2,172		837
CITY OF GEM LAKE			
League Of Minnesota Cities	396	10.44%	41
	396		41

Name of Entity Association Name	Total Dues Paid	Proportion of Dues Used for Lobbying	Total Dues Used for Lobbying
CITY OF GENEVA			
League Of Minnesota Cities	390	10.44%	41
	390		41 41
CITY OF GENOLA			
League Of Minnesota Cities	254	10.44%	27
	254		27 27
CITY OF GHENT			
League Of Minnesota Cities	299	10.44%	31
Minnesota Association Of Small Cities	173	100.00%	173
	472		204
CITY OF GIBBON			
League Of Minnesota Cities	593	10.44%	62
	593		62 62
CITY OF GILBERT			
League Of Minnesota Cities	1,359	10.44%	142
Range Association Of Municipalities & Schools	347	50.00%	174
Minnesota Association Of Small Cities	586	100.00%	586
	2,292		901
CITY OF GILMAN			
League Of Minnesota Cities	254	10.44%	27
	254		27
CITY OF GLENCOE			
Coalition Of Greater Minnesota Cities	6,306	20.00%	1,261
League Of Minnesota Cities	3,657	10.44%	382
	9,963		1,643
CITY OF GLENVILLE			
League Of Minnesota Cities	615	10.44%	64
	615		64
CITY OF GLENWOOD			
League Of Minnesota Cities	1,875	10.44%	196
	1,875		196
CITY OF GLYNDON	,		
League Of Minnesota Cities	728	10.44%	76
Minnesota Association Of Small Cities	328	100.00%	328
	1,056		404
CITY OF GOLDEN VALLEY	,		
Association Of Metropolitan Municipalities	5,803	29.00%	1,683
League Of Minnesota Cities	11,186	10.44%	1,168
	16,989		2,851
CITY OF GONVICK	Ź		ŕ
League Of Minnesota Cities	282	10.44%	29
	282		29
CITY OF GOOD THUNDER	_		
League Of Minnesota Cities	483	10.44%	50
	105	20.11/0	20

Name of Entity Association Name	Total Dues Paid	Proportion of Dues Used for Lobbying	Total Dues Used for Lobbying
Minnesota Association Of Small Cities	240	100.00%	240
CITY OF GOODHUE League Of Minnesota Cities	723 557	10.44%	291 58 58
	557		58
CITY OF GOODRIDGE	254	10.440/	25
League Of Minnesota Cities	254 254	10.44%	27 27
CITY OF GOODVIEW	234		21
Coalition Of Greater Minnesota Cities League Of Minnesota Cities	4,385 2,388	20.00% 10.44%	877 249
	6,773		1,126
CITY OF GRACEVILLE League Of Minnesota Cities Minnesota Association Of Small Cities	522 255	10.44% 100.00%	54 255
Willinesota Association Of Silian Cities	<u> </u>	100.0076	310
CITY OF GRANADA	, , ,		
League Of Minnesota Cities	337	10.44%	35
	337		35
CITY OF GRAND MARAIS			
League Of Minnesota Cities	921 275	10.44%	96 120
Range Association Of Municipalities & Schools Minnesota Association Of Small Cities	424	50.00% 100.00%	138 424
Willinesota Association of Sman Cities	1,620	100.0070	657
CITY OF GRAND MEADOW	1,020		00.
League Of Minnesota Cities	753	10.44%	79
Minnesota Association Of Small Cities	339	100.00%	339
CITY OF GRAND RAPIDS	1,092		417
Coalition Of Greater Minnesota Cities	9,495	20.00%	1,899
League Of Minnesota Cities	5,507	10.44%	575
Range Association Of Municipalities & Schools	426	50.00%	213
Minnesota Environmental Science And Economic Review Bd.	1,454 16,882	1.70%	25 2,712
CITY OF GRANITE FALLS	,		
Coalition Of Greater Minnesota Cities	4,098	20.00%	820
Coalition Of Utility Cities League Of Minnesota Cities	1,843 2,182	19.00% 10.44%	350 228
League Of Minnesota Cities	8,123	10.44/0	1,398
CITY OF GRANT	~, 		±, = > 0
League Of Minnesota Cities	2,932	10.44%	306
	2,932		306

Name of Entity Association Name	Total Dues Paid	Proportion of Dues Used for Lobbying	Total Dues Used for Lobbying
CITY OF GRASSTON			
League Of Minnesota Cities	254	10.44%	27 27
	254		27
CITY OF GREEN ISLE			
League Of Minnesota Cities	304	10.44%	32
Minnesota Association Of Small Cities	167 471	100.00%	167 199
CITY OF GREENBUSH	4/1		199
League Of Minnesota Cities	646	10.44%	67
League Of Willinesota Cities	646	10.4470	67
CITY OF GREENFIELD	0.10		V .
League Of Minnesota Cities	1,402	10.44%	146
Minnesota Association Of Small Cities	570	100.00%	570
	1,972		716
CITY OF GREENWALD			
League Of Minnesota Cities	254	10.44%	<u>27</u>
CITY OF ODEENWOOD	254		27
CITY OF GREENWOOD	560	10 440/	5 0
League Of Minnesota Cities	560 560	10.44%	58 58
CITY OF GREY EAGLE	300		30
League Of Minnesota Cities	328	10.44%	34
Dougle of Himnesom Chres	328	10.1170	34 34
CITY OF GROVE CITY			
League Of Minnesota Cities	489	10.44%	51
Minnesota Association Of Small Cities	242	100.00%	242
	731		294
CITY OF GRYGLA	254	10 440/	27
League Of Minnesota Cities Minnesota Association Of Small Cities	254 154	10.44%	27 154
Minnesota Association Of Small Cities	408	100.00%	154 180
CITY OF GULLY	400		100
League Of Minnesota Cities	254	10.44%	27
Dougle of Himnesom Chres	254	10.1170	27
CITY OF HACKENSACK			
League Of Minnesota Cities	261	10.44%	27
Minnesota Association Of Small Cities	167	100.00%	167
	428		194
CITY OF HADLEY	115	100.000/	115
Minnesota Association Of Small Cities	115 115	100.00%	115 115
CITY OF HALLOCK	115		115
League Of Minnesota Cities	930	10.44%	97
League Of Minnesota Cities	930	10.44/0	97
	200		71

Name of Entity Association Name	Total Dues Paid	Proportion of Dues Used for Lobbying	Total Dues Used for Lobbying
CITY OF HALSTAD			
League Of Minnesota Cities	506	10.44%	53 53
	506		53
CITY OF HAM LAKE	7.200	10 440/	772
League Of Minnesota Cities	7,390 7,390	10.44%	772 772
CITY OF HAMBURG	7,390		112
League Of Minnesota Cities	450	10.44%	47
Minnesota Association Of Small Cities	226	100.00%	226
	676		273
CITY OF HAMMOND			
League Of Minnesota Cities	254	10.44%	27
Minnesota Association Of Small Cities	153 407	100.00%	153 179
CITY OF HAMPTON	407		179
League Of Minnesota Cities	406	10.44%	42
Minnesota Association Of Small Cities	206	100.00%	206
	612		248
CITY OF HANCOCK			
League Of Minnesota Cities	572	10.44%	60
Minnesota Association Of Small Cities	287	100.00%	287
CITY OF HANLEY FALLS	859		347
League Of Minnesota Cities	254	10.44%	27
League Of Willinesota Cities	254	10.44/0	27 27
CITY OF HANOVER			_,
League Of Minnesota Cities	951	10.44%	99
Minnesota Association Of Small Cities	433	100.00%	433
	1,384		533
CITY OF HANSKA	206	10 440/	40
League Of Minnesota Cities Minnesota Association Of Small Cities	386 204	10.44% 100.00%	40 204
Willingsota Association of Sman Cities	590	100.0070	244
CITY OF HARDWICK			
League Of Minnesota Cities	254	10.44%	27
	254		27
CITY OF HARMONY			
League Of Minnesota Cities	831	10.44%	87
Minnesota Association Of Small Cities	392 1,223	100.00%	392 479
CITY OF HARRIS	1,223		4/9
League Of Minnesota Cities	832	10.44%	87
Minnesota Association Of Small Cities	385	100.00%	385
	1,217		472

Name of Entity Association Name	Total Dues Paid	Proportion of Dues Used for Lobbying	Total Dues Used for Lobbying
CITY OF HARTLAND			
League Of Minnesota Cities	286	10.44%	30
	286		30
CITY OF HASTINGS			
Association Of Metropolitan Municipalities	4,782	29.00%	1,387
League Of Minnesota Cities	9,969	10.44%	1,041
	14,751		2,428
CITY OF HATFIELD			
League Of Minnesota Cities	254	10.44%	27 27
	254		27
CITY OF HAWLEY			
League Of Minnesota Cities	1,273	10.44%	133
Minnesota Association Of Small Cities	549	100.00%	549
	1,822		682
CITY OF HAYFIELD			
League Of Minnesota Cities	974	10.44%	102
Minnesota Association Of Small Cities	443	100.00%	443
	1,417		545
CITY OF HAYWARD			
League Of Minnesota Cities	254	10.44%	27 27
	254		27
CITY OF HAZEL RUN			
League Of Minnesota Cities	254	10.44%	27 27
	254		27
CITY OF HECTOR			
League Of Minnesota Cities	862	10.44%	90
Minnesota Association Of Small Cities	402	100.00%	402
	1,264		492
CITY OF HEIDELBERG			
League Of Minnesota Cities	254	10.44%	27
	254		27
CITY OF HENDERSON			
League Of Minnesota Cities	670	10.44%	70
Minnesota Association Of Small Cities	307	100.00%	307
	977		377
CITY OF HENDRICKS			
League Of Minnesota Cities	544	10.44%	57 57
	544		5 7
CITY OF HENDRUM			
League Of Minnesota Cities	291	10.44%	30
Minnesota Association Of Small Cities	168	100.00%	168
CHEV. OF HENDING	459		199
CITY OF HENNING		10.4407	~ -
League Of Minnesota Cities	618	10.44%	65

Name of Entity Association Name	Total Dues Paid	Proportion of Dues Used for Lobbying	Total Dues Used for Lobbying
Minnesota Association Of Small Cities	290	100.00%	290
CITY OF HENRIETTE League Of Minnesota Cities	908 254	10.44%	355 27
Minnesota Association Of Small Cities	114	10.44%	114
CITY OF HERMAN	368	100.0070	141
League Of Minnesota Cities	410	10.44%	43
CITY OF HERMANTOWN	410		43
Coalition Of Greater Minnesota Cities	8,211	20.00%	1,642
League Of Minnesota Cities	4,729 12,940	10.44%	2,136
CITY OF HERON LAKE	12,510		2,100
League Of Minnesota Cities	600	10.44%	63
CITY OF HEWITT	600		63
League Of Minnesota Cities	265	10.44%	28
CITY OF HIBBING League Of Minnesota Cities	265 9,799	10.44%	28 1,023
Range Association Of Municipalities & Schools	580	50.00%	290
CITY OF HILL CITY League Of Minnesota Cities	10,379 440	10.44%	1,313 46
Minnesota Association Of Small Cities	223	100.4476	223
CITY OF HILLMAN	663		269
Minnesota Association Of Small Cities	106	100.00%	106
CITY OF HILLS	106		106
League Of Minnesota Cities	504	10.44%	53
Minnesota Association Of Small Cities	247 751	100.00%	247 300
CITY OF HILLTOP		10.440/	
League Of Minnesota Cities Minnesota Association Of Small Cities	623 287	10.44% 100.00%	65 287
CITY OF HINCKLEY	910	100.0070	352
League Of Minnesota Cities	873	10.44%	91
Minnesota Association Of Small Cities	406 1,279	100.00%	406 497

Name of Entity Association Name	Total Dues Paid	Proportion of Dues Used for Lobbying	Total Dues Used for Lobbying
CITY OF HITTERDAL			
League Of Minnesota Cities	254	10.44%	27 27
CITY OF HOFFMAN	254		27
League Of Minnesota Cities	518	10.44%	54
Minnesota Association Of Small Cities	253	100.00%	253
CITY OF HOKAH	771		307
League Of Minnesota Cities	557	10.44%	58
Minnesota Association Of Small Cities	268	100.00%	268
CITY OF HOLDINGFORD	825		327
League Of Minnesota Cities	518	10.44%	54
Minnesota Association Of Small Cities	253	100.00%	253
CITY OF HOLLAND	771		307
League Of Minnesota Cities	254	10.44%	27
CITY OF HOLLANDALE	254		27
League Of Minnesota Cities	273	10.44%	29
Minnesota Association Of Small Cities	163	100.00%	163
	436		192
CITY OF HOLLOWAY			
League Of Minnesota Cities	254	10.44%	27
Minnesota Association Of Small Cities	124	100.00%	124
CITY OF HOLT	378		150
Minnesota Association Of Small Cities	121	100.00%	121
CITY OF HOPKINS	121		121
Association Of Metropolitan Municipalities	4,663	29.00%	1,352
League Of Minnesota Cities	9,510	10.44%	993
CITY OF HOUSTON	14,173		2,345
League Of Minnesota Cities	753	10.44%	79
Minnesota Association Of Small Cities	366	100.00%	366
CITY OF HOWARD LAKE	1,119		444
League Of Minnesota Cities	1,280	10.44%	134
Minnesota Association Of Small Cities	551	100.00%	551
CITY OF HOYT LAKES	1,831		684
Coalition Of Utility Cities	2,656	19.00%	505
League Of Minnesota Cities	1,623	10.44%	169

Name of Entity Association Name	Total Dues Paid	Proportion of Dues Used for Lobbying	Total Dues Used for Lobbying
Range Association Of Municipalities & Schools	347	50.00%	174
Minnesota Association Of Small Cities	731 5 257	100.00%	731
CITY OF HUGO	5,357		1,579
League Of Minnesota Cities	3,970	10.44%	414
Beagae of Minnesota Cities	3,970	10.1170	414
CITY OF HUMBOLDT	,		
League Of Minnesota Cities	254	10.44%	27
Minnesota Association Of Small Cities	116	100.00%	116
CITY OF HUTCHINSON	370		143
League Of Minnesota Cities	7,754	10.44%	810
League Of Minnesota Cities	7,754	10.44/0	810
CITY OF IHLEN	, -		
League Of Minnesota Cities	254	10.44%	27
Minnesota Association Of Small Cities	118	100.00%	118
CUEV OF INDEPENDENCE	372		144
CITY OF INDEPENDENCE	1 000	29.00%	210
Association Of Metropolitan Municipalities League Of Minnesota Cities	1,098 2,299	10.44%	318 240
League Of Minnesota Cities	3,397	10.4470	558
CITY OF INTERNATIONAL FALLS	- /		
Coalition Of Greater Minnesota Cities	9,706	20.00%	1,941
League Of Minnesota Cities	4,906	10.44%	512
Highway 53 Taskforce	2,000	100.00%	2,000
CITY OF INVER GROVE HEIGHTS	16,612		4,453
Association Of Metropolitan Municipalities	6,543	29.00%	1,897
League Of Minnesota Cities	13,829	10.44%	1,444
	20,372		3,341
CITY OF IRON JUNCTION			
League Of Minnesota Cities	254	10.44%	27 27
CITY OF IDONATON	254		27
CITY OF IRONTON League Of Minnesota Cities	462	10.44%	48
Minnesota Association Of Small Cities	235	100.44%	235
Triminesom respondencia of Smain Cities	697	100.0070	283
CITY OF ISANTI			
League Of Minnesota Cities	1,525	10.44%	159
Minnesota Association Of Small Cities	631	100.00%	631
CUTY OF ICLE	2,156		790
CITY OF ISLE League Of Minnesete Cities	520	10 440/	55
League Of Minnesota Cities	529 529	10.44%	55 55
	34)		33

CITY OF IVANHOE League Of Minnesota Cities 572 10.44% 60 Minnesota Association Of Small Cities 273 100.00% 273 303 303 303 303 303 303 303 303 303 303 303 303 303 303 303 303 303 303 303 303 303 303 303 303 303 303 303 303 303 303 303 303 303 303 303 303 303 303 303 303 303 303 303 303 303 303 303 303 303 303 303 303 303 303 303 303 303 303 303 303 303 303 303 303 303 303 303 303 303 303 303 303 303 303 303 303 303 303 303 303 303 303 303 303 303 303 303 303 303 303 303 303 303 303 303 303 303 303 303 303 303 303 303 303 303 303 303 303 303 303 303 303 303 303 303 303 303 303 303 303 303 303 303 303 303 303 303 303 303 303 303 303 303 303 303 303 303 303 303 303 303 303 303 303 303 303 303 303 303 303 303 303 303 303 303 303 303 303 303 303 303 303 303 303 303 303 303 303 303 303 303 303 303 303 303 303 303 303 303 303 303 303 303 303 303 303 303 303 303 303 303 303 303 303 303 303 303 303 303 303 303 303 303 303 303 303 303 303 303 303 303 303 303 303 303 303 303 303 303 303 303 303 303 303 303 303 303 303 303 303 303 303 303 303 303 303 303 303 303 303 303 303 303 303 303 303 303 303 303 303 303 303 303 303 303 303 303 303 303 303 303 303 303 303 303 303 303 303 303 303 303 303 303 303 303 303 303 303 303 303 303 303 303 303 303 303 303 303 303 303 303 303 303 303 303 303 303 303 303 303 303 303 303 303 303 303 303 303 303 303 303 303 303 303 303 303 303 303 303 3	Name of Entity Association Name	Total Dues Paid	Proportion of Dues Used for Lobbying	Total Dues Used for Lobbying
Minnesota Association Of Small Cities 273 100.00% 273 333 CITY OF JACKSON League Of Minnesota Cities 2,459 10.44% 257 CITY OF JANESVILLE Highway 14 Partnership 375 32.00% 120 155 League Of Minnesota Cities 1,482 10.44% 155 League Of Minnesota Cities 486 10.44% 51 10.00% 242 100.00% 242 100.00% 242 100.00% 242 100.00% 242 100.00% 242 100.00% 242 100.00% 242 100.00% 242 100.00% 242 100.00% 242 100.00% 243 100.00% 244 100.00% 244 100.00% 244 100.00% 244 100.00% 244 100.00% 244 100.00% 244 100.00% 244 100.00% 244 100.00% 244 100.00% 244 100.00% 244 100.00% 244 100.00% 244 100.00% 244 100.00% 244 100.00% 244 100.00% 244 100.00% 244 100.00% 244 100.00% 244 100.00% 244 100.00% 244 100.00% 244 100.00% 244 100.00% 244 100.00% 244 100.00% 244 100.00% 244 100.00% 244 100.00% 244 100.00% 244 100.00% 244 100.00% 244 100.00% 244 100.00% 244 100.00% 244 100.00% 244 100.00% 244 100.00% 244 100.00% 244 100.00% 244 100.00% 244 100.00% 244 100.00% 244 100.00% 244 100.00% 244 100.00% 244 100.00% 244 100.00% 244 100.00% 244 100.00% 244 100.00% 244 100.00% 244 100.00% 244 100.00% 244 100.00% 244 100.00% 244 100.00% 244 100.00% 244 100.00% 244 100.00% 244 100.00% 244 100.00% 244 100.00% 244 100.00% 244 100.00% 244 100.00% 244 100.00% 244 100.00% 244 100.00% 244 100.00% 244 100.00% 244 100.00% 244 100.00% 244 100.00% 244 100.00% 244 100.00% 244 100.00% 244 100.00% 244	CITY OF IVANHOE			
CITY OF JACKSON League Of Minnesota Cities 2,459 10,44% 257 257 2459 257 257 2459 257 257 2459 257 257 2459 257 257 2459 257 257 2459 257 257 2459 257 257 257 257 257 257 257 257 257 257 257 257 257 257 257 257 257 257 257 257 257 257 257 257 257 257 257 257 257 257 257 257 257 257 257 257 257 257 257 257 257 257 257 257 257 257 257 257 257 257 257 257 257 257 257 257 257 257 257 257 257 257 257 257 257 257 257 257 257 257 257 257 257 257 257 257 257 257 257 257 257 257 257 257 257 257 257 257 257 257 257 257 257 257 257 257 257 257 257 257 257 257 257 257 257 257 257 257 257 257 257 257 257 257 257 257 257 257 257 257 257 257 257 257 257 257 257 257 257 257 257 257 257 257 257 257 257 257 257 257 257 257 257 257 257 257 257 257 257 257 257 257 257 257 257 257 257 257 257 257 257 257 257 257 257 257 257 257 257 257 257 257 257 257 257 257 257 257 257 257 257 257 257 257 257 257 257 257 257 257 257 257 257 257 257 257 257 257 257 257 257 257 257 257 257 257 257 257 257 257 257 257 257 257 257 257 257 257 257 257 257 257 257 257 257 257 257 257 257 257 257 257 257 257 257 257 257 257 257 257 257 257 257 257 257 257 257 257 257 257 257 257 257 257 257 257 257 257 257 257 257 257 257 257 257 257 257 257 257 257 257 257 257 257 257 257 257 257 257 257 257 257 257 257 257 257 257 257 257 257 257 257 257 257 257 257 257 257 257 257 257 257 257 257 257 257 257 257	League Of Minnesota Cities	572	10.44%	60
CITY OF JACKSON League Of Minnesota Cities 2,459 10,44% 257 2,459 257 2,459 257 2,459 257 2,459 2,459 2,459 2,459 2,459 2,459 2,459 2,459 2,459 2,459 2,459 2,459 2,459 2,459 2,459 2,459 2,459 2,459 2,459 2,459 2,459 2,459 2,459 2,459 2,459 2,459 2,459 2,459 2,459 2,459 2,459 2,459 2,459 2,459 2,459 2,459 2,459 2,459 2,459 2,459 2,459 2,459 2,459 2,459 2,459 2,459 2,459 2,459 2,459 2,459 2,459 2,459 2,459 2,459 2,459 2,459 2,459 2,459 2,459 2,459 2,459 2,459 2,459 2,459 2,459 2,459 2,459 2,459 2,459 2,459 2,459 2,459 2,459 2,459 2,459 2,459 2,459 2,459 2,459 2,459 2,459 2,459 2,459 2,459 2,459 2,459 2,459 2,459 2,459 2,459 2,459 2,459 2,459 2,459 2,459 2,459 2,459 2,459 2,459 2,459 2,459 2,459 2,459 2,459 2,459 2,459 2,459 2,459 2,459 2,459 2,459 2,459 2,459 2,459 2,459 2,459 2,459 2,459 2,459 2,459 2,459 2,459 2,459 2,459 2,459 2,459 2,459 2,459 2,459 2,459 2,459 2,459 2,459 2,459 2,459 2,459 2,459 2,459 2,459 2,459 2,459 2,459 2,459 2,459 2,459 2,459 2,459 2,459 2,459 2,459 2,459 2,459 2,459 2,459 2,459 2,459 2,459 2,459 2,459 2,459 2,459 2,459 2,459 2,459 2,459 2,459 2,459 2,459 2,459 2,459 2,459 2,459 2,459 2,459 2,459 2,459 2,459 2,459 2,459 2,459 2,459 2,459 2,459 2,459 2,459 2,459 2,459 2,459 2,459 2,459 2,459 2,459 2,459 2,459 2,459 2,459 2,459 2,459 2,459 2,459 2,459 2,459 2,459 2,459 2,459 2,459 2,459 2,459 2,459 2,459 2,459 2,459 2,459 2,459 2,459 2,459 2,459 2,459 2,459 2,459 2,459 2,459 2,459 2,459 2,459 2,459 2,459 2,459 2,459 2,459 2,459 2,459 2,459 2,459 2,459 2,459 2,459 2,459 2,459 2,459 2,459 2,45	Minnesota Association Of Small Cities		100.00%	
League Of Minnesota Cities		845		333
CITY OF JANESVILLE Highway 14 Partnership 375 32.00% 120 1.482 10.44% 155 1.482 10.44% 155 1.482 10.44% 155 1.482 10.44% 155 1.482 10.44% 155 1.482 10.44% 155 1.482 10.44% 155 1.482 10.44% 155 1.482 10.44% 155 1.482 10.00% 120 1.482 10.00% 120 1.482 10.00% 120 1.482 10.00% 120 1.482 10.00% 120 1.482 10.00% 120 1.482 10.00% 120 1.482 1.482 10.00% 120 1.482 1.482 1.482 1.482 1.484 1.484 1.484 1.484 1.484 1.484 1.484 1.484 1.484 1.484 1.484 1.484 1.484 1.484 1.484 1.484 1.484 1.484 1.484 1.484 1.484 1.484 1.484 1.484 1.484 1.484 1.484 1.484 1.484 1.484 1.484 1.484 1.484 1.484 1.484 1.484 1.484 1.484 1.484 1.484 1.484 1.484 1.484 1.484 1.484 1.484 1.484 1.484 1.484 1.484 1.484 1.484 1.484 1.484 1.484 1.484 1.484 1.484 1.484 1.484 1.484 1.484 1.484 1.484 1.484 1.484 1.484 1.484 1.484 1.484 1.484 1.484 1.484 1.484 1.484 1.484 1.484 1.484 1.484 1.484 1.484 1.484 1.484 1.484 1.484 1.484 1.484 1.484 1.484 1.484 1.484 1.484 1.484 1.484 1.484 1.484 1.484 1.484 1.484 1.484 1.484 1.484 1.484 1.484 1.484 1.484 1.484 1.484 1.484 1.484 1.484 1.484 1.484 1.484 1.484 1.484 1.484 1.484 1.484 1.484 1.484 1.484 1.484 1.484 1.484 1.484 1.484 1.484 1.484 1.484 1.484 1.484 1.484 1.484 1.484 1.484 1.484 1.484 1.484 1.484 1.484 1.484 1.484 1.484 1.484 1.484 1.484 1.484 1.484 1.484 1.484 1.484 1.484 1.484 1.484 1.484 1.484 1.484 1.484 1.484 1.484 1.484 1.484 1.484 1.484 1.484 1.484 1.484 1.484 1.484 1.484 1.484 1.484 1.484 1.484 1.484 1.484 1.484 1.484 1.484 1.484 1.484 1.484 1.484 1.484 1.484 1.484 1.484 1.484 1.484 1.484 1.484 1.484 1.	CITY OF JACKSON			
CITY OF JANESVILLE Highway 14 Partnership 375 32.00% 120 1.482 10.44% 155 1.482 10.44% 155 1.482 10.44% 155 1.482 10.44% 155 1.482 10.44% 155 1.482 10.44% 155 1.482 10.44% 155 1.482 10.44% 155 1.482 10.40% 155 1.482 10.40% 155 1.482 10.00% 155 1.482 10.00% 155 1.482 10.00% 155 1.482 10.00% 155 1.482 10.00% 155 1.482 10.00% 155 1.482 1.482 10.00% 155 1.482 1.482 10.00% 155 1.482 1.482 1.482 1.482 1.482 1.482 1.482 1.482 1.482 1.482 1.482 1.482 1.482 1.482 1.482 1.482 1.482 1.482 1.482 1.482 1.482 1.482 1.482 1.482 1.482 1.482 1.482 1.482 1.482 1.482 1.482 1.482 1.482 1.482 1.482 1.482 1.482 1.482 1.482 1.482 1.482 1.482 1.482 1.482 1.482 1.482 1.482 1.482 1.482 1.482 1.482 1.482 1.482 1.482 1.482 1.482 1.482 1.482 1.482 1.482 1.482 1.482 1.482 1.482 1.482 1.482 1.482 1.482 1.482 1.482 1.482 1.482 1.482 1.482 1.482 1.482 1.482 1.482 1.482 1.482 1.482 1.482 1.482 1.482 1.482 1.482 1.482 1.482 1.482 1.482 1.482 1.482 1.482 1.482 1.482 1.482 1.482 1.482 1.482 1.482 1.482 1.482 1.482 1.482 1.482 1.482 1.482 1.482 1.482 1.482 1.482 1.482 1.482 1.482 1.482 1.482 1.482 1.482 1.482 1.482 1.482 1.482 1.482 1.482 1.482 1.482 1.482 1.482 1.482 1.482 1.482 1.482 1.482 1.482 1.482 1.482 1.482 1.482 1.482 1.482 1.482 1.482 1.482 1.482 1.482 1.482 1.482 1.482 1.482 1.482 1.482 1.482 1.482 1.482 1.482 1.482 1.482 1.482 1.482 1.482 1.482 1.482 1.482 1.482 1.482 1.482 1.482 1.482 1.482 1.482 1.482 1.482 1.482 1.482 1.482 1.482 1.482 1.482 1.482 1.482 1.482 1.482 1.482 1.482 1.482 1.482 1.482 1.482 1.482 1.482 1.482 1.482 1.482 1.4	League Of Minnesota Cities	2,459	10.44%	257
Highway 14 Partnership 375 32.00% 120 League Of Minnesota Cities 1,482 10.44% 155 CITY OF JASPER League Of Minnesota Cities 486 10,44% 51 Minnesota Association Of Small Cities 242 100.00% 242 CITY OF JEFFERS League Of Minnesota Cities 375 10.44% 39 Minnesota Association Of Small Cities 204 100.00% 204 CITY OF JENKINS League Of Minnesota Cities 315 10.44% 33 Minnesota Association Of Small Cities 315 10.44% 33 League Of Minnesota Cities 2,451 10.44% 256 CITY OF KANDIYOHI League Of Minnesota Cities 450 10.44% 47 Minnesota Association Of Small Cities 225 100.00% 225 CITY OF KARLSTAD 450 10.44% 47 League Of Minnesota Cities 553 10.44% 70 CITY OF KASON 553 58		2,459		257
League Of Minnesota Cities 1,482 10,44% 1,55 CITY OF JASPER League Of Minnesota Cities 486 10,44% 51 Minnesota Association Of Small Cities 242 100,00% 242 CITY OF JEFFERS League Of Minnesota Cities 375 10,44% 39 Minnesota Association Of Small Cities 579 243 CITY OF JENKINS League Of Minnesota Cities 315 10,44% 33 Minnesota Association Of Small Cities 315 10,44% 33 Minnesota Association Of Small Cities 2,451 10,44% 33 CITY OF KANDIYOHI League Of Minnesota Cities 450 10,44% 47 Minnesota Association Of Small Cities 225 100,00% 225 CITY OF KARLSTAD 666 10,44% 70 CITY OF KARSOTA 666 10,44% 70 CITY OF KASSON 553 10,44% 58 CITY OF KASSON 553 10,44% 36 League Of Minne	CITY OF JANESVILLE			
CITY OF JASPER League Of Minnesota Cities 486 10.44% 51 Minnesota Association Of Small Cities 242 100.00% 242 242 242 242 243 243 243 243 243 243 243 243 243 243 243 243 243 243 243 243 243 243 243 243 244 244 244 244 244 244 244 244 244 244 244 244 244 244 244 244 244 244 244 244 244 244 244 245 245 245 245 245 245 245 245 245 245 245 245 245 245 245 245 245 245 245 245 245 245 245 245 245 245 245 245 245 245 245 245 245 245 245 245 245 245 245 245 245 245 245 245 245 245 245 245 245 245 245 245 245 245 245 245 245 245 245 245 245 245 245 245 245 245 245 245 245 245 245 245 245 245 245 245 245 245 245 245 245 245 245 245 245 245 245 245 245 245 245 245 245 245 245 245 245 245 245 245 245 245 245 245 245 245 245 245 245 245 245 245 245 245 245 245 245 245 245 245 245 245 245 245 245 245 245 245 245 245 245 245 245 245 245 245 245 245 245 245 245 245 245 245 245 245 245 245 245 245 245 245 245 245 245 245 245 245 245 245 245 245 245 245 245 245 245 245 245 245 245 245 245 245 245 245 245 245 245 245 245 245 245 245 245 245 245 245 245 245 245 245 245 245 245 245 245 245 245 245 245 245 245 245 245 245 245 245 245 245 245 245 245 245 245 245 245 245 245 245 245 245 245 245 245 245 245 245 245 245 245 245 245 245 245 245 245 245 245 245 245 245 245 245 245 245 245 245 245 245 245 245 245 245 245 245 245 245 245 245 245 245 245 245 245 245 245 245 245 245 245 245 245 24	Highway 14 Partnership	375	32.00%	120
CITY OF JASPER League Of Minnesota Cities 486 10.44% 51 10.00% 242 242 242 242 242 242 242 242 242 242 242 242 242 242 242 242 242 242 242 242 242 242 242 242 242 242 242 242 242 242 242 242 242 242 242 243 243 244 242 243 243 244 244 244 244 244 244 244 244 244 244 244 244 244 244 244 244 244 244 244 244 244 244 244 244 244 244 244 244 244 244 244 244 244 244 244 244 244 244 244 244 244 244 244 244 244 244 244 244 244 244 244 244 244 244 244 244 244 244 244 244 244 244 244 244 244 244 244 244 244 244 244 244 244 244 244 244 244 244 244 244 244 244 244 244 244 244 244 244 244 244 244 244 244 244 244 244 244 244 244 244 244 244 244 244 244 244 244 244 244 244 244 244 244 244 244 244 244 244 244 244 244 244 244 244 244 244 244 244 244 244 244 244 244 244 244 244 244 244 244 244 244 244 244 244 244 244 244 244 244 244 244 244 244 244 244 244 244 244 244 244 244 244 244 244 244 244 244 244 244 244 244 244 244 244 244 244 244 244 244 244 244 244 244 244 244 244 244 244 244 244 244 244 244 244 244 244 244 244 244 244 244 244 244 244 244 244 244 244 244 244 244 244 244 244 244 244 244 244 244 244 244 244 244 244 244 244 244 244 244 244 244 244 244 244 244 244 244 244 244 244 244 244 244 244 244 244 244 244 244 244 244 244 244 244 244 244 244 244 244 244 244 244 244 244 244 244 244 244 244 244 244 244 244 244 244 244 244 244 244 244 244 244 244 244 244 244 244 2	League Of Minnesota Cities		10.44%	
League Of Minnesota Cities Minnesota Association Of Small Cities 486 242 100.00% 242 242 242 100.00% 242 242 242 293 CITY OF JEFFERS League Of Minnesota Cities Association Of Small Cities 375 10.44% 39 204 100.00% 204 204 100.00% 204 204 204 204 204 200 204 204 204 204 204 204 204 204 204 204 204 204 204 204 204 204 204 204 204 204 204 204 204 204 204 204 204 204 204 204 204 204 204 204 204 204 204 204 204 204 204 204 204 204 204 204 204		1,857		275
Minnesota Association Of Small Cities 242 100.00% 242 CITY OF JEFFERS League Of Minnesota Cities 375 10.44% 39 Minnesota Association Of Small Cities 204 100.00% 204 CITY OF JENKINS League Of Minnesota Cities 315 10.44% 33 Minnesota Association Of Small Cities 177 100.00% 177 CITY OF JORDAN 492 210 League Of Minnesota Cities 2,451 10.44% 256 CITY OF KANDIYOHI 2,451 10.44% 47 Minnesota Association Of Small Cities 450 10.44% 47 Minnesota Association Of Small Cities 225 100.00% 225 CITY OF KARLSTAD 225 100.00% 225 League Of Minnesota Cities 553 58 CITY OF KASON 553 10.44% 58 League Of Minnesota Cities 553 10.44% 36 League Of Minnesota Cities 3,031 10.44% 36 CITY OF KASSON	CITY OF JASPER			
CITY OF JEFFERS 293 League Of Minnesota Cities 375 10.44% 39 Minnesota Association Of Small Cities 204 100.00% 204 CITY OF JENKINS League Of Minnesota Cities 315 10.44% 33 Minnesota Association Of Small Cities 177 100.00% 177 CITY OF JORDAN League Of Minnesota Cities 2,451 10.44% 256 CITY OF KANDIYOHI League Of Minnesota Cities 450 10.44% 47 Minnesota Association Of Small Cities 225 100.00% 225 CITY OF KARLSTAD 225 100.00% 225 CITY OF KASOTA 666 10.44% 70 CITY OF KASON 553 10.44% 58 CITY OF KASSON 553 10.44% 316 Highway 14 Partnership 375 32.00% 120 League Of Minnesota Cities 3,031 10.44% 316 Minnesota Association Of Small Cities 3,031 10.44		486	10.44%	
CITY OF JEFFERS League Of Minnesota Cities 375 10.44% 39 Minnesota Association Of Small Cities 579 243 243 243 243 243 243 243 243 243 243 243 243 243 243 243 243 243 243 243 243 243 243 243 243 243 243 243 243 243 243 243 243 243 243 243 243 243 243 243 243 243 243 243 243 243 243 243 243 243 243 243 243 243 243 243 243 243 243 243 243 243 243 243 243 243 243 243 243 243 243 243 243 243 243 243 243 243 243 243 243 243 243 243 243 243 243 243 243 243 243 243 243 243 243 243 243 243 243 243 243 243 243 243 243 243 243 243 243 243 243 243 243 243 243 243 243 243 243 243 243 243 243 243 243 243 243 243 243 243 243 243 243 243 243 243 243 243 243 243 243 243 243 243 243 243 243 243 243 243 243 243 243 243 243 243 243 243 243 243 243 243 243 243 243 243 243 243 243 243 243 243 243 243 243 243 243 243 243 243 243 243 243 243 243 243 243 243 243 243 243 243 243 243 243 243 243 243 243 243 243 243 243 243 243 243 243 243 243 243 243 243 243 243 243 243 243 243 243 243 243 243 243 243 243 243 243 243 243 243 243 243 243 243 243 243 243 243 243 243 243 243 243 243 243 243 243 243 243 243 243 243 243 243 243 243 243 243 243 243 243 243 243 243 243 243 243 243 243 243 243 243 243 243 243 243 243 243 243 243 243 243 243 243 243 243 243 243 243 243 243 243 243 243 243 243 243 243 243 243 243 243 243 243 243 243 243 243 243 243 243 243 243 243 243 243 243 243 243 243 243 243 243	Minnesota Association Of Small Cities		100.00%	
League Of Minnesota Cities 375 10.44% 39 Minnesota Association Of Small Cities 204 100.00% 204 CITY OF JENKINS League Of Minnesota Cities 315 10.44% 33 Minnesota Association Of Small Cities 177 100.00% 177 CITY OF JORDAN League Of Minnesota Cities 2,451 10.44% 256 CITY OF KANDIYOHI League Of Minnesota Cities 450 10.44% 47 Minnesota Association Of Small Cities 225 100.00% 225 CITY OF KARLSTAD League Of Minnesota Cities 666 10.44% 70 CITY OF KASOTA 553 10.44% 58 CITY OF KASSON Highway 14 Partnership 375 32.00% 120 League Of Minnesota Cities 3,031 10.44% 316 Minnesota Association Of Small Cities 3,031 10.44% 316 Minnesota Association Of Small Cities 1,223 100.00% 1,223 <td></td> <td>728</td> <td></td> <td>293</td>		728		293
Minnesota Association Of Small Cities 204 100.00% 579 204 243 CITY OF JENKINS League Of Minnesota Cities Minnesota Association Of Small Cities 315 10.44% 33 177 100.00% 177 100.00% 177 100.00% 177 100.00% 177 100.00% 177 100.00% 177 100.00% 177 100.00% 177 100.00% 177 100.00% 177 100.00% 177 100.00% 177 100.00% 177 100.00% 177 100.00% 177 100.00% 177 100.00% 177 100.00% 177 100.00% 177 100.00% 177 100.00% 177 100.00% 177 100.00% 177 100.00% 177 100.00% 177 100.00% 177 100.00% 177 100.00% 177 100.00% 177 100.00% 177 100.00% 177 100.00% 177 100.00% 177 100.00% 177 100.00% 177 100.00% 177 100.00% 177 100.00% 177 100.00% 177 100.00% 177 100.00% 177 100.00% 177 100.00% 177 100.00% 177 100.00% 177 100.00% 177 100.00% 177 100.00% 177 100.00% 177 100.00% 177 100.00% 177 100.00% 177 100.00% 177 100.00% 177 100.00% 177 100.00% 177 100.00% 177 100.00% 177 100.00% 177 100.00% 177 100.00% 177 100.00% 177 100.00% 177 100.00% 177 100.00% 177 100.00% 177 100.00% 177 100.00% 177 100.00% 177 100.00% 177 100.00% 177 100.00% 177 100.00% 177 100.00% 177 100.00% 177 100.00% 177 100.00% 177 100.00% 177 100.00% 177 100.00% 177 100.00% 177 100.00% 177 100.00% 177 100.00% 177 100.00% 177 100.00% 177 100.00% 177 100.00% 177 100.00% 177 100.00% 177 100.00% 177 100.00% 177 100.00% 177 100.00% 177 100.00% 177 100.00% 177 100.00% 177 100.00% 177 100.00% 177 100.00% 177 100.00% 177 100.00% 177 100.00% 177 100.00% 177 100.00% 177 100.00% 177 100.00% 177 100.00% 177 100.00% 177 100.00% 177 100.00% 177 100.00% 177 100.00% 177 100.00% 177 100.00% 177 100.00% 177 100.00% 177 100.00% 177 100.00% 177 100.00% 177 100.00% 177 100.00% 177 100.00% 177 100.00% 177 100.00% 177 100.00% 177 100.00% 177 100.00% 177 100.00% 177 100.00% 177 100.00% 177 100.00% 177 100.00% 177 100.00% 177 100.00% 177 100.00% 177 100.00% 177 100.00% 177 100.00% 177 100.00% 177 100.00% 177 100.00% 177 100.00% 177 100.00% 177				
CITY OF JENKINS League Of Minnesota Cities 315 10.44% 33 Minnesota Association Of Small Cities 177 100.00% 177 CITY OF JORDAN League Of Minnesota Cities 2,451 10.44% 256 CITY OF KANDIYOHI League Of Minnesota Cities 450 10.44% 47 Minnesota Association Of Small Cities 225 100.00% 225 CITY OF KARLSTAD 225 100.00% 225 League Of Minnesota Cities 666 70 CITY OF KASOTA 553 10.44% 58 CITY OF KASSON 553 10.44% 58 CITY OF KASSON 375 32.00% 120 League Of Minnesota Cities 3,031 10.44% 316 Minnesota Association Of Small Cities 1,223 100.00% 1,223 CITY OF KEEWATIN 4,629 1,659	• *			
CITY OF JENKINS League Of Minnesota Cities 315 10.44% 33 Minnesota Association Of Small Cities 177 100.00% 177 CITY OF JORDAN League Of Minnesota Cities 2,451 10.44% 256 CITY OF KANDIYOHI League Of Minnesota Cities 450 10.44% 47 Minnesota Association Of Small Cities 225 100.00% 225 CITY OF KARLSTAD League Of Minnesota Cities 666 10.44% 70 CITY OF KASOTA 553 10.44% 58 CITY OF KASSON 553 10.44% 58 CITY OF KASSON 375 32.00% 120 League Of Minnesota Cities 3,031 10.44% 316 League Of Minnesota Cities 3,031 10.44% 316 Minnesota Association Of Small Cities 1,223 100.00% 1,223 Minnesota Association Of Small Cities 1,223 100.00% 1,223	Minnesota Association Of Small Cities		100.00%	
League Of Minnesota Cities 315 10.44% 33 Minnesota Association Of Small Cities 177 100.00% 177 CITY OF JORDAN League Of Minnesota Cities 2,451 10.44% 256 CITY OF KANDIYOHI League Of Minnesota Cities 450 10.44% 47 Minnesota Association Of Small Cities 225 100.00% 225 CITY OF KARLSTAD League Of Minnesota Cities 666 10.44% 70 CITY OF KASOTA 553 10.44% 58 CITY OF KASSON 553 10.44% 58 CITY OF KASSON 553 10.44% 316 League Of Minnesota Cities 3,031 10.44% 316 League Of Minnesota Cities 3,031 10.44% 316 League Of Minnesota Association Of Small Cities 1,223 100.00% 1,223 Minnesota Association Of Small Cities 1,223 10.00% 1,253 CITY OF KEEWATIN		579		243
Minnesota Association Of Small Cities 177 100.00% 177 CITY OF JORDAN League Of Minnesota Cities 2,451 10.44% 256 CITY OF KANDIYOHI League Of Minnesota Cities 450 10.44% 47 Minnesota Association Of Small Cities 225 100.00% 225 CITY OF KARLSTAD 666 70 League Of Minnesota Cities 666 70 CITY OF KASOTA 553 10.44% 58 CITY OF KASSON 553 58 CITY OF KASSON 120 120 Highway 14 Partnership 375 32.00% 120 League Of Minnesota Cities 3,031 10.44% 316 Minnesota Association Of Small Cities 3,031 10.44% 316 Minnesota Association Of Small Cities 1,223 100.00% 1,223 CITY OF KEEWATIN 4,629 1,659				
CITY OF JORDAN League Of Minnesota Cities 2,451 10,44% 256 CITY OF KANDIYOHI League Of Minnesota Cities 450 10,44% 47 Minnesota Association Of Small Cities 225 100,00% 225 CITY OF KARLSTAD 666 10,44% 70 League Of Minnesota Cities 666 70 CITY OF KASOTA 553 58 CITY OF KASSON 553 58 Highway 14 Partnership 375 32,00% 120 League Of Minnesota Cities 3,031 10,44% 316 Minnesota Association Of Small Cities 1,223 100,00% 1,223 CITY OF KEEWATIN 4,629 1,659				
CITY OF JORDAN League Of Minnesota Cities 2,451 10.44% 256 CITY OF KANDIYOHI League Of Minnesota Cities 450 10.44% 47 Minnesota Association Of Small Cities 225 100.00% 225 CITY OF KARLSTAD 666 10.44% 70 League Of Minnesota Cities 666 70 CITY OF KASOTA 553 10.44% 58 CITY OF KASSON 553 10.44% 58 CITY OF KASSON 375 32.00% 120 League Of Minnesota Cities 3,031 10.44% 316 Minnesota Association Of Small Cities 1,223 100.00% 1,223 CITY OF KEEWATIN 4,629 1,659	Minnesota Association Of Small Cities		100.00%	
League Of Minnesota Cities 2,451 10.44% 256 CITY OF KANDIYOHI League Of Minnesota Cities 450 10.44% 47 Minnesota Association Of Small Cities 225 100.00% 225 CITY OF KARLSTAD 666 10.44% 70 League Of Minnesota Cities 666 70 CITY OF KASOTA 553 10.44% 58 CITY OF KASSON 553 58 CITY OF Minnesota Cities 3,031 10.44% 316 League Of Minnesota Cities 3,031 10.44% 316 Minnesota Association Of Small Cities 1,223 100.00% 1,223 CITY OF KEEWATIN 4,629 1,659		492		210
CITY OF KANDIYOHI League Of Minnesota Cities 450 10.44% 47 47 450 10.00% 225 100.00% 225 100.00% 225 100.00% 225 100.00% 225 100.00% 225 100.00% 225 100.00% 225 100.00% 225 100.00% 225 100.00% 225 100.00% 225 100.00% 225 100.00% 225 100.00% 225 100.00% 225 100.00% 225 100.00% 225 100.00% 225 100.00% 225 100.00% 120 120 120 120 120 120 120 120 120 120 120 120 120 120 120 120 120 120 120 120 120 120 120 120 120 120 120 120 120 120 120 120 120 120 120 120 120 120 120 120 120 120 120 120 120 120 120 120 120 120 120 120 120 120 120 120 120 120 120 120 120 120 120 120 120 120 120 120 120 120 120 120 120 120 120 120 120 120 120 120 120 120 120 120 120 120 120 120 120 120 120 120 120 120 120 120 120 120 120 120 120 120 120 120 120 120 120 120 120 120 120 120 120 120 120 120 120 120 120 120 120 120 120 120 120 120 120 120 120 120 120 120 120 120 120 120 120 120 120 120 120 120 120 120 120 120 120 120 120 120 120 120 120 120 120 120 120 120 120 120 120 120 120 120 120 120 120 120 120 120 120 120 120 120 120 120 120 120 120 120 120 120 120 120 120 120 120 120 120 120 120 120 120 120 120 120 120 120 120 120 120 120 120 120 120 120 120 120 120 120 120 120 120 120 120 120 120 120 120 120 120 120 120 120 120 120 120 120 120 120 120 120 120 120 120 120 120 120 120 120 120 120 120 120 120 120 120 120 120 120 120 120 120 120 120 120 120 120 120 120 120 120 120 120 120 120 120 120 120 120 120 120 120				
CITY OF KANDIYOHI League Of Minnesota Cities 450 10.44% 47 Minnesota Association Of Small Cities 225 100.00% 225 CITY OF KARLSTAD League Of Minnesota Cities 666 10.44% 70 CITY OF KASOTA League Of Minnesota Cities 553 10.44% 58 CITY OF KASSON Highway 14 Partnership 375 32.00% 120 League Of Minnesota Cities 3,031 10.44% 316 Minnesota Association Of Small Cities 1,223 100.00% 1,223 CITY OF KEEWATIN	League Of Minnesota Cities		10.44%	
League Of Minnesota Cities 450 10.44% 47 Minnesota Association Of Small Cities 225 100.00% 225 CITY OF KARLSTAD League Of Minnesota Cities 666 10.44% 70 CITY OF KASOTA League Of Minnesota Cities 553 10.44% 58 CITY OF KASSON Highway 14 Partnership 375 32.00% 120 League Of Minnesota Cities 3,031 10.44% 316 Minnesota Association Of Small Cities 1,223 100.00% 1,223 CITY OF KEEWATIN		2,451		256
Minnesota Association Of Small Cities 225 100.00% 225 CITY OF KARLSTAD League Of Minnesota Cities 666 10.44% 70 CITY OF KASOTA 553 10.44% 58 League Of Minnesota Cities 553 10.44% 58 CITY OF KASSON 375 32.00% 120 League Of Minnesota Cities 3,031 10.44% 316 Minnesota Association Of Small Cities 1,223 100.00% 1,223 CITY OF KEEWATIN 4,629 1,659				
CITY OF KARLSTAD League Of Minnesota Cities 666 10.44% 70 CITY OF KASOTA 553 10.44% 58 League Of Minnesota Cities 553 58 CITY OF KASSON 120 10.44% 10.44% 10.44% 10.44% 10.44% 10.44% 10.44% 10.44% 10.44% 10.44% 10.423 10.00% 1,223 1,659 CITY OF KEEWATIN	• •			
CITY OF KARLSTAD League Of Minnesota Cities 666 10.44% 70 CITY OF KASOTA League Of Minnesota Cities 553 10.44% 58 CITY OF KASSON Highway 14 Partnership 375 32.00% 120 League Of Minnesota Cities 3,031 10.44% 316 Minnesota Association Of Small Cities 1,223 100.00% 1,223 CITY OF KEEWATIN 4,629 1,659	Minnesota Association Of Small Cities		100.00%	
League Of Minnesota Cities 666 10.44% 70 CITY OF KASOTA League Of Minnesota Cities 553 10.44% 58 CITY OF KASSON Highway 14 Partnership 375 32.00% 120 League Of Minnesota Cities 3,031 10.44% 316 Minnesota Association Of Small Cities 1,223 100.00% 1,223 CITY OF KEEWATIN 4,629 1,659		675		272
CITY OF KASOTA				
CITY OF KASOTA	League Of Minnesota Cities		10.44%	70
League Of Minnesota Cities 553 10.44% 58 CITY OF KASSON 553 58 Highway 14 Partnership 375 32.00% 120 League Of Minnesota Cities 3,031 10.44% 316 Minnesota Association Of Small Cities 1,223 100.00% 1,223 CITY OF KEEWATIN 4,629 1,659		666		70
553 58 CITY OF KASSON Highway 14 Partnership 375 32.00% 120 League Of Minnesota Cities 3,031 10.44% 316 Minnesota Association Of Small Cities 1,223 100.00% 1,223 CITY OF KEEWATIN				
CITY OF KASSON Highway 14 Partnership 375 32.00% 120 League Of Minnesota Cities 3,031 10.44% 316 Minnesota Association Of Small Cities 1,223 100.00% 1,223 CITY OF KEEWATIN 4,629 1,659	League Of Minnesota Cities		10.44%	58
Highway 14 Partnership 375 32.00% 120 League Of Minnesota Cities 3,031 10.44% 316 Minnesota Association Of Small Cities 1,223 100.00% 1,223 CITY OF KEEWATIN		553		58
League Of Minnesota Cities 3,031 10.44% 316 Minnesota Association Of Small Cities 1,223 100.00% 1,223 CITY OF KEEWATIN 4,629 1,659			_	
Minnesota Association Of Small Cities 1,223 100.00% 1,223 4,629 1,659	• • • • • • • • • • • • • • • • • • • •			
4,629 1,659 CITY OF KEEWATIN				
CITY OF KEEWATIN	Minnesota Association Of Small Cities		100.00%	
	CITY OF KEEWATIN	4,629		1,659
	League Of Minnesota Cities	829	10.44%	87

Name of Entity Association Name	Total Dues Paid	Proportion of Dues Used for Lobbying	Total Dues Used for Lobbying
Range Association Of Municipalities & Schools	347	50.00%	174
CITY OF KELLIHER	1,176	10.440/	260
League Of Minnesota Cities Minnesota Association Of Small Cities	335 187	10.44% 100.00%	35 187
Willingsola Association Of Sinan Cities	522	100.0070	222
CITY OF KELLOGG			
League Of Minnesota Cities	387	10.44%	40
Minnesota Association Of Small Cities	204	100.00%	204
	591		245
CITY OF KENNEDY			
League Of Minnesota Cities	294	10.44%	31
Minnesota Association Of Small Cities	173	100.00%	173
CITY OF KENSINGTON	467		204
League Of Minnesota Cities	281	10.44%	29
Minnesota Association Of Small Cities	166	100.00%	166
CITY OF KENT	447		195
League Of Minnesota Cities	254	10.44%	27
	254		27
CITY OF KENYON	1 155	10.440/	101
League Of Minnesota Cities	1,155	10.44%	121 121
CITY OF KERKHOVEN	1,155		121
League Of Minnesota Cities	590	10.44%	62
	590		62
CITY OF KERRICK	254	10 440/	27
League Of Minnesota Cities	254 254	10.44%	27 27
CITY OF KETTLE RIVER	254		21
League Of Minnesota Cities	254	10.44%	27
Minnesota Association Of Small Cities	143	100.00%	143
CITY OF KIESTER	397		169
League Of Minnesota Cities	483	10.44%	50
Minnesota Association Of Small Cities	241	100.00%	241
CITY OF KILKENNY	724		291
League Of Minnesota Cities	254	10.44%	27
Minnesota Association Of Small Cities	137	100.00%	137
	391		163

Name of Entity	Total Dues	Proportion of Dues Used for	Total Dues Used for
Association Name	Paid	Lobbying	Lobbying
CITY OF KIMBALL			
League Of Minnesota Cities	552	10.44%	58
	552		58
CITY OF KINNEY			
League Of Minnesota Cities	254	10.44%	27
Range Association Of Municipalities & Schools	215	50.00%	108
Minnesota Association Of Small Cities	155	100.00%	155
	624		289
CITY OF LA CRESCENT			
Coalition Of Greater Minnesota Cities	5,733	20.00%	1,147
League Of Minnesota Cities	3,305	10.44%	345
CITY OF LA PORTE	9,038		1,492
	254	10 440/	27
League Of Minnesota Cities	254 254	10.44%	27 27
CITY OF LA PRAIRIE	234		21
League Of Minnesota Cities	454	10.44%	47
Range Association Of Municipalities & Schools	215	50.00%	108
Minnesota Association Of Small Cities	224	100.00%	224
Trimitesom Tissociation of Sinan Cities	893	100.0070	379
CITY OF LA SALLE			
League Of Minnesota Cities	254	10.44%	27
	254		27
CITY OF LAFAYETTE			
League Of Minnesota Cities	410	10.44%	43
Minnesota Association Of Small Cities	214	100.00%	214
	624		256
CITY OF LAKE BENTON			
League Of Minnesota Cities	530	10.44%	55
CHEM OF LAME PROMOCOM	530		55
CITY OF LAKE BRONSON	250	10.440/	27
League Of Minnesota Cities	259	10.44%	27
Minnesota Association Of Small Cities	158 417	100.00%	158 186
CITY OF LAKE CITY	41/		100
Coalition Of Greater Minnesota Cities	5,602	20.00%	1,120
League Of Minnesota Cities	3,283	10.44%	343
League Of Minnesota Cities	8,885	10.77/0	1,463
CITY OF LAKE CRYSTAL	0,000		1,100
League Of Minnesota Cities	1,561	10.44%	163
Minnesota Association Of Small Cities	704	100.00%	704
	2,265		867

Name of Entity Association Name	Total Dues Paid	Proportion of Dues Used for Lobbying	Total Dues Used for Lobbying
CITY OF LAKE ELMO			
League Of Minnesota Cities	4,433	10.44%	463
	4,433		463
CITY OF LAKE HENRY			
League Of Minnesota Cities	254	10.44%	27 27
CUTY OF LAVELHILLAN	254		27
CITY OF LAKE LILLIAN	254	10 440/	27
League Of Minnesota Cities Minnesota Association Of Small Cities	254 151	10.44% 100.00%	27 151
Willinesota Association Of Sinan Cities	405	100.0070	178
CITY OF LAKE PARK	105		170
League Of Minnesota Cities	591	10.44%	62
Deugue of Ministera office	591	10.1170	62 62
CITY OF LAKE SHORE			
League Of Minnesota Cities	718	10.44%	75
Minnesota Association Of Small Cities	314	100.00%	314
	1,032		389
CITY OF LAKE ST. CROIX BEACH			
League Of Minnesota Cities	866	10.44%	90
CHEN OF LAND WILLOW	866		90
CITY OF LAKE WILSON	201	10 440/	20
League Of Minnesota Cities Minnesota Association Of Small Cities	291 171	10.44% 100.00%	30 171
Willinesota Association Of Sinan Cities	462	100.0076	201
CITY OF LAKEFIELD	702		201
League Of Minnesota Cities	1,217	10.44%	127
Minnesota Association Of Small Cities	536	100.00%	536
	1,753		663
CITY OF LAKELAND			
League Of Minnesota Cities	1,479	10.44%	154
Minnesota Association Of Small Cities	677	100.00%	677
	2,156		831
CITY OF LAKELAND SHORES	220	40.440/	
League Of Minnesota Cities	338	10.44%	35 35
CITY OF LAKEVILLE	338		35
	7 073	29.00%	2 202
Association Of Metropolitan Municipalities League Of Minnesota Cities	7,872 16,673	10.44%	2,283 1,741
Municipal Legislative Commission	9,627	70.00%	6,739
Transpar Deploiser Commission	34,172	, 3.00, 0	10,762
CITY OF LAMBERTON	,		· , ·
League Of Minnesota Cities	733	10.44%	77
Minnesota Association Of Small Cities	332	100.00%	332
	1,065		408

Name of Entity Association Name	Total Dues Paid	Proportion of Dues Used for Lobbying	Total Dues Used for Lobbying
CITY OF LANCASTER			
League Of Minnesota Cities	314	10.44%	33
	314		33 33
CITY OF LANDFALL			
League Of Minnesota Cities	508	10.44%	53
Minnesota Association Of Small Cities	251	100.00%	251
	759		304
CITY OF LANESBORO			
League Of Minnesota Cities	657	10.44%	69
Dougle of Himnesom Cities	657	10.1170	69
CITY OF LASTRUP			
League Of Minnesota Cities	254	10.44%	2.7
Deagae of Minnesota Cities	254	10.1170	27 27
CITY OF LAUDERDALE			
League Of Minnesota Cities	1,925	10.44%	201
League of Minnesota Cities	1,925	10.1170	201
CITY OF LE CENTER	1,520		-01
League Of Minnesota Cities	1,528	10.44%	160
Minnesota Association Of Small Cities	690	100.00%	690
TVIIIIICSOM TISSOCIATION OF SHIRM OFFICE	2,218	100.0070	850
CITY OF LE SUEUR	2,210		000
Coalition Of Greater Minnesota Cities	5,362	20.00%	1,072
Minnesota Environmental Science And Economic Review Bd.	990	1.70%	17
League Of Minnesota Cities	2,691	10.44%	281
Douglas of Franciscom Civiles	9,043	10,0	1,370
CITY OF LENGBY	-))
League Of Minnesota Cities	254	10.44%	27
Minnesota Association Of Small Cities	120	100.00%	120
	374		147
CITY OF LEONARD			
League Of Minnesota Cities	254	10.44%	27
Doughe of Himmesom Cities	254	10.1170	27
CITY OF LEONIDAS			
League Of Minnesota Cities	254	10.44%	27
Minnesota Association Of Small Cities	110	100.00%	110
	364		136
CITY OF LEROY			
League Of Minnesota Cities	713	10.44%	74
Zennae of Hillingsom office	713	10.11/0	74
CITY OF LESTER PRAIRIE	, 10		, .
League Of Minnesota Cities	932	10.44%	97
Dougue Of Hillingsom Office	932	10.77/0	97 97
CITY OF LEWISTON	752		71
League Of Minnesota Cities	1,093	10.44%	114
League Of Willinesota Cities	1,093	10.44/0	114

Name of Entity Association Name	Total Dues Paid	Proportion of Dues Used for Lobbying	Total Dues Used for Lobbying
Minnesota Association Of Small Cities	486	100.00%	486
CITY OF LEWISVILLE League Of Minnesota Cities	1,579 289	10.44%	600
Minnesota Association Of Small Cities	168	100.44%	30 168
Trimitesom Tissociation of Sman Cities	457	100.0070	199
CITY OF LEXINGTON			
League Of Minnesota Cities	1,620	10.44%	169
	1,620		169
CITY OF LILYDALE	402	10.440/	<i>E</i> 1
League Of Minnesota Cities	492 492	10.44%	51 51
CITY OF LINDSTROM	472		31
League Of Minnesota Cities	2,103	10.44%	220
Dougue of Minimosota Cities	2,103	10.1170	220
CITY OF LINO LAKES			
League Of Minnesota Cities	8,904	10.44%	930
	8,904		930
CITY OF LISMORE	254	10.440/	27
League Of Minnesota Cities Minnesota Association Of Small Cities	254 156	10.44% 100.00%	27 156
Willinesota Association of Sman Cities	410	100.0070	183
CITY OF LITCHFIELD			
Coalition Of Greater Minnesota Cities	8,092	20.00%	1,618
League Of Minnesota Cities	4,173	10.44%	436
Minnesota Environmental Science And Economic Review Bd.	1,659	1.70%	28
CITY OF LITTLE CANADA	13,924		2,082
League Of Minnesota Cities	6,058	10.44%	632
CITY OF LITTLE FALLS	6,058		632
CITY OF LITTLE FALLS Coalition Of Greater Minnesota Cities Minnesota Environmental Science And Economic Paview Pd	9,656	20.00% 1.70%	1,931
Minnesota Environmental Science And Economic Review Bd. League Of Minnesota Cities	1,698 4,922	10.44%	29 514
Beagae of Minnesota Cities	16,276	10.1170	2,474
CITY OF LITTLEFORK	,		_,
League Of Minnesota Cities	677	10.44%	71
	677		71
CITY OF LONG BEACH		40.445	
League Of Minnesota Cities	254	10.44%	27 27
CITY OF LONG LAKE	254		
Association Of Metropolitan Municipalities	693	29.00%	201

Name of Entity Association Name	Total Dues Paid	Proportion of Dues Used for Lobbying	Total Dues Used for Lobbying
League Of Minnesota Cities	1,368	10.44%	143
CITY OF LONG PRAIRIE League Of Minnesota Cities	2,061 1,993	10.44%	208
CITY OF LONGVILLE	1,993		208
League Of Minnesota Cities	254	10.44%	2.7
Lougue of Minimosom Cities	254	10.11/0	27 27
CITY OF LONSDALE			
League Of Minnesota Cities	1,089 1,089	10.44%	114 114
CITY OF LORETTO	1,009		117
League Of Minnesota Cities	456	10.44%	48
Minnesota Association Of Small Cities	225	100.00%	225
CITY OF LOWRY	681		273
League Of Minnesota Cities	254	10.44%	27
Minnesota Association Of Small Cities	153	100.00%	153
CITY OF LUCAN	407		179
League Of Minnesota Cities	254	10.44%	27
Minnesota Association Of Small Cities	151	100.00%	151
CHEN OF LUNEDNE	405		178
CITY OF LUVERNE Coalition Of Greater Minnesota Cities	6,154	20.00%	1,231
League Of Minnesota Cities	3,136	10.44%	327
Minnesota Environmental Science And Economic Review Bd.	1,425	1.70%	24
CITY OF LYLE	10,715		1,582
League Of Minnesota Cities	432	10.44%	45
Minnesota Association Of Small Cities	220	100.00%	220
CHEN OF LVAD	652		266
CITY OF LYND League Of Minnesota Cities	293	10.44%	31
Ecugue Of Minnesota Cities	293	10.4470	31
CITY OF MABEL			
League Of Minnesota Cities Minnesota Association Of Small Cities	585 279	10.44% 100.00%	61 279
Minnesota Association Of Small Cities	864	100.00%	340
CITY OF MADELIA			
League Of Minnesota Cities	1,590	10.44%	166
Minnesota Association Of Small Cities	718 2,308	100.00%	718 884
	2,500		700

Name of Entity Association Name	Total Dues Paid	Proportion of Dues Used for Lobbying	Total Dues Used for Lobbying
CITY OF MADISON			
League Of Minnesota Cities	1,358	10.44%	142
Minnesota Association Of Small Cities	590	100.00%	590
	1,948		732
CITY OF MADISON LAKE			
League Of Minnesota Cities	604	10.44%	63
Minnesota Association Of Small Cities	278	100.00%	278
Timiesota i issociation of sman civico	882	100.0070	341
CITY OF MAGNOLIA	002		• 11
League Of Minnesota Cities	254	10.44%	27
Minnesota Association Of Small Cities	133	100.4476	133
Willinesota Association Of Sinan Cities	387	100.0070	160
CITY OF MAHNOMEN	307		100
	000	10 440/	02
League Of Minnesota Cities	890	10.44%	93
Minnesota Association Of Small Cities	415	100.00%	415
	1,305		508
CITY OF MAHTOMEDI			
Association Of Metropolitan Municipalities	2,293	29.00%	665
League Of Minnesota Cities	4,822	10.44%	503
	7,115		1,168
CITY OF MANCHESTER			
League Of Minnesota Cities	254	10.44%	27
	254		27
CITY OF MANHATTAN BEACH			
League Of Minnesota Cities	254	10.44%	27
	254		27 27
CITY OF MANKATO	_		
Highway 14 Partnership	5,000	32.00%	1,600
Coalition Of Greater Minnesota Cities	37,230	20.00%	7,446
Coalition Of Utility Cities	3,107	19.00%	590
Minnesota Environmental Science And Economic Review Bd.	8,250	1.70%	140
League Of Minnesota Cities	14,407	10.44%	1,504
Higher Education Cities Partnership	10,000	5.00%	500
Thigher Education Civilo Fartherenia	77,994	2.0070	11,781
CITY OF MANTORVILLE	, , , , , , .		11,701
League Of Minnesota Cities	781	10.44%	82
League Of Willinesota Cities	781	10.44 / 0	82
CITY OF MAPLE GROVE	/01		04
	0.002	20.000/	2 (11
Association Of Metropolitan Municipalities	9,003	29.00%	2,611
League Of Minnesota Cities	19,281	10.44%	2,013
North Metro Mayors Association	30,353	11.23%	3,409
Suburban Transit Association	8,500	75.00%	6,375
	67,137		14,407

Name of Entity Association Name	Total Dues Paid	Proportion of Dues Used for Lobbying	Total Dues Used for Lobbying
CITY OF MAPLE LAKE			
League Of Minnesota Cities	1,146	10.44%	120
Minnesota Association Of Small Cities	496	100.00%	496
CITY OF MAPLE PLAIN	1,642		616
League Of Minnesota Cities	1,568	10.44%	164
League Of Willinesota Cities	1,568	10.44 / 0	164
CITY OF MAPLETON	1,000		10.
League Of Minnesota Cities	1,136	10.44%	119
·	1,136		119
CITY OF MAPLEVIEW			
League Of Minnesota Cities	254	10.44%	27 27
CUTY OF MARIEWOOD	254		27
CITY OF MAPLEWOOD Association Of Metropolitan Municipalities	7.514	20.000/	2 170
League Of Minnesota Cities	7,514 15,382	29.00% 10.44%	2,179 1,606
Municipal Legislative Commission	8,839	70.00%	6,187
	31,735		9,972
CITY OF MARBLE			
League Of Minnesota Cities	497	10.44%	52
Range Association Of Municipalities & Schools	215	50.00%	108
Minnesota Association Of Small Cities	247 959	100.00%	247 407
CITY OF MARIETTA	737		407
League Of Minnesota Cities	254	10.44%	27
Minnesota Association Of Small Cities	144	100.00%	144
	398		170
CITY OF MARINE ON ST. CROIX			
League Of Minnesota Cities	570	10.44%	60
Minnesota Association Of Small Cities	270	100.00%	270
CITY OF MARSHALL	840		330
Coalition Of Greater Minnesota Cities	15,335	20.00%	3,067
League Of Minnesota Cities	7,529	10.44%	786
Minnesota Environmental Science And Economic Review Bd.	2,000	1.70%	34
	24,864		3,887
CITY OF MAYER			
League Of Minnesota Cities	446	10.44%	47
Minnesota Association Of Small Cities	226 672	100.00%	226 272
CITY OF MAYNARD	0/2		<i>L I L</i>
League Of Minnesota Cities	376	10.44%	39
League Of Minnesom Cities	376	10.77/0	39

Name of Entity	Total Dues	Proportion of Dues	Total Dues Used for
Association Name	Paid	Used for Lobbying	Lobbying
CITY OF MAZEPPA			
League Of Minnesota Cities	606	10.44%	63
Minnesota Association Of Small Cities	283 889	100.00%	283 346
CITY OF MCGRATH	00)		340
League Of Minnesota Cities	254	10.44%	27 27
	254		27
CITY OF MCGREGOR	225	10 440/	25
League Of Minnesota Cities Minnesota Association Of Small Cities	335 186	10.44% 100.00%	35 186
Triminesom Tissociumon of Sinum Cities	521	100.0070	221
CITY OF MCINTOSH			
League Of Minnesota Cities Minnesota Association Of Small Cities	526 257	10.44% 100.00%	55 257
Willinesota Association Of Sman Cities	783	100.0076	257 312
CITY OF MCKINLEY			
League Of Minnesota Cities	254	10.44%	27
Range Association Of Municipalities & Schools	215 469	50.00%	108 134
CITY OF MEADOWLANDS	409		134
League Of Minnesota Cities	254	10.44%	27
Minnesota Association Of Small Cities	125 379	100.00%	125 1 52
CITY OF MEDFORD	319		132
League Of Minnesota Cities	628	10.44%	66
Minnesota Association Of Small Cities	289	100.00%	289
CITY OF MEDICINE LAKE	917		354
League Of Minnesota Cities	340	10.44%	35
Minnesota Association Of Small Cities	187	100.00%	187
	527		223
CITY OF MEDINA	2 697	10.44%	201
League Of Minnesota Cities	2,687 2,687	10.4470	281 281
CITY OF MEIRE GROVE	2,007		201
League Of Minnesota Cities	254	10.44%	27 27
CITY OF MELDOSE	254		27
CITY OF MELROSE League Of Minnesota Cities	1,964	10.44%	205
League Of Minnesom Cities	1,964	10.77/0	205
CITY OF MENAHGA	,		
League Of Minnesota Cities	854	10.44%	89
	854		89

Name of Entity Association Name	Total Dues Paid	Proportion of Dues Used for Lobbying	Total Dues Used for Lobbying
CITY OF MENDOTA			
League Of Minnesota Cities	254	10.44%	27 27
	254		27
CITY OF MENDOTA HEIGHTS			
Association Of Metropolitan Municipalities	3,319	29.00%	963
League Of Minnesota Cities	6,346 9,665	10.44%	663 1,625
CITY OF MENTOR	9,003		1,023
League Of Minnesota Cities	254	10.44%	27
Minnesota Association Of Small Cities	139	100.00%	139
	393		166
CITY OF MIDDLE RIVER			
League Of Minnesota Cities	271	10.44%	28
Minnesota Association Of Small Cities	163	100.00%	163
CITY OF MIESVILLE	434		191
League Of Minnesota Cities	254	10.44%	27
League Of Willinesota Cities	254	10.44/0	27
CITY OF MILACA	231		2,
League Of Minnesota Cities	1,711	10.44%	179
Evida of Ministra	1,711	10,0	179
CITY OF MILAN			
League Of Minnesota Cities	308	10.44%	32
Minnesota Association Of Small Cities	177	100.00%	177
CALLY OF MAY EDAM TO	485		209
CITY OF MILLERVILLE	254	10.440/	27
League Of Minnesota Cities Minnesota Association Of Small Cities	254 119	10.44% 100.00%	27 119
Willinesota Association Of Sinan Cities	373	100.0076	146
CITY OF MILLVILLE	373		140
League Of Minnesota Cities	254	10.44%	27
Longuo of Minimosom offices	254	10.11/0	27
CITY OF MILROY			
League Of Minnesota Cities	279	10.44%	29
Minnesota Association Of Small Cities	167	100.00%	167
	446		196
CITY OF MILTONA	2.4	10.440/	2
League Of Minnesota Cities	24	10.44%	3 3
CITY OF MINNEAPOLIS	24		3
Association Of Metropolitan Municipalities	21,294	29.00%	6,175
League Of Minnesota Cities	42,302	10.44%	4,416
North Metro Mayors Association	35,000	11.23%	3,931
·	98,596		14,522

	Total	Proportion of Dues	Total Dues Used
Name of Entity	Dues	Used for	for
Association Name	Paid	Lobbying	Lobbying
CITY OF MINNEOTA			
League Of Minnesota Cities	1,042	10.44%	109
Minnesota Association Of Small Cities	473	100.00%	473
CHTY OF MININGOTA CHTY	1,515		581
CITY OF MINNESOTA CITY League Of Minnesota Cities	250	10 440/	27
League Of Minnesota Cities	258 258	10.44%	27 27
CITY OF MINNESOTA LAKE	230		21
League Of Minnesota Cities	545	10.44%	57
Minnesota Association Of Small Cities	263	100.00%	263
	808		320
CITY OF MINNETONKA			
Association Of Metropolitan Municipalities	9,780	29.00%	2,836
League Of Minnesota Cities Municipal Legislative Commission	19,712 11,500	10.44% 70.00%	2,058 8,050
Wunicipal Legislative Commission	40,992	/0.0076	12,944
CITY OF MINNETONKA BEACH	10,552		12,511
League Of Minnesota Cities	480	10.44%	50
Minnesota Association Of Small Cities	239	100.00%	239
	719		289
CITY OF MINNETRISTA			
League Of Minnesota Cities	2,899	10.44%	303
CITY OF MONTEVIDEO	2,899		303
Coalition Of Greater Minnesota Cities	6,377	20.00%	1,275
League Of Minnesota Cities	3,719	10.44%	388
Deagae of Francesom Circo	10,096	10.1170	1,664
CITY OF MONTGOMERY	,		,
League Of Minnesota Cities	1,825	10.44%	191
	1,825		191
CITY OF MONTICELLO	4 = 000	10.000/	2.40.5
Coalition Of Utility Cities	17,922	19.00%	3,405
League Of Minnesota Cities	4,971 22,893	10.44%	519 3,924
CITY OF MONTROSE	22,073		3,724
League Of Minnesota Cities	813	10.44%	85
Minnesota Association Of Small Cities	379	100.00%	379
	1,192		464
CITY OF MOORHEAD			
Coalition Of Greater Minnesota Cities	39,339	20.00%	7,868
Minnesota Environmental Science And Economic Review Bd.	9,724	1.70%	165
League Of Minnesota Cities Higher Education Cities Partnership	14,890 9,486	10.44% 5.00%	1,555 474
Inghet Education Cines Farmetship	73,439	3.0070	10,062
	10,70)		10,002

Name of Entity	Total Dues	Proportion of Dues Used for	Total Dues Used for
Association Name	Paid	Lobbying	Lobbying
CITY OF MOOSE LAKE			
League Of Minnesota Cities	1,551	10.44%	162
Minnesota Association Of Small Cities	691 2,242	100.00%	691 853
CITY OF MORA	2,242		633
Coalition Of Greater Minnesota Cities	4,605	20.00%	921
League Of Minnesota Cities	2,184	10.44%	228
	6,789		1,149
CITY OF MORGAN	5 0.1	10.440/	7.5
League Of Minnesota Cities Minnesota Association Of Small Cities	721 327	10.44% 100.00%	75 327
Minnesota Association Of Small Cities	1,048	100.00%	402
CITY OF MORRIS	2,010		
League Of Minnesota Cities	3,813	10.44%	398
	3,813		398
CITY OF MORRISTOWN	664	10 440/	60
League Of Minnesota Cities Minnesota Association Of Small Cities	664 305	10.44% 100.00%	69 305
Willinesota Association of Sman Cities	969	100.0070	375
CITY OF MORTON	, ,		3 .6
League Of Minnesota Cities	382	10.44%	40
Minnesota Association Of Small Cities	204	100.00%	204
CITY OF MOTE BY	586		244
CITY OF MOTLEY League Of Minnesota Cities	421	10.44%	44
League Of Millinesota Cities	421	10.44 / 0	44
CITY OF MOUND			
Association Of Metropolitan Municipalities	3,018	29.00%	875
League Of Minnesota Cities	6,103	10.44%	637
CITY OF MOUNDS VIEW	9,121		1,512
CITY OF MOUNDS VIEW Association Of Metropolitan Municipalities	3,756	29.00%	1,089
League Of Minnesota Cities	7,587	10.44%	792
North Metro Mayors Association	6,315	11.23%	709
North Metro I35W Corridor Coalition	11,779	3.11%	366
CHEN OF MOUNTAIN IDON	29,437		2,956
CITY OF MOUNTAIN IRON League Of Minnesota Cities	2,374	10.44%	248
Range Association Of Municipalities & Schools	347	50.00%	248 174
Times Times of Times particles & Selfolis	2,721	20.0070	421
CITY OF MOUNTAIN LAKE	,		
League Of Minnesota Cities	1,471	10.44%	154
Minnesota Association Of Small Cities	629	100.00%	629
	2,100		783

Name of Entity Association Name	Total Dues Paid	Proportion of Dues Used for Lobbying	Total Dues Used for Lobbying
CITY OF MURDOCK			
League Of Minnesota Cities	274	10.44%	29
Minnesota Association Of Small Cities	163	100.00%	163
	437		192
CITY OF MYRTLE			
League Of Minnesota Cities	254	10.44%	27 27
	254		27
CITY OF NASHUA			
League Of Minnesota Cities	254	10.44%	27 27
	254		27
CITY OF NASHWAUK	7.47	10.440/	70
League Of Minnesota Cities	747	10.44%	78 129
Range Association Of Municipalities & Schools Minnesota Association Of Small Cities	275 336	50.00% 100.00%	138 336
Willinesota Association of Sman Cities	1,358	100.0070	551
CITY OF NASSAU	1,000		331
League Of Minnesota Cities	254	10.44%	27
	254		27
CITY OF NEILSVILLE			
League Of Minnesota Cities	254	10.44%	27
	254		27 27
CITY OF NELSON			
League Of Minnesota Cities	254	10.44%	27
	254		27
CITY OF NERSTRAND			
League Of Minnesota Cities	268	10.44%	28
	268		28
CITY OF NEVIS			
League Of Minnesota Cities	358	10.44%	37
Minnesota Association Of Small Cities	193 551	100.00%	193 230
CITY OF NEW AUBURN	331		230
League Of Minnesota Cities	338	10.44%	35
Minnesota Association Of Small Cities	185	100.00%	185
Withingsom Association of Sman Cities	523	100.0070	221
CITY OF NEW BRIGHTON			
Association Of Metropolitan Municipalities	5,871	29.00%	1,703
League Of Minnesota Cities	11,718	10.44%	1,223
North Metro Mayors Association	12,769	11.23%	1,434
North Metro I35W Corridor Coalition	5,870	3.11%	182
CHTY OF NEW CERMANN	36,228		4,542
CITY OF NEW GERMANY Laggue Of Minnegate Cities	2.42	10 440/	26
League Of Minnesota Cities	343	10.44%	36

Name of Entity Association Name	Total Dues Paid	Proportion of Dues Used for Lobbying	Total Dues Used for Lobbying
Minnesota Association Of Small Cities	189	100.00%	189
CITY OF NEW HOPE	532	••••	224
Association Of Metropolitan Municipalities	5,855	29.00%	1,698
League Of Minnesota Cities North Metro Mayors Association	11,355 12,602	10.44% 11.23%	1,185 1,415
Notui Metro Mayors Association	29,812	11.23/0	4,299
CITY OF NEW LONDON	2>,012		-,->>
League Of Minnesota Cities	790	10.44%	82
	790		82
CITY OF NEW MARKET			
League Of Minnesota Cities	277	10.44%	29
Minnesota Association Of Small Cities	147	100.00%	147
	424		176
CITY OF NEW MUNICH	214	10.440/	22
League Of Minnesota Cities Minnesota Association Of Small Cities	314 176	10.44% 100.00%	33
Willinesota Association Of Small Cities	490	100.00%	176 209
CITY OF NEW PRAGUE	470		20)
League Of Minnesota Cities	2,997	10.44%	313
Deugue of Minnesona Cities	2,997	10.1170	313
CITY OF NEW RICHLAND	,		
League Of Minnesota Cities	902	10.44%	94
	902		94
CITY OF NEW TRIER			
League Of Minnesota Cities	254	10.44%	27
Minnesota Association Of Small Cities	125	100.00%	125
CITY OF NEW LILM	379		152
CITY OF NEW ULM	1 000	22.000/	220
Highway 14 Partnership Coalition Of Greater Minnesota Cities	1,000 16,831	32.00% 20.00%	320 3,366
Minnesota Environmental Science And Economic Review Bd.	3,726	1.70%	63
League Of Minnesota Cities	8,146	10.44%	850
	29,703		4,600
CITY OF NEW YORK MILLS			
League Of Minnesota Cities	788	10.44%	82
CITY OF NEWFOLDEN	788		82
League Of Minnesota Cities	318	10.44%	33
Minnesota Association Of Small Cities	188	100.00%	188
CITY OF NEWPORT	506		221
Association Of Metropolitan Municipalities	1,288	29.00%	374

Name of Entity	Total Dues	Proportion of Dues Used for	Total Dues Used for
Association Name	Paid	Lobbying	Lobbying
League Of Minnesota Cities	2,600	10.44%	271
	3,888		645
CITY OF NICOLLET		22 000/	100
Highway 14 Partnership	375	32.00%	120
League Of Minnesota Cities Minnesota Association Of Small Cities	668 306	10.44% 100.00%	70 306
Willinesota Association of Sman Cities	1,349	100.0070	495
CITY OF NISSWA	1,547		473
League Of Minnesota Cities	1,202	10.44%	125
Beagae of Minimesous Cities	1,202	10.1170	125
CITY OF NORCROSS	,		
League Of Minnesota Cities	254	10.44%	27
	254		27 27
CITY OF NORTH BRANCH			
League Of Minnesota Cities	4,430	10.44%	462
	4,430		462
CITY OF NORTH MANKATO			
Highway 14 Partnership	1,000	32.00%	320
Coalition Of Greater Minnesota Cities	12,764	20.00%	2,553
League Of Minnesota Cities	7,069 20,833	10.44%	738 3,611
CITY OF NORTH OAKS	20,633		3,011
League Of Minnesota Cities	2,719	10.44%	284
League Of Willinesota Cities	2,719	10.44/0	284
CITY OF NORTH ST. PAUL	- ,, 1)		201
Association Of Metropolitan Municipalities	3,750	29.00%	1,088
League Of Minnesota Cities	7,534	10.44%	787
	11,284		1,874
CITY OF NORTHFIELD			
Minnesota Environmental Science And Economic Review Bd.	2,767	1.70%	47
League Of Minnesota Cities	9,230	10.44%	964
CVEN OF NORTHONE	11,997		1,011
CITY OF NORTHOME	277	10 440/	20
League Of Minnesota Cities Minnesota Association Of Small Cities	277	10.44%	29 166
Minnesota Association Of Small Cities	166 443	100.00%	166 195
CITY OF NORTHROP	773		173
League Of Minnesota Cities	264	10.44%	28
Minnesota Association Of Small Cities	161	100.00%	161
The state of the s	425	100.0070	188
CITY OF NORWOOD YOUNG AMERICA			
League Of Minnesota Cities	2,114	10.44%	221
	2,114		221

Name of Entity Association Name	Total Dues Paid	Proportion of Dues Used for Lobbying	Total Dues Used for Lobbying
CITY OF OAK GROVE			
League Of Minnesota Cities	4,415	10.44%	461
North Metro Mayors Association	2,233	11.23%	251
	6,648		712
CITY OF OAK PARK HEIGHTS	-,		
Association Of Metropolitan Municipalities	1,395	29.00%	405
Coalition Of Utility Cities	6,068	19.00%	1,153
League Of Minnesota Cities	2,792	10.44%	291
Deagle of Hamilebook Onio	10,255	10,0	1,849
CITY OF OAKDALE	10,200		2,0 12
Association Of Metropolitan Municipalities	6,189	29.00%	1,795
League Of Minnesota Cities	12,693	10.44%	1,325
League of Minnesota Otties	18,882	10.1170	3,120
CITY OF ODESSA	10,002		0,120
League Of Minnesota Cities	254	10.44%	27
League Of Willinesona Cities	254	10.4470	27 27
CITY OF ODIN	254		21
	254	10.44%	27
League Of Minnesota Cities	254 254	10.44%	27
CITY OF OGEMA	234		21
	254	10 440/	27
League Of Minnesota Cities	<u>254</u>	10.44%	27 27
CHTY OF OCH VIE	254		21
CITY OF OGILVIE	4.5.1	10.440/	45
League Of Minnesota Cities	451	10.44%	47
Minnesota Association Of Small Cities	224	100.00%	224
	675		271
CITY OF OKABENA			
League Of Minnesota Cities	254	10.44%	27
Minnesota Association Of Small Cities	148	100.00%	148
	402		174
CITY OF OKLEE			
League Of Minnesota Cities	370	10.44%	39
Minnesota Association Of Small Cities	199	100.00%	199
	569		238
CITY OF OLIVIA			
League Of Minnesota Cities	1,848	10.44%	193
	1,848		193
CITY OF ONAMIA			
League Of Minnesota Cities	661	10.44%	69
Minnesota Association Of Small Cities	298	100.00%	298
	959		367
CITY OF ORMSBY			
League Of Minnesota Cities	254	10.44%	27
Unit is a second of the	_ 	, •	<i></i>

Name of Entity Association Name	Total Dues Paid	Proportion of Dues Used for Lobbying	Total Dues Used for Lobbying
Minnesota Association Of Small Cities	131	100.00%	131
CITY OF ORONO Association Of Metropolitan Municipalities	385 2,450	29.00%	157 711
League Of Minnesota Cities	4,956	10.44%	517
CITY OF ORONOCO	7,406		1,228
League Of Minnesota Cities	674	10.44%	70
Minnesota Association Of Small Cities	309 983	100.00%	309 380
CITY OF ORR League Of Minnesota Cities	278	10.44%	29
Minnesota Association Of Small Cities	165	100.44%	165
CITY OF ORTONVILLE	443		194
League Of Minnesota Cities	1,480	10.44%	155
Minnesota Association Of Small Cities	680	100.00%	680
CITY OF OSAKIS	2,160		835
League Of Minnesota Cities	1,002	10.44%	105
Minnesota Association Of Small Cities	472 1,474	100.00%	472 576
CITY OF OSLO		10.440/	
League Of Minnesota Cities Minnesota Association Of Small Cities	331 185	10.44% 100.00%	35 185
CITY OF OSSEO	516	100.0078	219
Association Of Metropolitan Municipalities	1,036	29.00%	300
League Of Minnesota Cities	1,866	10.44%	195
CHEV OF OCTE ANDER	2,902		495
CITY OF OSTRANDER League Of Minnesota Cities	266	10 440/	20
League Of Minnesota Cities	266 266	10.44%	28 28
CITY OF OTSEGO		10 440/	
League Of Minnesota Cities	4,385 4,385	10.44%	458 458
CITY OF OTTERTAIL	4,505		430
League Of Minnesota Cities	369	10.44%	39
Minnesota Association Of Small Cities	197	100.00%	197
CITY OF OWATONNA	566		235
Highway 14 Partnership	5,000	32.00%	1,600
Coalition Of Greater Minnesota Cities	24,940	20.00%	4,988

Name of Entity Association Name	Total Dues Paid	Proportion of Dues Used for Lobbying	Total Dues Used for Lobbying
League Of Minnesota Cities	11,346	10.44%	1,185
	41,286		7,773
CITY OF PALISADE			
League Of Minnesota Cities	254	10.44%	27
Minnesota Association Of Small Cities	130	100.00%	130
CITY OF PARK RAPIDS	384		156
League Of Minnesota Cities	2,158	10.44%	225
Minnesota Association Of Small Cities	916	100.44%	916
Willingsom Association of Sman Cities	3,074	100.0070	1,141
CITY OF PARKERS PRAIRIE	2,07.		-,
League Of Minnesota Cities	741	10.44%	77
	741		77 77
CITY OF PAYNESVILLE			
League Of Minnesota Cities	1,669	10.44%	174
Minnesota Association Of Small Cities	746	100.00%	746
CHEM OF DELICAN BARDES	2,415		920
CITY OF PELICAN RAPIDS	2 002	20.000/	500
Coalition Of Greater Minnesota Cities League Of Minnesota Cities	2,993 1,433	20.00% 10.44%	599 150
Minnesota Environmental Science And Economic Review Bd.	362	10.44%	6
Triminesom Environmental Science 7 and Economic Review Bd.	4,788	1.7070	754
CITY OF PEMBERTON	,		
League Of Minnesota Cities	254	10.44%	27
	254		27
CITY OF PENNOCK			
League Of Minnesota Cities	411	10.44%	43
Minnesota Association Of Small Cities	215	100.00%	215
CITY OF PEQUOT LAKES	626		258
League Of Minnesota Cities	691	10.44%	72
League Of Minnesota Cities	691	10.44/0	72
CITY OF PERHAM	0,1		
Coalition Of Greater Minnesota Cities	3,869	20.00%	774
League Of Minnesota Cities	1,702	10.44%	178
Minnesota Association Of Small Cities	751	100.00%	751
	6,322		1,703
CITY OF PERLEY			
League Of Minnesota Cities	254	10.44%	27
Minnesota Association Of Small Cities	125	100.00%	125
CITY OF PETERSON	379		152
League Of Minnesota Cities	254	10.44%	27
League Of Millinesota Cities	234	10.4470	21

Name of Entity Association Name	Total Dues Paid	Proportion of Dues Used for Lobbying	Total Dues Used for Lobbying
Minnesota Association Of Small Cities	131	100.00%	131
	385		157
CITY OF PIERZ	0.62	10 440/	00
League Of Minnesota Cities	862 862	10.44%	90 90
CITY OF PILLAGER	802		90
League Of Minnesota Cities	322	10.44%	34
Minnesota Association Of Small Cities	179	100.00%	179
THINGSOW TROOP OF SHIWIT CIVES	501	100.0070	213
CITY OF PINE CITY			
League Of Minnesota Cities	1,994	10.44%	208
	1,994		208
CITY OF PINE ISLAND			
League Of Minnesota Cities	1,646	10.44%	172
Minnesota Association Of Small Cities	728	100.00%	728
CITY OF DIVIED IN	2,374		900
CITY OF PINE RIVER	751	10.440/	70
League Of Minnesota Cities	751 751	10.44%	78 78
CITY OF PINE SPRINGS	731		76
League Of Minnesota Cities	388	10.44%	41
Minnesota Association Of Small Cities	205	100.00%	205
	593		246
CITY OF PIPESTONE			
Coalition Of Greater Minnesota Cities	4,164	20.00%	833
League Of Minnesota Cities	3,120	10.44%	326
Higher Education Cities Partnership	500	5.00%	25
CHEW OF BLAINWIN	7,784		1,184
CITY OF PLAINVIEW	2 114	10.44%	221
League Of Minnesota Cities	2,114 2,114	10.44%	221 221
CITY OF PLATO	2,117		221
League Of Minnesota Cities	313	10.44%	33
Minnesota Association Of Small Cities	177	100.00%	177
	490		210
CITY OF PLEASANT LAKE			
League Of Minnesota Cities	452	10.44%	47 47
	452		47
CITY OF PLUMMER			
League Of Minnesota Cities	276	10.44%	29
Minnesota Association Of Small Cities	164	100.00%	164
CITY OF PLYMOUTH	440		193
Association Of Metropolitan Municipalities	10 120	29.00%	2 040
Association Of Metropolitan Municipanties	10,139	∠9.UU%o	2,940

Name of Entity Paid Used for Lobbying League Of Minnesota Cities 20,590 10,49% 2,150 10,49% 2,150 10,49% 2,150 10,49% 2,150 10,49% 2,150 10,49% 2,150 10,49% 2,150 10,49% 2,150 10,49% 2,150 10,49% 2,150 10,49% 2,150 10,49% 2,150 10,49% 2,150 10,49% 2,150 10,49% 2,150 10,49% 2,150 10,49% 2,150 10,49% 2,150 10,49% 2,150 10,49% 2,150 10,49% 2,150 10,49% 1,150 10,49% 1,150 10,49% 1,150 10,49% 1,150 10,49% 1,150 10,49% 1,150 10,49% 1,150 10,49% 1,150 10,49% 1,150 10,49% 1,150 10,49% 1,150 10,49% 1,150 10,49% 1,150 10,49% 1,150 10,49% 1,150 10,49% 1,150 10,49% 1,150 1,150 1,150 1,150 1,150 1,150 1,150 1,150 1,150 1,150 1,150 1,150 1,150 1,150 1,150 1,150 1,150 1,150 1,150 1,150 1,150 1,150 1,150 1,150 1,150 1,150 1,150 1,150 1,150 1,150 1,150 1,150 1,150 1,150 1,150 1,150 1,150 1,150 1,150 1,150 1,150 1,150 1,150 1,150 1,150 1,150 1,150 1,150 1,150 1,150 1,150 1,150 1,150 1,150 1,150 1,150 1,150 1,150 1,150 1,150 1,150 1,150 1,150 1,150 1,150 1,150 1,150 1,150 1,150 1,150 1,150 1,150 1,150 1,150 1,150 1,150 1,150 1,150 1,150 1,150 1,150 1,150 1,150 1,150 1,150 1,150 1,150 1,150 1,150 1,150 1,150 1,150 1,150 1,150 1,150 1,150 1,150 1,150 1,150 1,150 1,150 1,150 1,150 1,150 1,150 1,150 1,150 1,150 1,150 1,150 1,150 1,150 1,150 1,150 1,150 1,150 1,150 1,150 1,150 1,150 1,150 1,150 1,150 1,150 1,150 1,150 1,150 1,150 1,150 1,150 1,150 1,150 1,150 1,150 1,150 1,150 1,150 1,150 1,150 1,150 1,150 1,150 1,150 1,150 1,150 1,150 1,150 1,150 1,150 1,150 1,150 1,150 1,150 1,150 1,150 1,150 1,150 1,150 1,150 1,150 1,150 1,150 1,150 1,150 1,150 1,		Total	Proportion of Dues	Total Dues Used
League Of Minnesota Cities 20,590 10,44% 2,150 Municipal Legislative Commission 11,500 70,00% 8,050 Suburban Transit Association 8,500 75,00% 6,375 10,48% 27 10,44% 27 10,44% 27 10,44% 27 10,44% 27 10,44% 27 10,44% 27 10,44% 27 10,44% 27 10,44% 27 10,44% 116 10,48% 116 10,48% 116 10,48% 116 10,48% 116 10,48% 116 10,48% 116 10,48% 116 10,48% 116 10,48% 116 10,48% 116 10,48% 116 10,48% 116 10,48% 116 10,48% 116 10,48% 116 10,48% 116 10,48% 10,00% 10,48% 10,00% 10,48% 10,00% 10,48% 10,00% 10,48% 10,00% 10,48% 10,48% 10,48% 10,48% 10,48% 10,48% 10,48% 10,48% 10,48% 10,48% 10,48% 10,48% 10,48% 10,48% 10,48% 10,48% 10,48% 10,48% 10,48% 10,48% 10,44% 10,48% 10,48% 10,44% 10,48% 10,48% 10,44% 10,48% 10,44% 10,48% 10,44% 10,48% 10,44% 10,48% 10,44% 10,48% 10,44% 10,48% 10,44% 10,48% 10,44% 10,48% 10,44% 10,44% 10,44% 10,44% 10,44% 10,44% 10,44% 10,44% 10,44% 10,44% 10,44% 10,44% 10,44% 10,44% 10,44% 10,44% 10,44% 10,44% 10,44% 10,44% 10,44% 10,44% 10,44% 10,44% 10,44% 10,44% 10,44% 10,44% 10,44% 10,44% 10,44% 10,44% 10,44% 10,44% 10,44% 10,44% 10,44% 10,44% 10,44% 10,44% 10,44% 10,44% 10,44% 10,44% 10,44% 10,44% 10,44% 10,44% 10,44% 10,44% 10,44% 10,44% 10,44% 10,44% 10,44% 10,44% 10,44% 10,44% 10,44% 10,44% 10,44% 10,44% 10,44% 10,44% 10,44% 10,44% 10,44% 10,44% 10,44% 10,44% 10,44% 10,44% 10,44% 10,44% 10,44% 10,44% 10,44% 10,44% 10,44% 10,44% 10,44% 10,44% 10,44% 10,44% 10,44% 10,44% 10,44% 10,44% 10,44% 10,44% 10,44% 10,44% 10,44% 10,44% 10,44% 10,44% 10,44% 10,44% 10,44% 10,44% 10,44% 10,44% 10,44% 10,44% 10,44% 10,44% 10,44% 10,44% 10,44% 10,44% 10,44% 10,44% 1	Name of Entity	Dues		for
Municipal Legislative Commission 11,500 70,00% 8,050 Suburban Transit Association 8,500 75,00% 6,375 CITY OF PORTER 50,729 19,515 League Of Minnesota Cities 254 10,44% 27 CITY OF PRESTON 1,110 10,44% 116 Minnesota Association Of Small Cities 498 100,00% 498 CITY OF PRINCETON 2,778 10,44% 290 League Of Minnesota Cities 2,778 10,44% 290 CITY OF PRINSBURG 2,778 10,44% 250 League Of Minnesota Cities 427 10,44% 250 CITY OF PRIOR LAKE 409 29,00% 1,188 League Of Minnesota Cities 4,095 29,00% 1,188 League Of Minnesota Cities 8,594 10,44% 897 Suburban Transit Association 2,293 75,00% 2,203 League Of Minnesota Cities 2,108 10,44% 897 Suburban Transit Association 308 10,44% 20	Association Name	Paid	Lobbying	Lobbying
Suburban Transit Association 8,500 75,00% 6,375 CITY OF PORTER 254 10,44% 27 CITY OF PRESTON 254 27 League Of Minnesota Cities 1,110 10,44% 11 Minnesota Association Of Small Cities 498 100,00% 498 CITY OF PRINCETON 1,608 614 CITY OF PRINSBURG 2,778 290 CITY OF PRINSBURG 427 10,44% 45 Minnesota Association Of Small Cities 219 100,00% 219 CITY OF PRIOR LAKE 427 10,44% 45 Association Of Mctropolitan Municipalities 4,095 29,00% 1,188 League Of Minnesota Cities 8,594 10,44% 897 Suburban Transit Association 2,937 75,00% 2,203 CITY OF PROCTOR 15,626 4,288 CITY OF RACINE 2,108 10,44% 220 CITY OF RACINE 2,108 10,44% 32 CITY OF RAMSEY 308 10,44% 10,2	League Of Minnesota Cities	20,590	10.44%	2,150
CITY OF PORTER League Of Minnesota Cities 254 10.44% 27 27 254 27 27 254 27 27 254 27 27 254 27 27 254 27 27 254 27 27 254 27 27 254 27 254 27 254 27 254 27 254 27 254 27 254 27 254 254 254 254 254 254 254 254 254 254 254 254 254 254 254 254 254 254 254 254 254 254 254 254 254 254 254 254 254 254 254 254 254 254 254 254 254 254 254 254 254 254 254 254 254 254 254 254 254 254 254 254 254 254 254 254 254 254 254 254 254 254 254 254 254 254 254 254 254 254 254 254 254 254 254 254 254 254 254 254 254 254 254 254 254 254 254 254 254 254 254 254 254 254 254 254 254 254 254 254 254 254 254 254 254 254 254 254 254 254 254 254 254 254 254 254 254 254 254 254 254 254 254 254 254 254 254 254 254 254 254 254 254 254 254 254 254 254 254 254 254 254 254 254 254 254 254 254 254 254 254 254 254 254 254 254 254 254 254 254 254 254 254 254 254 254 254 254 254 254 254 254 254 254 254 254 254 254 254 254 254 254 254 254 254 254 254 254 254 254 254 254 254 254 254 254 254 254 254 254 254 254 254 254 254 254 254 254 254 254 254 254 254 254 254 254 254 254 254 254 254 254 254 254 254 254 254 254 254 254 254 254 254 254 254 254 254 254 254 254 254 254 254 254 254 254 254 254 254 254 254 254 254 254 254 254 254 254 254 254 254 254 254 254 254 254 254 254 254 254 254 254 254 254 254 254 254 254 254 254 254 254 254 254 254 254 254 254 254 254 254 254 254 254 254 254 254 25				
CHTY OF PORTER 254 10.44% 27 League Of Minnesota Cities 254 10.44% 27 CHTY OF PRESTON 310 10.44% 116 League Of Minnesota Cities 498 100.00% 498 CHTY OF PRINCETON 1,608 614 CHTY OF PRINCETON 2,778 10.44% 290 CHTY OF PRINSBURG 2,778 10.44% 290 CHTY OF PRINSBURG 427 10.44% 45 Minnesota Association Of Small Cities 427 10.44% 45 Association Of Metropolitan Municipalities 4,095 29.00% 1,188 League Of Minnesota Cities 8,594 10,040% 897 Suburban Transit Association 2,937 75.00% 2,203 CITY OF PROCTOR 2,108 10.44% 897 League Of Minnesota Cities 308 10.44% 32 CITY OF RACINE 2,108 10.44% 32 CITY OF RAMSEY 308 30 32 League Of Minnesota Cities	Suburban Transit Association		75.00%	
League Of Minnesota Cities 254 10.44% 27 27 254 27 27 254 27 27 254 27 27 254 27 27 254 27 27 254 27 27 254 27 254 27 254 27 254 27 254 27 254 27 254 27 254 254 254 254 254 254 254 254 254 254 254 254 254 254 254 254 254 254 254 254 254 254 254 254 254 254 254 254 254 254 254 254 254 254 254 254 254 254 254 254 254 254 254 254 254 254 254 254 254 254 254 254 254 254 254 254 254 254 254 254 254 254 254 254 254 254 254 254 254 254 254 254 254 254 254 254 254 254 254 254 254 254 254 254 254 254 254 254 254 254 254 254 254 254 254 254 254 254 254 254 254 254 254 254 254 254 254 254 254 254 254 254 254 254 254 254 254 254 254 254 254 254 254 254 254 254 254 254 254 254 254 254 254 254 254 254 254 254 254 254 254 254 254 254 254 254 254 254 254 254 254 254 254 254 254 254 254 254 254 254 254 254 254 254 254 254 254 254 254 254 254 254 254 254 254 254 254 254 254 254 254 254 254 254 254 254 254 254 254 254 254 254 254 254 254 254 254 254 254 254 254 254 254 254 254 254 254 254 254 254 254 254 254 254 254 254 254 254 254 254 254 254 254 254 254 254 254 254 254 254 254 254 254 254 254 254 254 254 254 254 254 254 254 254 254 254 254 254 254 254 254 254 254 254 254 254 254 254 254 254 254 254 254 254 254 254 254 254 254 254 254 254 254 254 254 254 254 254 254 254 254 254 254 254 254 254 254 254 254 254 254 254 254 254 254 254 254 254 254 254 254 254 254	CHEN, OF DODALD	50,729		19,515
CITY OF PRESTON League Of Minnesota Cities 1,110 10,44% 116 Minnesota Association Of Small Cities 498 100,00% 498 100,00% 498 100,00% 498 100,00% 498 100,00% 498 100,00% 498 100,00% 498 100,00% 498 100,00% 498 100,00% 498 100,00% 100,00% 100,00% 100,00% 100,00% 100,00% 100,00% 100,00% 100,00% 100,00% 100,00% 100,00% 100,00% 100,00% 100,00% 100,00% 100,00% 100,00% 100,00% 100,00% 100,00% 100,00% 100,00% 100,00% 100,00% 100,00% 100,00% 100,00% 100,00% 100,00% 100,00% 100,00% 100,00% 100,00% 100,00% 100,00% 100,00% 100,00% 100,00% 100,00% 100,00% 100,00% 100,00% 100,00% 100,00% 100,00% 100,00% 100,00% 100,00% 100,00% 100,00% 100,00% 100,00% 100,00% 100,00% 100,00% 100,00% 100,00% 100,00% 100,00% 100,00% 100,00% 100,00% 100,00% 100,00% 100,00% 100,00% 100,00% 100,00% 100,00% 100,00% 100,00% 100,00% 100,00% 100,00% 100,00% 100,00% 100,00% 100,00% 100,00% 100,00% 100,00% 100,00% 100,00% 100,00% 100,00% 100,00% 100,00% 100,00% 100,00% 100,00% 100,00% 100,00% 100,00% 100,00% 100,00% 100,00% 100,00% 100,00% 100,00% 100,00% 100,00% 100,00% 100,00% 100,00% 100,00% 100,00% 100,00% 100,00% 100,00% 100,00% 100,00% 100,00% 100,00% 100,00% 100,00% 100,00% 100,00% 100,00% 100,00% 100,00% 100,00% 100,00% 100,00% 100,00% 100,00% 100,00% 100,00% 100,00% 100,00% 100,00% 100,00% 100,00% 100,00% 100,00% 100,00% 100,00% 100,00% 100,00% 100,00% 100,00% 100,00% 100,00% 100,00% 100,00% 100,00% 100,00% 100,00% 100,00% 100,00% 100,00% 100,00% 100,00% 100,00% 100,00% 100,00% 100,00% 100,00% 100,00% 100,00% 100,00% 100,00% 100,00% 100,00% 100,00% 100,00% 100,00% 100,00% 100,00% 100,00% 100,00% 100,00% 100,00% 100,00% 100,00% 100,00% 100,00%		254	10 440/	27
CITY OF PRESTON League Of Minnesota Cities Minnesota Association Of Small Cities A98 100.00% 498 498 100.00% 498 498 100.00% 498 498 100.00% 498 498 100.00% 498 498 100.00% 498 498 100.00% 498 498 100.00% 498 498 100.00% 498 498 100.00% 498 498 498 498 498 498 498 498 498 498 498 498 498 498 498 498 498 498 498 498 498 498 498 498 498 498 498 498 498 498 498 498 498 498 498 498 498 498 498 498 498 498 498 498 498 498 498 498 498 498 498 498 498 498 498 498 498 498 498 498 498 498 498 498 498 498 498 498 498 498 498 498 498 498 498 498 498 498 498 498 498 498 498 498 498 498 498 498 498 498 498 498 498 498 498 498 498 498 498 498 498 498 498 498 498 498 498 498 498 498 498 498 498 498 498 498 498 498 498 498 498 498 498 498 498 498 498 498 498 498 498 498 498 498 498 498 498 498 498 498 498 498 498 498 498 498 498 498 498 498 498 498 498 498 498 498 498 498 498 498 498 498 498 498 498 498 498 498 498 498 498 498 498 498 498 498 498 498 498 498 498 498 498 498 498 498 498 498 498 498 498 498 498 498 498 498 498 498 498 498 498 498 498 498 498 498 498 498 498 498 498 498 498 498 498 498 498 498 498 498 498 498 498 498 498 498 498 498 498 498 498 498 498 498 498 498 498 498 498 498 498 498 498 498 498 498 498 498 498 498 498 498 498 498 498 498 498 498 498 498 498 498 498 498 498 498 498 498 498 498 498 498 498 498 498 498 498 498 498 498 498 498 498 498 498 498 498 498 498 498 498	League Of Minnesota Cities		10.44%	27
League Of Minnesota Cities 1,110 10,44% 498 100,00% 498 100,00% 498 100,00% 498 100,00% 498 100,00% 498 100,00% 498 100,00% 498 100,00% 498 100,00% 498 100,00% 498 100,00% 100,00% 100,00% 100,00% 100,00% 100,00% 100,00% 100,00% 100,00% 100,00% 100,00% 100,00% 100,00% 100,00% 100,00% 100,00% 100,00% 100,00% 100,00% 100,00% 100,00% 100,00% 100,00% 100,00% 100,00% 100,00% 100,00% 100,00% 100,00% 100,00% 100,00% 100,00% 100,00% 100,00% 100,00% 100,00% 100,00% 100,00% 100,00% 100,00% 100,00% 100,00% 100,00% 100,00% 100,00% 100,00% 100,00% 100,00% 100,00% 100,00% 100,00% 100,00% 100,00% 100,00% 100,00% 100,00% 100,00% 100,00% 100,00% 100,00% 100,00% 100,00% 100,00% 100,00% 100,00% 100,00% 100,00% 100,00% 100,00% 100,00% 100,00% 100,00% 100,00% 100,00% 100,00% 100,00% 100,00% 100,00% 100,00% 100,00% 100,00% 100,00% 100,00% 100,00% 100,00% 100,00% 100,00% 100,00% 100,00% 100,00% 100,00% 100,00% 100,00% 100,00% 100,00% 100,00% 100,00% 100,00% 100,00% 100,00% 100,00% 100,00% 100,00% 100,00% 100,00% 100,00% 100,00% 100,00% 100,00% 100,00% 100,00% 100,00% 100,00% 100,00% 100,00% 100,00% 100,00% 100,00% 100,00% 100,00% 100,00% 100,00% 100,00% 100,00% 100,00% 100,00% 100,00% 100,00% 100,00% 100,00% 100,00% 100,00% 100,00% 100,00% 100,00% 100,00% 100,00% 100,00% 100,00% 100,00% 100,00% 100,00% 100,00% 100,00% 100,00% 100,00% 100,00% 100,00% 100,00% 100,00% 100,00% 100,00% 100,00% 100,00% 100,00% 100,00% 100,00% 100,00% 100,00% 100,00% 100,00% 100,00% 100,00% 100,00% 100,00% 100,00% 100,00% 100,00% 100,00% 100,00% 100,00% 100,00% 100,00% 100,00% 100,00% 100,00% 100,00% 100,00% 100,00% 100,00% 100,00% 100,00% 100,00% 10	CITY OF PRESTON	234		21
Minnesota Association Of Small Cities 498 1,608 1,608 1,608 1,608 1,608 1,608 1,608 1,608 1,608 1,608 1,608 1,608 1,608 1,608 1,608 1,608 1,608 1,608 1,608 1,608 1,608 1,608 1,608 1,608 1,608 1,608 1,608 1,608 1,608 1,608 1,608 1,608 1,608 1,608 1,608 1,608 1,608 1,608 1,608 1,608 1,608 1,608 1,608 1,608 1,608 1,608 1,608 1,608 1,608 1,608 1,608 1,608 1,608 1,608 1,608 1,608 1,608 1,608 1,608 1,608 1,608 1,608 1,608 1,608 1,608 1,608 1,608 1,608 1,608 1,608 1,608 1,608 1,608 1,608 1,608 1,608 1,608 1,608 1,608 1,608 1,608 1,608 1,608 1,608 1,608 1,608 1,608 1,608 1,608 1,608 1,608 1,608 1,608 1,608 1,608 1,608 1,608 1,608 1,608 1,608 1,608 1,608 1,608 1,608 1,608 1,608 1,608 1,608 1,608 1,608 1,608 1,608 1,608 1,608 1,608 1,608 1,608 1,608 1,608 1,608 1,608 1,608 1,608 1,608 1,608 1,608 1,608 1,608 1,608 1,608 1,608 1,608 1,608 1,608 1,608 1,608 1,608 1,608 1,608 1,608 1,608 1,608 1,608 1,608 1,608 1,608 1,608 1,608 1,608 1,608 1,608 1,608 1,608 1,608 1,608 1,608 1,608 1,608 1,608 1,608 1,608 1,608 1,608 1,608 1,608 1,608 1,608 1,608 1,608 1,608 1,608 1,608 1,608 1,608 1,608 1,608 1,608 1,608 1,608 1,608 1,608 1,608 1,608 1,608 1,608 1,608 1,608 1,608 1,608 1,608 1,608 1,608 1,608 1,608 1,608 1,608 1,608 1,608 1,608 1,608 1,608 1,608 1,608 1,608 1,608 1,608 1,608 1,608 1,608 1,608 1,608 1,608 1,608 1,608 1,608 1,608 1,608 1,608 1,608 1,608 1,608 1,608 1,608 1,608 1,608 1,608 1,608 1,608 1,608 1,608 1,608 1,608 1,608 1,608 1,608 1,608 1,608 1,608 1,608 1,608 1,608 1,608 1,608 1,608 1,608 1,608 1,608 1,608 1,608 1,608 1,608 1,608 1,608 1,608 1,608 1,608 1,608 1,608 1,608 1,608 1,608 1,608 1,608 1,608 1,608 1,608 1,608 1,608 1,608 1,608 1,608 1,608 1,608 1,608 1,608 1,608 1,608 1,608 1,608 1,608 1,608 1,608 1,608 1,608 1,608 1,608 1,608 1,608 1,608 1,608 1,608 1,608 1,608 1,608 1,608 1,608 1,608 1,608 1,608 1,608 1,608 1,608 1,608 1,608 1,608 1,608 1,608 1,608 1,608 1,608 1,608 1,608 1,608 1,608 1,608 1,608 1,608 1,608 1,608 1,608 1,608 1,608 1,608 1,608 1,608 1,608 1,608 1,		1 110	10 44%	116
CITY OF PRINCETON League Of Minnesota Cities 2,778 10.44% 290 2,778 290 2,778 290 2,778 290 2,778 290 2,778 290 2,778 290 2,778 290 2,778 290 2,778 290 2,778 290 2,778 290 2,778 2,90 2,90 2,90 2,90 2,90 2,90 2,90 2,90 2,90 2,90 2,90 2,90 2,90 2,90 2,90 2,90 2,90 2,90 2,90 2,90 2,90 2,90 2,90 2,90 2,90 2,90 2,90 2,90 2,90 2,90 2,90 2,90 2,90 2,90 2,90 2,90 2,90 2,90 2,90 2,90 2,90 2,90 2,90 2,90 2,90 2,90 2,90 2,90 2,90 2,90 2,90 2,90 2,90 2,90 2,90 2,90 2,90 2,90 2,90 2,90 2,90 2,90 2,90 2,90 2,90 2,90 2,90 2,90 2,90 2,90 2,90 2,90 2,90 2,90 2,90 2,90 2,90 2,90 2,90 2,90 2,90 2,90 2,90 2,90 2,90 2,90 2,90 2,90 2,90 2,90 2,90 2,90 2,90 2,90 2,90 2,90 2,90 2,90 2,90 2,90 2,90 2,90 2,90 2,90 2,90 2,90 2,90 2,90 2,90 2,90 2,90 2,90 2,90 2,90 2,90 2,90 2,90 2,90 2,90 2,90 2,90 2,90 2,90 2,90 2,90 2,90 2,90 2,90 2,90 2,90 2,90 2,90 2,90 2,90 2,90 2,90 2,90 2,90 2,90 2,90 2,90 2,90 2,90 2,90 2,90 2,90 2,90 2,90 2,90 2,90 2,90 2,90 2,90 2,90 2,90 2,90 2,90 2,90 2,90 2,90 2,90 2,90 2,90 2,90 2,90 2,90 2,90 2,90 2,90 2,90 2,90 2,90 2,90 2,90 2,90 2,90 2,90 2,90 2,90 2,90 2,90 2,90 2,90 2,90 2,90 2,90 2,90 2,90 2,90 2,90 2,90 2,90 2,90 2,90 2,90 2,90 2,90 2,90 2,90 2,90 2,90 2,90 2,90 2,90 2,90 2,90 2,90 2,90 2,90 2,90 2,90 2,90 2,90 2,90 2,90 2,90 2,90 2,90 2,90 2,90 2,90 2,90 2,90 2,90 2,90 2,90 2,90 2,90 2,90 2,90 2,90 2,90 2,90 2,90 2,90 2,90 2,90 2,90 2,90 2,90 2,90 2,90 2,90 2,90 2,90 2,90 2,90 2,90 2,90 2,90 2,90 2,90 2,90 2,90 2,90 2,90 2,90 2,90 2,90	• 7			
League Of Minnesota Cities 2,778 10.44% 290 CITY OF PRINSBURG 2,778 10.44% 45 League Of Minnesota Cities 427 10.44% 45 Minnesota Association Of Small Cities 219 100.00% 219 CITY OF PRIOR LAKE 4,095 29.00% 1,188 League Of Minnesota Cities 8,594 10.44% 897 Suburban Transit Association 2,937 75.00% 2,203 CITY OF PROCTOR 15,626 4,288 CITY OF RACINE 2,108 10.44% 220 CITY OF RACINE 308 10.44% 32 CITY OF RAMSEY 308 10.44% 32 Association Of Metropolitan Municipalities 4,806 29.00% 1,394 League Of Minnesota Cities 10,343 10.44% 1,080 North Metro Mayors Association 24,873 3,566 CITY OF RANDALL League Of Minnesota Cities 483 10.44% 50 League Of Minnesota Cities 483 10.44% 50 </td <td></td> <td>1,608</td> <td></td> <td></td>		1,608		
2,778 290 CITY OF PRINSBURG League Of Minnesota Cities 427 10.44% 45 Minnesota Association Of Small Cities 219 100.00% 219 CITY OF PRIOR LAKE Association Of Metropolitan Municipalities 4,095 29.00% 1,188 League Of Minnesota Cities 8,594 10.44% 897 Suburban Transit Association 2,937 75.00% 2,203 CITY OF PROCTOR 15,626 4,288 League Of Minnesota Cities 2,108 10.44% 220 CITY OF RACINE 2,108 10.44% 32 League Of Minnesota Cities 308 10.44% 32 CITY OF RAMSEY 4,806 29.00% 1,394 League Of Minnesota Cities 10,343 10.44% 1,080 North Metro Mayors Association 9,724 11.23% 1,092 CITY OF RANDALL 24,873 3,566 CITY OF RANDALL 483 10.44% 50 Minnesota Cities 483		2 770	10.440/	200
CITY OF PRINSBURG League Of Minnesota Cities 427 10,44% 45 Minnesota Association Of Small Cities 219 100.00% 219 CITY OF PRIOR LAKE Association Of Metropolitan Municipalities 4,095 29.00% 1,188 League Of Minnesota Cities 8,594 10,44% 897 Suburban Transit Association 2,937 75.00% 2,203 Top of PROCTOR 15,626 4,288 CITY OF PROCTOR 2,108 10.44% 220 CITY OF RACINE 2,108 10.44% 32 League Of Minnesota Cities 308 10.44% 32 CITY OF RAMSEY 308 10.44% 32 CITY OF RAMSEY 4,806 29.00% 1,394 League Of Minnesota Cities 4,806 29.00% 1,080 North Metro Mayors Association 9,724 11.23% 1,092 CITY OF RANDALL 24,873 3,566 CITY OF RANDALPH 483 10,44% 50 Minnesota Associat	League Of Minnesota Cities		10.44%	
League Of Minnesota Cities 427 10.44% 219 100.00% 219 219 200.00% 219 200.00% 219 263 263 263 263 263 263 263 263 263 263 263 263 263 263 263 263 263 263 263 263 263 263 263 263 263 263 263 263 263 263 263 263 263 263 263 263 263 263 263 263 263 263 263 263 263 263 263 263 263 263 263 263 263 263 263 263 263 263 263 263 263 263 263 263 263 263 263 263 263 263 263 263 263 263 263 263 263 263 263 263 263 263 263 263 263 263 263 263 263 263 263 263 263 263 263 263 263 263 263 263 263 263 263 263 263 263 263 263 263 263 263 263 263 263 263 263 263 263 263 263 263 263 263 263 263 263 263 263 263 263 263 263 263 263 263 263 263 263 263 263 263 263 263 263 263 263 263 263 263 263 263 263 263 263 263 263 263 263 263 263 263 263 263 263 263 263 263 263 263 263 263 263 263 263 263 263 263 263 263 263 263 263 263 263 263 263 263 263 263 263 263 263 263 263 263 263 263 263 263 263 263 263 263 263 263 263 263 263 263 263 263 263 263 263 263 263 263 263 263 263 263 263 263 263 263 263 263 263 263 263 263 263 263 263 263 263 263 263 263 263 263 263 263 263 263 263 263 263 263 263 263 263 263 263 263 263 263 263 263 263 263 263 263 263 263 263 263 263 263 263 263 263 263 263 263 263 263 263 263 263 263 263 263 263 263 263 263 263 263 263 263 263 263 263 263 263 263 263 263 263 263 263 263 263 263 263 263 263 263 263 263 263 263 263 263 263 263 26	CITY OF PRINSRURG	2,778		290
Minnesota Association Of Small Cities 219 100.00% 219 CITY OF PRIOR LAKE Association Of Metropolitan Municipalities 4,095 29.00% 1,188 League Of Minnesota Cities 8,594 10.44% 897 Suburban Transit Association 2,937 75.00% 2,203 League Of Minnesota Cities 2,108 10.44% 220 CITY OF RACINE League Of Minnesota Cities 308 10.44% 32 CITY OF RAMSEY Association Of Metropolitan Municipalities 4,806 29.00% 1,394 League Of Minnesota Cities 10,343 10.44% 1,080 North Metro Mayors Association 9,724 11.23% 1,092 CITY OF RANDALL League Of Minnesota Cities 483 10.44% 50 Minnesota Association Of Small Cities 241 100.00% 241 CITY OF RANDOLPH League Of Minnesota Cities 343 10.44% 36 League Of Minnesota Cities 343 10.44% 36 CIT		427	10 44%	45
CITY OF PRIOR LAKE Association Of Metropolitan Municipalities 4,095 29.00% 1,188 League Of Minnesota Cities 8,594 10.44% 897 Suburban Transit Association 2,937 75.00% 2,203 Tis,626 4,288 CITY OF PROCTOR 2,108 10.44% 220 CITY OF RACINE League Of Minnesota Cities 308 10.44% 32 CITY OF RAMSEY Association Of Metropolitan Municipalities 4,806 29.00% 1,394 League Of Minnesota Cities 10,343 10.44% 1,080 North Metro Mayors Association 9,724 11.23% 1,092 CITY OF RANDALL 24,873 3,566 CITY OF RANDALL 483 10.44% 50 Minnesota Association Of Small Cities 483 10.44% 50 Minnesota Association Of Small Cities 241 100.00% 241 CITY OF RANDOLPH 1.234 10.44% 36 CITY OF RANDER				
Association Of Metropolitan Municipalities 4,095 29.00% 1,188 League Of Minnesota Cities 8,594 10.44% 897 Suburban Transit Association 2,937 75.00% 2,203 CITY OF PROCTOR League Of Minnesota Cities 2,108 10.44% 220 CITY OF RACINE League Of Minnesota Cities 308 10.44% 32 Association Of Metropolitan Municipalities 4,806 29.00% 1,394 League Of Minnesota Cities 10,343 10.44% 1,080 North Metro Mayors Association 9,724 11.23% 1,092 CITY OF RANDALL League Of Minnesota Cities 483 10.44% 50 Minnesota Association Of Small Cities 241 100.00% 241 CITY OF RANDOLPH League Of Minnesota Cities 343 10.44% 36 CITY OF RANDOLPH League Of Minnesota Cities 343 10.44% 36 CITY OF RANDOLPH League Of Minnesota Cities 343 10.44% 36 <	THINGSOW TABBOOTHERS OF SHAWING THE		100.0070	
League Of Minnesota Cities 8,594 10.44% 897 Suburban Transit Association 2,937 75.00% 2,203 CITY OF PROCTOR League Of Minnesota Cities 2,108 10.44% 220 CITY OF RACINE 308 10.44% 32 League Of Minnesota Cities 308 10.44% 32 CITY OF RAMSEY 4,806 29.00% 1,394 League Of Minnesota Cities 10,343 10.44% 1,080 North Metro Mayors Association 9,724 11.23% 1,092 CITY OF RANDALL 483 10.44% 50 Minnesota Association Of Small Cities 483 10.44% 50 Minnesota Association Of Small Cities 241 100.00% 241 CITY OF RANDOLPH 242 291 League Of Minnesota Cities 343 10.44% 36 CITY OF RANIER 343 10.44% 36	CITY OF PRIOR LAKE			
Suburban Transit Association 2,937 75.00% 2,203 CITY OF PROCTOR League Of Minnesota Cities 2,108 10.44% 220 CITY OF RACINE League Of Minnesota Cities 308 10.44% 32 CITY OF RAMSEY Association Of Metropolitan Municipalities 4,806 29.00% 1,394 League Of Minnesota Cities 10,343 10.44% 1,080 North Metro Mayors Association 9,724 11.23% 1,092 CITY OF RANDALL 24,873 3,566 CITY OF RANDALL 483 10.44% 50 Minnesota Association Of Small Cities 483 10.44% 50 Minnesota Association Of Small Cities 241 100.00% 241 CITY OF RANDOLPH League Of Minnesota Cities 343 10.44% 36 League Of Minnesota Cities 343 10.44% 36 CITY OF RANDOLPH 240 240 240 League Of Minnesota Cities 343 10.44% 36				•
15,626 4,288 CITY OF PROCTOR	• 7			
CITY OF PROCTOR League Of Minnesota Cities 2,108 10.44% 220 CITY OF RACINE League Of Minnesota Cities 308 10.44% 32 CITY OF RAMSEY Association Of Metropolitan Municipalities 4,806 29.00% 1,394 League Of Minnesota Cities 10,343 10.44% 1,080 North Metro Mayors Association 9,724 11.23% 1,092 CITY OF RANDALL League Of Minnesota Cities 483 10.44% 50 Minnesota Association Of Small Cities 483 10.44% 50 Minnesota Association Of Small Cities 241 100.00% 241 CITY OF RANDOLPH 242 291 CITY OF RANDER 343 10.44% 36 CITY OF RANIER 343 10.44% 36	Suburban Transit Association		75.00%	
League Of Minnesota Cities 2,108 10.44% 220 CITY OF RACINE League Of Minnesota Cities 308 10.44% 32 CITY OF RAMSEY Association Of Metropolitan Municipalities 4,806 29.00% 1,394 League Of Minnesota Cities 10,343 10.44% 1,080 North Metro Mayors Association 9,724 11.23% 1,092 CITY OF RANDALL 24,873 3,566 CITY OF RANDALL 483 10.44% 50 Minnesota Association Of Small Cities 483 10.44% 50 Minnesota Association Of Small Cities 241 100.00% 241 CITY OF RANDOLPH 242 291 League Of Minnesota Cities 343 10.44% 36 CITY OF RANIER 343 10.44% 36	CITY OF PROCTOR	15,020		4,200
2,108 220 CITY OF RACINE League Of Minnesota Cities 308 10.44% 32 CITY OF RAMSEY Association Of Metropolitan Municipalities 4,806 29.00% 1,394 League Of Minnesota Cities 10,343 10.44% 1,080 North Metro Mayors Association 9,724 11.23% 1,092 24,873 3,566 CITY OF RANDALL League Of Minnesota Cities 483 10.44% 50 Minnesota Association Of Small Cities 241 100.00% 241 CITY OF RANDOLPH League Of Minnesota Cities 343 10.44% 36 CITY OF RANIER		2 108	10 44%	220
League Of Minnesota Cities 308 10.44% 32 CITY OF RAMSEY Association Of Metropolitan Municipalities 4,806 29.00% 1,394 League Of Minnesota Cities 10,343 10.44% 1,080 North Metro Mayors Association 9,724 11.23% 1,092 CITY OF RANDALL 24,873 3,566 League Of Minnesota Cities 483 10.44% 50 Minnesota Association Of Small Cities 241 100.00% 241 CITY OF RANDOLPH 241 10.44% 36 League Of Minnesota Cities 343 10.44% 36 CITY OF RANIER 343 10.44% 36	Lougue of Minister of the		10.1170	
308 32 CITY OF RAMSEY Association Of Metropolitan Municipalities 4,806 29.00% 1,394 League Of Minnesota Cities 10,343 10.44% 1,080 North Metro Mayors Association 9,724 11.23% 1,092 24,873 3,566 CITY OF RANDALL 241 100.00% 241 League Of Minnesota Cities 483 10.44% 50 Minnesota Association Of Small Cities 241 100.00% 241 CITY OF RANDOLPH 241 291 League Of Minnesota Cities 343 10.44% 36 CITY OF RANIER 343 10.44% 36	CITY OF RACINE			
CITY OF RAMSEY Association Of Metropolitan Municipalities 4,806 29.00% 1,394 League Of Minnesota Cities 10,343 10.44% 1,080 North Metro Mayors Association 9,724 11.23% 1,092 24,873 3,566 CITY OF RANDALL League Of Minnesota Cities 483 10.44% 50 Minnesota Association Of Small Cities 241 100.00% 241 CITY OF RANDOLPH League Of Minnesota Cities 343 10.44% 36 CITY OF RANIER	League Of Minnesota Cities		10.44%	32
Association Of Metropolitan Municipalities 4,806 29.00% 1,394 League Of Minnesota Cities 10,343 10.44% 1,080 North Metro Mayors Association 9,724 11.23% 1,092 24,873 3,566 CITY OF RANDALL League Of Minnesota Cities 483 10.44% 50 Minnesota Association Of Small Cities 241 100.00% 241 CITY OF RANDOLPH League Of Minnesota Cities 343 10.44% 36 CITY OF RANIER		308		32
League Of Minnesota Cities 10,343 10.44% 1,080 North Metro Mayors Association 9,724 11.23% 1,092 24,873 3,566 CITY OF RANDALL League Of Minnesota Cities 483 10.44% 50 Minnesota Association Of Small Cities 241 100.00% 241 CITY OF RANDOLPH League Of Minnesota Cities 343 10.44% 36 CITY OF RANIER				
North Metro Mayors Association 9,724 11.23% 1,092 24,873 3,566 CITY OF RANDALL League Of Minnesota Cities 483 10.44% 50 Minnesota Association Of Small Cities 241 100.00% 241 CITY OF RANDOLPH 343 10.44% 36 League Of Minnesota Cities 343 10.44% 36 CITY OF RANIER 343 36				
24,873 3,566 CITY OF RANDALL League Of Minnesota Cities 483 10.44% 50 Minnesota Association Of Small Cities 241 100.00% 241 CITY OF RANDOLPH League Of Minnesota Cities 343 10.44% 36 CITY OF RANIER	17	,		
CITY OF RANDALL League Of Minnesota Cities 483 10.44% 50 Minnesota Association Of Small Cities 241 100.00% 241 CITY OF RANDOLPH League Of Minnesota Cities 343 10.44% 36 CITY OF RANIER	North Metro Mayors Association		11.2570	
Minnesota Association Of Small Cities 241 100.00% 241 291 CITY OF RANDOLPH League Of Minnesota Cities 343 10.44% 36 36 CITY OF RANIER 343 36 36	CITY OF RANDALL	21,070		2,500
Minnesota Association Of Small Cities 241 100.00% 241 291 CITY OF RANDOLPH League Of Minnesota Cities 343 10.44% 36 36 CITY OF RANIER 343 36 36	League Of Minnesota Cities	483	10.44%	50
CITY OF RANDOLPH League Of Minnesota Cities 343 10.44% 36 343 36 CITY OF RANIER 36	Minnesota Association Of Small Cities			241
League Of Minnesota Cities 343 10.44% 36 343 343 36 CITY OF RANIER 343 36		724		291
CITY OF RANIER 343		2.42	10.440/	2.6
CITY OF RANIER	League Of Minnesota Cities		10.44%	36
	CITY OF RANIER	343		30
254 27		254	10 44%	27
	Lougho Of Hillington Office		10,11/0	27

Name of Entity Association Name	Total Dues Paid	Proportion of Dues Used for Lobbying	Total Dues Used for Lobbying
CITY OF RAYMOND			
League Of Minnesota Cities	563	10.44%	59
Minnesota Association Of Small Cities	263	100.00%	263
	826		321
CITY OF RED LAKE FALLS			
League Of Minnesota Cities	1,103	10.44%	115
Minnesota Association Of Small Cities	491	100.00%	491
	1,594		606
CITY OF RED WING	16051	20.000/	2 271
Coalition Of Greater Minnesota Cities	16,854	20.00%	3,371
Coalition Of Utility Cities	25,854	19.00%	4,912
League Of Minnesota Cities Minnesota Environmental Science And Economic Review Bd.	8,961 4,312	10.44% 1.70%	936 73
Willinesota Elivirolimental Science And Economic Review Bd.	55,981	1.7070	9,292
CITY OF REDWOOD FALLS	33,701		7,272
Coalition Of Greater Minnesota Cities	6,905	20.00%	1,381
Minnesota Environmental Science And Economic Review Bd.	1,642	1.70%	28
League Of Minnesota Cities	3,576	10.44%	373
Deagae of Minnesota Cities	12,123	10.1170	1,782
CITY OF REMER	,		1,.02
League Of Minnesota Cities	326	10.44%	34
Dought of Minimotota Cities	326	10.1170	34
CITY OF RENVILLE			
League Of Minnesota Cities	1,009	10.44%	105
Minnesota Association Of Small Cities	458	100.00%	458
	1,467		564
CITY OF REVERE			
League Of Minnesota Cities	254	10.44%	27
	254		27
CITY OF RICE			
League Of Minnesota Cities	588	10.44%	61
Minnesota Association Of Small Cities	276	100.00%	276
	864		337
CITY OF RICHFIELD			
Association Of Metropolitan Municipalities	7,934	29.00%	2,301
League Of Minnesota Cities	14,958	10.44%	1,562
	22,892		3,862
CITY OF RICHMOND	0.5.6	10.4407	00
League Of Minnesota Cities	856	10.44%	89
Minnesota Association Of Small Cities	395	100.00%	395
CITY OF BIOLOGIA LE	1,251		485
CITY OF RICHVILLE	254	10 4407	27
League Of Minnesota Cities	<u>254</u>	10.44%	27 27
	254		21

Name of Entity Association Name	Total Dues Paid	Proportion of Dues Used for Lobbying	Total Dues Used for Lobbying
CITY OF RIVERTON			
League Of Minnesota Cities	254	10.44%	27
League of Minneson Offics	254	10.1170	27 27
CITY OF ROBBINSDALE	-0.		
Association Of Metropolitan Municipalities	4,123	29.00%	1,196
League Of Minnesota Cities	8,116	10.44%	847
North Metro Mayors Association	6,757	11.23%	759
North Metro Mayors Association	18,996	11.23/0	2,802
CITY OF DOCHECTED	10,990		2,002
CITY OF ROCHESTER	5,000	22.000/	1 (00
Highway 14 Partnership	5,000	32.00%	1,600
Coalition Of Greater Minnesota Cities	80,000	20.00%	16,000
Minnesota Environmental Science And Economic Review Bd.	10,000	1.70%	170
League Of Minnesota Cities	22,021	10.44%	2,299
	117,021		20,069
CITY OF ROCK CREEK			
League Of Minnesota Cities	875	10.44%	91
Minnesota Association Of Small Cities	400	100.00%	400
	1,275		491
CITY OF ROCKFORD			
League Of Minnesota Cities	2,425	10.44%	253
Minnesota Association Of Small Cities	988	100.00%	988
	3,413		1,241
CITY OF ROCKVILLE			
League Of Minnesota Cities	540	10.44%	56
Minnesota Association Of Small Cities	259	100.00%	259
Timilesom Tissociation of Sman Cities	799	100.0070	315
CITY OF ROGERS	,,,,		010
League Of Minnesota Cities	1,905	10.44%	199
League Of Millinesota Cities	1,905	10.4470	199
CITY OF DOLLINGSTONE	1,903		199
CITY OF ROLLINGSTONE	502	10.440/	61
League Of Minnesota Cities	583	10.44%	61
Minnesota Association Of Small Cities	277	100.00%	277
	860		338
CITY OF RONNEBY			
League Of Minnesota Cities	254	10.44%	27 27
	254		27
CITY OF ROOSEVELT			
League Of Minnesota Cities	254	10.44%	27
Minnesota Association Of Small Cities	141	100.00%	141
	395		167
CITY OF ROSCOE			
Minnesota Association Of Small Cities	136	100.00%	136
Timilesom resolution of Singil Ones	136	100.0070	136
	100		100

Name of Entity Association Name	Total Dues Paid	Proportion of Dues Used for Lobbying	Total Dues Used for Lobbying
CITY OF ROSE CREEK			
League Of Minnesota Cities	339	10.44%	35
Minnesota Association Of Small Cities	187	100.00%	187
	526		223
CITY OF ROSEAU			
Coalition Of Greater Minnesota Cities	3,759	20.00%	752
League Of Minnesota Cities	1,943	10.44%	203
Minnesota Association Of Small Cities	848	100.00%	848
Willingsom Association Of Sinan Cities	6,550	100.0070	1,802
CITY OF ROSEMOUNT	0,330		1,002
	2 724	20.000/	1 002
Association Of Metropolitan Municipalities	3,734	29.00%	1,083
League Of Minnesota Cities	7,865	10.44%	821
Suburban Transit Association	2,629	75.00%	1,972
CHEN, OF DOCEMH I F	14,228		3,876
CITY OF ROSEVILLE		• • • • • • • •	
Association Of Metropolitan Municipalities	7,645	29.00%	2,217
League Of Minnesota Cities	15,031	10.44%	1,569
Municipal Legislative Commission	8,577	70.00%	6,004
North Metro I35W Corridor Coalition	21,118	3.11%	656
	52,371		10,446
CITY OF ROTHSAY			
League Of Minnesota Cities	394	10.44%	41
Minnesota Association Of Small Cities	207	100.00%	207
	601		248
CITY OF ROUND LAKE			
League Of Minnesota Cities	391	10.44%	41
Minnesota Association Of Small Cities	208	100.00%	208
	599		249
CITY OF ROYALTON			
League Of Minnesota Cities	669	10.44%	70
Minnesota Association Of Small Cities	306	100.00%	306
Timile Sour Tabboolution of Sman Cities	975	100.0070	376
CITY OF RUSH CITY	7.0		0,0
League Of Minnesota Cities	1,211	10.44%	126
Minnesota Association Of Small Cities	524	100.4476	524
Willinesota Association Of Sinan Cities	1,735	100.0070	651
CITY OF DUCHEODS	1,733		031
CITY OF RUSHFORD	2 112	20.000/	(22
Coalition Of Greater Minnesota Cities	3,113	20.00%	623
League Of Minnesota Cities	1,191	10.44%	124
	4,304		747
CITY OF RUSHFORD VILLAGE			
League Of Minnesota Cities	561	10.44%	59 59
	561		59

Name of Entity Association Name	Total Dues Paid	Proportion of Dues Used for Lobbying	Total Dues Used for Lobbying
CITY OF RUSHMORE			
League Of Minnesota Cities	329	10.44%	34
Minnesota Association Of Small Cities	185	100.00%	185
	514		219
CITY OF RUSSELL			
League Of Minnesota Cities	346	10.44%	36 36
CHEVI OF DATEMENT	346		36
CITY OF RUTHTON	201	10 440/	2.1
League Of Minnesota Cities Minnesota Association Of Small Cities	301 174	10.44% 100.00%	31 174
Willinesota Association Of Smail Cities	475	100.0076	205
CITY OF RUTLEDGE	475		203
League Of Minnesota Cities	254	10.44%	27
League of Minnesota Ottles	254	10.1170	27 27
CITY OF SABIN			
League Of Minnesota Cities	419	10.44%	44
Minnesota Association Of Small Cities	217	100.00%	217
	636		261
CITY OF SACRED HEART			
League Of Minnesota Cities	471	10.44%	49
Minnesota Association Of Small Cities	239 710	100.00%	239 288
CITY OF SANBORN	/10		200
League Of Minnesota Cities	385	10.44%	40
League Of Millinesota Cities	385	10.4470	40
CITY OF SANDSTONE	000		
League Of Minnesota Cities	1,503	10.44%	157
Zongwo or miniotow chies	1,503	10.1.70	157
CITY OF SARGEANT	,		
League Of Minnesota Cities	254	10.44%	27 27
	254		27
CITY OF SARTELL			
Coalition Of Greater Minnesota Cities	9,551	20.00%	1,910
League Of Minnesota Cities	5,634	10.44%	588
CITY OF CALIF CENTRE	15,185		2,498
CITY OF SAUK CENTRE League Of Minnesota Cities	2 (01	10 440/	201
Minnesota Association Of Small Cities	2,691 1,117	10.44% 100.00%	281 1,117
Terminosom Association Of Sinan Cities	3,808	100.0070	1,398
CITY OF SAUK RAPIDS	2,000		1,070
Coalition Of Greater Minnesota Cities	11,837	20.00%	2,367
League Of Minnesota Cities	6,182	10.44%	645
	18,019		3,013

Name of Entity Association Name	Total Dues Paid	Proportion of Dues Used for Lobbying	Total Dues Used for Lobbying
CITY OF SAVAGE			
Association Of Metropolitan Municipalities	4,487	29.00%	1,301
League Of Minnesota Cities	9,986	10.44%	1,043
Suburban Transit Association	3,408	75.00%	2,556
	17,881		4,900
CITY OF SCANLON	600	10.440/	7.1
League Of Minnesota Cities	680	10.44%	71
Minnesota Association Of Small Cities	314 994	100.00%	314 385
CITY OF SEAFORTH)) 4		303
League Of Minnesota Cities	254	10.44%	27
League of Willinesota Cities	254	10.4470	27
CITY OF SEBEKA	20.		
League Of Minnesota Cities	528	10.44%	55
Minnesota Association Of Small Cities	257	100.00%	257
	785		312
CITY OF SEDAN			
League Of Minnesota Cities	254	10.44%	27 27
	254		27
CITY OF SHAFER			
League Of Minnesota Cities	357	10.44%	37
Minnesota Association Of Small Cities	193	100.00%	193
CITY OF SHAKOPEE	550		230
Association Of Metropolitan Municipalities	4 226	29.00%	1,255
League Of Minnesota Cities	4,326 9,602	10.44%	1,233
Suburban Transit Association	3,209	75.00%	2,407
SWOWING THE STOCK	17,137	72.0070	4,664
CITY OF SHELLY	,		,
League Of Minnesota Cities	254	10.44%	27
	254		27
CITY OF SHERBURN			
League Of Minnesota Cities	809	10.44%	84
Minnesota Association Of Small Cities	388	100.00%	388
CHTM OF CHIEFU IN	1,197		473
CITY OF SHEVLIN	254	10 440/	27
League Of Minnesota Cities	254 254	10.44%	27 27
CITY OF SHOREVIEW	254		<i>L 1</i>
League Of Minnesota Cities	12,754	10.44%	1,332
Municipal Legislative Commission	6,607	70.00%	4,625
North Metro I35W Corridor Coalition	14,920	3.11%	463
	34,281	· - · - · - · · ·	6,420

Name of Entity Association Name	Total Dues Paid	Proportion of Dues Used for Lobbying	Total Dues Used for Lobbying
CITY OF SHOREWOOD			
Association Of Metropolitan Municipalities	2,254	29.00%	654
League Of Minnesota Cities	4,600	10.44%	480
	6,854		1,134
CITY OF SILVER BAY			
League Of Minnesota Cities	1,479	10.44%	154
Range Association Of Municipalities & Schools	347	50.00%	174
Minnesota Association Of Small Cities	676	100.00%	676
CITY OF SILVER LAKE	2,502		1,003
League Of Minnesota Cities	622	10.44%	65
Minnesota Association Of Small Cities	294	100.00%	294
	916		359
CITY OF SKYLINE	215	10 440/	22
League Of Minnesota Cities	315	10.44%	33
Minnesota Association Of Small Cities	179 494	100.00%	179 212
CITY OF SLAYTON	494		212
League Of Minnesota Cities	1,536	10.44%	160
Minnesota Association Of Small Cities	699	100.00%	699
	2,235		860
CITY OF SLEEPY EYE			
League Of Minnesota Cities	2,593	10.44%	271
	2,593		271
CITY OF SOBIESKI		10.110/	
League Of Minnesota Cities	254	10.44%	27
CHTY OF COLUMNY	254		27
CITY OF SOLWAY	254	10 440/	27
League Of Minnesota Cities	254	10.44%	27
CHTY OF COLUMN II AVEN	254		27
CITY OF SOUTH HAVEN	254	10 440/	27
League Of Minnesota Cities Minnesota Association Of Small Cities	254 145	10.44% 100.00%	27 145
Willinesota Association Of Smail Cities	399	100.0076	145 171
CITY OF SOUTH ST. PAUL	3//		1/1
League Of Minnesota Cities	10,946	10.44%	1,143
Association Of Metropolitan Municipalities	4,563	29.00%	1,323
CITY OF SPICER	15,509		2,466
League Of Minnesota Cities	885	10.44%	92
Minnesota Association Of Small Cities	408	100.00%	408
	1,293	100.0070	501
CITY OF SPRING GROVE			
League Of Minnesota Cities	921	10.44%	96

Name of Entity Association Name	Total Dues Paid	Proportion of Dues Used for Lobbying	Total Dues Used for Lobbying
Minnesota Association Of Small Cities	422	100.00%	422
	1,343		518
CITY OF SPRING HILL			
League Of Minnesota Cities	254	10.44%	27
Minnesota Association Of Small Cities	113	100.00%	113
	367		140
CITY OF SPRING LAKE PARK			
Association Of Metropolitan Municipalities	2,283	29.00%	662
League Of Minnesota Cities	4,633	10.44%	484
North Metro Mayors Association	2,233	11.23%	251
	9,149		1,397
CITY OF SPRING PARK			
Association Of Metropolitan Municipalities	660	29.00%	191
League Of Minnesota Cities	1,329	10.44%	139
Minnesota Association Of Small Cities	570	100.00%	570
	2,559		900
CITY OF SPRING VALLEY		10.4407	400
League Of Minnesota Cities	1,757	10.44%	183
Minnesota Association Of Small Cities	780	100.00%	780
CHEM OF CODINGENEY D	2,537		963
CITY OF SPRINGFIELD	1 5 5 5	10.440/	1.60
League Of Minnesota Cities	1,555	10.44%	162
Minnesota Association Of Small Cities	708	100.00%	708 871
CITY OF COLLAW LAIVE	2,263		8/1
CITY OF SQUAW LAKE	254	10 440/	27
League Of Minnesota Cities	254	10.44%	27 27
CHEM OF CH. AMERICANA	254		21
CITY OF ST. ANTHONY	0.660	20.000/	770
Association Of Metropolitan Municipalities	2,662	29.00%	772
League Of Minnesota Cities	5,345	10.44%	558
CITY OF CT. ANTHONY ICTE ADMOL	8,007		1,330
CITY OF ST. ANTHONY [STEARNS]	254	10 440/	27
League Of Minnesota Cities	254 254	10.44%	27 27
CITY OF CT AUCUCTA	254		21
CITY OF ST. AUGUSTA	2 107	10 440/	220
League Of Minnesota Cities	2,197	10.44%	229
CHEW OF CH. DONIE & CHIC	2,197		229
CITY OF ST. BONIFACIUS	1.000	10 4407	120
League Of Minnesota Cities	1,320	10.44%	138
	1,320		138
CITY OF ST. CHARLES	4 = 0 :	• • • • • • • • • • • • • • • • • • • •	6.1.5
Coalition Of Greater Minnesota Cities	4,594	20.00%	919
League Of Minnesota Cities	2,178	10.44%	227

Name of Entity Association Name	Total Dues Paid	Proportion of Dues Used for Lobbying	Total Dues Used for Lobbying
Minnesota Association Of Small Cities	930	100.00%	930
CITY OF ST. CLAIR League Of Minnesota Cities	7,702 573	10.44%	2,077 60
League Of Millinesota Cities	573	10.44 / 0	60
CITY OF ST. CLOUD	0.0		
Coalition Of Greater Minnesota Cities Minnesota Environmental Science And Economic Review Bd.	65,584 9,924	20.00% 1.70%	13,117 169
League Of Minnesota Cities	20,248	10.44%	2,114
CITY OF ST. FRANCIS	95,756		15,399
Association Of Metropolitan Municipalities League Of Minnesota Cities Minnesota Association Of Small Cities	1,310 3,060 1,144	29.00% 10.44% 100.00%	380 319 1,144
Trimmesom Tissociation of Sman Cities	5,514	100.0070	1,843
CITY OF ST. HILAIRE League Of Minnesota Cities	286	10.44%	30
Minnesota Association Of Small Cities	168 454	100.00%	168 198
CITY OF ST. JAMES Coalition Of Greater Minnesota Cities		20.00%	
League Of Minnesota Cities	5,403 3,046	10.44%	1,081 318
CITY OF ST. JOSEPH	8,449	10.11/0	1,399
League Of Minnesota Cities	3,411	10.44%	356
CITY OF ST. LEO	3,411		356
League Of Minnesota Cities	254	10.44%	27
Minnesota Association Of Small Cities	122	100.00%	122
CHEM OF CIT. I OTHE DADY	376		148
CITY OF ST. LOUIS PARK Association Of Metropolitan Municipalities	8,856	29.00%	2,568
League Of Minnesota Cities	17,789	10.44%	1,857
Bougas of Framedow Cives	26,645	10,0	4,425
CITY OF ST. MARTIN			
League Of Minnesota Cities	279	10.44%	29
Minnesota Association Of Small Cities	165 444	100.00%	165 194
CITY OF ST. MARY'S POINT	777		174
League Of Minnesota Cities	331	10.44%	35 35
CITY OF ST. MICHAEL	331		35
League Of Minnesota Cities	5,266	10.44%	550
Zenga or minimoom omeo	5,266	10.11/0	550

Name of Entity Association Name	Total Dues Paid	Proportion of Dues Used for Lobbying	Total Dues Used for Lobbying
CITY OF ST. PAUL			
Association Of Metropolitan Municipalities	18,616	29.00%	5,399
League Of Minnesota Cities	36,962	10.44%	3,859
	55,578		9,257
CITY OF ST. PAUL PARK		• • • • • • • •	.
Association Of Metropolitan Municipalities	1,733	29.00%	503
League Of Minnesota Cities	3,467 5,200	10.44%	362 865
CITY OF ST. PETER	3,200		803
Coalition Of Greater Minnesota Cities	9,517	20.00%	1,903
League Of Minnesota Cities	6,223	10.44%	650
League of Minnesota Cities	15,740	10.4470	2,553
CITY OF ST. ROSA			_,
League Of Minnesota Cities	254	10.44%	27
	254		27 27
CITY OF ST. STEPHEN			
League Of Minnesota Cities	673	10.44%	70
	673		70
CITY OF STACY			
League Of Minnesota Cities	957	10.44%	100
CHEVI OF CHAPLES	957		100
CITY OF STAPLES	2.072	20.000/	704
Coalition Of Greater Minnesota Cities	3,972	20.00%	794
League Of Minnesota Cities	2,090 6,062	10.44%	218 1,013
CITY OF STARBUCK	0,002		1,013
League Of Minnesota Cities	893	10.44%	93
League of Minnesota Cities	893	10.4470	93
CITY OF STEEN	32		7.0
League Of Minnesota Cities	254	10.44%	27
	254		27 27
CITY OF STEPHEN			
League Of Minnesota Cities	553	10.44%	58
Minnesota Association Of Small Cities	266	100.00%	266
	819		323
CITY OF STEWART			
League Of Minnesota Cities	473	10.44%	49
Minnesota Association Of Small Cities	237 710	100.00%	237 286
CITY OF STEWARTVILLE	/10		200
Coalition Of Greater Minnesota Cities	3,500	20.00%	700
League Of Minnesota Cities	3,630	10.44%	379
Zengae OI Hillington Cineo	7,130	10.11/0	1,079
	, -		,

Name of Entity Association Name	Total Dues Paid	Proportion of Dues Used for Lobbying	Total Dues Used for Lobbying
CITY OF STILLWATER			
Association Of Metropolitan Municipalities	4,502	29.00%	1,306
League Of Minnesota Cities	9,106	10.44%	951
	13,608		2,256
CITY OF STOCKTON	400	10.440/	
League Of Minnesota Cities Minnesota Association Of Small Cities	490 241	10.44% 100.00%	51 241
Millinesota Association Of Sman Cities	731	100.00%	292
CITY OF STORDEN	701		
League Of Minnesota Cities	266	10.44%	28
·	266		28 28
CITY OF STRANDQUIST			
League Of Minnesota Cities	254	10.44%	27 27
CHEW OF CHARGEON LAIVE	254		27
CITY OF STURGEON LAKE League Of Minnesota Cities	267	10.44%	28
Minnesota Association Of Small Cities	159	100.44%	28 159
Triminesom Tissociation of Smain Otios	426	100.0070	187
CITY OF SUNBURG			
League Of Minnesota Cities	254	10.44%	27
Minnesota Association Of Small Cities	129	100.00%	129
CUTY OF CUNFICH LAIZE	383		156
CITY OF SUNFISH LAKE	202	29.00%	59
Association Of Metropolitan Municipalities League Of Minnesota Cities	203 418	29.00% 10.44%	39 44
Beagae of Minnesota Cities	621	10.1170	103
CITY OF SWANVILLE			
League Of Minnesota Cities	302	10.44%	32
	302		32
CITY OF TACONITE			
League Of Minnesota Cities	301	10.44% 50.00%	31
Range Association Of Municipalities & Schools Minnesota Association Of Small Cities	215 172	100.00%	108 172
Willinesota Association of Sman Cities	688	100.0070	311
CITY OF TAMARACK	000		011
League Of Minnesota Cities	254	10.44%	27 27
	254		27
CITY OF TAUNTON			_
League Of Minnesota Cities	254	10.44%	27
CITY OF TAYLORS FALLS	254		27
League Of Minnesota Cities	647	10.44%	68
League Of Minnesota Cities	647	10.74/0	68
	0.7		00

Name of Entity Association Name	Total Dues Paid	Proportion of Dues Used for Lobbying	Total Dues Used for Lobbying
CITY OF TENSTRIKE			
League Of Minnesota Cities	254	10.44%	27 27
	254		27
CITY OF THIEF RIVER FALLS			
Coalition Of Greater Minnesota Cities	10,417	20.00%	2,083
League Of Minnesota Cities	5,372	10.44%	561
Minnesota Environmental Science And Economic Review Bd.	1,928	1.70%	33
	17,717		2,677
CITY OF THOMSON	254	10.440/	27
League Of Minnesota Cities	254	10.44%	27
Minnesota Association Of Small Cities	131 385	100.00%	131 157
CITY OF TINTAH	303		15/
League Of Minnesota Cities	254	10.44%	27
League Of Minnesota Cities	254 254	10.4470	27 27
CITY OF TONKA BAY	234		21
League Of Minnesota Cities	1,095	10.44%	114
League Of Willinesota Cities	1,095	10.4470	114
CITY OF TOWER	1,075		111
League Of Minnesota Cities	422	10.44%	44
Range Association Of Municipalities & Schools	215	50.00%	108
Minnesota Association Of Small Cities	217	100.00%	217
	854		369
CITY OF TRACY			
League Of Minnesota Cities	1,446	10.44%	151
Minnesota Association Of Small Cities	669	100.00%	669
	2,115		820
CITY OF TRAIL			
League Of Minnesota Cities	254	10.44%	27
	254		27
CITY OF TRIMONT			
League Of Minnesota Cities	580	10.44%	61
Minnesota Association Of Small Cities	276	100.00%	276
CALLY OF MD OPERATOR	856		336
CITY OF TROMMALD	254	10 440/	27
League Of Minnesota Cities	254	10.44%	27 27
CITY OF TRUMAN	254		21
CITY OF TRUMAN	046	10 440/	00
League Of Minnesota Cities Minnesota Association Of Small Cities	946 435	10.44% 100.00%	99 435
Mininesota Association of Small Cities	1,381	100.0076	435 533
CITY OF TWIN LAKES	1,301		333
League Of Minnesota Cities	254	10.44%	27
League Of Millinesota Cities	254 254	10.44/0	27
	234		<i>4 1</i>

Name of Entity Association Name	Total Dues Paid	Proportion of Dues Used for Lobbying	Total Dues Used for Lobbying
CITY OF TWIN VALLEY			
League Of Minnesota Cities	637	10.44%	67
Minnesota Association Of Small Cities	294	100.00%	294
	931		361
CITY OF TWO HARBORS			
League Of Minnesota Cities	2,483	10.44%	259
Range Association Of Municipalities & Schools Minnesota Association Of Small Cities	347 1,096	50.00% 100.00%	174
Willinesota Association Of Small Cities	3,926	100.0076	1,096 1,529
CITY OF TYLER	3,720		1,327
League Of Minnesota Cities	908	10.44%	95
Minnesota Association Of Small Cities	423	100.00%	423
Timiledom Fissociation of Small Cities	1,331	100.0070	518
CITY OF ULEN)		
League Of Minnesota Cities	447	10.44%	47
Minnesota Association Of Small Cities	227	100.00%	227
	674		274
CITY OF UNDERWOOD			
League Of Minnesota Cities	314	10.44%	33
	314		33
CITY OF UPSALA			
League Of Minnesota Cities	362	10.44%	38
Minnesota Association Of Small Cities	196	100.00%	196
OUTS OF UTIOA	558		234
CITY OF UTICA	254	10 440/	27
League Of Minnesota Cities Minnesota Association Of Small Cities	254 147	10.44% 100.00%	27 147
Willinesota Association Of Sman Cities	401	100.0076	174
CITY OF VADNAIS HEIGHTS	401		1/4
League Of Minnesota Cities	7,837	10.44%	818
Deague of Minnesota Ottes	7,837	10.11/0	818
CITY OF VERGAS	.,,,,		010
League Of Minnesota Cities	279	10.44%	29
	279		29
CITY OF VERMILLION			
League Of Minnesota Cities	431	10.44%	45
Minnesota Association Of Small Cities	221	100.00%	221
	652		266
CITY OF VERNDALE			
League Of Minnesota Cities	453	10.44%	47
Minnesota Association Of Small Cities	224	100.00%	224
	677		271

Name of Entity		Total	Proportion of Dues	Total Dues Used
CITY OF VERNON CENTER League Of Minnesota Cities 308 10.44% 32 32 32 338 308 308 308 308 308 308 308 308 308 308 308 308 308 308 308 308 308 308 308 308 308 308 308 308 308 308 308 308 308 308 308 308 308 308 308 308 308 308 308 308 308 308 308 308 308 308 308 308 308 308 308 308 308 308 308 308 308 308 308 308 308 308 308 308 308 308 308 308 308 308 308 308 308 308 308 308 308 308 308 308 308 308 308 308 308 308 308 308 308 308 308 308 308 308 308 308 308 308 308 308 308 308 308 308 308 308 308 308 308 308 308 308 308 308 308 308 308 308 308 308 308 308 308 308 308 308 308 308 308 308 308 308 308 308 308 308 308 308 308 308 308 308 308 308 308 308 308 308 308 308 308 308 308 308 308 308 308 308 308 308 308 308 308 308 308 308 308 308 308 308 308 308 308 308 308 308 308 308 308 308 308 308 308 308 308 308 308 308 308 308 308 308 308 308 308 308 308 308 308 308 308 308 308 308 308 308 308 308 308 308 308 308 308 308 308 308 308 308 308 308 308 308 308 308 308 308 308 308 308 308 308 308 308 308 308 308 308 308 308 308 308 308 308 308 308 308 308 308 308 308 308 308 308 308 308 308 308 308 308 308 308 308 308 308 308 308 308 308 308 308 308 308 308 308 308 308 308 308 308 308 308 308 308 308 308 308 308 308 308 308 308 308 308 308 308 308 308 308 308 308 308 308 308 308 308 308 308 308 308 308 308 308 308 308 308 308 308 308 308 308 308 308 308 308 308 308	Name of Entity	Dues		for
League Of Minnesota Cities 308 10.44% 32 308 308 308 308 308 308 308 308 308 308 308 308 308 308 308 308 308 308 308 308 308 308 308 308 308 308 308 308 308 308 308 308 308 308 308 308 308 308 308 308 308 308 308 308 308 308 308 308 308 308 308 308 308 308 308 308 308 308 308 308 308 308 308 308 308 308 308 308 308 308 308 308 308 308 308 308 308 308 308 308 308 308 308 308 308 308 308 308 308 308 308 308 308 308 308 308 308 308 308 308 308 308 308 308 308 308 308 308 308 308 308 308 308 308 308 308 308 308 308 308 308 308 308 308 308 308 308 308 308 308 308 308 308 308 308 308 308 308 308 308 308 308 308 308 308 308 308 308 308 308 308 308 308 308 308 308 308 308 308 308 308 308 308 308 308 308 308 308 308 308 308 308 308 308 308 308 308 308 308 308 308 308 308 308 308 308 308 308 308 308 308 308 308 308 308 308 308 308 308 308 308 308 308 308 308 308 308 308 308 308 308 308 308 308 308 308 308 308 308 308 308 308 308 308 308 308 308 308 308 308 308 308 308 308 308 308 308 308 308 308 308 308 308 308 308 308 308 308 308 308 308 308 308 308 308 308 308 308 308 308 308 308 308 308 308 308 308 308 308 308 308 308 308 308 308 308 308 308 308 308 308 308 308 308 308 308 308 308 308 308 308 308 308 308 308 308 308 308 308 308 308 308 308 308 308 308 308 308 308 308 308 308 308 308 308 308 308 308 308 308 308 308 308 308 308 308 308 308 308 308 308 308 308	Association Name	Paid		Lobbying
CITY OF VESTA				
CITY OF VESTA League Of Minnesota Cities 307 10.44% 32 Minnesota Association Of Small Cities 176 100.00% 176 176 176 176 176 176 176 176 176 176 176 176 176 176 176 176 176 176 176 176 176 176 176 176 176 176 176 176 176 176 176 176 176 176 176 176 176 176 176 176 176 176 176 176 176 176 176 176 176 176 176 176 176 176 176 176 176 176 176 176 176 176 176 176 176 176 176 176 176 176 176 176 176 176 176 176 176 176 176 176 176 176 176 176 176 176 176 176 176 176 176 176 176 176 176 176 176 176 176 176 176 176 176 176 176 176 176 176 176 176 176 176 176 176 176 176 176 176 176 176 176 176 176 176 176 176 176 176 176 176 176 176 176 176 176 176 176 176 176 176 176 176 176 176 176 176 176 176 176 176 176 176 176 176 176 176 176 176 176 176 176 176 176 176 176 176 176 176 176 176 176 176 176 176 176 176 176 176 176 176 176 176 176 176 176 176 176 176 176 176 176 176 176 176 176 176 176 176 176 176 176 176 176 176 176 176 176 176 176 176 176 176 176 176 176 176 176 176 176 176 176 176 176 176 176 176 176 176 176 176 176 176 176 176 176 176 176 176 176 176 176 176 176 176 176 176 176 176 176 176 176 176 176 176 176 176 176 176 176 176 176 176 176 176 176 176 176 176 176 176 176 176 176 176 176 176 176 176 176 176 176 176 176 176 176 176 176 176 176 176 176 176 176 176 176 176 176 176 176 176 176 176 176 176 176 176 176 176 176 176 176 176 176 176 176 176 176 176 176 176 176	League Of Minnesota Cities		10.44%	32
League Of Minnesota Cities 307 10.44% 32 Minnesota Association Of Small Cities 483 208 CITY OF VICTORIA Association Of Metropolitan Municipalities 1.256 29.00% 364 League Of Minnesota Cities 3.970 648 CITY OF VIKING 3.970 648 CITY OF VIKING 253 254 10.44% 27 27 27 27 27 27 27 2	CITY OF VECTA	308		32
Minnesota Association Of Small Cities 176 100.00% 176 CITY OF VICTORIA 483 208 Association Of Metropolitan Municipalities 1,256 29.00% 364 League Of Minnesota Cities 2,714 10.44% 283 3,970 648 CITY OF VIKING 254 10.44% 27 League Of Minnesota Cities 124 100.00% 124 100.00% 124 CITY OF VILLARD 254 10.44% 27 League Of Minnesota Cities 254 10.44% 27 CITY OF VINING 254 10.44% 27 CITY OF VIRGINIA 254 10.44% 27 CITY OF VIRGINIA 254 10.44% 594 Range Association Of Municipalities & Schools 8,890 20.00% 1,778 League Of Minnesota Cities 8,890 20.00% 2,13 Highway 53 Taskforce 2,000 10.00% 2,000 TOTY OF WABASHA 1,819 10.44% 190 League Of Minnesota Cities		307	10 44%	32
CITY OF VICTORIA	• 7			
Association Of Metropolitan Municipalities 1,256 29,00% 364 League Of Minnesota Cities 3,970 648 CITY OF VIKING 254 10,44% 27 League Of Minnesota Cities 254 10,44% 27 Minnesota Association Of Small Cities 378 150 CITY OF VILLARD 254 10,44% 27 League Of Minnesota Cities 254 10,44% 27 CITY OF VINING 254 10,44% 27 CITY OF VIRGINIA 254 10,44% 27 Collition Of Greater Minnesota Cities 8,890 20,00% 1,778 League Of Minnesota Cities 8,890 20,00% 1,778 League Of Minnesota Cities 4,66 50,00% 213 Highway 53 Taskforce 2,000 100,00% 2,000 CITY OF WABASHA League Of Minnesota Cities 1,819 10,44% 190 Minnesota Association Of Small Cities 548 10,44% 57 CITY OF WABASSO 2,619 990	Triminesom Tissociumon of Simun Cines		100.0070	
League Of Minnesota Cities 2,714 10.44% 283 3,970 648 648 648 648 648 648 648 648 648 648 648 648 648 648 648 648 648 648 648 648 648 648 648 648 648 648 648 648 648 648 648 648 648 648 648 648 648 648 648 648 648 648 648 648 648 648 648 648 648 648 648 648 648 648 648 648 648 648 648 648 648 648 648 648 648 648 648 648 648 648 648 648 648 648 648 648 648 648 648 648 648 648 648 648 648 648 648 648 648 648 648 648 648 648 648 648 648 648 648 648 648 648 648 648 648 648 648 648 648 648 648 648 648 648 648 648 648 648 648 648 648 648 648 648 648 648 648 648 648 648 648 648 648 648 648 648 648 648 648 648 648 648 648 648 648 648 648 648 648 648 648 648 648 648 648 648 648 648 648 648 648 648 648 648 648 648 648 648 648 648 648 648 648 648 648 648 648 648 648 648 648 648 648 648 648 648 648 648 648 648 648 648 648 648 648 648 648 648 648 648 648 648 648 648 648 648 648 648 648 648 648 648 648 648 648 648 648 648 648 648 648 648 648 648 648 648 648 648 648 648 648 648 648 648 648 648 648 648 648 648 648 648 648 648 648 648 648 648 648 648 648 648 648 648 648 648 648 648 648 648 648 648 648 648 648 648 648 648 648 648 648 648 648 648 648 648 648 648 648 648 648 648 648 648 648 648 648 648 648 648 648 648 648 648 648 648 648 648 648 648 648 648 648 648 648 648 648 648 648 648 648 648 648 648 648 648 648 648 648 648 648 648 648 648 648 648 648 648 648 648 648	CITY OF VICTORIA			
CITY OF VIKING League Of Minnesota Cities 254 10.44% 27 27 254 10.00% 124 28 28 28 28 27 28 28 28				
CITY OF VIKING League Of Minnesota Cities 254 10.44% 27 Minnesota Association Of Small Cities 124 100.00% 124 100.00% 125 150 150 150 150 150 150 150 150 150 150 150 150 150 150 150 150 150 150 150 150 150 150 150 150 150 150 150 150 150 150 150 150 150 150 150 150 150 150 150 150 150 150 150 150 150 150 150 150 150 150 150 150 150 150 150 150 150 150 150 150 150 150 150 150 150 150 150 150 150 150 150 150 150 150 150 150 150 150 150 150 150 150 150 150 150 150 150 150 150 150 150 150 150 150 150 150 150 150 150 150 150 150 150 150 150 150 150 150 150 150 150 150 150 150 150 150 150 150 150 150 150 150 150 150 150 150 150 150 150 150 150 150 150 150 150 150 150 150 150 150 150 150 150 150 150 150 150 150 150 150 150 150 150 150 150 150 150 150 150 150 150 150 150 150 150 150 150 150 150 150 150 150 150 150 150 150 150 150 150 150 150 150 150 150 150 150 150 150 150 150 150 150 150 150 150 150 150 150 150 150 150 150 150 150 150 150 150 150 150 150 150 150 150 150 150 150 150 150 150 150 150 150 150 150 150 150 150 150 150 150 150 150 150 150 150 150 150 150 150 150 150 150 150 150 150 150 150 150 150 150 150 150 150 150 150 150 150 150 150 150 150 150 150 150 150 150 150 150 150 150 150 150 150 150 150 150 150 150 150 150 150 150 150 150 150 150 150 150 150 150 150 150 150 150 150 150 150 150 150 150 150 150 150 150 150 150 150 150 150 150 150 150 150 150 150 150 150	League Of Minnesota Cities		10.44%	
League Of Minnesota Cities Minnesota Association Of Small Cities 254 10.44% 100.00% 124 27 124 Minnesota Association Of Small Cities 378 150 CITY OF VILLARD League Of Minnesota Cities 254 254 10.44% 27 CITY OF VINING League Of Minnesota Cities 254 254 10.44% 27 CITY OF VIRGINIA Coalition Of Greater Minnesota Cities 8,890 20.00% 20.00% 21 1,778 League Of Minnesota Cities 5,691 10.44% 594 594 Range Association Of Municipalities & Schools 426 50.00% 213 213 Highway 53 Taskforce 17,007 4,585 CITY OF WABASHA League Of Minnesota Cities 800 100.00% 800 Minnesota Association Of Small Cities 800 100.00% 800 CITY OF WABASSO League Of Minnesota Cities 548 10.44% 57 Minnesota Association Of Small Cities 3,905 10.44% 408 CITY OF WACONIA League Of Minnesota Cities 3,905 10.44% 408 COalition Of Greater Minnesota Cities 3,905 10.44% 310 Coalition Of Greater Min	CITY OF VIKING	3,970		048
Minnesota Association Of Small Cities 124 100.00% 124 CITY OF VILLARD League Of Minnesota Cities 254 10.44% 27 CITY OF VINING League Of Minnesota Cities 254 10.44% 27 CITY OF VIRGINIA Coalition Of Greater Minnesota Cities 8,890 20.00% 1,778 League Of Minnesota Cities 5,691 10.44% 594 Range Association Of Municipalities & Schools 426 50.00% 213 Highway 53 Taskforce 17,007 4,585 CITY OF WABASHA League Of Minnesota Cities 1,819 10.44% 190 Minnesota Association Of Small Cities 800 100.00% 800 CITY OF WABASSO 2,619 990 CITY OF WACONIA 814 323 League Of Minnesota Cities 3,905 10.44% 57 Minnesota Association Of Small Cities 3,905 10.44% 408 CITY OF WACONIA 266 100.00% 266		254	10 44%	27
CITY OF VILLARD League Of Minnesota Cities 254 10.44% 27 254 27 254 27 254 27 254 27 254 27 254 27 254 27 254 27 254 27 254 27 254 27 254 27 254 27 254 27 254 27 254 27 254 27 254 27 254 27 254 27 254 27 254 27 254 27 254 254 27 254 254 27 254 254 254 254 27 254 254 254 254 254 254 254 254 254 254 255 255 255 255 255 255 255 255 255 255 255 255 255 255 255 255 255 255 255 255 255 255 255 255 255 255 255 255 255 255 255 255 255 255 255 255 255 255 255 255 255 255 255 255 255 255 255 255 255 255 255 255 255 255 255 255 255 255 255 255 255 255 255 255 255 255 255 255 255 255 255 255 255 255 255 255 255 255 255 255 255 255 255 255 255 255 255 255 255 255 255 255 255 255 255 255 255 255 255 255 255 255 255 255 255 255 255 255 255 255 255 255 255 255 255 255 255 255 255 255 255 255 255 255 255 255 255 255 255 255 255 255 255 255 255 255 255 255 255 255 255 255 255 255 255 255 255 255 255 255 255 255 255 255 255 255 255 255 255 255 255 255 255 255 255 255 255 255 255 255 255 255 255 255 255 255 255 255 255 255 255 255 255 255 255 255 255 255 255 255 255 255 255 255 255 255 255 255 255 255 255 255 255 255 255 255 255 255 255 255 255 255 255 255 255 255 255 255 255 255 255 255 255 255 255 255 255 255 255 255 255 255 255 255 255 255 255 255 255 255 255 255 255 255 255 255 255 255 255 255 255 255 255 255 255 255 255 255 255 255 255 255 255 255 255 255 255				
League Of Minnesota Cities 254 10.44% 27 CITY OF VINING League Of Minnesota Cities 254 10.44% 27 CITY OF VIRGINIA Coalition Of Greater Minnesota Cities 8,890 20.00% 1,778 League Of Minnesota Cities 5,691 10,44% 594 Range Association Of Municipalities & Schools 426 50.00% 213 Highway 53 Taskforce 2,000 100.00% 2,000 17,007 4,585 CITY OF WABASHA League Of Minnesota Cities 1,819 10.44% 190 Minnesota Association Of Small Cities 2,619 990 CITY OF WABASSO League Of Minnesota Cities 548 10.44% 57 Minnesota Association Of Small Cities 266 100.00% 266 CITY OF WACONIA League Of Minnesota Cities 3,905 10.44% 408 CITY OF WADENA Cualition Of Greater Minnesota Cities 5,284 20.00% 1,057 <		378		150
CITY OF VINING League Of Minnesota Cities 254 10.44% 27 27 254 27 27 254 27 27 254 27 27 254 27 27 254 27 27 254 27 27 254 27 27 254 27 27 254 27 27 254 27 27 254 27 27 254 27 27 254 27 27 254 27 27 254 27 27 254 27 27 254 27 27 27 27 27 27 27 2				
CITY OF VINING League Of Minnesota Cities 254 10.44% 27 CITY OF VIRGINIA Coalition Of Greater Minnesota Cities 8.890 20.00% 1,778 League Of Minnesota Cities 5.691 10.44% 594 Range Association Of Municipalities & Schools 426 50.00% 213 Highway 53 Taskforce 2,000 100.00% 2,000 League Of Minnesota Cities 1,819 10.44% 190 Minnesota Association Of Small Cities 800 100.00% 800 CITY OF WABASSO 2,619 990 CITY OF WABASSO 266 100.00% 266 League Of Minnesota Cities 548 10.44% 57 Minnesota Association Of Small Cities 266 100.00% 266 CITY OF WACONIA 3,905 10.44% 408 League Of Minnesota Cities 3,905 10.44% 408 Coalition Of Greater Minnesota Cities 5,284 20.00% 1,057 League Of Minnesota Cities 2,966 <t< td=""><td>League Of Minnesota Cities</td><td></td><td>10.44%</td><td>27</td></t<>	League Of Minnesota Cities		10.44%	27
League Of Minnesota Cities 254 10.44% 27 CITY OF VIRGINIA Coalition Of Greater Minnesota Cities 8.890 20.00% 1,778 League Of Minnesota Cities 5,691 10.44% 594 Range Association Of Municipalities & Schools 426 50.00% 213 Highway 53 Taskforce 2,000 100.00% 2,000 Try OF WABASHA League Of Minnesota Cities 1,819 10.44% 190 Minnesota Association Of Small Cities 800 100.00% 800 CITY OF WABASSO League Of Minnesota Cities 548 10.44% 57 Minnesota Association Of Small Cities 266 100.00% 266 CITY OF WACONIA League Of Minnesota Cities 3,905 10.44% 408 COalition Of Greater Minnesota Cities 5,284 20.00% 1,057 League Of Minnesota Cities 5,284 20.00% 1,057 League Of Minnesota Cities 5,284 20.00% 1,057	CITY OF VINING	254		27
CITY OF VIRGINIA Coalition Of Greater Minnesota Cities 8.890 20.00% 1.778		254	10 44%	27
CITY OF VIRGINIA Coalition Of Greater Minnesota Cities 8,890 20.00% 1,778 League Of Minnesota Cities 5,691 10.44% 594 Range Association Of Municipalities & Schools 426 50.00% 213 Highway 53 Taskforce 2,000 100.00% 2,000 17,007 4,585	League Of Minnesota Cities		10.44/0	27
League Of Minnesota Cities 5,691 10.44% 594 Range Association Of Municipalities & Schools 426 50.00% 213 Highway 53 Taskforce 2,000 100.00% 2,000 17,007 4,585 CITY OF WABASHA League Of Minnesota Cities 800 100.00% 800 Minnesota Association Of Small Cities 548 10.44% 57 Minnesota Association Of Small Cities 548 10.44% 57 Minnesota Association Of Small Cities 266 100.00% 266 CITY OF WACONIA League Of Minnesota Cities 3,905 10.44% 408 CITY OF WADENA Coalition Of Greater Minnesota Cities 5,284 20.00% 1,057 League Of Minnesota Cities 5,284 20.00% 1,057 League Of Minnesota Cities 2,966 10.44% 310 Minnesota Environmental Science And Economic Review Bd. 1,058 1.70% 18	CITY OF VIRGINIA			
Range Association Of Municipalities & Schools 426 50.00% 213 Highway 53 Taskforce 2,000 100.00% 2,000 17,007 4,585 CITY OF WABASHA League Of Minnesota Cities 1,819 10.44% 190 Minnesota Association Of Small Cities 800 100.00% 800 CITY OF WABASSO League Of Minnesota Cities 548 10.44% 57 Minnesota Association Of Small Cities 266 100.00% 266 CITY OF WACONIA League Of Minnesota Cities 3,905 10.44% 408 CITY OF WADENA Coalition Of Greater Minnesota Cities 5,284 20.00% 1,057 League Of Minnesota Cities 2,966 10.44% 310 Minnesota Environmental Science And Economic Review Bd. 1,058 1.70% 18	Coalition Of Greater Minnesota Cities	8,890	20.00%	1,778
Highway 53 Taskforce 2,000 100.00% 2,000 17,007 4,585 CITY OF WABASHA League Of Minnesota Cities 1,819 10.44% 190 Minnesota Association Of Small Cities 800 100.00% 800 CITY OF WABASSO League Of Minnesota Cities 548 10.44% 57 Minnesota Association Of Small Cities 266 100.00% 266 814 323 CITY OF WACONIA League Of Minnesota Cities 3,905 10.44% 408 COalition Of Greater Minnesota Cities 5,284 20.00% 1,057 League Of Minnesota Cities 5,284 20.00% 1,057 League Of Minnesota Cities 2,966 10.44% 310 Minnesota Environmental Science And Economic Review Bd. 1,058 1.70% 18				
17,007				
CITY OF WABASHA League Of Minnesota Cities 1,819 10.44% 190 Minnesota Association Of Small Cities 800 100.00% 800 CITY OF WABASSO League Of Minnesota Cities 548 10.44% 57 Minnesota Association Of Small Cities 266 100.00% 266 CITY OF WACONIA League Of Minnesota Cities 3,905 10.44% 408 CITY OF WADENA Coalition Of Greater Minnesota Cities 5,284 20.00% 1,057 League Of Minnesota Cities 2,966 10.44% 310 Minnesota Environmental Science And Economic Review Bd. 1,058 1.70% 18	riigiiway 33 Taskioice		100.00%	
Minnesota Association Of Small Cities 800 100.00% 800 2,619 990 CITY OF WABASSO League Of Minnesota Cities 548 10.44% 57 Minnesota Association Of Small Cities 266 100.00% 266 814 323 CITY OF WACONIA League Of Minnesota Cities 3,905 10.44% 408 CITY OF WADENA Coalition Of Greater Minnesota Cities 5,284 20.00% 1,057 League Of Minnesota Cities 2,966 10.44% 310 Minnesota Environmental Science And Economic Review Bd. 1,058 1.70% 18	CITY OF WABASHA	17,007		1,000
CITY OF WABASSO League Of Minnesota Cities 548 10.44% 57 Minnesota Association Of Small Cities 266 100.00% 266 CITY OF WACONIA League Of Minnesota Cities 3,905 10.44% 408 CITY OF WADENA Coalition Of Greater Minnesota Cities 5,284 20.00% 1,057 League Of Minnesota Cities 2,966 10.44% 310 Minnesota Environmental Science And Economic Review Bd. 1,058 1.70% 18	League Of Minnesota Cities	1,819	10.44%	190
CITY OF WABASSO League Of Minnesota Cities 548 10.44% 57 Minnesota Association Of Small Cities 266 100.00% 266 814 323 CITY OF WACONIA League Of Minnesota Cities 3,905 10.44% 408 CITY OF WADENA Coalition Of Greater Minnesota Cities 5,284 20.00% 1,057 League Of Minnesota Cities 2,966 10.44% 310 Minnesota Environmental Science And Economic Review Bd. 1,058 1.70% 18	Minnesota Association Of Small Cities		100.00%	
League Of Minnesota Cities 548 10.44% 57 Minnesota Association Of Small Cities 266 100.00% 266 814 323 CITY OF WACONIA League Of Minnesota Cities 3,905 10.44% 408 CITY OF WADENA Coalition Of Greater Minnesota Cities 5,284 20.00% 1,057 League Of Minnesota Cities 2,966 10.44% 310 Minnesota Environmental Science And Economic Review Bd. 1,058 1.70% 18	CVEN OF WAR AGGO	2,619		990
Minnesota Association Of Small Cities 266 100.00% 266 814 323 CITY OF WACONIA League Of Minnesota Cities 3,905 10.44% 408 CITY OF WADENA Coalition Of Greater Minnesota Cities 5,284 20.00% 1,057 League Of Minnesota Cities 2,966 10.44% 310 Minnesota Environmental Science And Economic Review Bd. 1,058 1.70% 18		510	10 440/	57
814 323 CITY OF WACONIA League Of Minnesota Cities 3,905 10.44% 408 3,905 408 CITY OF WADENA Coalition Of Greater Minnesota Cities 5,284 20.00% 1,057 League Of Minnesota Cities 2,966 10.44% 310 Minnesota Environmental Science And Economic Review Bd. 1,058 1.70% 18				
League Of Minnesota Cities 3,905 10.44% 408 CITY OF WADENA Coalition Of Greater Minnesota Cities 5,284 20.00% 1,057 League Of Minnesota Cities 2,966 10.44% 310 Minnesota Environmental Science And Economic Review Bd. 1,058 1.70% 18	Withingsom Association of Shian Cities		100.0070	323
CITY OF WADENA Coalition Of Greater Minnesota Cities League Of Minnesota Cities 5,284 20.00% 1,057 2,966 10.44% 310 Minnesota Environmental Science And Economic Review Bd. 1,058 1.70% 18	CITY OF WACONIA			
CITY OF WADENA Coalition Of Greater Minnesota Cities League Of Minnesota Cities Ainterior State	League Of Minnesota Cities		10.44%	
Coalition Of Greater Minnesota Cities5,28420.00%1,057League Of Minnesota Cities2,96610.44%310Minnesota Environmental Science And Economic Review Bd.1,0581.70%18		3,905		408
League Of Minnesota Cities2,96610.44%310Minnesota Environmental Science And Economic Review Bd.1,0581.70%18		5.004	20.000/	1.057
Minnesota Environmental Science And Economic Review Bd. 1,058 1.70% 18		•		

Name of Entity Association Name	Total Dues Paid	Proportion of Dues Used for Lobbying	Total Dues Used for Lobbying
CITY OF WAHKON			
League Of Minnesota Cities	254	10.44%	27
Minnesota Association Of Small Cities	148	100.00%	148
	402		175
CITY OF WAITE PARK			
League Of Minnesota Cities	4,334	10.44%	452
	4,334		452
CITY OF WALDORF			
League Of Minnesota Cities	254	10.44%	27
Minnesota Association Of Small Cities	155	100.00%	155
	409		182
CITY OF WALKER		10.110/	0.0
League Of Minnesota Cities	770	10.44%	80
Minnesota Association Of Small Cities	340	100.00%	340
CITY OF WALNUT GROVE	1,110		420
League Of Minnesota Cities	506	10.44%	53
Minnesota Association Of Small Cities	250	100.00%	250
Willinesota Association of Sman Cities	756	100.0070	303
CITY OF WALTERS	730		202
League Of Minnesota Cities	254	10.44%	27
Minnesota Association Of Small Cities	114	100.00%	114
	368		140
CITY OF WALTHAM			
League Of Minnesota Cities	254	10.44%	27 27
	254		27
CITY OF WANAMINGO			
League Of Minnesota Cities	724	10.44%	76
	724		76
CITY OF WANDA			
League Of Minnesota Cities	254	10.44%	27
	254		27
CITY OF WARBA			
League Of Minnesota Cities	254	10.44%	27
	254		27
CITY OF WARREN			
League Of Minnesota Cities	1,246	10.44%	130
Minnesota Association Of Small Cities	552	100.00%	552
CITY OF WARROAD	1,798		682
Coalition Of Greater Minnesota Cities	2 206	20.00%	670
League Of Minnesota Cities	3,396 1,365	20.00% 10.44%	679 143
Minnesota Association Of Small Cities	587	100.44%	587
Minicoua Association of Small Cities	307	100.00/0	301

Name of Entity Association Name	Total Dues Paid	Proportion of Dues Used for Lobbying	Total Dues Used for Lobbying
Minnesota Environmental Science And Economic Review Bd.	400	1.70%	7
	5,748		1,416
CITY OF WASECA			
Highway 14 Partnership	1,000	32.00%	320
Coalition Of Greater Minnesota Cities	7,816	20.00%	1,563
League Of Minnesota Cities	5,891	10.44%	615
CITY OF WATERTOWN	14,707		2,498
Association Of Metropolitan Municipalities	927	29.00%	269
League Of Minnesota Cities	1,970	10.44%	206
	2,897		474
CITY OF WATERVILLE			
League Of Minnesota Cities	1,335	10.44%	139
Minnesota Association Of Small Cities	572	100.00%	572
	1,907		711
CITY OF WATKINS			
League Of Minnesota Cities	663	10.44%	69
Minnesota Association Of Small Cities	308	100.00%	308
	971		377
CITY OF WATSON			
League Of Minnesota Cities	254	10.44%	27
Minnesota Association Of Small Cities	145	100.00%	145
CITY OF WAUBUN	399		171
League Of Minnesota Cities	352	10.44%	37
Minnesota Association Of Small Cities	193	100.00%	193
CITY OF WAVERLY	545		230
League Of Minnesota Cities	554	10.44%	58
Minnesota Association Of Small Cities	259	100.00%	259
	813		317
CITY OF WAYZATA			
Association Of Metropolitan Municipalities	1,418	29.00%	411
League Of Minnesota Cities	2,899	10.44%	303
	4,317		714
CITY OF WELCOME			
League Of Minnesota Cities	617	10.44%	64
Minnesota Association Of Small Cities	289	100.00%	289
	906		354
CITY OF WELLS			
League Of Minnesota Cities	1,691	10.44%	177
CITY OF WENDELL	1,691		177
League Of Minnesota Cities	254	10.44%	27

Name of Entity Association Name	Total Dues Paid	Proportion of Dues Used for Lobbying	Total Dues Used for Lobbying
Minnesota Association Of Small Cities	135	100.00%	135
CITY OF WEST CONCORD League Of Minnesota Cities Minnesota Association Of Small Cities	700 319	10.44% 100.00%	73 319
CITY OF WEST ST. PAUL Association Of Metropolitan Municipalities League Of Minnesota Cities	1,019 5,315 10,725	29.00% 10.44%	1,541 1,120
CITY OF WESTBROOK League Of Minnesota Cities Minnesota Association Of Small Cities	650 302 952	10.44% 100.00%	2,661 68 302 370
CITY OF WHALAN League Of Minnesota Cities	254 254	10.44%	27 27
CITY OF WHEATON League Of Minnesota Cities Minnesota Association Of Small Cities	1,193 525	10.44% 100.00%	125 525
CITY OF WHITE BEAR LAKE Association Of Metropolitan Municipalities League Of Minnesota Cities	6,302 12,782	29.00% 10.44%	1,828 1,334
CITY OF WILDER League Of Minnesota Cities Minnesota Association Of Small Cities	19,084 254 115	10.44% 100.00%	27 115
CITY OF WILLERNIE League Of Minnesota Cities	369 470 470	10.44%	49 49
CITY OF WILLIAMS League Of Minnesota Cities	254 254	10.44%	27 27
CITY OF WILLMAR Coalition Of Greater Minnesota Cities League Of Minnesota Cities	22,345 10,376 32,721	20.00% 10.44%	4,469 1,083 5,552
CITY OF WILLOW RIVER League Of Minnesota Cities	289 289	10.44%	30 30

Name of Entity Association Name	Total Dues Paid	Proportion of Dues Used for Lobbying	Total Dues Used for Lobbying
CITY OF WILMONT			
League Of Minnesota Cities	323	10.44%	34 34
	323		34
CITY OF WILTON			
League Of Minnesota Cities	254	10.44%	27 27
CITY OF WINDOM	254		27
CITY OF WINDOM Coalition Of Creaton Minneagota Cities	5 600	20.000/	1 120
Coalition Of Greater Minnesota Cities League Of Minnesota Cities	5,600 3,147	20.00% 10.44%	1,120 329
League Of Willinesota Cities	8,747	10.44 / 0	1,449
CITY OF WINGER	3,7.17		1,
League Of Minnesota Cities	254	10.44%	27
Minnesota Association Of Small Cities	133	100.00%	133
	387		159
CITY OF WINNEBAGO			
League Of Minnesota Cities	1,111	10.44%	116
Minnesota Association Of Small Cities	493	100.00%	493
CHTM OF WINON	1,604		609
CITY OF WINONA	21.047	20.000/	<i>(</i> 2 00
Coalition Of Greater Minnesota Cities Minnesota Environmental Science And Feanamic Paview Pd	31,047	20.00% 1.70%	6,209 102
Minnesota Environmental Science And Economic Review Bd. League Of Minnesota Cities	6,000 12,700	10.44%	1,326
League Of Willinesota Cities	49,747	10.4470	7,637
CITY OF WINSTED	12,7.17		7,007
League Of Minnesota Cities	1,336	10.44%	139
Minnesota Association Of Small Cities	564	100.00%	564
	1,900		703
CITY OF WINTHROP			
League Of Minnesota Cities	984	10.44%	103
Minnesota Association Of Small Cities		100.00%	450
CITY OF WINDON	1,434		553
CITY OF WINTON	254	10 440/	27
League Of Minnesota Cities	254 254	10.44%	27 27
CITY OF WOLF LAKE	234		21
League Of Minnesota Cities	254	10.44%	27
Minnesota Association Of Small Cities	103	100.00%	103
THINGSOW TROOPTION OF SHIWIT CHAPT	357	100.0070	129
CITY OF WOLVERTON			
League Of Minnesota Cities	254	10.44%	27
Minnesota Association Of Small Cities	133	100.00%	133
	387		159
CITY OF WOOD LAKE			_
League Of Minnesota Cities	363	10.44%	38

Name of Entity Association Name	Total Dues Paid	Proportion of Dues Used for Lobbying	Total Dues Used for Lobbying
Minnesota Association Of Small Cities	196	100.00%	196
CITY OF WOODBURY	559		234
Association Of Metropolitan Municipalities League Of Minnesota Cities Municipal Legislative Commission	7,648 17,250	29.00% 10.44%	2,218 1,801
Municipal Legislative Commission CITY OF WOODLAND	9,711 34,609	70.00%	6,798 10,817
Association Of Metropolitan Municipalities League Of Minnesota Cities	218 425	29.00% 10.44%	63 44
CITY OF WOODSTOCK	643		108
League Of Minnesota Cities	254	10.44%	27 27
CITY OF WORTHINGTON	254		27
Coalition Of Greater Minnesota Cities	12,644	20.00%	2,529
League Of Minnesota Cities Higher Education Cities Partnership	6,220 1,300	10.44% 5.00%	649 65
Inglici Education Cities I arthership	20,164	3.0070	3,243
CITY OF WRENSHALL	,		,
League Of Minnesota Cities Minnesota Association Of Small Cities	313 178	10.44% 100.00%	33 178
Willinesota Association of Sman Cities	491	100.0070	211
CITY OF WRIGHT			
League Of Minnesota Cities	254	10.44%	27 27
CITY OF WYKOFF	254		27
League Of Minnesota Cities	407	10.44%	42
Minnesota Association Of Small Cities	212	100.00%	212
CITY OF WYOMING	619		255
League Of Minnesota Cities	2,060	10.44%	215
League of Willinesota Cities	2,060	10.4470	215 215
CITY OF ZIMMERMAN	,		
League Of Minnesota Cities	1,852	10.44%	193
Minnesota Association Of Small Cities	764 2,616	100.00%	764 957
CITY OF ZUMBRO FALLS	2,010		931
League Of Minnesota Cities	254	10.44%	27
CITY OF ZUMBROTA	254		27 27
League Of Minnesota Cities	1,796	10.44%	188
Minnesota Association Of Small Cities	792	100.00%	792
	2,588		980

Name of Entity Association Name	Total Dues Paid	Proportion of Dues Used for Lobbying	Total Dues Used for Lobbying
CLAY COUNTY			_
Association Of Minnesota Counties	13,172	11.16%	1,470
Minnesota Rural Counties	2,000	50.00%	1,000
	15,172		2,470
CLAY SOIL AND WATER CONSERVATION DISTRICT			
Minnesota Association Of Soil & Water Conservation Districts	2,180	3.10%	68
	2,180		68
CLEARWATER COUNTY			
Association Of Minnesota Counties	3,821	11.16%	426
Minnesota Rural Counties	2,000	50.00%	1,000
Minnesota Counties Utility Coalition	2,269	100.00%	2,269
	8,090		3,696
CLEARWATER RIVER WATERSHED DISTRICT			
Minnesota Association Of Watershed Districts	1,828	17.50%	320
League Of Minnesota Cities	1,031	10.44%	108
	2,859		428
CLEARWATER SOIL AND WATER CONSERVATION DISTRICT			
Minnesota Association Of Soil & Water Conservation Districts	1,780	3.10%	55
	1,780		55
COMFORT LAKE/FOREST LAKE WATERSHED DISTRICT			
Minnesota Association Of Watershed Districts	2,000	17.50%	350
	2,000		350
COOK COUNTY			
Association Of Minnesota Counties	3,016	11.16%	337
Minnesota Rural Counties	2,000	50.00%	1,000
Arrowhead Counties Association	2,400	53.00%	1,272
	7,416		2,609
COOK SOIL AND WATER CONSERVATION DISTRICT			
Minnesota Association Of Soil & Water Conservation Districts	1,780	3.10%	55
	1,780		55
COON CREEK WATERSHED DISTRICT	Ź		
Minnesota Association Of Watershed Districts	2,000	17.50%	350
League Of Minnesota Cities	1,031	10.44%	108
	3,031		458
CORMORANT LAKES WATERSHED DISTRICT	,		
Minnesota Association Of Watershed Districts	409	17.50%	72
Trimine Com 1 100 Common Of 11 World War 2 10 William	409	17.0070	72 72
COTTONWOOD COUNTY			- -
Association Of Minnesota Counties	5,616	11.16%	627
110000mm of miniopom countries	5,616	11,10/0	627
COTTONWOOD SOIL AND WATER CONSERVATION DISTRICT	5,010		32 7
Minnesota Association Of Soil & Water Conservation Districts	1,853	3.10%	57
water Conservation Districts	1,853	5.10/0	57 57
	1,033		31

Name of Entity Association Name	Total Dues Paid	Proportion of Dues Used for Lobbying	Total Dues Used for Lobbying
COURTLAND TOWNSHIP			
Highway 14 Partnership	50	32.00%	16
•	50		16 16
CRANE LAKE SANITARY SEWER DISTRICT			
League Of Minnesota Cities	1,031	10.44%	108
	1,031		108
CROOKED CREEK WATERSHED DISTRICT			
Minnesota Association Of Watershed Districts	230	17.50%	40
	230		40
CROW WING COUNTY	1 4 5 4 1	11 160/	1.600
Association Of Minnesota Counties	14,541	11.16%	1,623
Minnesota Rural Counties	2,000 16,541	50.00%	1,000 2,623
CROW WING SOIL AND WATER CONSERVATION DISTRICT	10,541		2,023
Minnesota Association Of Soil & Water Conservation Districts	2,180	3.10%	68
Willinesota Association of Son & Water Conservation Districts	2,180	3.1070	68
DAKOTA COUNTY	2,100		00
Association Of Minnesota Counties	35,805	11.16%	3,996
Metropolitan Inter-County Association	87,584	30.00%	26,275
	123,389		30,271
DAKOTA SOIL AND WATER CONSERVATION DISTRICT			
Minnesota Association Of Soil & Water Conservation Districts	2,180	3.10%	68
	2,180		68
DODGE COUNTY			
Association Of Minnesota Counties	6,747	11.16%	753
Highway 14 Partnership	500	32.00%	160
DODGE COM AND WATER CONCERNATION DICTRICT	7,247		913
DODGE SOIL AND WATER CONSERVATION DISTRICT	1 700	2 100/	5.5
Minnesota Association Of Soil & Water Conservation Districts	1,780 1,780	3.10%	55 55
DOUGLAS COUNTY	1,700		33
Association Of Minnesota Counties	9,967	11.16%	1,112
Association of Minnesota Countres	9,967	11.10/0	1,112
DOUGLAS SOIL AND WATER CONSERVATION DISTRICT	<i>),</i> ,,,,,,,,,,,,,,,,,,,,,,,,,,,,,,,,,,,		1,112
Minnesota Association Of Soil & Water Conservation Districts	2,180	3.10%	68
THINKSOW TESSOCIATION OF SOME OF THE WORLD STORT OF	2,180	0.1070	68 68
DOVER, EYOTA, ST. CHARLES SANITARY DISTRICT	,		
League Of Minnesota Cities	1,031	10.44%	108
Minnesota Environmental Science And Economic Review Bd.	1,552	1.70%	26
	2,583		134
EMBARASS TOWNSHIP			
Range Association Of Municipalities & Schools	215	50.00%	108
	215		108

Name of Entity Association Name	Total Dues Paid	Proportion of Dues Used for Lobbying	Total Dues Used for Lobbying
FAIRIBAULT COUNTY			
Association Of Minnesota Counties	6,912	11.16%	771
	6,912		771
FARIBAULT SOIL AND WATER CONSERVATION DISTRICT	Ź		
Minnesota Association Of Soil & Water Conservation Districts	1,968	3.10%	61
	1,968		61
FAYAL TOWNSHIP			
Range Association Of Municipalities & Schools	275	50.00%	138
	275		138
FILLMORE COUNTY			
Association Of Minnesota Counties	7,614	11.16%	850
	7,614		850
FILLMORE SOIL AND WATER CONSERVATION DISTRICT			
Minnesota Association Of Soil & Water Conservation Districts	1,780	3.10%	55 55
	1,780		55
FOREST LAKE TOWNSHIP			
League Of Minnesota Cities	5,105	10.44%	533
	5,105		533
FREEBORN COUNTY	40.045	44.607	
Association Of Minnesota Counties	10,012	11.16%	1,117
EDELDON CON AND WATER CONCERNATION DICTRICE	10,012		1,117
FREEBORN SOIL AND WATER CONSERVATION DISTRICT	2 100	2.100/	60
Minnesota Association Of Soil & Water Conservation Districts	2,180	3.10%	68
GOODHUE COUNTY	2,180		68
Association Of Minnesota Counties	12 (01	11 160/	1 116
Minnesota Counties Minnesota Counties Utility Coalition	12,691 8,155	11.16% 100.00%	1,416 8,155
Willinesota Counties Othity Coantion	20,846	100.0070	9,572
GOODHUE SOIL AND WATER CONSERVATION DISTRICT	20,040		7,372
Minnesota Association Of Soil & Water Conservation Districts	2,180	3.10%	68
Withinesota Association of Son & Water Conservation Districts	2,180	3.1070	68
GRANT COUNTY	2,100		00
Association Of Minnesota Counties	4,022	11.16%	449
Association of Minnesota Countres	4,022	11.1070	449
GRANT SOIL AND WATER CONSERVATION DISTRICT	-,		
Minnesota Association Of Soil & Water Conservation Districts	1,780	3.10%	55
THE STATE OF	1,780	0.1070	55 55
GREAT SCOTT TOWNSHIP	,		
Range Association Of Municipalities & Schools	215	50.00%	108
	215		108
GREENWAY TOWNSHIP			
League Of Minnesota Cities	745	10.44%	78

Name of Entity Association Name	Total Dues Paid	Proportion of Dues Used for Lobbying	Total Dues Used for Lobbying
Range Association Of Municipalities & Schools	275	50.00%	138
GREY CLOUD ISLAND TOWNSHIP League Of Minnesota Cities	1,020 368	10.44%	215
League Of Willinesota Cities	368	10.4470	38 38
HENNEPIN COUNTY			
Association Of Minnesota Counties	56,175	11.16%	6,269
	56,175		6,269
HENNEPIN SOIL AND WATER CONSERVATION DISTRICT	2 100	2 100/	60
Minnesota Association Of Soil & Water Conservation Districts	2,180 2,180	3.10%	68 68
HERON LAKE WATERSHED DISTRICT	2,100		00
Minnesota Association Of Watershed Districts	2,000	17.50%	350
	2,000		350
HIGH ISLAND WATERSHED DISTRICT	4.206	4= =00/	
Minnesota Association Of Watershed Districts	1,396 1,396	17.50%	244 244
HOUSTON COUNTY	1,390		244
Association Of Minnesota Counties	6,951	11.16%	776
	6,951		776
HOUSTON SOIL AND WATER CONSERVATION DISTRICT			
Minnesota Association Of Soil & Water Conservation Districts	1,780	3.10%	55 55
HUBBARD COUNTY	1,780		55
Association Of Minnesota Counties	6,841	11.16%	763
Minnesota Rural Counties	2,000	50.00%	1,000
	8,841		1,763
HUBBARD SOIL AND WATER CONSERVATION DISTRICT		2.4007	
Minnesota Association Of Soil & Water Conservation Districts	2,134	3.10%	66
INTERMEDIATE SCHOOL DISTRICT 287	2,134		66
Association Of Metropolitan School Districts	7,234	23.00%	1,664
Association of Metropolitain School Bistricts	7,234	23.0070	1,664
ISANTI COUNTY			,
Association Of Minnesota Counties	9,326	11.16%	1,041
ICANTEGORIAND WATER CONCERNATION DISTRICT	9,326		1,041
ISANTI SOIL AND WATER CONSERVATION DISTRICT Minnesota Association Of Soil & Water Conservation Districts	1,966	3.10%	61
Willingsola Association Of Son & Water Conscivation Districts	1,966	3.10/0	61 61
ISD # 001 AITKIN	-,, 00		V 1
Range Association Of Municipalities & Schools	347	50.00%	174
Minnesota School Boards Association	2,595	11.42%	296
	2,942		470

Name of Entity	Total	Proportion of Dues	Total Dues Used
Association Name	Dues Paid	Used for Lobbying	for Lobbying
ISD # 100 WRENSHALL		ı ə	
Consortium For Legislation For Lake Superior Schools	1,243	100.00%	1,243
Minnesota School Boards Association	1,416	11.42%	162
Schools For Equity In Education	1,127 3,786	43.76%	493 1,898
ISD # 108 NORWOOD	3,700		1,070
Minnesota School Boards Association	2,332	11.42%	266
	2,332		266
ISD # 11 ANOKA-HENNEPIN			
Schools For Equity In Education	15,729 9,373	43.76% 11.42%	6,883 1,070
Minnesota School Boards Association	25,102	11.4270	7,953
ISD # 110 WACONIA	20,102		.,,,,,
Minnesota School Boards Association	3,095	11.42%	353
	3,095		353
ISD # 111 WATERTOWN-MAYER	2.560	11 420/	202
Minnesota School Boards Association	2,568 2,568	11.42%	293 293
ISD # 112 CHASKA	2,300		2)3
Minnesota School Boards Association	6,326	11.42%	722
Association Of Metropolitan School Districts	9,657	23.00%	2,221
TOD # 442 WALLWED HAR CHENCARY AWELEN	15,983		2,944
ISD # 113 WALKER-HACKENSACK-AKELEY	2,241	11.42%	256
Minnesota School Boards Association	2,241	11.4270	256 256
ISD # 115 CASS LAKE	_,1		
Minnesota School Boards Association	2,350	11.42%	268
	2,350		268
ISD # 116 PILLAGER	1 705	11 400/	205
Minnesota School Boards Association	1,795 1,795	11.42%	205 205
ISD # 118 NORTHLAND	1,773		203
Minnesota School Boards Association	1,708	11.42%	195
Minnesota Rural Education Association	1,650	18.45%	304
	3,358		499
ISD # 12 CENTENNIAL	(021	42.760/	2.625
Schools For Equity In Education Minnesota School Boards Association	6,021 6,304	43.76% 11.42%	2,635 720
	12,325	11,14/0	3,355
ISD # 129 MONTEVIDEO	Ź		•
Minnesota School Boards Association	2,947	11.42%	337
Minnesota Rural Education Association	2,375 5 322	18.45%	438
	5,322		775

Name of Entity Association Name	Total Dues Paid	Proportion of Dues Used for Lobbying	Total Dues Used for Lobbying
ISD # 13 COLUMBIA HEIGHTS			
Minnesota School Boards Association	4,027	11.42%	460
Association Of Metropolitan School Districts	7,674	23.00%	1,765
	11,701		2,225
ISD # 138 NORTH BRANCH			
Schools For Equity In Education	3,214	43.76%	1,407
Minnesota School Boards Association	4,379	11.42%	500
Minnesota Rural Education Association	2,375	18.45%	438
ISD # 139 RUSH CITY	9,968		2,345
Minnesota School Boards Association	2,120	11.42%	242
Trimitedom Serioof Boards Historianion	2,120	11.12/0	242
ISD # 14 FRIDLEY	, -		
Minnesota School Boards Association	3,725	11.42%	425
Association Of Metropolitan School Districts	7,262	23.00%	1,670
·	10,987		2,096
ISD # 146 BARNESVILLE			
Minnesota School Boards Association	1,947	11.42%	222
Minnesota Rural Education Association	1,900	18.45%	351
	3,847		573
ISD # 15 ST. FRANCIS			
Schools For Equity In Education	5,254	43.76%	2,299
Minnesota School Boards Association	5,824	11.42%	665
	11,078		2,964
ISD # 150 HAWLEY			
Minnesota School Boards Association	2,074	11.42%	237
Minnesota Rural Education Association	1,919	18.45%	354
	3,993		591
ISD # 152 MOORHEAD			
Minnesota School Boards Association	5,772	11.42%	659
IOD #47 ODDING LAWE DADY	5,772		659
ISD # 16 SPRING LAKE PARK	4.701	11 400/	546
Minnesota School Boards Association	4,781	11.42%	546
Association Of Metropolitan School Districts	8,199	23.00%	1,886
ISD # 162 BAGLEY	12,980		2,432
Minnesota School Boards Association	2,370	11.42%	271
Minnesota Rural Education Association	2,347	18.45%	433
ISD # 166 COOK COUNTY	4,717		704
Consortium For Legislation For Lake Superior Schools	1,353	100.00%	1,353
Range Association Of Municipalities & Schools	275	50.00%	138
Minnesota School Boards Association	1,886	11.42%	215

Name of Entity Association Name	Total Dues Paid	Proportion of Dues Used for Lobbying	Total Dues Used for Lobbying
Schools For Equity In Education	1,208	43.76%	528
ISD # 173 MOUNTAIN LAKE Minnesote School Boards Association	4,722	11 420/	2,234
Minnesota School Boards Association	1,643 1,643	11.42%	188 188
ISD # 175 WESTBROOK/WALNUT GROVE	1,010		100
Minnesota School Boards Association	1,196	11.42%	137
Minnesota Rural Education Association	1,264	18.45%	233
	2,460		370
ISD # 177 WINDOM	2 279	11 420/	272
Minnesota School Boards Association Minnesota Rural Education Association	2,378 2,274	11.42% 18.45%	272 420
Willinesota Kurai Education Association	4,652	10.43/0	691
ISD # 181 BRAINERD	-,		
Schools For Equity In Education	6,324	43.76%	2,767
Minnesota School Boards Association	6,654	11.42%	760
Minnesota Rural Education Association	2,375	18.45%	438
ISD # 182 CROSBY/IRONTON	15,353		3,965
Range Association Of Municipalities & Schools	397	50.00%	199
Minnesota School Boards Association	2,801	11.42%	320
	3,198		518
ISD # 186 PEQUOT LAKES			
Minnesota School Boards Association	2,430	11.42%	278
IOD # 404 DVIDNOVIII I E	2,430		278
ISD # 191 BURNSVILLE	7.012	11 420/	004
Minnesota School Boards Association Association Of Metropolitan School Districts	7,913 12,664	11.42% 23.00%	904 2,913
Association of Metropolitan School Districts	20,577	23.0070	3,816
ISD # 192 FARMINGTON	,		,
Schools For Equity In Education	3,996	43.76%	1,748
Minnesota School Boards Association	4,814	11.42%	550
IOD # 404 I AMENIU I D	8,810		2,298
ISD # 194 LAKEVILLE Minnesets School Boards Association	7 226	11 /20/	926
Minnesota School Boards Association	7,236 7,236	11.42%	826 826
ISD # 195 RANDOLPH	1,230		020
Minnesota School Boards Association	1,452	11.42%	166
	1,452		166
ISD # 196 ROSEMOUNT-APPLE VALLEY-EAGAN			
Schools For Equity In Education	12,586	43.76%	5,508
Minnesota School Boards Association	9,373	11.42%	1,070
	21,959		6,578

Name of Entity Association Name	Total Dues Paid	Proportion of Dues Used for Lobbying	Total Dues Used for Lobbying
ISD # 197 WEST ST. PAUL-MENDOTA HEIGHTS			
Minnesota School Boards Association	5,317	11.42%	607
	5,317		607
ISD # 199 INVER GROVE HEIGHTS			
Schools For Equity In Education	3,664	43.76%	1,603
Minnesota School Boards Association	4,757	11.42%	543
ISD # 1S MINNEAPOLIS	8,421		2,147
Minnesota School Boards Association	0.272	11.42%	1.070
Association Of Metropolitan School Districts	9,373 6,439	23.00%	1,070 1,481
Association of Metropolitan School Districts	15,812	23.0070	2,551
ISD # 2 HILL CITY	10,012		2,001
Minnesota School Boards Association	1,424	11.42%	163
THINGSOW DUTIEST DOWNER TABLESTING	1,424	11	163
ISD # 200 HASTINGS	,		
Schools For Equity In Education	4,587	43.76%	2,007
Minnesota School Boards Association	5,428	11.42%	620
	10,015		2,627
ISD # 203 HAYFIELD			
Minnesota School Boards Association	2,207	11.42%	252
Minnesota Rural Education Association	2,181	18.45%	402
IOD # 404 IZ A CCON MANTODAHI I E	4,388		654
ISD # 204 KASSON-MANTORVILLE	2 0 4 1	11 400/	226
Minnesota School Boards Association Minnesota Rural Education Association	2,941 2,375	11.42% 18.45%	336 438
Willinesota Kurai Education Association	5,316	10.4370	774
ISD # 206 ALEXANDRIA	3,310		7 7 -
Schools For Equity In Education	3,794	43.76%	1,660
Minnesota School Boards Association	4,906	11.42%	560
Minnesota Rural Education Association	2,375	18.45%	438
	11,075		2,659
ISD # 207 BRANDON			
Minnesota School Boards Association	1,360	11.42%	155
	1,360		155
ISD # 2071 LAKE CRYSTAL-WELCOME MEMORIAL			
Minnesota School Boards Association	2,314	11.42%	264
Minnesota Rural Education Association	2,343	18.45%	432
ISD # 208 EVANSVILLE	4,657		697
Minnesota School Boards Association	1,228	11.42%	140
Minnesota Rural Education Association	1,340	18.45%	247
ISD # 2125 TRITON	2,568		387
Minnesota School Boards Association	2,403	11.42%	274

Name of Entity Association Name	Total Dues Paid	Proportion of Dues Used for Lobbying	Total Dues Used for Lobbying
Minnesota Rural Education Association	2,375	18.45%	438
ISD # 213 OSAKIS	4,778		713
Minnesota School Boards Association	1,760	11.42%	201
Minnesota Rural Education Association	1,760	18.45%	304
	3,405		504
ISD # 2134 UNITED SOUTH CENTRAL			
Minnesota School Boards Association	2,304	11.42%	263
Minnesota Rural Education Association	2,298	18.45%	424
	4,602		687
ISD # 2135 MAPLE RIVER			
Minnesota School Boards Association	2,502	11.42%	286
Minnesota Rural Education Association	2,375	18.45%	438
TOD II AAAR TAINGOL AND	4,877		724
ISD # 2137 KINGSLAND	2.212	11 400/	252
Minnesota School Boards Association Minnesota Rural Education Association	2,213 2,131	11.42% 18.45%	253 393
Minnesota Rurai Education Association	4,344	18.43%	646
ISD # 2142 ST. LOUIS COUNTY	7,577		040
Range Association Of Municipalities & Schools	426	50.00%	213
Minnesota School Boards Association	3,979	11.42%	454
Willington School Boards / 1550ctation	4,405	11,12/0	667
ISD # 2144 CHISAGO LAKES AREA	,		
Schools For Equity In Education	3,240	43.76%	1,418
Minnesota School Boards Association	4,392	11.42%	502
	7,632		1,919
ISD # 2148 BLUE EARTH AREA			
Minnesota School Boards Association	2,827	11.42%	323
Minnesota Rural Education Association	2,375	18.45%	438
	5,202		761
ISD # 2149 MINNEWASKA			
Minnesota School Boards Association	2,965	11.42%	339
Minnesota Rural Education Association	2,375	18.45%	438
IOD # 2154 EVELETH OH DEDT	5,340		777
ISD # 2154 EVELETH-GILBERT	207	50.000/	100
Range Association Of Municipalities & Schools	397	50.00%	199
Minnesota School Boards Association	2,732 3,129	11.42%	312 510
ISD # 2155 WADENA-DEER CREEK	3,147		310
Minnesota School Boards Association	2,665	11.42%	304
Minifesota School Dualus Association	2,665	11.44/0	304
ISD # 2159 BUFFALO LAKE-HECTOR	2,003		JU 1
Minnesota School Boards Association	1,713	11.42%	196
Minipora Denoti Duaras Association	1,/13	11.44/0	170

Name of Entity Association Name	Total Dues Paid	Proportion of Dues Used for Lobbying	Total Dues Used for Lobbying
Minnesota Rural Education Association	1,697	18.45%	313
	3,410		509
ISD # 2164 DILWORTH-GLYNDON-FELTON			
Minnesota School Boards Association	2,535	11.42%	289
Minnesota Rural Education Association	2,375 4,910	18.45%	438 728
ISD # 2165 HINCKLEY-FINLAYSON	4,910		720
Minnesota School Boards Association	2,342	11.42%	267
Willinesota School Boards Association	2,342	11.12/0	267
ISD # 2167 LAKEVIEW AREA	,-		
Minnesota School Boards Association	1,638	11.42%	187
Minnesota Rural Education Association	1,630	18.45%	301
TOD (LAACO NIDATE)	3,268		488
ISD # 2168 NRHEG	2 200	11 420/	264
Minnesota School Boards Association	2,309 2,309	11.42%	264 264
ISD # 2169 MURRAY COUNTY CENTRAL	2,507		204
Minnesota School Boards Association	2,071	11.42%	237
Minnesota Rural Education Association	2,017	18.45%	372
	4,088		609
ISD # 2170 STAPLES-MOTLEY			
Minnesota School Boards Association	2,873	11.42%	328
Minnesota Rural Education Association	2,375	18.45%	438
ISD # 2171 KITTSON CENTRAL	5,248		766
Minnesota School Boards Association	1,528	11.42%	174
Minnesota Rural Education Association	1,562	18.45%	288
	3,090		463
ISD # 2172 KENYON-WANAMINGO			
Minnesota School Boards Association	2,223	11.42%	254
Minnesota Rural Education Association	2,153	18.45%	397
ISD # 2173 WATERVILLE-ELYSIAN-MORRISTOWN	4,376		651
Minnesota School Boards Association	2,302	11.42%	263
Willinesota School Boards Association	2,302	11.42/0	263
ISD # 2174 PINE RIVER-BACKUS	2,002		200
Schools For Equity In Education	1,585	43.76%	693
Minnesota School Boards Association	2,563	11.42%	293
ICD # 217/ WADDEN ALVADADO OCLO	4,148		986
ISD # 2176 WARREN-ALVARADO-OSLO Minnesota School Boards Association	1,835	11.42%	210
Minnesota School Boards Association Minnesota Rural Education Association	1,833	18.45%	345
THE STATE OF THE PARTY OF THE P	3,706	10.10/0	555

Name of Entity Association Name	Total Dues Paid	Proportion of Dues Used for Lobbying	Total Dues Used for Lobbying
ISD # 2180 MACCRAY			
Minnesota School Boards Association	2,182	11.42%	249
Minnesota Rural Education Association	2,077	18.45%	383
	4,259		632
ISD # 2184 LUVERNE-MAGNOLIA			
Minnesota School Boards Association	2,655	11.42%	303
Minnesota Rural Education Association	2,375	18.45%	438
	5,030		741
ISD # 2190 YELLOW MEDICINE EAST			
Minnesota School Boards Association	2,568	11.42%	293
Minnesota Rural Education Association	2,375	18.45%	438
	4,943		731
ISD # 2198 FILLMORE CENTRAL	2.012	11 400/	220
Minnesota School Boards Association	2,013	11.42%	230
Minnesota Rural Education Association	2,021	18.45%	373
ISD # 22 DETROIT LAKES	4,034		603
	2.026	11 420/	440
Minnesota School Boards Association Minnesota Rural Education Association	3,936 2,375	11.42% 18.45%	449 438
Milliesota Kurai Education Association	6,311	10.43/0	888
ISD # 2215 NORMAN COUNTY EAST	0,511		000
Minnesota School Boards Association	1,473	11.42%	168
Minnesota Rural Education Association	1,552	18.45%	286
Willington Rular Badeuton Association	3,025	10.1570	455
ISD # 227 CHOSEN VALLEY	-,		
Minnesota School Boards Association	2,106	11.42%	241
Minnesota Rural Education Association	2,081	18.45%	384
	4,187		624
ISD # 229 LANESBORO			
Minnesota School Boards Association	1,420	11.42%	162
	1,420		162
ISD # 23 FRAZEE			
Minnesota School Boards Association	2,516	11.42%	287
Minnesota Rural Education Association	2,375	18.45%	438
	4,891		726
ISD # 2310 SIBLEY EAST			
Minnesota School Boards Association	2,538	11.42%	290
	2,538		290
ISD # 2311 CLEARBROOK-GONVICK			
Minnesota School Boards Association	1,704	11.42%	195
Minnesota Rural Education Association	1,621	18.45%	299
	3,325		494
ISD # 2342 WEST CENTRAL AREA	0.015	11 100	2.73
Minnesota School Boards Association	2,217	11.42%	253

Name of Entity Association Name	Total Dues Paid	Proportion of Dues Used for Lobbying	Total Dues Used for Lobbying
Minnesota Rural Education Association	2,153	18.45%	397
ISD # 2358 TRI-COUNTY	4,370		650
Minnesota School Boards Association	1,346	11.42%	154
Minnesota Rural Education Association	1,402 2,748	18.45%	259 412
ISD # 2364 BELGRADE-BROOTEN-ELROSA	2,770		712
Minnesota School Boards Association	2,047	11.42%	234
Minnesota Rural Education Association	2,048	18.45%	378
JOD # 444 CONV	4,095		612
ISD # 2365 GFW Minnesote School Boards Association	2 220	11 420/	256
Minnesota School Boards Association Minnesota Rural Education Association	2,238 2,188	11.42% 18.45%	256 404
Willinesota Rafai Education /1550ctation	4,426	10.4370	659
ISD # 238 MABEL-CANTON	-,		
Minnesota School Boards Association	1,422	11.42%	162
Minnesota Rural Education Association	1,426	18.45%	263
ISD # 239 RUSHFORD-PETERSON	2,848		425
Minnesota School Boards Association	1,895	11.42%	216
Minnesota Rural Education Association	1,909	18.45%	352
Willingsom Raidi Education / Issociation	3,804	10.4370	569
ISD # 2396 ATWATER-COSMOS-GROVE CITY	-,		
Minnesota School Boards Association	2,253	11.42%	257
	2,253		257
ISD # 2397 LE SUEUR-HENDERSON	• 60.4		
Minnesota School Boards Association	2,684	11.42%	307
ISD # 24 LAKE PARK-AUDUBON	2,684		307
Minnesota School Boards Association	1,823	11.42%	208
Minnesota Rural Education Association	1,678	18.45%	310
	3,501		518
ISD # 241 ALBERT LEA			
Schools For Equity In Education	3,582	43.76%	1,567
Minnesota School Boards Association	4,737 8,319	11.42%	541 2,108
ISD # 242 ALDEN	0,319		2,100
Minnesota School Boards Association	1,481	11.42%	169
	1,481		169
ISD # 2448 MARTIN COUNTY WEST			
Minnesota School Boards Association	2,231	11.42%	255
	2,231		255

Name of Entity Association Name	Total Dues Paid	Proportion of Dues Used for Lobbying	Total Dues Used for Lobbying
ISD # 245 GLENVILLE-EMMONS			
Minnesota School Boards Association	1,593	11.42%	182
	1,593		182
ISD # 25 PINE POINT			
Minnesota School Boards Association	895	11.42%	102
JOD WASA CANNON FALL C	895		102
ISD # 252 CANNON FALLS	2.701	11 420/	210
Minnesota School Boards Association	2,791 2,791	11.42%	319 319
ISD # 2527 NORMAN COUNTY WEST	2,791		319
Minnesota School Boards Association	1,439	11.42%	164
Minnesota Rural Education Association	1,378	18.45%	254
	2,817		419
ISD # 253 GOODHUE			
Minnesota School Boards Association	1,691	11.42%	193
Minnesota Rural Education Association	1,618	18.45%	299
	3,309		492
ISD # 2534 BOLD	2 2 4 2	11 400/	256
Minnesota School Boards Association	2,242	11.42%	256
ISD # 2536 GRANADA-HUNTLEY-EAST CHAIN	2,242		256
Minnesota School Boards Association	1,345	11.42%	154
Willinesota School Boards Association	1,345	11.42/0	154
ISD # 255 PINE ISLAND	1,0 10		101
Minnesota School Boards Association	2,487	11.42%	284
Minnesota Rural Education Association	2,201	18.45%	406
	4,688		690
ISD # 256 RED WING			
Minnesota School Boards Association	4,366	11.42%	499
	4,366		499
ISD # 2580 EAST CENTRAL SCHOOL	2 200	11 400/	261
Minnesota School Boards Association	2,288	11.42%	261
ISD # 2609 WIN-E-MAC	2,288		261
Minnesota School Boards Association	1,502	11.42%	172
Minnesota Rural Education Association	1,502	18.45%	286
Triminesour Ratur Education 7 (5500) auton	3,053	10.1370	458
ISD # 261 ASHBY	-)		
Minnesota School Boards Association	1,341	11.42%	153
	1,341		153
ISD # 264 HERMAN-NORCROSS			
Minnesota School Boards Association	1,082	11.42%	124
Minnesota Rural Education Association	1,214	18.45%	224
	2,296		348

Name of Entity Association Name	Total Dues Paid	Proportion of Dues Used for Lobbying	Total Dues Used for Lobbying
ISD # 2683 GREENBUSH-MIDDLE RIVER			
Minnesota School Boards Association	1,606	11.42%	183
Minnesota Rural Education Association	1,610	18.45%	297
	3,216		480
ISD # 2687 HOWARD LAKE-WAVERLY-WINSTED	4 400	12 = 60 /	
Schools For Equity In Education	1,489	43.76%	652
Minnesota School Boards Association	2,120 3,609	11.42%	242 894
ISD # 2689 JASPER-PIPESTONE	3,007		0.74
Minnesota School Boards Association	2,786	11.42%	318
Minnesota Rural Education Association	2,375	18.45%	438
	5,161		756
ISD # 270 HOPKINS			
Minnesota School Boards Association	7,091	11.42%	810
Association Of Metropolitan School Districts	10,528	23.00%	2,421
VOD # ATA DA GOLUNIGITON	17,619		3,231
ISD # 271 BLOOMINGTON	7.010	11 420/	002
Minnesota School Boards Association Association Of Metropolitan School Districts	7,819 12,502	11.42% 23.00%	893 2,875
Association of Metropolitan School Districts	20,321	23.0070	3,768
ISD # 2711 MESABI EAST	20,021		2,700
Range Association Of Municipalities & Schools	397	50.00%	199
Minnesota School Boards Association	2,519	11.42%	288
	2,916		486
ISD # 272 EDEN PRAIRIE			
Minnesota School Boards Association	7,687	11.42%	878
Association Of Metropolitan School Districts	11,869	23.00%	2,730
IOD # 472 EDINA	19,556		3,608
ISD # 273 EDINA Minnesota School Boards Association	6,383	11.42%	729
Association Of Metropolitan School Districts	9,509	23.00%	2,187
Association of Metropolitan School Districts	15,892	23.0070	2,916
ISD # 2752 FAIRMONT AREA SCHOOLS	- ,)-
Minnesota School Boards Association	3,300	11.42%	377
	3,300		377
ISD # 2753 LONG PRAIRIE-GREY EAGLE			
Minnesota School Boards Association	2,680	11.42%	306
Minnesota Rural Education Association	2,375	18.45%	438
IOD # ASSA CED AD MOVINGADA	5,055		744
ISD # 2754 CEDAR MOUNTAIN	1 400	11 4207	170
Minnesota School Boards Association Minnesota Rural Education Association	1,489 1,515	11.42% 18.45%	170 280
Willingsofa Kurai Education Association	3,004	10.43/0	450
	2,004		150

Name of Entity	Total Dues	Proportion of Dues Used for	Total Dues Used for
Association Name	Paid	Lobbying	Lobbying
ISD # 2758 REDWOOD FALLS AREA			
Minnesota School Boards Association	2,824	11.42%	323
Minnesota Rural Education Association	2,375	18.45%	438
ISD # 2759 EAGLE VALLEY	5,199		761
Minnesota School Boards Association	1,536	11.42%	175
Minnesota Rural Education Association	1,647	18.45%	304
	3,183		479
ISD # 276 MINNETONKA			
Minnesota School Boards Association	6,712	11.42%	767
Association Of Metropolitan School Districts	10,354 17,066	23.00%	2,381 3,148
ISD # 277 WESTONKA	17,000		3,140
Minnesota School Boards Association	3,522	11.42%	402
	3,522		402
ISD # 278 ORONO			
Minnesota School Boards Association	3,736	11.42%	427
Association Of Metropolitan School Districts	7,184 10,920	23.00%	1,652 2,079
ISD # 279 OSSEO	10,920		2,079
Schools For Equity In Education	11,101	43.76%	4,858
Minnesota School Boards Association	9,373	11.42%	1,070
Association Of Metropolitan School Districts	18,785	23.00%	4,321
ICD # 400 DICHEIELD	39,259		10,249
ISD # 280 RICHFIELD Minnesota School Boards Association	4,858	11.42%	555
Association Of Metropolitan School Districts	8,361	23.00%	1,923
	13,219		2,478
ISD # 2805 ZUMBROTA-MAZEPPA			
Minnesota School Boards Association	2,511	11.42%	287
Minnesota Rural Education Association	2,375 4,886	18.45%	438 725
ISD # 281 ROBBINSDALE	4,000		123
Minnesota School Boards Association	8,244	11.42%	941
Association Of Metropolitan School Districts	14,320	23.00%	3,294
	22,564		4,235
ISD # 282 ST. ANTHONY-NEW BRIGHTON	2 (2)	11 400/	201
Minnesota School Boards Association Association Of Metropolitan School Districts	2,636 6,439	11.42% 23.00%	301 1,481
Association of Metropolitan School Districts	9,075	23.0070	1,782
ISD # 283 ST. LOUIS PARK	-,		·,· · ·
Minnesota School Boards Association	4,870	11.42%	556
Association Of Metropolitan School Districts	8,367	23.00%	1,924
	13,237		2,481

SD#2835 JANESVILLE-WALDORF-PEMBERTON Minnesota School Boards Association 1,772 11.42% 202 202 202 202 202 202 202 202 202 202 202 202 202 202 202 202 202 202 202 202 202 202 202 202 202 202 202 202 202 202 202 202 202 202 202 202 202 202 202 202 202 202 202 202 202 202 202 202 202 202 202 202 202 202 202 202 202 202 202 202 202 202 202 202 202 202 202 202 202 202 202 202 202 202 202 202 202 202 202 202 202 202 202 202 202 202 202 202 202 202 202 202 202 202 202 202 202 202 202 202 202 202 202 202 202 202 202 202 202 202 202 202 202 202 202 202 202 202 202 202 202 202 202 202 202 202 202 202 202 202 202 202 202 202 202 202 202 202 202 202 202 202 202 202 202 202 202 202 202 202 202 202 202 202 202 202 202 202 202 202 202 202 202 202 202 202 202 202 202 202 202 202 202 202 202 202 202 202 202 202 202 202 202 202 202 202 202 202 202 202 202 202 202 202 202 202 202 202 202 202 202 202 202 202 202 202 202 202 202 202 202 202 202 202 202 202 202 202 202 202 202 202 202 202 202 202 202 202 202 202 202 202 202 202 202 202 202 202 202 202 202 202 202 202 202 202 202 202 202 202 202 202 202 202 202 202 202 202 202 202 202 202 202 202 202 202 202 202 202 202 202 202 202 202 202 202 202 202 202 202 202 202 202 202 202 202 202 202 202 202 202 202 202 202 202 202 202 202 202 202 202 202 202 202 202 202 202 202 202 202 202 202 202 202 202 202 202 202 202 202 202 202 202 202 202	Name of Entity Association Name	Total Dues Paid	Proportion of Dues Used for Lobbying	Total Dues Used for Lobbying
Minnesota School Boards Association 1,772 11,42% 202 18D # 284 WAYZATA	ISD # 2835 JANESVILLE-WALDORF-PEMBERTON		Lobbying	
1,772 202		1.772	11.42%	202
Minnesota School Boards Association 7,297 11,42% 833 Association Of Metropolitan School Districts 10,884 23,00% 2,503 ISD# 2853 LAC QUI PARLE VALLEY Minnesota School Boards Association 2,335 11,42% 290 Minnesota School Boards Association 4,914 728 ISD# 2854 ADA-BORUP Minnesota School Boards Association 1,612 11,42% 184 Minnesota Rural Education Association 1,612 18,45% 297 ISD# 2856 ARGYLE-STEPHEN Minnesota School Boards Association 1,524 11,42% 174 Minnesota Rural Education Association 1,551 18,45% 286 ISD# 2859 GLENCOE-SILVER LAKE 3,075 460 ISD# 286 BROOKLYN CENTER 460 Minnesota School Boards Association 3,096 1,42% 354 ISD# 286 BROOKLYN CENTER 2,942 11,42% 36 Minnesota School Boards Association 2,942 11,42% 36 ISD# 286 JACKSON COUNTY CENTRAL 3,096 1,510 36 Minnesota School Boar		1,772		
Association Of Metropolitan School Districts 10,884 23,00% 2,503 18,181 3,337 180 # 2853 LAC QUI PARLE VALLEY	ISD # 284 WAYZATA			
18,181 3,337				
SD # 2853 LAC QUI PARLE VALLEY Minnesota School Boards Association 2,539 11.42% 290 2375 18.45% 438 2375 2375 2375 2375 2375 2375 2375 2375 2375 2375 2375 2375 2375 2375 2375 2375 2375 2375 2375 2375 2375 2375 2375 2375 2375 2375 2375 2375 2375 2375 2375 2375 2375 2375 2375 2375 2375 2375 2375 2375 2375 2375 2375 2375 2375 2375 2375 2375 2375 2375 2375 2375 2375 2375 2375 2375 2375 2375 2375 2375 2375 2375 2375 2375 2375 2375 2375 2375 2375 2375 2375 2375 2375 2375 2375 2375 2375 2375 2375 2375 2375 2375 2375 2375 2375 2375 2375 2375 2375 2375 2375 2375 2375 2375 2375 2375 2375 2375 2375 2375 2375 2375 2375 2375 2375 2375 2375 2375 2375 2375 2375 2375 2375 2375 2375 2375 2375 2375 2375 2375 2375 2375 2375 2375 2375 2375 2375 2375 2375 2375 2375 2375 2375 2375 2375 2375 2375 2375 2375 2375 2375 2375 2375 2375 2375 2375 2375 2375 2375 2375 2375 2375 2375 2375 2375 2375 2375 2375 2375 2375 2375 2375 2375 2375 2375 2375 2375 2375 2375 2375 2375 2375 2375 2375 2375 2375 2375 2375 2375 2375 2375 2375 2375 2375 2375 2375 2375 2375 2375 2375 2375 2375 2375 2375 2375 2375 2375 2375 2375 2375 2375 2375 2375 2375 2375 2375 2375 2375 2375 2375 2375 2375 2375 2375 2375 2375 2375 2375 2375 2375 2375 2375 2375 2375 2375 2375 2375 2375 2375 2375 2375 2375 2375 2375 2375 2375 2375 2375 2375 2375 2375 2375 2375 2375 2375 2375 2375 2375 2375 2375 2375 2375 2375 2375 2375 2375 2375 2375 2375 2375 2375 2375 2375 2375 2375 2375 2375 2375 2375 2375 2375 2375 2375 2375 2375 237	Association Of Metropolitan School Districts		23.00%	
Minnesota School Boards Association 2,539 (375) 18.45% 438 439 (438) 438 Minnesota Rural Education Association 4,914 (4914) 728 ISD # 2854 ADA-BORUP 4,914 (1612) 11.42% 184 184 (1612) 11.42% 184 Minnesota School Boards Association 1,612 18.45% 297 287 Minnesota Rural Education Association 1,612 18.45% 297 482 ISD # 2856 ARGYLE-STEPHEN 3,224 482 482 Minnesota School Boards Association 1,551 18.45% 286 286 Minnesota School Boards Association 1,551 18.45% 286 286 ISD # 2859 GLENCOE-SILVER LAKE 3,095 11.42% 354 354 Minnesota School Boards Association 3,096 354 11.42% 354 ISD # 286 BROOKLYN CENTER 3,096 354 354 Minnesota School Boards Association 2,942 11.42% 320 354 ISD # 2862 JACKSON COUNTY CENTRAL 3,096 320 1,846 ISD # 2884 RED ROCK CENTRAL 4,604 320 320 Minnesota School Boards Association 1,678 11.42% 320 320 ISD # 2886 GLENVILLE-EMMONS 1,595 308 294 Minnesota Rural Education Association 1,5	IOD # 2072 LAC OUR BADLE WALLEY	18,181		3,337
Minnesota Rural Education Association 2,375 18.45% 438 ISD # 2854 ADA-BORUP 4,914 728 Minnesota School Boards Association 1,612 11.42% 184 Minnesota Rural Education Association 1,612 18.45% 297 ISD # 2856 ARGYLE-STEPHEN 482 Minnesota School Boards Association 1,524 11.42% 174 Minnesota Rural Education Association 1,551 18.45% 286 Minnesota School Boards Association 3,075 460 ISD # 2859 GLENCOE-SILVER LAKE 3,096 11.42% 354 Minnesota School Boards Association 3,096 354 ISD # 286 BROOKLYN CENTER 3,096 354 Minnesota School Boards Association 2,942 11.42% 336 Association Of Metropolitan School Districts 9,509 1,846 ISD # 286 JACKSON COUNTY CENTRAL 4,806 320 Minnesota School Boards Association 2,806 11.42% 320 ISD # 2884 RED ROCK CENTRAL 4,609 1,510 320 Minnesota		2 520	11 /20/	200
SD# 2854 ADA-BORUP				
SD# 2854 ADA-BORUP Minnesota School Boards Association 1,612 11,42% 184 Minnesota Rural Education Association 1,612 18.45% 297 3,224 482 482 482 482 482 482 482 482 482 482 482 482 482 482 482 482 482 482 482 482 482 482 482 482 482 482 482 482 482 482 482 482 482 482 482 482 482 482 482 482 482 482 482 482 482 482 482 482 482 482 482 482 482 482 482 482 482 482 482 482 482 482 482 482 482 482 482 482 482 482 482 482 482 482 482 482 482 482 482 482 482 482 482 482 482 482 482 482 482 482 482 482 482 482 482 482 482 482 482 482 482 482 482 482 482 482 482 482 482 482 482 482 482 482 482 482 482 482 482 482 482 482 482 482 482 482 482 482 482 482 482 482 482 482 482 482 482 482 482 482 482 482 482 482 482 482 482 482 482 482 482 482 482 482 482 482 482 482 482 482 482 482 482 482 482 482 482 482 482 482 482 482 482 482 482 482 482 482 482 482 482 482 482 482 482 482 482 482 482 482 482 482 482 482 482 482 482 482 482 482 482 482 482 482 482 482 482 482 482 482 482 482 482 482 482 482 482 482 482 482 482 482 482 482 482 482 482 482 482 482 482 482 482 482 482 482 482 482 482 482 482 482 482 482 482 482 482 482 482 482 482 482 482 482 482 482 482 482 482 482 482 482 482 482 482 482 482 482 482 482 482 482 482 482 482 482 482 482 482 482 482 482 482 482 482 482 482 482 482 482 482 482 482 482 482 482 482 482 482 482 482 482 482 482 482 482 482 482 482 482 482 482 482 482 482 4	Willinesota Rural Education /1550ctation		10.4370	
Minnesota Rural Education Association 1,612 18.45% 297 ISD# 2856 ARGYLE-STEPHEN 3,224 482 Minnesota School Boards Association 1,524 11.42% 174 Minnesota Rural Education Association 1,551 18.45% 286 ISD# 2859 GLENCOE-SILVER LAKE 3,075 460 Minnesota School Boards Association 3,096 11.42% 354 ISD# 286 BROOKLYN CENTER 3096 11.42% 336 Association Of Metropolitan School Districts 6,567 23.00% 1,510 ISD# 2862 JACKSON COUNTY CENTRAL 9,509 1,846 ISD# 2862 JACKSON COUNTY CENTRAL 2,806 11.42% 320 ISD# 2884 RED ROCK CENTRAL 320 320 320 ISD# 2884 RED ROCK CENTRAL 1,678 11.42% 192 Minnesota School Boards Association 1,669 18.45% 308 ISD# 2886 GLENVILLE-EMMONS 1,595 18.45% 294 ISD# 2887 MCLEOD WEST Minnesota School Boards Association 1,647 11.42% 188 Minnes	ISD # 2854 ADA-BORUP			0
SD# 2856 ARGYLE-STEPHEN Minnesota School Boards Association 1,524 11.42% 174 Minnesota Rural Education Association 1,551 18.45% 286 3,075 460 18D# 2859 GLENCOE-SILVER LAKE Minnesota School Boards Association 3,096 11.42% 354 18D# 286 BROOKLYN CENTER Minnesota School Boards Association 2,942 11.42% 336 336 336 336 336 336 336 336 336 336 336 336 336 336 336 336 336 336 336 336 336 336 336 336 336 336 336 336 336 336 336 336 336 336 336 336 336 336 336 336 336 336 336 336 336 336 336 336 336 336 336 336 336 336 336 336 336 336 336 336 336 336 336 336 336 336 336 336 336 336 336 336 336 336 336 336 336 336 336 336 336 336 336 336 336 336 336 336 336 336 336 336 336 336 336 336 336 336 336 336 336 336 336 336 336 336 336 336 336 336 336 336 336 336 336 336 336 336 336 336 336 336 336 336 36 336 336 336 336 336 336 336 336 336 336 336 336 336 336 336 336 336 336 336 336 336 336 336 336 336 336 336 336 336 336 336 336 336 336 336 336 336 336 336 336 336 336 336 336 336 336 336 336 336 336 336 336 336 336 336 336 336 336 336 336 336 336 336 336 336 336 336 336 336 336 336 336 336 336 336 336 336 336 336 336 336 336 336 336 336 336 336 336 336 336 336 336 336 336 336 336 336 336 336 336 336 336 336 336 336 336 336 336 336 336 336 336 336 336 336 336 336 336 336 336 336 336 336 336 336 336 336 336 336 336 336 336 336 336 336 336 336 336 336 336 336 336 336 336 336 336 336 336 336 336 336 336 336 336 336 336 336 336 336 33	Minnesota School Boards Association	1,612	11.42%	184
SD# 2856 ARGYLE-STEPHEN Minnesota School Boards Association 1,524 11,42% 174 Minnesota Rural Education Association 1,551 18,45% 286 3,075 460 3,075 460 3,075 460 3,075 460 3,075 460 3,075 460 3,096 11,42% 354 354 354 3,096 354 354 354 354 354 354 354 354 354 354 354 354 354 354 354 354 354 354 354 354 354 354 354 354 354 354 354 354 354 354 354 354 354 354 354 354 354 354 354 354 354 354 354 354 354 354 354 354 354 354 354 354 354 354 354 354 354 354 354 354 354 354 354 354 354 354 354 354 354 354 354 354 354 354 354 354 354 354 354 354 354 354 354 354 354 354 354 354 354 354 354 354 354 354 354 354 354 354 354 354 354 354 354 354 354 354 354 354 354 354 354 354 354 354 354 354 354 354 354 354 354 354 354 354 354 354 354 354 354 354 354 354 354 354 354 354 354 354 354 354 354 354 354 354 354 354 354 354 354 354 354 354 354 354 354 354 354 354 354 354 354 354 354 354 354 354 354 354 354 354 354 354 354 354 354 354 354 354 354 354 354 354 354 354 354 354 354 354 354 354 354 354 354 354 354 354 354 354 354 354 354 354 354 354 354 354 354 354 354 354 354 354 354 354 354 354 354 354 354 354 354 354 354 354 354 354 354 354 354 354 354 354 354 354 354 354 354 354 354 354 354 354 354 354 354 354 354 354 354 354 354 354 354 354 354 354 354 354 354 354 354 354 354 354 354 354 354 354 354 354 354 354 354 354 354 354 354 354 354 354 354 354 354 354 354 354 354 354 354 354 354 354 354 354 354	Minnesota Rural Education Association		18.45%	
Minnesota School Boards Association 1,524 11.42% 174 Minnesota Rural Education Association 1,551 18.45% 286 ISD # 2859 GLENCOE-SILVER LAKE 3,075 460 Minnesota School Boards Association 3,096 11.42% 354 ISD # 286 BROOKLYN CENTER 3,096 11.42% 336 Minnesota School Boards Association 2,942 11.42% 336 Association Of Metropolitan School Districts 6,567 23.00% 1,510 ISD # 2862 JACKSON COUNTY CENTRAL 509 1,846 ISD # 2884 RED ROCK CENTRAL 400 320 Minnesota School Boards Association 2,806 11.42% 320 ISD # 2884 RED ROCK CENTRAL 41.42% 192 192 Minnesota Rural Education Association 1,678 11.42% 192 Minnesota Rural Education Association 1,595 18.45% 308 ISD # 2886 GLENVILLE-EMMONS 1,595 18.45% 294 ISD # 2887 MCLEOD WEST 41.42% 11.42% 188 Minnesota School Boards Association		3,224		482
Minnesota Rural Education Association 1,551 18.45% 286 ISD # 2859 GLENCOE-SILVER LAKE 3,075 460 Minnesota School Boards Association 3,096 11.42% 354 ISD # 286 BROOKLYN CENTER 3,096 11.42% 336 Association Of Metropolitan School Districts 6,567 23.00% 1,510 ISD # 2862 JACKSON COUNTY CENTRAL 9,509 1,846 ISD # 2862 JACKSON COUNTY CENTRAL 2,806 11.42% 320 Minnesota School Boards Association 2,806 11.42% 320 ISD # 2884 RED ROCK CENTRAL 320 1.678 11.42% 192 Minnesota School Boards Association 1,669 18.45% 308 ISD # 2886 GLENVILLE-EMMONS 1,595 18.45% 294 ISD # 2887 MCLEOD WEST 1,595 294 Minnesota School Boards Association 1,647 11.42% 188 Minnesota Rural Education Association 1,647 11.42% 316 Minnesota Rural Education Association 1,715 18.45% 316 Min			11 100/	
SD # 2859 GLENCOE-SILVER LAKE Minnesota School Boards Association 3,096 11.42% 354 354 3,096 15D # 286 BROOKLYN CENTER Minnesota School Boards Association 2.942 11.42% 336 4.500 3.500 1.510 2.500 1.510 2.500 2.500 1.510 2.500 2.500 2.500 2.500 2.500 2.500 2.500 2.500 2.500 2.500 2.500 2.500 2.500 2.500 2.500 2.500 2.500 2.500 2.500 2.500 2.500 2.500 2.500 2.500 2.500 2.500 2.500 2.500 2.500 2.500 2.500 2.500 2.500 2.500 2.500 2.500 2.500 2.500 2.500 2.500 2.500 2.500 2.500 2.500 2.500 2.500 2.500 2.500 2.500 2.500 2.500 2.500 2.500 2.500 2.500 2.500 2.500 2.500 2.500 2.500 2.500 2.500 2.500 2.500 2.500 2.500 2.500 2.500 2.500 2.500 2.500 2.500 2.500 2.500 2.500 2.500 2.500 2.500 2.500 2.500 2.500 2.500 2.500 2.500 2.500 2.500 2.500 2.500 2.500 2.500 2.500 2.500 2.500 2.500 2.500 2.500 2.500 2.500 2.500 2.500 2.500 2.500 2.500 2.500 2.500 2.500 2.500 2.500 2.500 2.500 2.500 2.500 2.500 2.500 2.500 2.500 2.500 2.500 2.500 2.500 2.500 2.500 2.500 2.500 2.500 2.500 2.500 2.500 2.500 2.500 2.500 2.500 2.500 2.500 2.500 2.500 2.500 2.500 2.500 2.500 2.500 2.500 2.500 2.500 2.500 2.500 2.500 2.500 2.500 2.500 2.500 2.500 2.500 2.500 2.500 2.500 2.500 2.500 2.500 2.500 2.500 2.500 2.500 2.500 2.500 2.500 2.500 2.500 2.500 2.500 2.500 2.500 2.500 2.500 2.500 2.500 2.500 2.500 2.500 2.500 2.500 2.500 2.500 2.500 2.500 2.500 2.500 2.500 2.500 2.500 2.500 2.500 2.500 2.500 2.500 2.500 2.500 2.500 2.500 2.500 2.500 2.500 2.500 2.500 2.500 2.500 2.500 2.500 2.500 2.500 2.500 2.500 2.500 2.500 2.500 2.500 2.500 2.500 2.500 2.500 2.500 2.500 2.500				
SD# 2859 GLENCOE-SILVER LAKE Minnesota School Boards Association 3,096 11.42% 354 3,096 354 3,096 354 3,096 354 3,096 354 3,096 354 3,096 354 3,096 354 3,096 354 3,096 354 3,096 354 3,096 3,096 3,096 3,096 3,096 3,096 3,096 3,096 3,096 3,096 3,096 3,096 3,096 3,096 3,096 3,096 3,096 3,096 3,096 3,096 3,096 3,096 3,096 3,096 3,096 3,096 3,096 3,096 3,096 3,096 3,096 3,096 3,096 3,096 3,096 3,096 3,096 3,096 3,096 3,096 3,096 3,096 3,096 3,096 3,096 3,096 3,096 3,096 3,096 3,096 3,096 3,096 3,096 3,096 3,096 3,096 3,096 3,096 3,096 3,096 3,096 3,096 3,096 3,096 3,096 3,096 3,096 3,096 3,096 3,096 3,096 3,096 3,096 3,096 3,096 3,096 3,096 3,096 3,096 3,096 3,096 3,096 3,096 3,096 3,096 3,096 3,096 3,096 3,096 3,096 3,096 3,096 3,096 3,096 3,096 3,096 3,096 3,096 3,096 3,096 3,096 3,096 3,096 3,096 3,096 3,096 3,096 3,096 3,096 3,096 3,096 3,096 3,096 3,096 3,096 3,096 3,096 3,096 3,096 3,096 3,096 3,096 3,096 3,096 3,096 3,096 3,096 3,096 3,096 3,096 3,096 3,096 3,096 3,096 3,096 3,096 3,096 3,096 3,096 3,096 3,096 3,096 3,096 3,096 3,096 3,096 3,096 3,096 3,096 3,096 3,096 3,096 3,096 3,096 3,096 3,096 3,096 3,096 3,096 3,096 3,096 3,096 3,096 3,096 3,096 3,096 3,096 3,096 3,096 3,096 3,096 3,096 3,096 3,096 3,096 3,096 3,096 3,096 3,096 3,096 3,096 3,096 3,096 3,096 3,096 3,096 3,096 3,096 3,096 3,096 3,096 3,096 3,096 3,096 3,096 3,096 3,096 3,096 3,096 3,096 3,096 3,096 3,096 3,096 3,096 3,096 3,096 3,096 3,096 3,096 3,096 3,096 3,096 3,096 3,096 3,096 3,096 3,096 3,096 3,096 3,096 3,096 3,096 3,096 3,096 3,096 3,09	Minnesota Rurai Education Association		18.43%	
Minnesota School Boards Association 3,096 11.42% 354 ISD # 286 BROOKLYN CENTER 3,096 11.42% 354 Minnesota School Boards Association 2,942 11.42% 336 Association Of Metropolitan School Districts 6,567 23.00% 1,510 ISD # 2862 JACKSON COUNTY CENTRAL 9,509 1,846 Minnesota School Boards Association 2,806 11.42% 320 ISD # 2884 RED ROCK CENTRAL 320 320 Minnesota School Boards Association 1.678 11.42% 192 Minnesota Rural Education Association 1,669 18.45% 308 ISD # 2886 GLENVILLE-EMMONS 1,595 18.45% 294 ISD # 2887 MCLEOD WEST 1,595 294 Minnesota School Boards Association 1,647 11.42% 188 Minnesota Rural Education Association 1,715 18.45% 316 Minnesota Rural Education Association 1,715 18.45% 316 Minnesota School Boards Association 2,237 11.42% 255	ISD # 2859 GLENCOF-SILVER LAKE	3,073		400
SD # 286 BROOKLYN CENTER Minnesota School Boards Association 2,942 11.42% 336 Association Of Metropolitan School Districts 6,567 23.00% 1,510		3 096	11 42%	354
State Stat	Triminesous Seniori Bourds Fissooriumon		11.12/0	
Association Of Metropolitan School Districts	ISD # 286 BROOKLYN CENTER	,		
1,846 1,846 1,846 1,846 1,846 1,846 1,846 1,846 1,846 1,846 1,846 1,846 1,846 1,846 1,846 1,846 1,846 1,846 1,846 1,846 1,846 1,846 1,846 1,846 1,846 1,846 1,846 1,846 1,846 1,846 1,846 1,846 1,846 1,846 1,846 1,846 1,846 1,846 1,846 1,846 1,846 1,846 1,846 1,846 1,846 1,846 1,846 1,846 1,846 1,846 1,846 1,846 1,846 1,846 1,846 1,846 1,846 1,846 1,846 1,846 1,846 1,846 1,846 1,846 1,846 1,846 1,846 1,846 1,846 1,846 1,846 1,846 1,846 1,846 1,846 1,846 1,846 1,846 1,846 1,846 1,846 1,846 1,846 1,846 1,846 1,846 1,846 1,846 1,846 1,846 1,846 1,846 1,846 1,846 1,846 1,846 1,846 1,846 1,846 1,846 1,846 1,846 1,846 1,846 1,846 1,846 1,846 1,846 1,846 1,846 1,846 1,846 1,846 1,846 1,846 1,846 1,846 1,846 1,846 1,846 1,846 1,846 1,846 1,846 1,846 1,846 1,846 1,846 1,846 1,846 1,846 1,846 1,846 1,846 1,846 1,846 1,846 1,846 1,846 1,846 1,846 1,846 1,846 1,846 1,846 1,846 1,846 1,846 1,846 1,846 1,846 1,846 1,846 1,846 1,846 1,846 1,846 1,846 1,846 1,846 1,846 1,846 1,846 1,846 1,846 1,846 1,846 1,846 1,846 1,846 1,846 1,846 1,846 1,846 1,846 1,846 1,846 1,846 1,846 1,846 1,846 1,846 1,846 1,846 1,846 1,846 1,846 1,846 1,846 1,846 1,846 1,846 1,846 1,846 1,846 1,846 1,846 1,846 1,846 1,846 1,846 1,846 1,846 1,846 1,846 1,846 1,846 1,846 1,846 1,846 1,846 1,846 1,846 1,846 1,846 1,846 1,846 1,846 1,846 1,846 1,846 1,846 1,846 1,846 1,846 1,846 1,846 1,846 1,846 1,846 1,846 1,846 1,846 1,846 1,846 1,846 1,846 1,846 1,846 1,846 1,846 1,846 1,846 1,846 1,846 1,846 1,846 1,846 1,846 1,846 1,846 1,846 1,846 1,846 1,846 1,84	Minnesota School Boards Association	2,942	11.42%	336
ISD # 2862 JACKSON COUNTY CENTRAL Minnesota School Boards Association 2,806 11.42% 320 2,806 320 320 320 320 320 320 320 320 320 320 320 320 320 320 320 320 320 320 320 320 320 320 320 320 320 320 320 320 320 320 320 320 320 320 320 320 320 320 320 320 320 320 320 320 320 320 320 320 320 320 320 320 320 320 320 320 320 320 320 320 320 320 320 320 320 320 320 320 320 320 320 320 320 320 320 320 320 320 320 320 320 320 320 320 320 320 320 320 320 320 320 320 320 320 320 320 320 320 320 320 320 320 320 320 320 320 320 320 320 320 320 320 320 320 320 320 320 320 320 320 320 320 320 320 320 320 320 320 320 320 320 320 320 320 320 320 320 320 320 320 320 320 320 320 320 320 320 320 320 320 320 320 320 320 320 320 320 320 320 320 320 320 320 320 320 320 320 320 320 320 320 320 320 320 320 320 320 320 320 320 320 320 320 320 320 320 320 320 320 320 320 320 320 320 320 320 320 320 320 320 320 320 320 320 320 320 320 320 320 320 320 320 320 320 320 320 320 320 320 320 320 320 320 320 320 320 320 320 320 320 320 320 320 320 320 320 320 320 320 320 320 320 320 320 320 320 320 320 320 320 320 320 320 320 320 320 320 320 320 320 320 320 320 320 320 320 320 320 320 320 320 320 320 320 320 320 320 320 320 320 320 320 320 320 320 320 320 320 320 320 320 320 320 320 320 320 320 320 320 320 320 320 320 320 320 320 320 320 320 320 320 320 320 320 320 320 320 320 320 320 320 320 320 3	Association Of Metropolitan School Districts		23.00%	
Minnesota School Boards Association 2,806 11.42% 320 ISD # 2884 RED ROCK CENTRAL Minnesota School Boards Association Minnesota Rural Education Association 1,678 11.42% 192 Minnesota Rural Education Association 1,669 18.45% 308 ISD # 2886 GLENVILLE-EMMONS 3,347 500 Minnesota Rural Education Association 1,595 18.45% 294 ISD # 2887 MCLEOD WEST 3 294 188 Minnesota School Boards Association 1,647 11.42% 188 Minnesota Rural Education Association 1,715 18.45% 316 3,362 505 ISD # 2890 RENVILLE COUNTY WEST 2,237 11.42% 255		9,509		1,846
18D # 2884 RED ROCK CENTRAL Minnesota School Boards Association 1,678 11.42% 192 Minnesota Rural Education Association 1,669 18.45% 308 3,347 500 ISD # 2886 GLENVILLE-EMMONS Minnesota Rural Education Association 1,595 18.45% 294 ISD # 2887 MCLEOD WEST 1,647 11.42% 188 Minnesota School Boards Association 1,715 18.45% 316 Minnesota Rural Education Association 1,715 18.45% 316 3,362 505 ISD # 2890 RENVILLE COUNTY WEST 2,237 11.42% 255		2.006	11 420/	220
ISD # 2884 RED ROCK CENTRAL Minnesota School Boards Association 1,678 11.42% 192 Minnesota Rural Education Association 1,669 18.45% 308 3,347 500 18D # 2886 GLENVILLE-EMMONS	Minnesota School Boards Association		11.42%	
Minnesota School Boards Association 1,678 11.42% 192 Minnesota Rural Education Association 1,669 18.45% 308 ISD # 2886 GLENVILLE-EMMONS Minnesota Rural Education Association 1,595 18.45% 294 ISD # 2887 MCLEOD WEST Minnesota School Boards Association 1,647 11.42% 188 Minnesota Rural Education Association 1,715 18.45% 316 ISD # 2890 RENVILLE COUNTY WEST Minnesota School Boards Association 2,237 11.42% 255	ISD # 2884 DED DOCK CENTRAL	2,000		320
Minnesota Rural Education Association 1,669 18.45% 308 3,347 500 ISD # 2886 GLENVILLE-EMMONS Minnesota Rural Education Association 1,595 18.45% 294 ISD # 2887 MCLEOD WEST 294 1.647 11.42% 188 Minnesota School Boards Association 1,715 18.45% 316 Minnesota Rural Education Association 3,362 505 ISD # 2890 RENVILLE COUNTY WEST 2,237 11.42% 255		1 678	11 42%	192
SD # 2886 GLENVILLE-EMMONS 1,595 18.45% 294				
ISD # 2886 GLENVILLE-EMMONS Minnesota Rural Education Association 1,595 18.45% 294 ISD # 2887 MCLEOD WEST Minnesota School Boards Association 1,647 11.42% 188 Minnesota Rural Education Association 1,715 18.45% 316 3,362 505 ISD # 2890 RENVILLE COUNTY WEST 2,237 11.42% 255				
1,595 294 ISD # 2887 MCLEOD WEST 1,595 294 Minnesota School Boards Association 1,647 11.42% 188 Minnesota Rural Education Association 1,715 18.45% 316 3,362 505 ISD # 2890 RENVILLE COUNTY WEST 2,237 11.42% 255	ISD # 2886 GLENVILLE-EMMONS			
ISD # 2887 MCLEOD WEST Minnesota School Boards Association 1,647 11.42% 188 Minnesota Rural Education Association 1,715 18.45% 316 3,362 505 ISD # 2890 RENVILLE COUNTY WEST Minnesota School Boards Association 2,237 11.42% 255	Minnesota Rural Education Association		18.45%	294
Minnesota School Boards Association 1,647 11.42% 188 Minnesota Rural Education Association 1,715 18.45% 316 3,362 505 ISD # 2890 RENVILLE COUNTY WEST Minnesota School Boards Association 2,237 11.42% 255		1,595		294
Minnesota Rural Education Association 1,715 18.45% 316 3,362 505 ISD # 2890 RENVILLE COUNTY WEST 2,237 11.42% 255		1.645	11 400/	100
3,362 505 ISD # 2890 RENVILLE COUNTY WEST Minnesota School Boards Association 2,237 11.42% 255				
ISD # 2890 RENVILLE COUNTY WEST Minnesota School Boards Association 2,237 11.42% 255	IVITITIESOIA KUIAI EUUCAUOII ASSOCIAUOII		10.43%	
Minnesota School Boards Association 2,237 11.42% 255	ISD # 2890 RENVILLE COUNTY WEST	3,302		303
		2.237	11.42%	255
			•	

	Total	Proportion of Dues	Total Dues Used
Name of Entity	Dues	Used for	for
Association Name	Paid	Lobbying	Lobbying
ISD # 294 HOUSTON			
Minnesota School Boards Association	1,500	11.42%	171
100 V 407 000 V 00 0 V 0	1,500		171
ISD # 297 SPRING GROVE Minnesota School Boards Association	1 460	11.42%	1.60
Minnesota School Boards Association Minnesota Rural Education Association	1,468 1,490	11.42%	168 275
Willingsota Rufai Education /1550ctation	2,958	10.43/0	443
ISD # 299 CALEDONIA)		
Minnesota School Boards Association	2,218	11.42%	253
Minnesota Rural Education Association	2,180	18.45%	402
TOP # 200 L A OPERCENT HOWAY	4,398		656
ISD # 300 LA CRESCENT-HOKAH Schools For Equity In Education	1 661	12 760/	720
Schools For Equity In Education Minnesota School Boards Association	1,664 2,917	43.76% 11.42%	728 333
Willingsoft School Boards Association	4,581	11.12/0	1,061
ISD # 306 LA PORTE	,		,
Minnesota School Boards Association	1,375	11.42%	157
	1,375		157
ISD # 308 NEVIS	4 60 4	44.4007	100
Minnesota School Boards Association	1,604 1,604	11.42%	183 183
ISD # 309 PARK RAPIDS	1,004		103
Minnesota School Boards Association	3,141	11.42%	359
Willingsott School Boards Association	3,141	11.12/0	359
ISD # 31 BEMIDJI	,		
Minnesota School Boards Association	5,651	11.42%	645
	5,651		645
ISD # 314 BRAHAM	4 400	10 = 607	c 4 =
Schools For Equity In Education	1,480	43.76%	647
Minnesota School Boards Association	2,202 3,682	11.42%	251 899
ISD # 316 GREENWAY-COLERAINE	0,002		0,7,7
Range Association Of Municipalities & Schools	347	50.00%	174
Minnesota School Boards Association	2,742	11.42%	313
	3,089		487
ISD # 317 DEER RIVER	2 205	11 400/	272
Minnesota School Boards Association	2,385 2,385	11.42%	272 272
ISD # 318 GRAND RAPIDS	4,303		<i>L I L</i>
Range Association Of Municipalities & Schools	426	50.00%	213
Minnesota School Boards Association	5,101	11.42%	583
Minnesota Rural Education Association	2,375	18.45%	438
	7,902		1,234

Name of Entity Association Name	Total Dues Paid	Proportion of Dues Used for Lobbying	Total Dues Used for Lobbying
ISD # 319 NASHWAUK-KEEWATIN			
Range Association Of Municipalities & Schools	275	50.00%	138
Minnesota School Boards Association	1,837	11.42%	210
	2,112		347
ISD # 32 BLACKDUCK			
Minnesota School Boards Association	2,137	11.42%	244
Minnesota Rural Education Association	1,977	18.45%	365
	4,114		609
ISD # 330 HERON LAKE-OKABENA			
Minnesota School Boards Association	1,386	11.42%	158
Minnesota Rural Education Association	1,430	18.45%	264
	2,816		422
ISD # 332 MORA	,		
Schools For Equity In Education	1,943	43.76%	850
Minnesota School Boards Association	3,273	11.42%	374
THIRD OW OUT OUT BOWN I ADDOUGHT	5,216	11/	1,224
ISD # 333 OGILVIE	-,		-,
Schools For Equity In Education	1,442	43.76%	631
Minnesota School Boards Association	1,876	11.42%	214
Timmesota ovitoot Boards Lisbourdion	3,318	11.12/0	845
ISD # 345 NEW LONDON-SPICER	0,010		0.10
Schools For Equity In Education	1,761	43.76%	771
Minnesota School Boards Association	3,052	11.42%	349
THIRD OW OUT OUT BOWN I ADDOUGHT	4,813	11/	1,119
ISD # 347 WILLMAR	,		, -
Schools For Equity In Education	4,091	43.76%	1,790
Minnesota School Boards Association	5,117	11.42%	584
Timily own of hoof Bowley 1 apportunion	9,208	11/	2,374
ISD # 356 LANCASTER	- ,) -
Minnesota School Boards Association	1,160	11.42%	132
Minnesota Rural Education Association	1,195	18.45%	220
THINING WELLOW ENGINEERING THE PROPERTY OF THE	2,355	10.10,0	353
ISD # 36 KELLIHER)		
Minnesota School Boards Association	1,268	11.42%	145
Timmesota ovitooi Boards i issoviation	1,268	11.12/0	145
ISD # 361 INTERNATIONAL FALLS	-,		
Schools For Equity In Education	970	43.76%	424
Minnesota School Boards Association	2,948	11.42%	337
Timilotom ochool Boulds Historiation	3,918	11.12/0	761
ISD # 362 LITTLEFORK-BIG FALLS	-,- 10		
Minnesota School Boards Association	1,290	11.42%	147
Willingsom ochool boards / issociation	1,290	11.72/0	147
ISD # 363 SOUTH KOOCHICHING	1,270		17/
Minnesota School Boards Association	1,450	11.42%	166
Minicoua School Dualus Association	1,430	11.42/0	100

Name of Entity Association Name	Total Dues Paid	Proportion of Dues Used for Lobbying	Total Dues Used for Lobbying
Minnesota Rural Education Association	1,261	18.45%	233
	2,711		398
ISD # 371 BELLINGHAM			
Minnesota School Boards Association	910	11.42%	104
ICD # 270 DAWCON DOVD	910		104
ISD # 378 DAWSON-BOYD Minnesota School Boards Association	1,783	11.42%	204
Minnesota School Boards Association Minnesota Rural Education Association	1,783	18.45%	329
Timiesou Tura Education rissociation	3,567	10.1070	533
ISD # 38 RED LAKE	,		
Minnesota School Boards Association	2,522	11.42%	288
	2,522		288
ISD # 381 LAKE SUPERIOR			
Consortium For Legislation For Lake Superior Schools	5,825	100.00%	5,825
Range Association Of Municipalities & Schools Minnesota School Boards Association	426	50.00% 11.42%	213
Schools For Equity In Education	3,317 1,767	43.76%	379 773
Schools For Equity in Education	11,335	43.7070	7,190
ISD # 390 LAKE OF THE WOODS	11,000		7,427 0
Minnesota School Boards Association	2,006	11.42%	229
Minnesota Rural Education Association	1,974	18.45%	364
	3,980		593
ISD # 391 CLEVELAND			
Minnesota School Boards Association	1,483	11.42%	169
ICD # 202 I E CENTED	1,483		169
ISD # 392 LE CENTER Minnesota School Boards Association	1,944	11.42%	222
Willinesota School Boards Association	1,944	11.4270	222
ISD # 394 MONTGOMERY-LONSDALE	1,277		
Minnesota School Boards Association	2,353	11.42%	269
	2,353		269
ISD # 4 MCGREGOR			
Consortium For Legislation For Lake Superior Schools	1,301	100.00%	1,301
Minnesota School Boards Association	1,609	11.42%	184
Schools For Equity In Education	1,164	43.76%	509
ISD # 402 HENDRICKS	4,074		1,994
Minnesota School Boards Association	1,167	11.42%	133
Minnesota Rural Education Association	1,189	18.45%	219
Timesow Rata Dawanon Indoviation	2,356	10.1070	353
ISD # 403 IVANHOE	,		
Minnesota School Boards Association	1,212	11.42%	138
Minnesota Rural Education Association	1,304	18.45%	241
	2,516		379

Name of Entity Association Name	Total Dues Paid	Proportion of Dues Used for Lobbying	Total Dues Used for Lobbying
ISD # 404 LAKE BENTON			
Minnesota School Boards Association	1,187	11.42%	136
Minnesota Rural Education Association	1,266	18.45%	234
	2,453		369
ISD # 409 TYLER			
Minnesota School Boards Association	1,205	11.42%	138
Minnesota Rural Education Association	1,411	18.45%	260
	2,616		398
ISD # 411 BALATON			
Minnesota School Boards Association	1,137	11.42%	130
Minnesota Rural Education Association	1,212	18.45%	224
	2,349		353
ISD # 413 MARSHALL			
Minnesota School Boards Association	3,512	11.42%	401
Minnesota Rural Education Association	2,375	18.45%	438
	5,887		839
ISD # 414 MINNEOTA			
Minnesota School Boards Association	1,635	11.42%	187
Minnesota Rural Education Association	1,557	18.45%	287
	3,192		474
ISD # 415 LYND			
Minnesota School Boards Association	958	11.42%	109
	958		109
ISD # 417 TRACY			
Minnesota School Boards Association	1,994	11.42%	228
Minnesota Rural Education Association	1,876	18.45%	346
	3,870		574
ISD # 418 RUSSELL			
Minnesota School Boards Association	1,037	11.42%	118
	1,037		118
ISD # 423 HUTCHINSON			
Schools For Equity In Education	2,895	43.76%	1,267
Minnesota School Boards Association	4,199	11.42%	480
	7,094		1,746
ISD # 424 LESTER PRAIRIE			
Schools For Equity In Education	1,388	43.76%	607
Minnesota School Boards Association	1,653	11.42%	189
ISD # 432 MAHNOMEN	3,041		796
Minnesota School Boards Association	2,024	11.42%	231
Minnesota Rural Education Association	1,950	18.45%	360
	3,974		591
ISD # 435 WAUBUN-OGEMA-WHITE EARTH			
Minnesota School Boards Association	1,725	11.42%	197

Name of Entity Association Name	Total Dues Paid	Proportion of Dues Used for Lobbying	Total Dues Used for Lobbying
Minnesota Rural Education Association	1,779	18.45%	328
ISD # 441 NEWFOLDEN	3,504		525
Minnesota School Boards Association	1,389	11.42%	159
Minnesota Rural Education Association	1,401	18.45%	258
	2,790		417
ISD # 447 GRYGLA-GATZKE			
Minnesota School Boards Association	1,134	11.42%	130
Minnesota Rural Education Association	1,215	18.45%	224
ISD # 458 TRUMAN	2,349		354
	1 167	11 420/	160
Minnesota School Boards Association	1,467 1,467	11.42%	168 168
ISD # 463 EDEN VALLEY	1,407		100
Schools For Equity In Education	1,463	43.76%	640
Minnesota School Boards Association	2,037	11.42%	233
	3,500		873
ISD # 465 LITCHFIELD	,		
Schools For Equity In Education	1,981	43.76%	867
Minnesota School Boards Association	3,298	11.42%	377
ISD # 466 DASSEL-COKATO	5,279		1,244
Schools For Equity In Education	2,132	43.76%	933
Minnesota School Boards Association	3,483	11.42%	398
Willinesota School Boards Association	5,615	11.72/0	1,331
ISD # 47 SAUK RAPIDS	0,010		1,001
Schools For Equity In Education	3,110	43.76%	1,361
Minnesota School Boards Association	4,269	11.42%	488
	7,379		1,848
ISD # 473 ISLE			
Minnesota School Boards Association	1,576	11.42%	180
	1,576		180
ISD # 477 PRINCETON			
Schools For Equity In Education	2,796	43.76%	1,224
Minnesota School Boards Association	4,070	11.42%	465
TOP # 400 ONLY MA	6,866		1,688
ISD # 480 ONAMIA	1.060	11 420/	225
Minnesota School Boards Association	1,969	11.42%	225
ISD # 482 LITTLE FALLS	1,969		225
Minnesota School Boards Association	4,450	11.42%	508
Minnesota Rural Education Association	2,375	18.45%	438
	6,825		946

N. CD. C.	Total	Proportion of Dues	Total Dues Used
Name of Entity Association Name	Dues Paid	Used for Lobbying	for Lobbying
ISD # 484 PIERZ		Lobbying	
Minnesota School Boards Association	2,180	11.42%	249
Minnesota Rural Education Association	2,117	18.45%	391
ISD # 485 ROYALTON	4,297		640
Minnesota School Boards Association	1,885	11.42%	215
Willingsom School Bourds Association	1,885	11.42/0	215 215
ISD # 486 SWANVILLE			
Minnesota School Boards Association	1,426	11.42%	163
ISD # 487 UPSALA	1,426		163
Minnesota School Boards Association	1,432	11.42%	164
Willingsom School Bourds Association	1,432	11.42/0	164
ISD # 492 AUSTIN			
Minnesota School Boards Association	4,880	11.42%	557
ISD # 495 GRAND MEADOW	4,880		557
Minnesota School Boards Association	1,388	11.42%	159
Minnesota Rural Education Association	1,436	18.45%	265
	2,824		423
ISD # 497 LYLE			
Minnesota School Boards Association	1,205 1,205	11.42%	138 138
ISD # 499 LEROY-OSTRANDER	1,203		130
Minnesota School Boards Association	1,425	11.42%	163
Minnesota Rural Education Association	1,444	18.45%	266
	2,869		429
ISD # 500 SOUTHLAND Minnesote School Deards Association	1 790	11 /20/	202
Minnesota School Boards Association Minnesota Rural Education Association	1,780 1,785	11.42% 18.45%	203 329
Trimitesom Turar Baranton Tussosiumon	3,565	10.1270	533
ISD # 505 FULDA			
Minnesota School Boards Association	1,721	11.42%	197
Minnesota Rural Education Association	1,603 3,324	18.45%	296 492
ISD # 507 NICOLLET	3,324		472
Minnesota School Boards Association	1,377	11.42%	157
Minnesota Rural Education Association	1,414	18.45%	261
ISD # 508 ST. PETER	2,791		418
Schools For Equity In Education	1,872	43.76%	819
Minnesota School Boards Association	3,171	11.42%	362
	5,043		1,181

Name of Entity Association Name	Total Dues Paid	Proportion of Dues Used for Lobbying	Total Dues Used for Lobbying
ISD # 51 FOLEY			
Minnesota School Boards Association	3,024	11.42%	345
Minnesota Rural Education Association	2,375	18.45%	438
	5,399		784
ISD # 511 ADRIAN	,		
Minnesota School Boards Association	1,760	11.42%	201
Minnesota Rural Education Association	1,647	18.45%	304
	3,407		505
ISD # 513 BREWSTER	,		
Minnesota School Boards Association	973	11.42%	111
Minnesota Rural Education Association	1,219	18.45%	225
	2,192		336
ISD # 514 ELLSWORTH	,		
Minnesota School Boards Association	1,075	11.42%	123
	1,075		123
ISD # 516 ROUND LAKE	,		
Minnesota School Boards Association	1,133	11.42%	129
THIRD OW OUT OUT BOW WE I ABOUT WITH	1,133	11/	129
ISD # 518 WORTHINGTON	1,100		12)
Minnesota School Boards Association	3,627	11.42%	414
Minnesota Rural Education Association	2,375	18.45%	438
Timilesota Raiai Education / Issociation	6,002	10.1570	852
ISD # 531 BYRON	0,002		302
Schools For Equity In Education	1,605	43.76%	702
Minnesota School Boards Association	2,627	11.42%	300
Timilesota oviiooi Boards i issooiation	4,232	11.12/0	1,002
ISD # 533 DOVER-EYOTA	-,		1,002
Minnesota School Boards Association	2,249	11.42%	257
Trininesota School Boards Association	2,249	11.12/0	257 257
ISD # 534 STEWARTVILLE	2,2 12		201
Schools For Equity In Education	1,770	43.76%	775
Minnesota School Boards Association	2,999	11.42%	342
Trininesota School Boards Association	4,769	11.12/0	1,117
ISD # 535 ROCHESTER	1,702		1,117
Schools For Equity In Education	9,609	43.76%	4,205
Minnesota School Boards Association	8,553	11.42%	977
Willingsota School Boards Association	18,162	11.72/0	5,182
ISD # 542 BATTLE LAKE	10,102		~,1 ~
Minnesota School Boards Association	1,606	11.42%	183
Minnesota Rural Education Association	1,644	18.45%	303
Tyrinicsom Rurar Education / Essociation	3,250	10.73/0	487
ISD # 544 FERGUS FALLS	3,230		707
Minnesota School Boards Association	1 104	11.42%	479
Willingsola School Doalus Association	4,194	11.4270	4/9

Name of Entity Association Name	Total Dues Paid	Proportion of Dues Used for Lobbying	Total Dues Used for Lobbying
Minnesota Rural Education Association	2,375	18.45%	438
ISD # 545 HENNING Minnesota School Boards Association	6,569 1,437	11.42%	917 164
Minnesota Rural Education Association	1,552	18.45%	286
ISD # 547 PARKERS PRAIRIE	2,989		450
Minnesota School Boards Association	1,757	11.42%	201
Minnesota Rural Education Association	1,676	18.45%	309
ISD # 548 PELICAN RAPIDS	3,433		510
Minnesota School Boards Association	2,616	11.42%	299
Minnesota Rural Education Association	2,375 4,991	18.45%	438 737
ISD # 549 PERHAM	4,771		757
Minnesota School Boards Association	3,050	11.42%	348
Minnesota Rural Education Association	2,375	18.45%	438
	5,425		786
ISD # 55 CLINTON-GRACEVILLE-BEARDSLEY			
Minnesota School Boards Association	1,658	11.42%	189
Minnesota Rural Education Association	1,704	18.45%	314 504
ISD # 550 UNDERWOOD	3,362		
Minnesota School Boards Association	1,488	11.42%	170
Minnesota Rural Education Association	1,430	18.45%	264
ISD # 553 NEW YORK MILLS	2,918		434
Minnesota School Boards Association	1,905	11.42%	218
Minnesota Rural Education Association	1,883	18.45%	347
THINGSOW TOUGH ENGINEER TOUGHT	3,788	10.1070	565
ISD # 561 GOODRIDGE			
Minnesota School Boards Association	1,148	11.42%	131
Minnesota Rural Education Association	1,215	18.45%	224
ISD # 564 THIEF RIVER FALLS	2,363		355
Schools For Equity In Education	1,841	43.76%	806
Minnesota School Boards Association	3,427	11.42%	391
Minnesota Rural Education Association	2,375	18.45%	438
ISD # 577 WILLOW RIVER	7,643		1,635
Minnesota School Boards Association	1,530	11.42%	175
ISD # 578 PINE CITY	1,530		175
Schools For Equity In Education	1,756	43.76%	768

Name of Entity Association Name	Total Dues Paid	Proportion of Dues Used for Lobbying	Total Dues Used for Lobbying
Minnesota School Boards Association	3,038	11.42%	347
ISD # 581 EDGERTON	4,794		1,115
Minnesota School Boards Association Minnesota Rural Education Association	1,231 1,228	11.42% 18.45%	141 227
	2,459	10.10,0	367
ISD # 584 RUTHTON Minnesote School Deards Association	1 245	11 420/	1.42
Minnesota School Boards Association	1,245 1,245	11.42%	142 142
ISD # 592 CLIMAX	_,,_		
Minnesota School Boards Association	1,055	11.42%	120
ISD # 593 CROOKSTON	1,055		120
Minnesota School Boards Association	2,999	11.42%	342
	2,999		342
ISD # 595 EAST GRAND FORKS	2 125	11 420/	250
Minnesota School Boards Association Minnesota Rural Education Association	3,135 2,375	11.42% 18.45%	358 438
	5,510		796
ISD # 599 FERTILE-BELTRAMI	1 50 4	11 400/	105
Minnesota School Boards Association Minnesota Rural Education Association	1,724 1,538	11.42% 18.45%	197 284
Timmesom Turar Education rissociation	3,262	10.1070	481
ISD # 600 FISHER			
Minnesota School Boards Association Minnesota Rural Education Association	1,216 1,240	11.42% 18.45%	139 229
Willinesota Rufai Education Association	2,456	10.43/0	368
ISD # 601 FOSSTON	,		
Minnesota School Boards Association	1,824	11.42%	208
Minnesota Rural Education Association	1,784 3,608	18.45%	329 537
ISD # 6013 HIAWATHA VALLEY EDUCATION DISTRICT	2,000		301
Minnesota Rural Education Association	1,500	18.45%	277
ISD # 6018 MINNESOTA RIVER VALLEY EDUCATION DISTRICT	1,500		277
Minnesota Rural Education Association	1,500	18.45%	277
Willingsom Petral Education Association	1,500	10.1570	277
ISD # 6034 BDRSH			
Minnesota Rural Education Association	2,375	18.45%	438
ISD # 611 CYRUS	2,375		438
Minnesota School Boards Association	965	11.42%	110
Minnesota Rural Education Association	1,145	18.45%	211
	2,110		321

Name of Entity Association Name	Total Dues Paid	Proportion of Dues Used for Lobbying	Total Dues Used for Lobbying
ISD # 62 ORTONVILLE			
Minnesota School Boards Association	1,881	11.42%	215
Minnesota Rural Education Association	1,685	18.45%	311
70D # 404 7 C 7 T 7 D 7 T 7 D 7 T 7 D 7 T 7 D 7 T 7 D 7 T 7 D 7 T 7 D 7 D	3,566		526
ISD # 621 MOUNDS VIEW	0.002	11 400/	014
Minnesota School Boards Association	8,003 12,868	11.42% 23.00%	914
Association Of Metropolitan School Districts	20,871	23.00%	2,960 3,874
ISD # 622 NORTH ST. PAUL-MAPLEWOOD-OAKDALE	20,071		3,074
Minnesota School Boards Association	7,911	11.42%	903
Association Of Metropolitan School Districts	12,686	23.00%	2,918
Tibbookkion of Triestopolikai benoof Biblifets	20,597	23.0070	3,821
ISD # 623 ROSEVILLE	,		,
Minnesota School Boards Association	6,347	11.42%	725
	6,347		725
ISD # 624 WHITE BEAR LAKE			
Schools For Equity In Education	7,983	43.76%	3,493
Minnesota School Boards Association	7,582	11.42%	866
	15,565		4,359
ISD # 625 ST. PAUL			
Minnesota School Boards Association	9,373	11.42%	1,070
Association Of Metropolitan School Districts	6,439	23.00%	1,481
ICD # (27 OVI EE	15,812		2,551
ISD # 627 OKLEE Minnesote School Boards Association	1 151	11 420/	122
Minnesota School Boards Association	1,154 1,154	11.42%	132 132
ISD # 628 PLUMMER	1,134		132
Minnesota School Boards Association	1,094	11.42%	125
Minnesota Rural Education Association	1,167	18.45%	215
Timilesom Tearn Education Fissociation	2,261	10.1070	340
ISD # 630 RED LAKE FALLS	_,		
Minnesota School Boards Association	1,480	11.42%	169
Minnesota Rural Education Association	1,480	18.45%	273
	2,960		442
ISD # 631 BELVIEW			
Minnesota School Boards Association	1,009	11.42%	115
	1,009		115
ISD # 635 MILROY			
Minnesota School Boards Association	1,000	11.42%	114
Minnesota Rural Education Association	1,178	18.45%	217
10D # (10 WADA 000	2,178		332
ISD # 640 WABASSO	1 502	11 400/	1.70
Minnesota School Boards Association	1,503	11.42%	172
	1,503		172

Name of Entity Association Name	Total Dues Paid	Proportion of Dues Used for Lobbying	Total Dues Used for Lobbying
ISD # 641 WALNUT GROVE			
Minnesota School Boards Association	1,120	11.42%	128
Minnesota Rural Education Association	265	18.45%	49
	1,385		177
ISD # 656 FARIBAULT			
Schools For Equity In Education	3,707	43.76%	1,622
Minnesota School Boards Association	4,969	11.42%	567
	8,676		2,189
ISD # 659 NORTHFIELD			
Schools For Equity In Education	3,310	43.76%	1,448
Minnesota School Boards Association	4,531	11.42%	517
	7,841		1,966
ISD # 671 HILLS-BEAVER CREEK			
Minnesota School Boards Association	1,308	11.42%	149
Minnesota Rural Education Association	1,461	18.45%	270
	2,769		419
ISD # 682 ROSEAU			
Schools For Equity In Education	1,401	43.76%	613
Minnesota School Boards Association	2,726	11.42%	311
Minnesota Rural Education Association	2,375	18.45%	438
	6,502		1,363
ISD # 690 WARROAD			
Minnesota School Boards Association	2,788	11.42%	318
Minnesota Rural Education Association	2,375	18.45%	438
ISD # 695 CHISHOLM	5,163		757
Range Association Of Municipalities & Schools	347	50.00%	174
Minnesota School Boards Association	2,166	11.42%	247
ISD # 696 ELY	2,513		421
Range Association Of Municipalities & Schools	275	50.00%	138
Minnesota School Boards Association	1,981	11.42%	226
Willingsota School Boards Association	2,256	11.72/0	364
ISD # 698 FLOODWOOD	2,230		201
Minnesota School Boards Association	1,386	11.42%	158
Willingsola School Boards Association	1,386	11.42/0	158
ISD # 6S SOUTH ST. PAUL	1,500		130
Minnesota School Boards Association	4,444	11.42%	508
Association Of Metropolitan School Districts	7,767	23.00%	1,786
Association of Metropolitan School Districts	12,211	45.00/0	2,294
ISD # 700 HERMANTOWN	14,411		4,494
	1 054	100 000/	1 054
Consortium For Legislation For Lake Superior Schools Minnesota School Boards Association	1,854	100.00% 11.42%	1,854
Willingsola School Doalus Association	3,175	11.4270	363

Name of Entity Association Name	Total Dues Paid	Proportion of Dues Used for Lobbying	Total Dues Used for Lobbying
Schools For Equity In Education	1,628	43.76%	712
ISD # 701 HIBBING	6,657		2,929
Range Association Of Municipalities & Schools Minnesota School Boards Association	426 4,211	50.00% 11.42%	213 481
ISD # 704 PROCTOR	4,637		694
Consortium For Legislation For Lake Superior Schools Minnesota School Boards Association Schools For Equity In Education	1,981 3,291 1,732	100.00% 11.42% 43.76%	1,981 376 758
Schools For Equity in Education	7,004	43.7070	3,115
ISD # 706 VIRGINIA Range Association Of Municipalities & Schools Minnesota School Boards Association	426 3,239	50.00% 11.42%	213 370
ISD # 707 NETT LAKE	3,665		583
Minnesota School Boards Association	891	11.42%	102
ISD # 709 DULUTH	891		102
Minnesota School Boards Association	8,127 8,127	11.42%	928 928
ISD # 712 MOUNTAIN IRON-BUHL	0,127		720
Range Association Of Municipalities & Schools Minnesota School Boards Association	347 1,679	50.00% 11.42%	174 192
ISD # 716 BELLE PLAINE	2,026	11.42/0	365
Minnesota School Boards Association	2,337	11.42%	267
ISD # 717 JORDAN	2,337		267
Minnesota School Boards Association	2,438	11.42%	278
ISD # 719 PRIOR LAKE-SAVAGE	2,438		278
Schools For Equity In Education Minnesota School Boards Association	4,050 4,893	43.76% 11.42%	1,772 559
ISD # 720 SHAKOPEE	8,943		2,331
Minnesota School Boards Association Association Of Metropolitan School Districts	4,473 7,916	11.42% 23.00%	511 1,821
ISD # 721 NEW PRAGUE	12,389		2,331
Minnesota School Boards Association	3,603 3,603	11.42%	411 411
	3,003		411

Name of Entity Association Name	Total Dues Paid	Proportion of Dues Used for Lobbying	Total Dues Used for Lobbying
ISD # 726 BECKER			
Minnesota School Boards Association	3,087	11.42%	353
	3,087		353
ISD # 727 BIG LAKE	2 210	42.760/	067
Schools For Equity In Education Minnesota School Boards Association	2,210	43.76%	967 201
Willinesota School Boards Association	3,339 5,549	11.42%	381 1,348
ISD # 728 ELK RIVER	3,3 17		1,0 10
Minnesota School Boards Association	7,262	11.42%	829
	7,262		829
ISD # 738 HOLDINGFORD			
Minnesota School Boards Association	2,302	11.42%	263
Minnesota Rural Education Association	2,241	18.45%	413
IOD # 720 I/IMD AT I	4,543		676
ISD # 739 KIMBALL Minnesota School Boards Association	2,110	11.42%	241
Willinesota School Boards Association	2,110 2,110	11.4270	241 241
ISD # 740 MELROSE	_,110		
Schools For Equity In Education	1,640	43.76%	718
Minnesota School Boards Association	2,775	11.42%	317
	4,415		1,034
ISD # 741 PAYNESVILLE		10 = 60 /	60 -
Schools For Equity In Education Minnesote School Boards Association	1,571	43.76%	687
Minnesota School Boards Association	2,563 4,134	11.42%	293 980
ISD # 742 ST. CLOUD	4,154		700
Schools For Equity In Education	8,830	43.76%	3,864
Minnesota School Boards Association	7,838	11.42%	895
	16,668		4,759
ISD # 743 SAUK CENTRE			
Minnesota School Boards Association	2,470	11.42%	282
ISD # 745 ALBANY	2,470		282
Minnesota School Boards Association	2,849	11.42%	325
Minnesota Rural Education Association	2,375	18.45%	438
Triminesour Trainer Education Fiscolution	5,224	10.1070	764
ISD # 748 SARTELL-ST. STEPHEN	,		
Schools For Equity In Education	2,394	43.76%	1,048
Minnesota School Boards Association	3,611	11.42%	412
ISD # 75 ST. CLAIR	6,005		1,460
Minnesota School Boards Association	1,801	11.42%	206
Minnesota Rural Education Association	1,649	18.45%	304
	3,450		510

Oscu IVI	or oying 961
A ' 4' NT	961
ISD # 750 COLD SPRING	
·	205
	395
	356
ISD # 756 BLOOMING PRAIRIE	226
·	236
	379 615
ISD # 761 OWATONNA	013
	961
	598
	559
ISD # 763 MEDFORD	
,	179
	288
, ,	467
ISD # 768 HANCOCK Minnesota School Boards Association 1,195 11.42%	126
,	136 246
· · · · · · · · · · · · · · · · · · ·	383
ISD # 769 MORRIS AREA	
Minnesota School Boards Association 2,369 11.42%	271
Minnesota Rural Education Association 2,077 18.45%	383
4,446	654
ISD # 77 MANKATO	
	749
, ,	749
ISD # 771 CHOKIO-ALBERTA	120
•	138 238
2,503	238 377
ISD # 775 KERKHOVEN-MURDOCK-SUNBURG	0 , ,
	205
Minnesota Rural Education Association 1,707 18.45%	315
3,499	520
ISD # 777 BENSON	
	282
	438
4,844 ISD # 786 BERTHA-HEWITT	720
	182
•	294
·	476

	Total	Proportion of Dues	Total Dues Used
Name of Entity	Dues	Used for	for
Association Name	Paid	Lobbying	Lobbying
ISD # 787 BROWERVILLE			
Minnesota School Boards Association	1,593	11.42%	182
Minnesota Rural Education Association	1,501 3,094	18.45%	277 459
ISD # 801 BROWNS VALLEY	3,074		437
Minnesota School Boards Association	1,080	11.42%	123
	1,080		123
ISD # 803 WHEATON	1.560	11 400/	170
Minnesota School Boards Association Minnesota Rural Education Association	1,568 1,551	11.42% 18.45%	179 286
Willinesota Rurai Education Association	3,119	10.43/0	465
ISD # 806 ELGIN-MILLVILLE	,		
Minnesota School Boards Association	1,658	11.42%	189
TOP # 04 COMEDEN	1,658		189
ISD # 81 COMFREY Minnesota School Boards Association	1,068	11.42%	122
Minnesota Rural Education Association	1,203	18.45%	222
	2,271		344
ISD # 810 PLAINVIEW			
Minnesota School Boards Association	2,400	11.42%	274
ISD # 811 WABASHA-KELLOGG	2,400		274
Minnesota School Boards Association	1,941	11.42%	222
Triminesota Senoor Boards Association	1,941	11,12/0	222
ISD # 813 LAKE CITY			
Minnesota School Boards Association	2,770	11.42%	316
Minnesota Rural Education Association	2,375 5,145	18.45%	438 755
ISD # 818 VERNDALE	3,143		733
Minnesota School Boards Association	1,477	11.42%	169
	1,477		169
ISD # 820 SEBEKA			
Minnesota School Boards Association Minnesota Rural Education Association	1,626 1,626	11.42% 18.45%	186 300
Willinesota Rural Education Association	3,252	10.43/0	486
ISD # 821 MENAHGA	- ,		
Minnesota School Boards Association	1,896	11.42%	217
Minnesota Rural Education Association	1,870	18.45%	345
ISD # 829 WASECA	3,766		562
Schools For Equity In Education	2,144	43.76%	938
Minnesota School Boards Association	3,464	11.42%	396
	5,608		1,334

Name of Entity	Total Dues	Proportion of Dues	Total Dues Used for
Association Name	Paid	Used for Lobbying	Lobbying
ISD # 831 FOREST LAKE			
Schools For Equity In Education	6,666	43.76%	2,917
Minnesota School Boards Association	6,951	11.42%	794
ISD # 832 MAHTOMEDI	13,617		3,711
Minnesota School Boards Association	4,012	11.42%	458
Association Of Metropolitan School Districts	7,532	23.00%	1,732
	11,544		2,191
ISD # 833 SOUTH WASHINGTON			
Schools For Equity In Education	9,277	43.76%	4,060
Minnesota School Boards Association	8,339	11.42%	952
ISD # 834 STILLWATER	17,616		5,012
Schools For Equity In Education	7,810	43.76%	3,417
Minnesota School Boards Association	7,350	11.42%	839
	15,160		4,257
ISD # 836 BUTTERFIELD			
Minnesota School Boards Association	1,123	11.42%	128
IOD # 927 MADELLA	1,123		128
ISD # 837 MADELIA Minnesota School Boards Association	1,723	11.42%	197
Willinesota School Boards Association	1,723	11.4270	197
ISD # 84 SLEEPY EYE	1,, 20		1,7
Minnesota School Boards Association	1,799	11.42%	205
	1,799		205
ISD # 840 ST. JAMES			
Minnesota School Boards Association	2,559	11.42%	292
Minnesota Rural Education Association	2,375 4,934	18.45%	438 730
ISD # 846 BRECKENRIDGE	4,934		750
Minnesota School Boards Association	2,145	11.42%	245
Minnesota Rural Education Association	2,051	18.45%	378
	4,196		623
ISD # 85 SPRINGFIELD			
Minnesota School Boards Association	1,091	11.42%	125
Minnesota Rural Education Association	1,725 2,816	18.45%	318 443
ISD # 850 ROTHSAY	2,010		JTU
Minnesota School Boards Association	1,224	11.42%	140
	1,224	· · · · ·	140
ISD # 852 CAMPBELL-TINTAH	•		
Minnesota School Boards Association	1,099	11.42%	126
	1,099		126

Name of Entity Association Name	Total Dues Paid	Proportion of Dues Used for Lobbying	Total Dues Used for Lobbying
ISD # 857 LEWISTON-ALTURA			
Minnesota School Boards Association	1,997	11.42%	228
Minnesota Rural Education Association	1,919	18.45%	354
	3,916		582
ISD # 858 ST. CHARLES			
Minnesota School Boards Association	2,271	11.42%	259
	2,271		259
ISD # 861 WINONA			
Minnesota School Boards Association	5,170	11.42%	590
Minnesota Rural Education Association	2,375	18.45%	438
	7,545		1,029
ISD # 876 ANNANDALE			
Schools For Equity In Education	1,883	43.76%	824
Minnesota School Boards Association	3,167	11.42%	362
	5,050		1,185
ISD # 876 BADGER			
Minnesota School Boards Association	1,145	11.42%	131
Minnesota Rural Education Association	1,237	18.45%	228
	2,382		359
ISD # 877 BUFFALO			
Schools For Equity In Education	4,274	43.76%	1,870
Minnesota School Boards Association	5,157	11.42%	589
	9,431		2,459
ISD # 879 DELANO			
Schools For Equity In Education	941	43.76%	412
Minnesota School Boards Association	3,025	11.42%	345
	3,966		757
ISD # 88 NEW ULM			
Minnesota School Boards Association	3,874	11.42%	442
	3,874		442
ISD # 881 MAPLE LAKE			
Schools For Equity In Education	1,483	43.76%	649
Minnesota School Boards Association	2,087	11.42%	238
Minnesota Rural Education Association	2,054	18.45%	379
70D # 004 7 COVER COVER O	5,624		1,266
ISD # 882 MONTICELLO		11.100/	
Minnesota School Boards Association	4,437	11.42%	507
ISD # 883 ROCKFORD	4,437		507
Schools For Equity In Education	1,671	43.76%	731
Minnesota School Boards Association	2,907	11.42%	332
ISD # 885 ST. MICHAEL-ALBERTVILLE	4,578		1,063
Schools For Equity In Education	2,410	43.76%	1,055

Name of Entity Association Name	Total Dues Paid	Proportion of Dues Used for Lobbying	Total Dues Used for Lobbying
Minnesota School Boards Association	3,580	11.42%	409
ISD # 891 CANBY	5,990	11 400/	1,464
Minnesota School Boards Association Minnesota Rural Education Association	1,920 1,863	11.42% 18.45%	219 344
Willingsota Rufal Education / Resociation	3,783	10.4370	563
ISD # 91 BARNUM	,		
Consortium For Legislation For Lake Superior Schools	1,332	100.00%	1,332
Minnesota School Boards Association	1,790	11.42%	204
Schools For Equity In Education	1,189 4,311	43.76%	520 2,057
ISD # 911 CAMBRIDGE-ISANTI	4,311		2,037
Schools For Equity In Education	4,191	43.76%	1,834
Minnesota School Boards Association	5,259	11.42%	601
	9,450		2,435
ISD # 912 MILACA			
Minnesota School Boards Association	3,026	11.42%	346
ISD # 914 ULEN-HITTERDAL	3,026		346
Minnesota School Boards Association	1,286	11.42%	147
Minnesota Rural Education Association	1,375	18.45%	254
	2,661		401
ISD # 93 CARLTON			
Consortium For Legislation For Lake Superior Schools	1,374	100.00%	1,374
Minnesota School Boards Association	1,890	11.42%	216
Schools For Equity In Education	1,220 4,484	43.76%	534 2,123
ISD # 94 CLOQUET	7,707		2,123
Consortium For Legislation For Lake Superior Schools	2,349	100.00%	2,349
Schools For Equity In Education	2,075	43.76%	908
Minnesota School Boards Association	3,675	11.42%	420
ISD # 95 CROMWELL	8,099		3,677
Consortium For Legislation For Lake Superior Schools	1,222	100.00%	1,222
Minnesota School Boards Association	1,301	11.42%	149
Schools For Equity In Education	1,110	43.76%	486
	3,633		1,856
ISD # 97 MOOSE LAKE			
Minnesota School Boards Association	1,970	11.42%	225
Consortium For Legislation For Lake Superior Schools	1,220 3,190	100.00%	1,220 1,445
ISD # 99 ESKO	3,170		1,443
Consortium For Legislation For Lake Superior Schools	1,450	100.00%	1,450
Minnesota School Boards Association	2,245	11.42%	256

Name of Entity Association Name	Total Dues Paid	Proportion of Dues Used for Lobbying	Total Dues Used for Lobbying
Schools For Equity In Education	1,285	43.76%	562
ITASCA COUNTY	4,980		2,269
Association Of Minnesota Counties	12,270	11.16%	1,369
Minnesota Rural Counties	2,000	50.00%	1,000
Minnesota Counties Utility Coalition	7,003	100.00%	7,003
Arrowhead Counties Association	2,400	53.00%	1,272
ITASCA SOIL AND WATER CONSERVATION DISTRICT	23,673	2 100/	10,645
Minnesota Association Of Soil & Water Conservation Districts	2,180	3.10%	68
JACKSON COUNTY	2,180		68
Association Of Minnesota Counties	5,683	11.16%	634
JACKSON SOIL AND WATER CONSERVATION DISTRICT	5,683		634
Minnesota Association Of Soil & Water Conservation Districts	1,890	3.10%	59
JAMESTOWN TOWNSHIP	1,890		59
Highway 14 Partnership	50	32.00%	16
JOE RIVER WATERSHED DISTRICT	50		16
Minnesota Association Of Watershed Districts	378	17.50%	66
KANABEC COUNTY	378		66
Association Of Minnesota Counties	5,368	11.16%	599
KANABEC SOIL AND WATER CONSERVATION DISTRICT	5,368		599
Minnesota Association Of Soil & Water Conservation Districts	500	3.10%	16
KANARANZI-LITTLE ROCK WATERSHED DISTRICT	500		16
Minnesota Association Of Watershed Districts	1,272	17.50%	223
KANDIYOHI COUNTY	1,272		223
Association Of Minnesota Counties	11,842	11.16%	1,322
KANDIYOHI SOIL AND WATER CONSERVATION DISTRICT	11,842		1,322
Minnesota Association Of Soil & Water Conservation Districts	2,180	3.10%	68
KITTSON COUNTY	2,180		68
Association Of Minnesota Counties	3,655	11.16%	408
Minnesota Rural Counties	2,000	50.00%	1,000
	5,655		1,408

Name of Entity Association Name	Total Dues Paid	Proportion of Dues Used for Lobbying	Total Dues Used for Lobbying
KITTSON SOIL AND WATER CONSERVATION DISTRICT			
Minnesota Association Of Soil & Water Conservation Districts	1,780	3.10%	55 55
	1,780		55
KOOCHICHING COUNTY			
Association Of Minnesota Counties	5,628	11.16%	628
Highway 53 Taskforce	2,000	100.00%	2,000
Arrowhead Counties Association	2,400	53.00%	1,272
	10,028		3,900
KOOCHICHING SOIL AND WATER CONSERVATION DISTRICT			
Minnesota Association Of Soil & Water Conservation Districts	1,780	3.10%	55 55
	1,780		55
LAC QUI PARLE COUNTY			
Association Of Minnesota Counties	4,382	11.16%	489
	4,382		489
LAC QUI PARLE SOIL AND WATER CONSERVATION DISTRICT	. = 0.0		
Minnesota Association Of Soil & Water Conservation Districts	1,780	3.10%	55 55
	1,780		55
LAC QUI PARLE-YELLOW BANK WATERSHED DISTRICT			
Minnesota Association Of Watershed Districts	1,948	17.50%	341
	1,948		341
LAKE COUNTY		44.4.607	7.0 0
Association Of Minnesota Counties	4,741	11.16%	529
Minnesota Rural Counties	2,000	50.00%	1,000
Arrowhead Counties Association	2,400	53.00%	1,272
I ARE MINNETONIZA CONCEDNATION DISTRICT	9,141		2,801
LAKE MINNETONKA CONSERVATION DISTRICT	1 021	10 440/	100
League Of Minnesota Cities	1,031	10.44%	108 108
LAKE OF THE WOODS COUNTY	1,031		108
	2.051	11 170/	240
Association Of Minnesota Counties Minnesota Rural Counties	3,051 2,000	11.16% 50.00%	340 1,000
Willinesota Rufai Counties	5,000 5,051	30.00%	1,340
LAKE PULASKI IMPROVEMENT DISTRICT	3,031		1,540
	1 021	10.44%	108
League Of Minnesota Cities	1,031 1,031	10.4470	108
LAKE SOIL AND WATER CONSERVATION DISTRICT	1,031		100
Minnesota Association Of Soil & Water Conservation Districts	1,780	3.10%	55
Willinesota Association Of Son & Water Conservation Districts	1,780	3.10%	55 55
LE SUEUR COUNTY	1,700		33
	9 679	11 160/	069
Association Of Minnesota Counties	8,678 8,678	11.16%	968 968
LE SUEUR SOIL AND WATER CONSERVATION DISTRICT	0,070		700
Minnesota Association Of Soil & Water Conservation Districts	2,092	3.10%	65
winnesota Association Of Son & water Conservation Districts	2,092 2,092	3.10%	65 65
	2,092		05

Name of Entity Association Name	Total Dues Paid	Proportion of Dues Used for Lobbying	Total Dues Used for Lobbying
LINCOLN COUNTY			
Association Of Minnesota Counties	3,719	11.16%	415
	3,719		415 415
LINCOLN SOIL AND WATER CONSERVATION DISTRICT			
Minnesota Association Of Soil & Water Conservation Districts	1,780	3.10%	55
	1,780		55
LINCOLN-PIPESTONE RURAL WATER			
League Of Minnesota Cities	945	10.44%	99
LOWED MININEGOTA WATERCHER DICTRICT	945		99
LOWER MINNESOTA WATERSHED DISTRICT	2 000	17.500/	250
Minnesota Association Of Watershed Districts	2,000 2,000	17.50%	350 350
LYON COUNTY	2,000		330
Association Of Minnesota Counties	8,560	11.16%	955
Association of Minnesota Countres	8,560	11.1070	955
LYON SOIL AND WATER CONSERVATION DISTRICT	0,000		700
Minnesota Association Of Soil & Water Conservation Districts	2,180	3.10%	68
THE STATE OF SOLUTION OF SOLUT	2,180	0.1070	68
MAHNOMEN COUNTY	,		
Association Of Minnesota Counties	3,064	11.16%	342
Minnesota Rural Counties	2,000	50.00%	1,000
	5,064		1,342
MAHNOMEN SOIL AND WATER CONSERVATION DISTRICT			
Minnesota Association Of Soil & Water Conservation Districts	1,780	3.10%	55
MADOWALL COMPUTE	1,780		55
MARSHALL COUNTY	4.017	11 170/	520
Association Of Minnesota Counties	4,817 2,000	11.16% 50.00%	538 1,000
Minnesota Rural Counties	6,817	30.00%	1,538
MARSHALL SOIL AND WATER CONSERVATION DISTRICT	0,017		1,330
Minnesota Association Of Soil & Water Conservation Districts	1,780	3.10%	55
Triminesom Association of Son & Water Conservation Districts	1,780	3.1070	55
MARSHALL-BELTRAMI SOIL AND WATER CONSERVATION DISTRICT	1,.00		
Minnesota Association Of Soil & Water Conservation Districts	1,780	3.10%	55
	1,780		55 55
MARTIN COUNTY			
Association Of Minnesota Counties	8,476	11.16%	946
Minnesota Counties Utility Coalition	1,378	100.00%	1,378
	9,854		2,324
MARTIN SOIL AND WATER CONSERVATION DISTRICT			
Minnesota Association Of Soil & Water Conservation Districts	2,180	3.10%	68
	2,180		68

Name of Entity Association Name	Total Dues Paid	Proportion of Dues Used for Lobbying	Total Dues Used for Lobbying
MCDAVITT TOWNSHIP			
Range Association Of Municipalities & Schools	215	50.00%	108
	215		108
MCLEOD COUNTY			
Association Of Minnesota Counties	10,336	11.16%	1,153
Minnesota Rural Counties	2,000	50.00%	1,000
	12,336		2,153
MCLEOD SOIL AND WATER CONSERVATION DISTRICT			
Minnesota Association Of Soil & Water Conservation Districts	2,180	3.10%	68
	2,180		68
MEEKER COUNTY			
Association Of Minnesota Counties	7,794 7,794	11.16%	870
	7,794		870
MEEKER SOIL AND WATER CONSERVATION DISTRICT		• • • • • •	
Minnesota Association Of Soil & Water Conservation Districts	1,876	3.10%	58 58
METER ORDER TELEVISION CONTROL PROTECT	1,876		58
METROPOLITAN MOSQUITO CONTROL DISTRICT	1.021	10 440/	100
League Of Minnesota Cities	1,031	10.44%	108
METROROLITAN RADIO ROARR	1,031		108
METROPOLITAN RADIO BOARD	1 021	10 440/	100
League Of Minnesota Cities	1,031 1,031	10.44%	108 108
MIDDLE RIVER-SNAKE RIVER WATERSHED DISTRICT	1,031		100
Minnesota Association Of Watershed Districts	2,000	17.50%	350
Willinesota Association Of Watershed Districts	2,000	17.3070	350 350
MILLE LACS COUNTY	2,000		330
Association Of Minnesota Counties	7,297	11.16%	814
Minnesota Rural Counties	2,000	50.00%	1,000
Timiesota Italia Coalifes	9,297	20.0070	1,814
MILLE LACS SOIL AND WATER CONSERVATION DISTRICT	- , -		,-
Minnesota Association Of Soil & Water Conservation Districts	1,780	3.10%	55
	1,780		55
MINNEHAHA CREEK WATERSHED DISTRICT	Ź		
Minnesota Association Of Watershed Districts	1,014	17.50%	177
	1,014		177
MOOSE LAKE-WINDEMERE SANITARY SEWER DISTRICT			
League Of Minnesota Cities	1,031	10.44%	108
	1,031		108
MORRISON COUNTY			
Association Of Minnesota Counties	9,421	11.16%	1,051
Minnesota Rural Counties	2,000	50.00%	1,000
	11,421		2,051

Name of Entity Association Name	Total Dues Paid	Proportion of Dues Used for Lobbying	Total Dues Used for Lobbying
MORRISON SOIL AND WATER CONSERVATION DISTRICT			
Minnesota Association Of Soil & Water Conservation Districts	2,061	3.10%	64
	2,061		64
MOWER COUNTY			
Association Of Minnesota Counties	10,832	11.16%	1,209
	10,832		1,209
MOWER SOIL AND WATER CONSERVATION DISTRICT			
Minnesota Association Of Soil & Water Conservation Districts	2,180	3.10%	68
	2,180		68
MURRAY COUNTY	4.027	11 170/	551
Association Of Minnesota Counties	4,937	11.16%	551
MURRAY SOIL AND WATER CONSERVATION DISTRICT	4,937		551
Minnesota Association Of Soil & Water Conservation Districts	1,780	3.10%	55
Willinesota Association Of Son & Water Conservation Districts	1,780	3.1070	55 55
NASHWAUK TOWNSHIP	1,700		33
League Of Minnesota Cities	650	10.44%	68
League of Minnesota Cities	650	10.4470	68
NEW SCANDIA TOWNSHIP	000		
League Of Minnesota Cities	2,601	10.44%	272
	2,601		272
NICOLLET COUNTY	•		
Association Of Minnesota Counties	9,400	11.16%	1,049
Highway 14 Partnership	500	32.00%	160
	9,900		1,209
NICOLLETT SOIL AND WATER CONSERVATION DISTRICT			
Minnesota Association Of Soil & Water Conservation Districts	2,180	3.10%	68
	2,180		68
NINE MILE CREEK WATERSHED DISTRICT	2 000	17.500/	250
Minnesota Association Of Watershed Districts	2,000	17.50%	350
NOBLES COUNTY	2,000		350
	7 505	11.16%	016
Association Of Minnesota Counties	7,585 7,585	11.1070	846 846
NOBLES SOIL AND WATER CONSERVATION DISTRICT	7,303		070
Minnesota Association Of Soil & Water Conservation Districts	2,147	3.10%	67
water Conservation Districts	2,147	5.10/0	67
NORMAN COUNTY	-, /		J.
Association Of Minnesota Counties	4,164	11.16%	465
Minnesota Rural Counties	2,000	50.00%	1,000
	6,164		1,465

Name of Entity Association Name	Total Dues Paid	Proportion of Dues Used for Lobbying	Total Dues Used for Lobbying
NORMAN SOIL AND WATER CONSERVATION DISTRICT			
Minnesota Association Of Soil & Water Conservation Districts	1,780	3.10%	55 55
	1,780		55
NORTH FORK CROW RIVER WATERSHED DISTRICT	1 222	17 500/	216
Minnesota Association Of Watershed Districts	1,232	17.50%	216
League Of Minnesota Cities	1,031 2,263	10.44%	108 323
OKABENA-OCHEDA WATERSHED DISTRICT	2,203		323
Minnesota Association Of Watershed Districts	1,394	17.50%	244
TAMESOW TABLOOMING OF THE WASHING BROWN	1,394	17.0070	244
OLMSTED COUNTY			
Association Of Minnesota Counties	20,533	11.16%	2,291
Metropolitan Inter-County Association	30,682	30.00%	9,205
Highway 14 Partnership	1,000	32.00%	320
OTTERTAIL COUNTY	52,215		11,816
Association Of Minnesota Counties	14,183	11.16%	1,583
Minnesota Rural Counties	2,000	50.00%	1,000
Minnesota Counties Utility Coalition	1,277	100.00%	1,277
	17,460		3,860
OTTERTAIL EAST SOIL AND WATER CONSERVATION DISTRICT			
Minnesota Association Of Soil & Water Conservation Districts	2,180	3.10%	68
	2,180		68
OTTERTAIL WEST SOIL AND WATER CONSERVATION DISTRICT	2 100	2.100/	60
Minnesota Association Of Soil & Water Conservation Districts	2,180	3.10%	68
PELICAN RIVER WATERSHED DISTRICT	2,180		68
Minnesota Association Of Watershed Districts	2,000	17.50%	350
League Of Minnesota Cities	1,031	10.44%	108
Eduque of Minimesous office	3,031	10,1170	458
PENNINGTON COUNTY	,		
Association Of Minnesota Counties	4,969	11.16%	555
Minnesota Rural Counties	2,000	50.00%	1,000
	6,969		1,555
PENNINGTON SOIL AND WATER CONSERVATION DISTRICT	1.700	2.100/	5.5
Minnesota Association Of Soil & Water Conservation Districts	1,780	3.10%	55 55
PINE COUNTY	1,780		33
Association Of Minnesota Counties	8,044	11.16%	898
Arrowhead Counties Association	2,400	53.00%	1,272
	10,444	22.0070	2,170
PINE SOIL AND WATER CONSERVATION DISTRICT	,		,
Minnesota Association Of Soil & Water Conservation Districts	1,963	3.10%	61
	1,963		61

Name of Entity Association Name	Total Dues Paid	Proportion of Dues Used for Lobbying	Total Dues Used for Lobbying
PIPESTONE COUNTY			
Association Of Minnesota Counties	4,485	11.16%	501
	4,485		501
PIPESTONE SOIL AND WATER CONSERVATION DISTRICT	1.500	2 100/	
Minnesota Association Of Soil & Water Conservation Districts	1,780	3.10%	55 55
PLAINVIEW-ELGIN SANITARY SEWER DISTRICT	1,780		33
League Of Minnesota Cities	1,031	10.44%	108
League Of Minnesota Cities	1,031	10.4470	108
POLK COUNTY	1,031		100
Association Of Minnesota Counties	9,811	11.16%	1,095
Minnesota Rural Counties	2,000	50.00%	1,000
	11,811		2,095
POLK EAST SOIL AND WATER CONSERVATION DISTRICT			
Minnesota Association Of Soil & Water Conservation Districts	1,845	3.10%	57 57
	1,845		57
POLK WEST SOIL AND WATER CONSERVATION DISTRICT			
Minnesota Association Of Soil & Water Conservation Districts	1,845	3.10%	57 57
DODE COUNTY	1,845		57
POPE COUNTY Aggregation Of Minnegate Counties	4,833	11.16%	520
Association Of Minnesota Counties	4,833	11.1070	539 539
POPE SOIL AND WATER CONSERVATION DISTRICT	4,033		337
Minnesota Association Of Soil & Water Conservation Districts	1,780	3.10%	55
Triminesous rissociation of Son & Tracer Competitution Bistricts	1,780	2.1070	55 55
PRIOR LAKE-SPRING LAKE WATERSHED DISTRICT	,		
League Of Minnesota Cities	1,031	10.44%	108
	1,031		108
RAMSEY COUNTY			
Association Of Minnesota Counties	40,786	11.16%	4,552
	40,786		4,552
RAMSEY SOIL AND WATER CONSERVATION DISTRICT	2 100	2.100/	60
Minnesota Association Of Soil & Water Conservation Districts	2,180 2,180	3.10%	68 68
RAMSEY-WASHINGTON WATERSHED DISTRICT	2,100		Vo
Minnesota Association Of Watershed Districts	2,000	17.50%	350
League Of Minnesota Cities	1,031	10.44%	108
Bougas of Frametous exists	3,031	10,0	458
RED LAKE COUNTY	,		
Association Of Minnesota Counties	2,904	11.16%	324
Minnesota Rural Counties	2,000	50.00%	1,000
	4,904		1,324

Name of Entity Association Name	Total Dues Paid	Proportion of Dues Used for Lobbying	Total Dues Used for Lobbying
RED LAKE SOIL AND WATER CONSERVATION DISTRICT			
Minnesota Association Of Soil & Water Conservation Districts	1,780	3.10%	55
	1,780		55 55
RED LAKE WATERSHED DISTRICT			
Minnesota Association Of Watershed Districts	2,000	17.50%	350
	2,000		350
REDWOOD COUNTY			
Association Of Minnesota Counties	7,126	11.16%	795
	7,126		795
REDWOOD SOIL AND WATER CONSERVATION DISTRICT		2.4007	
Minnesota Association Of Soil & Water Conservation Districts	2,062	3.10%	64
DENIM LE COLINEY	2,062		64
RENVILLE COUNTY	7.470	11 170/	024
Association Of Minnesota Counties	7,470 7,470	11.16%	834 834
RENVILLE SOIL AND WATER CONSERVATION DISTRICT	7,470		034
Minnesota Association Of Soil & Water Conservation Districts	2,180	3.10%	60
Willinesota Association Of Son & Water Conservation Districts	2,180	3.1070	68 68
RICE COUNTY	2,100		VO
Association Of Minnesota Counties	13,837	11.16%	1,544
Metropolitan Inter-County Association	14,089	30.00%	4,227
Tretropolitan inter County Abboeration	27,926	30.0070	5,771
RICE CREEK WATERSHED DISTRICT	,-		-,
Minnesota Association Of Watershed Districts	2,000	17.50%	350
League Of Minnesota Cities	1,031	10.44%	108
	3,031		458
RICE LAKE TOWNSHIP			
League Of Minnesota Cities	2,864	10.44%	299
	2,864		299
RICE SOIL AND WATER CONSERVATION DISTRICT			
Minnesota Association Of Soil & Water Conservation Districts	2,180	3.10%	68
	2,180		68
RICH PRAIRIE WATER & SEWER DISTRICT	1.001	40.440/	100
League Of Minnesota Cities	1,031	10.44%	108
DILEY BUDGATODY BULLER OBERT WATERCHER BIOTRICT	1,031		108
RILEY-PURGATORY-BLUFF CREEK WATERSHED DISTRICT	2 000	17.500/	250
Minnesota Association Of Watershed Districts	2,000	17.50%	350
ROCK COUNTY	2,000		350
Association Of Minnesota Counties	4,833	11.16%	539
Association Of Minnesota Coulities	4,833	11.10%	539 539
	4,033		337

Name of Entity Association Name	Total Dues Paid	Proportion of Dues Used for Lobbying	Total Dues Used for Lobbying
ROCK SOIL AND WATER CONSERVATION DISTRICT			
Minnesota Association Of Soil & Water Conservation Districts	1,780	3.10%	55
	1,780		55 55
ROSEAU COUNTY			
Association Of Minnesota Counties	5,862	11.16%	654
Minnesota Rural Counties	2,000	50.00%	1,000
	7,862		1,654
ROSEAU RIVER WATERSHED DISTRICT		4 = = 00/	100
Minnesota Association Of Watershed Districts	1,132	17.50%	198
DOCE ALL COLL AND WATER CONCERNATION DICTRICT	1,132		198
ROSEAU SOIL AND WATER CONSERVATION DISTRICT	1 700	2 100/	<i></i>
Minnesota Association Of Soil & Water Conservation Districts	1,780 1,780	3.10%	55 55
SAND HILL RIVER WATERSHED DISTRICT	1,/80		33
	933	17.50%	162
Minnesota Association Of Watershed Districts	933	17.30%	163 163
SAUK RIVER WATERSHED DISTRICT	/55		103
Minnesota Association Of Watershed Districts	2,000	17.50%	350
League Of Minnesota Cities	1,031	10.44%	108
Zewąwe or minietow exite	3,031	10,0	458
SCOTT COUNTY	Ź		
Association Of Minnesota Counties	16,877	11.16%	1,883
Metropolitan Inter-County Association	19,749	30.00%	5,925
Minnesota Counties Utility Coalition	1,277	100.00%	1,277
	37,903		9,085
SCOTT SOIL AND WATER CONSERVATION DISTRICT		- 100/	
Minnesota Association Of Soil & Water Conservation Districts	2,180	3.10%	68
CHERRIDAE COLINER	2,180		68
SHERBURNE COUNTY	14.002	11 170/	1.662
Association Of Minnesota Counties Metropolitan Inter-County Association	14,893 14,924	11.16% 30.00%	1,662 4,477
Minnesota Counties Utility Coalition	13,028	100.00%	13,028
Winnesota Countres Othity Countries	42,845	100.0070	19,168
SHERBURNE SOIL AND WATER CONSERVATION DISTRICT	12,010		17,100
Minnesota Association Of Soil & Water Conservation Districts	2,180	3.10%	68
Timinesom rissociation of soil of that Conservation Bistress	2,180	3.1070	68
SHOREWOOD PARK SANITARY DISTRICT	,		
League Of Minnesota Cities	1,031	10.44%	108
·	1,031	-	108
SIBLEY COUNTY	•		
Association Of Minnesota Counties	6,355	11.16%	709
	6,355		709

Name of Entity Association Name	Total Dues Paid	Proportion of Dues Used for Lobbying	Total Dues Used for Lobbying
SIBLEY SOIL AND WATER CONSERVATION DISTRICT			
Minnesota Association Of Soil & Water Conservation Districts	1,780	3.10%	55 55
	1,780		55
SOUTH TWO RIVER WATERSHED DISTRICT	= 0.6	4= =00/	404
Minnesota Association Of Watershed Districts	706	17.50%	124
SOUTH WASHINGTON COUNTY WATERSHED DISTRICT	706		124
Minnesota Association Of Watershed Districts	2,000	17.50%	350
League Of Minnesota Cities	1,031	17.30%	108
League of Minnesota Cities	3,031	10.4470	458
ST. LOUIS COUNTY	,		
Association Of Minnesota Counties	27,893	11.16%	3,113
Metropolitan Inter-County Association	52,513	30.00%	15,754
Highway 53 Taskforce	2,000	100.00%	2,000
Arrowhead Counties Association	400 92 906	0.00%	0
ST. LOUIS NORTH SOIL AND WATER CONSERVATION DISTRICT	82,806		20,867
Minnesota Association Of Soil & Water Conservation Districts	2,180	3.10%	68
Willingsola Association of Son & Water Conservation Districts	2,180 2,180	3.10/0	68
ST. LOUIS SOUTH SOIL AND WATER CONSERVATION DISTRICT	2,100		00
Minnesota Association Of Soil & Water Conservation Districts	2,180	3.10%	68
	2,180		68
STEARNS COUNTY			
Association Of Minnesota Counties	21,529	11.16%	2,403
Metropolitan Inter-County Association	34,378	30.00%	10,313
	55,907		12,716
STEARNS SOIL AND WATER CONSERVATION DISTRICT	2 100	2.100/	60
Minnesota Association Of Soil & Water Conservation Districts	2,180 2,180	3.10%	68 68
STEELE COUNTY	2,100		Vo
Association Of Minnesota Counties	10,083	11.16%	1,125
Association of Minnesota Counties	10,083	11.10/0	1,125
STEELE SOIL AND WATER CONSERVATION DISTRICT	10,000		1,120
Minnesota Association Of Soil & Water Conservation Districts	2,180	3.10%	68
	2,180		68
STEVENS COUNTY			
Association Of Minnesota Counties	4,573	11.16%	510
	4,573		510
STEVENS SOIL AND WATER CONSERVATION DISTRICT			
Minnesota Association Of Soil & Water Conservation Districts	1,780	3.10%	55 55
CTH I WATER TOWNSHIP	1,780		55
STILLWATER TOWNSHIP Laggue Of Minnesota Cities	1 77.1	10 440/	104
League Of Minnesota Cities	1,761 1,761	10.44%	184 184
	1,/01		104

Table 4 Lobbying Expenditures Paid With Association Dues Listed by Entity

Name of Entity Association Name	Total Dues Paid	Proportion of Dues Used for Lobbying	Total Dues Used for Lobbying
STOCKTON-ROLLINGSTONE-MINNESOTA CITY WASTERSHED DISTRIC			
Minnesota Association Of Watershed Districts	481	17.50%	84
SWIFT COUNTY	481		84
Association Of Minnesota Counties	5,030	11.16%	561
SWIFT SOIL AND WATER CONSERVATION DISTRICT	5,030		561
Minnesota Association Of Soil & Water Conservation Districts	1,780	3.10%	55
THIRTY LAKES WATERSHED DISTRICT	1,780		55 55
Minnesota Association Of Watershed Districts	1,769	17.50%	310
THOMSON TOWNSHIP	1,769		310
League Of Minnesota Cities	3,052	10.44%	319
TODD COUNTY	3,052		319
Association Of Minnesota Counties	7,657	11.16%	855
Tibboolation of Minicoola Countries	7,657	11.1070	855
TODD SOIL AND WATER CONSERVATION DISTRICT Minnesota Association Of Soil & Water Conservation Districts	1,780	3.10%	
With Conservation Districts	1,780	3.1070	55 55
TRAVERSE COUNTY	_,		
Association Of Minnesota Counties	2,848	11.16%	318
TRAVERSE SOIL AND WATER CONSERVATION DISTRICT	2,848		318
Minnesota Association Of Soil & Water Conservation Districts	1,780	3.10%	55
TURTLE CREEK WATERSHED DISTRICT	1,780		55
Minnesota Association Of Watershed Districts	600	17.50%	105
TWO RIVERS WATERSHED DISTRICT	600		105
Minnesota Association Of Watershed Districts	1,709	17.50%	299
UPPER MINNESOTA RIVER WATERSHED DISTRICT	1,709	- , , , , ,	299
Minnesota Association Of Watershed Districts	1,091	17.50%	191
UPPER MISSISSIPPI WATERSHED DISTRICT	1,091	17.5070	191
League Of Minnesota Cities	1,031	10.44%	108
VALLEY BRANCH WATERSHED DISTRICT	1,031	10.77/0	108
Minnesota Association Of Watershed Districts	2,000	17.50%	250
IVIIIIICSULA ASSOCIATION OT WALCISHEU DISTRICTS	2,000	17.30/0	350 350

Table 4 Lobbying Expenditures Paid With Association Dues Listed by Entity

Name of Entity Association Name	Total Dues Paid	Proportion of Dues Used for Lobbying	Total Dues Used for Lobbying
WABASHA COUNTY			
Association Of Minnesota Counties	7,584	11.16%	846
	7,584		846
WABASHA SOIL AND WATER CONSERVATION DISTRICT			
Minnesota Association Of Soil & Water Conservation Districts	1,811	3.10%	56
	1,811		56
WADENA COUNTY	,		
Association Of Minnesota Counties	4,823	11.16%	538
Minnesota Rural Counties	2,000	50.00%	1,000
Timilesom Tearn Countres	6,823	20.0070	1,538
WADENA SOIL AND WATER CONSERVATION DISTRICT	5,5_5		_,
Minnesota Association Of Soil & Water Conservation Districts	1,780	3.10%	55
Withinesota Association of Son & Water Conservation Districts	1,780	3.1070	55 55
WASECA COUNTY	1,700		33
Association Of Minnesota Counties	7,164	11.16%	800
Highway 14 Partnership	500	32.00%	160
Inghway 14 Latinciship	7,664	32.0070	960
WASECA SOIL AND WATER CONSERVATION DISTRICT	7,004		700
Minnesota Association Of Soil & Water Conservation Districts	1,888	3.10%	50
Willinesota Association Of Son & Water Conservation Districts	1,888	3.10/0	59 59
WASHINGTON COUNTY	1,000		39
Association Of Minnesota Counties	20 202	11 160/	2 160
	28,383 49,359	11.16% 30.00%	3,168
Metropolitan Inter-County Association Minnesota Counties Utility Coalition	5,050	100.00%	14,808 5,050
Willinesota Counties Othity Coantion	82,792	100.0070	23,025
WASHINGTON SOIL AND WATER CONSERVATION DISTRICT	02,792		23,023
	2 100	2 100/	60
Minnesota Association Of Soil & Water Conservation Districts	2,180 2,180	3.10%	68 68
WATONWAN COUNTY	2,100		VO
WATONWAN COUNTY	5.070	11 170/	5.00
Association Of Minnesota Counties	5,070	11.16%	566
WATERWAY COM AND WATER CONCERNATION DISTRICT	5,070		566
WATONWAN SOIL AND WATER CONSERVATION DISTRICT	1 700	2 100/	<i>c.c.</i>
Minnesota Association Of Soil & Water Conservation Districts	1,780	3.10%	55 55
	1,780		22
WESTERN LAKE SUPERIOR SANITARY SEWER DISTRICT		40.440/	4.00
League Of Minnesota Cities	1,031	10.44%	108
	1,031		108
WHITE BEAR LAKE CONSERVATION DISTRICT			
League Of Minnesota Cities	1,031	10.44%	108
	1,031		108
WHITE BEAR TOWNSHIP			
League Of Minnesota Cities	6,702	10.44%	700
	6,702		700

Table 4 Lobbying Expenditures Paid With Association Dues Listed by Entity

Name of Entity Association Name	Total Dues Paid	Proportion of Dues Used for Lobbying	Total Dues Used for Lobbying
WHITE TOWNSHIP			_
League Of Minnesota Cities	1,254	10.44%	131
Range Association Of Municipalities & Schools	275	50.00%	138
	1,529		268
WILD RICE WATERSHED DISTRICT		. =/	
Minnesota Association Of Watershed Districts	2,000	17.50%	350
NII III GOVININ	2,000		350
WILKIN COUNTY	4.557	11 170/	500
Association Of Minnesota Counties	4,557 4,557	11.16%	509 509
WILKIN SOIL AND WATER CONSERVATION DISTRICT	4,557		509
	1 700	3.10%	55
Minnesota Association Of Soil & Water Conservation Districts	1,780 1,780	3.10%	55 55
WINONA COUNTY	1,700		33
Association Of Minnesota Counties	13,062	11.16%	1,458
Metropolitan Inter-County Association	13,029	30.00%	3,909
	26,091		5,366
WINONA SOIL AND WATER CONSERVATION DISTRICT	,		,
Minnesota Association Of Soil & Water Conservation Districts	2,180	3.10%	68
	2,180		68
WRIGHT COUNTY			
Association Of Minnesota Counties	17,433	11.16%	1,946
Minnesota Counties Utility Coalition	7,147	100.00%	7,147
	24,580		9,093
WRIGHT SOIL AND WATER CONSERVATION DISTRICT			
Minnesota Association Of Soil & Water Conservation Districts	1,780	3.10%	55
	1,780		55
YELLOW MEDICINE COUNTY	5.165	11 1 60 /	500
Association Of Minnesota Counties	5,167	11.16%	<u>577</u>
VELLOW MEDICINE DIVED WATERCHED DISTRICT	5,167		577
YELLOW MEDICINE RIVER WATERSHED DISTRICT	1 013	17.500/	217
Minnesota Association Of Watershed Districts	1,812 1,812	17.50%	317 317
YELLOW MEDICINE SOIL AND WATER CONSERVATION DISTRICT	1,012		31/
Minnesota Association Of Soil & Water Conservation Districts	2,180	3.10%	68
Willingsola Association of Son & Water Conservation Districts	2,180	J.1U/0	68 68
	2,100		00
		_	1 456 100
Total for All Entities	7,395,197	_	1,476,108





Table 5
Lobbying Expenditures by Associations of Local Governments

Association Name	Total Dues Paid	Total Association Revenues	Total Lobbying Expense	Proportion of Dues Spent on Lobbying	Total Dues Spent on Lobbying
Arrowhead Counties Association	17,200	18,573	8,905	51.77%	8,904
Association Of Metropolitan Municipalities	398,970	441,184	115,726	29.00%	115,701
Association Of Metropolitan School Districts	250,006	261,109	58,297	23.00%	57,501
Association Of Minnesota Counties	887,000	2,775,309	99,013	11.16%	98,989
Coalition Of Greater Minnesota Cities	763,863	768,699	153,765	20.00%	152,773
Coalition Of Utility Cities	112,438	112,438	21,362	19.00%	21,363
Consortium For Legislation For Lake Superior Schools	22,504	22,504	32,887	100.00%	22,504
Higher Education Cities Partnership	33,586	33,586	1,679	5.00%	1,679
Highway 14 Partnership	23,950	39,580	7,664	32.00%	7,664
Highway 53 Taskforce	8,000	8,000	8,000	100.00%	8,000
League Of Minnesota Cities	1,842,755	3,954,375	405,257	10.44%	192,384
Metropolitan Inter-County Association	422,131	449,714	126,640	30.00%	126,639
Minnesota Association Of Small Cities	119,456	119,486	119,486	100.00%	119,456
Minnesota Association Of Soil & Water Conservation Districts	174,777	468,936	14,744	3.10%	5,418
Minnesota Association Of Watershed Districts	62,468	109,306	19,146	17.50%	10,932
Minnesota Counties Utility Coalition	48,000	48,000	48,000	100.00%	48,000
Minnesota Environmental Science And Economic Review Bd.	101,932	103,932	1,733	1.70%	1,733
Minnesota Rural Counties	48,000	48,000	24,000	50.00%	24,000
Minnesota Rural Education Association	273,376	323,751	51,419	18.45%	50,438
Minnesota School Boards Association	973,490	2,214,639	251,688	11.42%	111,173
Municipal Legislative Commission	134,728	134,728	94,310	70.00%	94,310
North Metro I35W Corridor Coalition	85,000	805,000	25,000	3.11%	2,639
North Metro Mayors Association	269,789	313,775	30,300	11.23%	30,297
Range Association Of Municipalities & Schools	16,287	125,287	62,643	50.00%	8,144
Schools For Equity In Education	235,760	292,919	102,949	43.76%	103,169
Suburban Transit Association	69,731	70,394	52,299	75.00%	52,298
Total	7,395,197	14,063,224	1,936,912		1,476,108



Scope and Methodology of Report

This report on the lobbying expenditures of Minnesota counties, cities, school districts and metropolitan agencies is prepared in accordance with Minnesota Statutes §6.76 (1999). The statute requires that:


"(a)On or before January 31 of each year, all counties, cities, school districts, metropolitan agencies, regional railroad authorities, and the metropolitan council shall report to the state auditor, on forms prescribed by the auditor, their estimated expenditures paid for the previous calendar year to a lobbyist as defined in section 10A.01, subdivision 11, except payments to associations of local governments that are reported under paragraph (b), and to any staff person not registered as a lobbyist, over 25 percent of whose time is spent during the legislative session on legislative matters.

(b) Associations of local governments subject to this section shall report annually, on or before January 31, to the state auditor and the association's members the proportionate amount of each member's dues spent for lobbying purposes."

Many state policies, appropriation and tax laws established by the Minnesota Legislature and state administrative agencies have a direct impact on Minnesota's local governments. Therefore, it is appropriate that local governments work with the legislature and administrative agencies in the development of these laws and administrative processes. This report is not intended to question the appropriate role of local governments in the state's legislative and administrative processes. Instead, it is intended to inform Minnesota citizens and policy makers of the amount spent by their local governments to lobby the legislature.


The Office of the State Auditor has collected and published this data for lobbying expenditures made by local governments since 1989. This is the fourth year that associations whose membership includes local governments were required to report their lobbying expenditures to the OSA. Because of the inclusion of local government associations, the data presented in this report are not comparable with reports prior to the 1997 report. This report summarizes local government lobbying expenditures during calendar year 2000.

In January of 2001, a lobbying reporting form was mailed to all local governments required to report information on their lobbying activities in accordance with Minnesota Statutes §6.76. The OSA also mailed a separate reporting form to local government associations. The list of local government associations was developed by reviewing a list of all associations that were registered with the Campaign Finance and Public Disclosure Board (formerly known as the Ethical Practices Board). The lobbying expenditures are the amounts reported by local governments and local government associations. The Office of the State Auditor did not attempt to verify the accuracy of those amounts.



Appendix A

Office of the State Auditor 2000 Local Government Lobbying Expenditure Reporting Form



Office of the State Auditor Local Government Lobbying Reporting Form



Office of the State Auditor Suite 400, 525 Park Street St. Paul, Minnesota 55103 Phone: (651) 297-3678 Fax: (651) 282-2391

E-mail: gid@osa.state.mn.us Web site: www.osa.state.mn.us

Name of Entity	
For the Year B	Ended December 31, 2000

Please complete this form per Minn. Stat. Sec. 6.76 and return it by March 16th, 2001.

	Name	Title	Phone #	E-mail Address**
Primary Financial				
Officer*:				
Form Preparer*:				
Other**:				

* Please supply all the information requested on these lines. If the Primary Financial Officer is the Form Preparer, only complete the Primary Financial Officer Line.

Please send a printed copy of the 2000 Local Government Lobbying report.

** If you or any one else would like to be notified by e-mail when the 2000 Local Government Lobbying Report is posted on the State Auditor's web site, please clearly print or type the e-mail address(es) under the E-mail Address column above.

150


2000 Local Government Lobbying Expenditures Reporting Form

Contract Lobbyists Retained by the Political Subdivision (DO NOT include association dues)

Name of Contract Lobbyist (Firm Name)	Address			Total Cost of Contract and Expense Reimbursements
Please list all employees who		Employee Loercent of their tin (B) 2000 Cost of Employee's Benefits		(D) Expenses Related to Lobbying in 2000	Total Cost Of Employee's Lobbying Efforts ((A+B)*C)+D
I hereby certify to the best of my knowled. Name of the senior elected or appointed.			form is accurate and c	omplete.	
Signature of the senior elected or appoir	ted official:			Date	•

Appendix B

Office of the State Auditor 2000 Lobbying Cost Reporting Form for Associations of Local Governments



Office of the State Auditor 2000 Lobbying Cost Reporting Form for Associations of Local Governments



Office of the State Auditor Suite 400, 525 Park Street St. Paul, Minnesota 55103 Phone: (651) 297-3678 Fax: (651) 282-2391

E-mail: gid@osa.state.mn.us Web site: www.osa.state.mn.us

Name of Entity	
•	Ended December 31, 2000

Please complete this form per Minn. Stat. Sec. 6.76 and return it by March 9, 2001.

_	Name	Title	Phone #	E-mail Address**
Primary Financial Officer*:				
Form Preparer*:				
Other**:				
Other**:				

Please send a printed copy of the 2000 Local Government Lobbying report.

^{*} Please supply all the information requested on these lines. If the Primary Financial Officer is the Form Preparer, only complete the Primary Financial Officer Line.

^{**} If you or any one else would like to be notified by e-mail when the 2000 Local Government Lobbying Report is posted on the State Auditor's web site, please clearly print or type the e-mail address(es) under the E-mail Address column above.

Office of the State Auditor 2000 Lobbying Cost Reporting Form for Associations of Local Governments

Name of Association:			
Person Completing Form:		Phone Number: (_)
Address:		Fax Number: ()
		E-Mail:	
City, Zip Code		-	
Total dues paid by all association men	mbers:	_(Please round to the nearest de	ollar)
Total revenues of association (including	ng dues):	(Please round to the nearest do	ollar)
Total amount association spent on lob	bying:	(Please round to the nearest de	ollar)
Proportion (percentage) of each mem	ber's dues spent on lobbying:	<u></u>	
Please list all association members, the (Please feel free to attach your own worksheet with the	e following information.)		
Member Name	Total Dues Paid (Please Round)	Proportion (Percentage) of Dues Spent on Lobbying	Actual Amount Spent on Lobbying (Please Round)
(Continue on back of form if necessary)			
I hereby certify to the best of my knowledge the	e information provided on this form is	accurate and complete.	
Signature of association president or other head	l official:		
ī	Print Name:		

RECENT REPORTS FROM THE OFFICE OF THE STATE AUDITOR GOVERNMENT INFORMATION DIVISION

ANNUAL REPORTS:

! An Analysis of Minnesota's Municipal Liquor Store Operations in 1999

This annual report details the sales and profits of Minnesota's municipally-owned and operated liquor stores. May 2001

! Revenues, Expenditures and Debt of Minnesota Cities Over 2,500 in Population December 31, 1999

This annual report lists the sources and amounts of revenues, expenditures and outstanding debt for Minnesota cities over 2,500 in population during the most recent year. It also examines enterprise operations and the fund balances for the general and special revenue funds. June 2001

! Revenues, Expenditures and Debt of Minnesota Cities Under 2,500 in Population December 31, 1999

This annual report lists the sources and amounts of revenues, expenditures and outstanding debt for Minnesota cities under 2,500 in population during the most recent year. It also examines enterprise operations. December 2001

! 2000 Local Government Lobbying Expenditures

This annual report lists what local governments spend to lobby the Legislature and agencies of the state administration. February 2002

! 2000 Budget Data for Minnesota Counties Together With 1999 Revised Budgets

This annual report analyzes the unaudited revenues and expenditures budgeted for 2000 by county. It includes comparisons with 1999 budget data. February 2001

! 2000 Budget Data Together With 1999 Revised Budget Data - Cities Over 2,500 in Population

This annual report analyzes the unaudited revenues and expenditures budgeted for 2000 by cities over 2,500 in population. It includes comparisons with 1999 budget data. August 2000

! 2000 Budget Data Together With 1999 Revised Budget Data - Cities Under 2,500 in Population

This annual report analyzes the unaudited revenues and expenditures budgeted for 2000 by cities under 2,500 in population. It includes comparisons with 1999 budget data. October 2000

! Revenues, Expenditures and Debt of the Towns in Minnesota December 31, 1998

This annual report lists the sources and amounts of revenues, expenditures and outstanding debt for Minnesota towns for the most recent fiscal year. September 2000

! Revenues, Expenditures and Debt of Minnesota Counties December 31, 1999

This annual report lists the sources and audited amounts of revenues, expenditures and debt for Minnesota counties during the most recent fiscal year. It includes analysis of counties' enterprise operations and the fund balances for the general and special revenue funds. August 2001

! Legal Costs Survey - July 1999 through June 2000

This annual report details the expenditure of public funds for legal services incurred to defend all counties, cities of the first, second, and third class, and school districts with enrollment exceeding 100 students, from lawsuits and amounts paid in voluntary settlements or judgements in any lawsuit. December 2001

! 2000 Criminal Forfeitures in the State of Minnesota

This annual report describes the amount of property and cash seized by law enforcement agents in 2000 criminal forfeitures and what happens to the forfeited items. June 2001

! Ranking of 1999 Per Capita Expenditures of Cities Over 2,500 in Population

This annual report compares the per capita expenditures and debt of cities over 2,500 in population. June 2001

Ranking of 1999 Per Capita Expenditures and Long-Term Debt - Counties - for the Year Ending December 31, 1999

This annual report ranks counties on the 10 current expenditure categories, total capital outlay and total debt service expenditures by both dollar amount and per capita dollar amount. It also ranks counties on outstanding long-term debt by both dollar amount and per capita dollar amount. August 2001

If you are interested in one of these recent reports, they are available on our web site at www.osa.state.mn.us. You can also call our office at (651) 297-3688 or email us at gid@osa.state.mn.us to request a copy of the report.