#### 2001

#### LOCAL GOVERNMENT LOBBYING EXPENDITURES

The Office of the State Auditor is an office created by the state constitution. It serves as a watchdog for Minnesota taxpayers by helping to ensure financial integrity, accountability, and cost-effectiveness in local governments throughout the state.

Through financial, compliance, and special audits, the Office of the State Auditor oversees and ensures that local government funds are used for the purposes intended by law and that local governments hold themselves to the highest standards of financial accountability.

The Office performs approximately 250 financial and compliance audits per year. The State Auditor has oversight responsibilities for over 4,300 local units of government throughout the state. The office maintains seven divisions:

- ! Audit Practice conducts financial and legal compliance audits for local governments;
- Pension Oversight monitors investment, financial, and actuarial reporting for over 700 public pension funds;
- ! Special Investigations investigates allegations of misfeasance, malfeasance, and nonfeasance in local government;
- **!** Tax Increment Financing (TIF) promotes compliance and accountability in local governments' use of TIF through financial and compliance audits;
- ! Government Information collects and analyzes financial information for cities, towns, counties, and special districts;
- Legal provides legal analysis and counsel to the Office and responds to outside inquiries about Minnesota local government law; and
- ! Constitutional provides senior management for the Office and supports the State Auditor's administrative and official operations.

The State Auditor serves on the State Executive Council, State Board of Investment, Land Exchange Board, Public Employee's Retirement Association Board, Minnesota Housing Finance Agency, Board of Government Innovation and Cooperation, and Rural Finance Administration Board.

> Office of the State Auditor 525 Park Street, Suite 400 Saint Paul, Minnesota 55103 (651) 296-2551 stateauditor@osa.state.mn.us www.osa.state.mn.us

#### Local Government Lobbying Expenditures

#### For the Year Ended December 31, 2001



October 3, 2002

#### **Government Information Division Office of the State Auditor State of Minnesota**

525 Park Street, Suite 400, St. Paul, MN 55103 stateauditor@osa.state.mn.us www.osa.state.mn.us

This document can be made available in alternative formats upon request. Call 651-296-2551 [voice] or 1-800-627-3529 [relay service] for assistance; or visit the OSA web site: www.osa.state.mn.us. This page left blank intentionally

#### **TABLE OF CONTENTS**

Summary of 2001 Local Government Lobbying Expenditures
Direct Lobbying Expenditures of Minnesota Local Governments1
Trends in Direct Lobbying Expenditures
Other Lobbying Expenditures on Behalf of Local Governments
Many Local Governments Belong to Multiple Associations

#### DATA TABLES - 2001 Local Government Lobbying Expenditures

Table 1 - Employee and Contract Lobbyists	9
Table 2 - Employee Lobbyists	15
Table 3 - Contract Lobbyists	17
Table 4 - Lobbying Expenditures Paid With Association Dues - Listed by Entity	22
Table 5 - Lobbying Expenditures by Associations of Local Governments	144
Scope and Methodology of Report	145
Appendix A - Office of the State Auditor - 2001 Local Government Lobbying Expenditure Reporting Form	147
Appendix B - Office of the State Auditor - 2001 Lobbying Cost Reporting Form for Association of Local Governments	151

This page left blank intentionally

#### Local Government Lobbying in 2001

#### Summary of 2001 Local Government Lobbying Expenditures

In 2001, local governments spent \$5,264,050 in direct and indirect lobbying expenditures as reported to the Office of the State Auditor (OSA). This represents an increase of \$986,073 or 23.0 percent over the amount spent in 2000. Lobbying expenditures have historically increased during odd-numbered years when the legislature sets the biennial budget and more legislative days are typically used. However, the 2001 data represents the third consecutive year that reported combined direct and indirect lobbying expenditures have increased.

Sixty-three reporting local governments spent a total of \$3,423,876 in direct lobbying expenditures in 2001. This was \$622,007 or 22.2 percent more than in 2000. A direct lobbying expenditure is the amount paid to a local government employee or a contract lobbyist for the purpose of lobbying the legislature or a state administrative agency. Direct lobbying expenditures do not include dues and membership fees paid to local government organizations.

In addition to the \$3.4 million in direct lobbying expenditures, local governments paid dues of \$7,850,956 in 2001 to associations that represented their interests before the legislature. Of the approximately \$7.9 million in dues, \$1,840,174 was spent on lobbying activities.<sup>1</sup> These expenditures are considered indirect lobbying costs. In 2000, local governments paid association dues of approximately \$7.4 million, of which \$1,476,108 was spent on lobbying activities.

#### **Direct Lobbying Expenditures of Minnesota Local Governments**

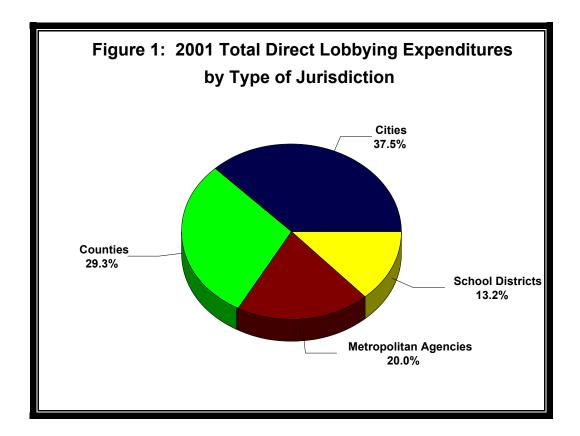
Sixty-three of Minnesota's cities, counties, school districts, and metropolitan agencies directly employ staff and/or contract with professional lobbyists to represent their interests before the legislature. Tables 1 through 3 detail direct lobbying expenditures.

Of the 63 entities reporting:

- ! Thirty-three cities and the Minneapolis Park and Recreation Board reported a combined total of \$1,283,589 in direct lobbying expenditures;
- **!** Fifteen counties reported a combined total of \$1,001,846 in direct lobbying expenditures;
- ! Ten school districts reported a combined total of \$452,466 in direct lobbying expenditures; and,
- **!** Five metropolitan agencies reported a combined total of \$685,975 in direct lobbying expenditures.

<sup>&</sup>lt;sup>1</sup> This report analyzes the lobbying expenditures funded exclusively through member dues. Several associations reported that they had other sources of funding that helped support their lobbying activities.

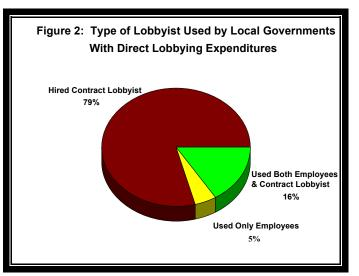
Figure 1 shows 2001 total direct lobbying expenditures by type of jurisdiction.



Direct lobbying expenditures by local governments included the use of hired contract lobbyists and local government employees. Contract lobbyists accounted for \$2,312,397 or 67.5 of 2001 total direct lobbying costs. Local governments spent an additional \$1,111,479 on employee lobbyists to represent the local government's interests before the legislature and state administrative agencies.

During 2001:

- ! 3 local units of government relied entirely upon their employees to represent them at the legislature;
- ! 50 units of government relied entirely upon contract lobbyists to represent their interests; and,
- ! 10 local units of government hired contract lobbyists and used their own employees for lobbying the legislature.



#### **Trends in Direct Lobbying Expenditures**

An analysis of the five-year trend in direct lobbying expenditures finds that these expenditures have risen every year. Between 2000 and 2001, direct lobbying expenditures increased 22.2 percent. More local governments reported lobbying expenditures in 2001. The number of reporting entities went from 54 in 2000 to 63 in 2001.

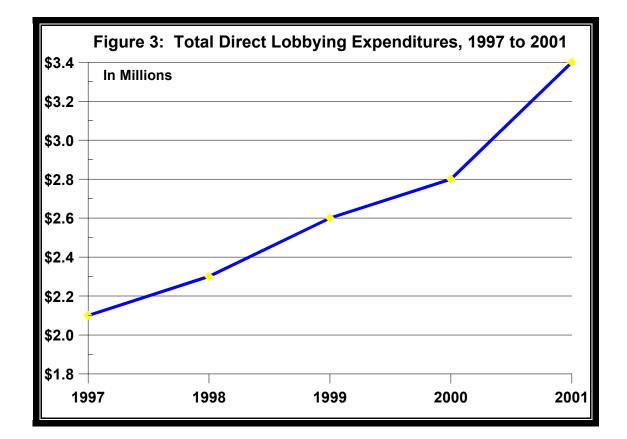


Figure 3 shows direct lobbying expenditures for the years 1997 to 2001.

#### **Indirect Lobbying Expenditures on Behalf of Local Governments**

While 63 local governments opted to hire lobbyists or use employees to lobby on their behalf, most local governments relied on various local government organizations to represent their interests at the legislature.<sup>2</sup> These local government organizations receive the majority of their funding from membership dues, although some receive other significant sources of revenue. Many associations

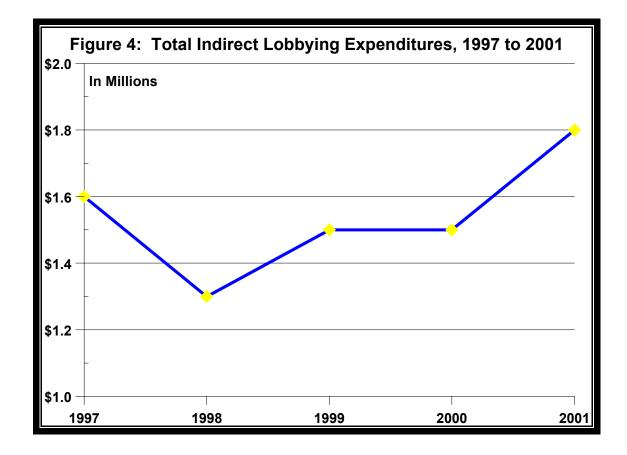
<sup>&</sup>lt;sup>2</sup> The local government organizations identified in this report do not include various professional organizations that lobby on behalf of specific professional occupations within local governments. For example, Education Minnesota is registered with the Campaign Finance and Public Disclosure Board. However, because the organization does not directly represent school districts or school district management personnel, its lobbying expenditures are not included in this report.

representing local governments not only lobby on behalf of their members, but also act as service organizations. Groups such as the League of Minnesota Cities and the Association of Minnesota Counties provide a wide range of services to their members. For these associations, lobbying services account for a relatively minor share of their overall expenditures.

Other associations are formed for the explicit purpose of lobbying the legislature on a specific issue or range of issues for which the members share a common interest. Most of these associations hire a lobbyist or a lobbying firm to represent their interests before the legislature. The dues paid by members of these associations generally represent a percentage of the total amount paid to a contracted lobbyist. While it is expected that most member dues from these arrangements are used for lobbying, some associations reported that less than ten percent of dues were used for lobbying activities.

Twenty-nine associations representing local governments reported lobbying expenditures for 2001. The total amount spent on lobbying activities totaled \$2,333,179. Of the \$2.3 million spent on lobbying, \$1,840,174 or 78.9 percent was funded through the dues of the association members. Indirect lobbying expenditures increased \$364,066 or 24.7 percent over 2000. The increase, in part, reflects the inclusion of three additional associations in the 2001 report.

Figure 4 shows indirect lobbying expenditures for the years 1997 to 2001.



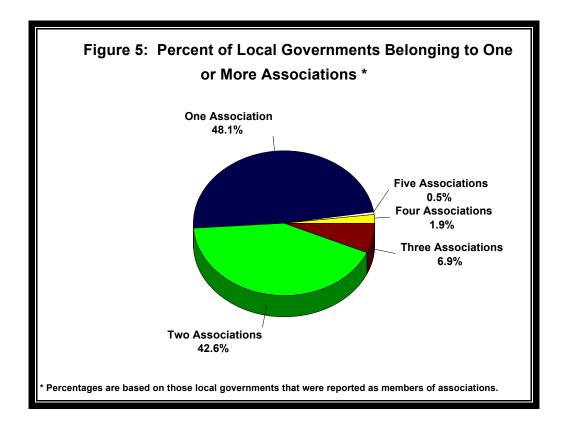
The associations reporting lobbying expenditures included:

- ! Nine organizations that represented the interests of cities;
- ! Five organizations that represented the interests of counties;
- ! Five organizations that represented the interests of school districts;
- ! Three organizations that represented other local government interests; and
- ! Seven organizations that represented more than one type of local government.

#### Many Local Governments Belong to Multiple Associations

The majority of reporting local governments (90.7%) belonged to two associations or less. The remaining 9.3 percent were members of between three and five associations. While there are no restrictions regarding the number of associations to which local governments may belong, local governments may want to evaluate whether they are receiving overlapping services.

Figure 5 details the distribution of local government memberships to associations.



This page left blank intentionally

**Data Tables** 

This page left blank intentionally

Name of Entity Contract or Employee Lobbyists	Amount of Contract & Expenses	Salary & Benefits Related to Lobbying	Employee Expenses Related to Lobbying	Total Lobbying Expenditures
A Chance To Grow				
Capital Hill Associates	<u>13,758</u> <b>13,758</b>	<u> </u>	<u> </u>	13,758 13,758
Anoka County				
Maureen W. Bellis	38,257	0	0	38,257
Ronald A. Jerich & Associates	39,109	0	0	39,109
Steve Novak	0	13,402	0	13,402
Lona Schreiber	0	43,671	5,284	48,955
	77,366	57,073	5,284	139,723
Anoka County Regional Railroad Authority				
Government & Enterprise Services	41,000	0	0	41,000
Messerli & Kramer, Pa	80,783	0	0	80,783
Steve Novak	0	45,567	520	46,087
	121,783	45,567	520	167,870
Anoka-Hennepin ISD # 11				
Brad Lundell	23,328	0	0	23,328
Ronald A. Jerich & Associates	40,000	0	0	40,000
	63,328	0	0	63,328
Benton County	)			)
Capitol Connections	18,656	0	0	18,656
	18,656	0	0	18,656
City of Bayport	10,050	0	0	10,050
Legislative Associates, Inc.	8,742	0	0	8,742
Legislative Associates, Inc.	8,742	0	<u> </u>	8,742
City of Plaamington	0,742	U	U	0,742
City of Bloomington Messerli & Kramer	20 827	0	0	20 827
Messenn & Kranier	29,837	<u> </u>	0	29,837
	29,837	U	0	29,837
City of Breckenridge	1.055	0		1.055
Flaherty & Hood	1,855	0	0	1,855
	1,855	0	0	1,855
City of Brooklyn Park				
Kelm & Associates	60,000	0	0	60,000
	60,000	0	0	60,000
City of Burnsville				
Kennedy & Graven	1,471	0	0	1,471
	1,471	0	0	1,471
City of Coon Rapids				
Government & Enterprise Services	24,000	0	0	24,000
	24,000	0	0	24,000
City of Dayton	*			~
Legislative Associates, Inc.	6,600	0	0	6,600
	6,600	0	0	6,600
	-,	5	v	-,

Name of Entity Contract or Employee Lobbyists	Amount of Contract & Expenses	Salary & Benefits Related to Lobbying	Employee Expenses Related to Lobbying	Total Lobbying Expenditures
- • •	P•s	Lobbying	Lobbying	Expenditures
City of Dilworth				
Flaherty & Hood	1,591	0	0	1,591
	1,591	0	0	1,591
City of Duluth				
Fryberger, Buchanan, Smith, & Sanford	41,452	0	0	41,452
	41,452	0	0	41,452
City of Eagan				
North State Advisors & Associates, Inc.	20,000	0	0	20,000
	20,000	0	0	20,000
City of East Grand Forks				
Flaherty & Hood	4,506	0	0	4,506
	4,506	0	0	4,506
City of Fridley				
Government & Enterprises Services	36,000	0	0	36,000
	36,000	0	0	36,000
City of Granite Falls				
Karen Novak	5,000	0	0	5,000
	5,000	0	0	5,000
City of Hermantown				
Messerli & Kramer	12,500	0	0	12,500
	12,500	0	0	12,500
City of Hibbing	, ,			,
Ronald A. Jerich & Associates	3,000	0	0	3,000
	3,000	0	0	3,000
City of Luverne	,			,
Flaherty & Hood	42,349	0	0	42,349
5	42,349	0	<u> </u>	42,349
City of Mendota Heights	)		-	)
Fagre & Benson	711	0	0	711
	711	0	0	711
City of Minneapolis		Ŭ	Ũ	
Ramsey County	3,100	0	0	3,100
Rider, Bennett, Eagan, & Arundel	15,500	ů 0	0	15,500
North State Advisors & Associates, Inc.	31,000	0	0	31,000
William Barnhart	0	73,952	0	73,952
Andrea Hart-Kajer	0	45,499	1,176	46,675
Patty Holm	0	22,957	0	22,957
Karen Lowery-Wagner	0	63,293	610	63,903
	49,600	205,701	1,786	257,087
City of Moorhead	,	*	,	*
Flaherty & Hood	34,161	0	0	34,161
	34,161	0	0	34,161

Name of Entity Contract or Employee Lobbyists	Amount of Contract & Expenses	Salary & Benefits Related to Lobbying	Employee Expenses Related to Lobbying	Total Lobbying Expenditures
City of Oak Park Heights				
Legislative Associates, Inc.	3,356	0	0	3,356
	3,356	0	0	3,356
City of Osseo	,			,
Kennedy & Graven	7,684	0	0	7,684
	7,684	0	0	7,684
City of Proctor	,			,
Cathedral Hill Strategies	16,800	0	0	16,800
C C	16,800	0	0	16,800
City of Richfield				
The Rotunda Group	10,000	0	0	10,000
Lockridge, Grindahl, Nauen & Holstein	34,704	0	0	34,704
Kennedy & Graven	71,382	0	0	71,382
	116,086	0	0	116,086
City of Rochester				
Dunlap & Seeger (Sandy Keith)	22,588	0	0	22,588
John Wade	23,031	0	0	23,031
	45,619	0	0	45,619
City of Savage				
Flaherty & Hood	41,948	0	0	41,948
	41,948	0	0	41,948
City of Shakopee				
Kennedy & Graven	7,526	0	0	7,526
	7,526	0	<u> </u>	7,526
City of Shorewood				
Larkin, Hoffman, Daly & Lindgren	29,356	0	0	29,356
	29,356	0	0	29,356
City of St. Cloud				
Flaherty & Hood	5,660	0	0	5,660
	5,660	0	0	5,660
City of St. Louis Park				
Kennedy & Graven	32,921	0	0	32,921
	32,921	0	0	32,921
City of St. Paul				
Jeff Van Wychen	2,400	0	0	2,400
The Rotunda Group	30,000	0	0	30,000
Lockridge, Grindahl, Nauen & Holstein	45,000	0	0	45,000
Michael Campell	0	36,004	0	36,004
	77,400	36,004	0	113,404
City of Stillwater				
Ted Thompson	1,663	0	0	1,663
Legislative Associates, Inc.	50,180	0	0	50,180

Demay & Associates         59,063 (10,906)         0 0         59,063 (10,906)         0 0         69,003 (10,906)           City of Waite Park St. Cloud Area Planning Organization         1,497 (1,497)         0 0         0 (1,497)         0 0         0 (1,497)           Dakota County Capital Hill Consultants, Inc.         74,184 Margaret Schreiner         0 (1,250)         0 (1,250)         0 (1,250)         0 (1,250)           Duluth ISD # 709         0 (1,250)         0 (1,251)         0 (1,252)	Name of Entity Contract or Employee Lobbyists	Amount of Contract & Expenses	Salary & Benefits Related to Lobbying	Employee Expenses Related to Lobbying	Total Lobbying Expenditures
II0,906         0         0         10,906           City of Waite Park         St. Cloud Area Planning Organization $1,497$ 0         0 $1,497$ St. Cloud Area Planning Organization $1,497$ 0         0 $1,497$ Capital Hill Consultants, Inc. $74,184$ 0         0 $74,184$ Margaret Schreiner         0 $17,830$ $1,250$ 19,080           Duluth ISD # 709         0         0 $45,044$ $10,771$ $55,815$ Godhue County         0 $45,044$ $10,771$ $55,815$ Dean K. Moc $7,500$ 0         0 $7,500$ Jeff Van Wychen $3,150$ 0         0 $31,50$ Jeff Van Wychen $3,150$ 0         0 $25,000$ Nilliam Schreiber $20,000$ 0 $00$ $30,000$ Rice, Michels & Johnson $30,000$ 0 $52,010$ $0$ $52,010$ Jan Harrington         0 $52,616$ $712$ $53,388$ $797$ $53,415$	Demay & Associates	59,063	0	0	59,063
St. Cloud Area Planning Organization $1,497$ 0       0 $1,497$ Dakota County       0       0 $1,497$ 0       0 $1,497$ Capital Hill Consultants, Inc.       74,184       0       0       74,184         Margaret Schreiner       74,184       0       0       74,184         Margaret Schreiner       0       45,044       10,771       55,815         Douluth ISD # 709       0       45,044       10,771       55,815         Goodhue County       0       0       0       7,500       0       0       7,500         Dean K. Moe       7,500       0       0       0       3,150       0       0       3,150         Jeff Van Wychen       3,150       0       0       0       3,150       0       0       0       3,150         William Schreiber       20,000       0       0       0       3,000       0<		110,906	0		110,906
Jakota County         I.497         0         0         I.497           Capital Hill Consultants, Inc.         74,184         0         0         74,184           Margaret Schreiner $0$ 17,830         1,250         19,080           Duluth ISD # 709         74,184         17,830         1,250         93,264           Boald Soberg $0$ 45,044         10,771         55,815           Goodhue County $0$ 45,044         10,771         55,815           Jeff Van Wychen         3,150 $0$ $0$ 7,500           Jeff Van Wychen         3,150 $0$ $0$ 22,000           Villam Schreiber         20,000 $0$ 0         25,000           Olstard Ginsberg         15,000 $0$ 0         25,000           Waydson $30,000$ $0$ $0$ 26,000           Olstard & Camronne         25,000 $0$ $0$ 30,000           Lockridge, Grindahl, Nauen & Holstein         50,000 $0$ $0$ 11,655           Jan Harrington $0$ 52,618         797         53,415           Inter	City of Waite Park				
I.497         0         0         1.497           Dakota County         Capital Hill Consultants, Inc.         74,184         0         0         74,184           Margaret Schreiner         0         17,830         1,250         19,080           Duluth ISD # 709         709         74,184         17,830         1,250         93,264           Duluth ISD # 709         0         45,044         10,771         55,815           Goodhue County         0         0         0         7,500         0         0         7,500           Dean K. Moe         7,500         0         0         0         3,150         0         0         3,150           Jeff Van Wychen         3,150         0         0         0         2,500         0         0         2,500           Richard Ginsberg         15,000         0         0         3,000         0         0         2,0000           Otherstuit & Camronne         25,000         0         0         2,000         0         0         3,000         0         0         3,000         0         0         3,000         0         0         3,000         0         0         1,000         1,00         1,21,1	St. Cloud Area Planning Organization	1,497	0	0	1,497
Capital Hill Consultants, Inc.         74,184         0         0         74,184           Margaret Schreiner $0$ 17,830 $1,250$ 19,080           Panal Soberg $0$ 45,044         10,771         55,815           Godhue County $0$ 45,044         10,771         55,815           Godhue County $0$ 45,044         10,771         55,815           Godhue County $0$ $0$ $0$ 7,500           Dean K. Moe $7,500$ $0$ $0$ 7,500           Hennepin County $3,150$ $0$ $0$ $3,150$ Jeff Van Wychen $3,150$ $0$ $0$ $20,000$ William Schreiber $20,000$ $0$ $0$ $20,000$ Check & Camronne $25,000$ $0$ $0$ $0$ $0$ $20,000$ Lockridge, Grindahl, Nauen & Holstein $50,000$ $0$ $0$ $0$ $0$ $0$ $0$ Jan Harrington $0$ $52,618$ $797$ $53,415$ $0$ $0$		1,497	0		1,497
Capital Hill Consultants, Inc.         74,184         0         0         74,184           Margaret Schreiner $0$ 17,830 $1,250$ 19,080           Partial Hill Consultants, Inc. $74,184$ $17,830$ $1,250$ 93,264           Duluth ISD # 709 $74,184$ $17,830$ $1,250$ 93,264           Duluth ISD # 709 $0$ $45,044$ $10,771$ $55,815$ Godhue County $0$ $45,044$ $10,771$ $55,815$ Godhue County $0$ $0$ $0$ $7,500$ Dean K. Moe $7,500$ $0$ $0$ $7,500$ Jeff Van Wychen $3,150$ $0$ $0$ $3,150$ Richard Ginsberg $15,000$ $0$ $0$ $20,000$ William Schreiber $20,000$ $0$ $0$ $20,000$ Check K Garnonne $25,000$ $0$ $0$ $20,000$ Nargaret Rehder $0$ $52,618$ $797$ $53,415$ Jan Harrington $0$ $52,676$ $712$ <	Dakota County				
Margaret Schreiner         0         17,830         1,250         19,080           Duluth ISD # 709         74,184         17,830         1,250         93,264           Ronald Soberg         0         45,044         10,771         55,815           Godhue County         0         45,044         10,771         55,815           Godhue County         0         0         0         7,500         0         0         7,500           Dean K. Moe         7,500         0         0         0         7,500         0         0         7,500           Hennepin County         3         0         0         0         3,150         0         0         0         2,000           William Schreiber         20,000         0         0         0         20,000         0         0         20,000           Kick af Ginsberg         15,000         0         0         0         0         20,000           William Schreiber         20,000         0         0         0         20,000         0         0         20,000           Rice, Michel's & Johnson         30,000         0         0         22,676         712         53,388           Ma	·	74,184	0	0	74,184
Total         Total <t< td=""><td></td><td></td><td></td><td></td><td></td></t<>					
Duluth ISD # 709         0         45,044         10,771         55,815           Goodhue County         0         45,044         10,771         55,815           Goodhue County         0         0         0         7,500         0         0         7,500           Dean K. Moe         7,500         0         0         0         7,500         0         0         7,500           Hennepin County         3,150         0         0         3,150         0         0         3,150           Jeff Van Wychen         3,150         0         0         15,000         0         0         20,000         0         0         20,000         0         0         20,000         0         0         20,000         0         0         20,000         0         0         20,000         0         0         20,000         0         0         20,000         0         0         20,000         0         0         20,000         0         0         20,000         0         0         20,000         0         0         20,000         0         0         20,000         0         0         20,000         0         20,000         0         20,000         20	5	74,184			
Ronald Soberg         0         45,044         10,771         55,815           Goodhue County         0         45,044         10,771         55,815           Goodhue County         0         0         0         7,500         0         0         7,500           Dean K. Moe         7,500         0         0         0         7,500         0         0         7,500           Hennepin County         3         3         0         0         0         3<,150         0         0         3<,150           Mean Ginsberg         15,000         0         0         15,000         0         0         2,000           William Schreiber         20,000         0         0         25,000         0         0         25,000           Check Michels & Johnson         30,000         0         0         30,000         0         0         30,000           Lockridge, Grindahl, Nauen & Holstein         50,000         0         0         52,618         797         53,415           Jan Harrington         0         52,618         797         53,415         53,88           Magaret Rehder         11,1292         0         0         11,292         0	Duluth ISD # 709	,		-,	
0 $45,044$ $10,771$ $55,815$ Goodhue County $0$ $0$ $0$ $7,500$ $0$ $0$ $7,500$ Dean K. Moe $7,500$ $0$ $0$ $7,500$ $0$ $0$ $7,500$ Hennepin County $3,150$ $0$ $0$ $3,150$ $0$ $0$ $3,150$ Jeff Van Wychen $3,150$ $0$ $0$ $3,150$ $0$ $0$ $3,150$ Richard Ginsberg $15,000$ $0$ $0$ $20,000$ $0$ $0$ $20,000$ Chestnut & Camronne $25,000$ $0$		0	45 044	10 771	55 815
Goodhue County         7,500         0         0         7,500           Dean K. Moe         7,500         0         0         7,500           Hennepin County         3,150         0         0         3,150           Jeff Van Wychen         3,150         0         0         3,150           Richard Ginsberg         15,000         0         0         20,000           Chestnut & Camronne         25,000         0         0         25,000           Rice, Bichels & Johnson         30,000         0         0         30,000           Lockridge, Grindahl, Nauen & Holstein         50,000         0         30,000           Mary Davidson         0         52,618         797         53,415           Jan Harrington         0         52,676         712         53,388           Margaret Rehder         0         11,665         471         12,136           Intermediate District 287         1143,150         116,959         1,980         262,089           Intermediate School District 917         11,550         0         0         11,550           Ewald Consulting Group         11,550         0         0         13,500           Itasca County         13,500<	iteliaid Society				
Dean K. Moe $7,500$ 0         0 $7,500$ Hennepin County	Goodhue County	U	+3,0++	10,771	55,015
7,500         0         0         7,500           Hennepin County         3,150         0         0         3,150           Richard Ginsberg         15,000         0         0         15,000           William Schreiber         20,000         0         0         20,000           Chestnut & Camronne         25,000         0         0         30,000           Lockridge, Grindahl, Nauen & Holstein         50,000         0         0         30,000           Lockridge, Grindahl, Nauen & Holstein         50,000         0         0         52,618         797         53,415           Jan Harrington         0         52,676         712         53,388         Margaret Rehder         0         11,665         471         12,136           Intermediate District 287         Ewald Consulting Group         11,292         0         0         11,292           Intermediate School District 917         Ewald Consulting Group         11,550         0         0         11,550           Itasca County         Tk & Associates         13,500         0         0         13,500           Koochiching County         Flaherty & Hood         23,962         0         0         23,962           Upol Carl	•	7 500	0	0	7 500
Hennepin County         Jeff Van Wychen $3,150$ 0         0 $3,150$ Richard Ginsberg         15,000         0         0         15,000           William Schreiber         20,000         0         0         20,000           Chestnuk & Camronne         25,000         0         0         25,000           Rice, Michels & Johnson         30,000         0         0         30,000           Lockridge, Grindahl, Nauen & Holstein         50,000         0         0         30,000           Mary Davidson         0         52,618         797         53,415           Jan Harrington         0         52,667         712         53,388           Margaret Rehder         0         11,665         471         12,136           Jan Harrington         0         52,676         712         53,388           Margaret Rehder         0         11,665         471         12,136           Intermediate District 287         Intermediate School District 917         Ewald Consulting Group         11,550         0         0         11,550           Itasca County         Tk & Associates         13,500         0         0         13,500           Kocochiching County	Deali K. Moe				
Jeff Van Wychen $3,150$ 00 $3,150$ Richard Ginsberg $15,000$ 00 $15,000$ William Schreiber $20,000$ 00 $20,000$ Chestnut & Camronne $25,000$ 00 $25,000$ Rice, Michels & Johnson $30,000$ 00 $30,000$ Lockridge, Grindahl, Nauen & Holstein $50,000$ 0 $0$ $30,000$ Mary Davidson0 $52,618$ $797$ $53,415$ Jan Harrington0 $52,676$ $712$ $53,388$ Margaret Rehder0 $11,665$ $471$ $12,136$ Intermediate District 287143,150 $116,959$ $1,980$ $262,089$ Intermediate School District 917 $11,292$ 00 $11,550$ Ewald Consulting Group $11,550$ 00 $11,550$ Itasca County $11,550$ 00 $13,500$ Tk & Associates $13,500$ 00 $13,500$ Koochiching County $23,962$ 00 $23,962$ Lyon County $23,962$ 00 $23,962$ Lyon County $33,594$ 00 $33,594$	Hannan'n Countr	7,500	U	U	7,500
Richard Ginsberg         15,000         0         0         15,000           William Schreiber         20,000         0         0         20,000           Chestnut & Camronne         25,000         0         0         25,000           Rice, Michels & Johnson         30,000         0         0         30,000           Lockridge, Grindahl, Nauen & Holstein         50,000         0         0         50,000           Mary Davidson         0         52,618         797         53,415           Jan Harrington         0         52,676         712         53,388           Margaret Rehder         0         11,665         471         12,136           Intermediate District 287         Ewald Consulting Group         11,292         0         0         11,292           Intermediate School District 917         Ewald Consulting Group         11,550         0         0         11,550           Itasca County         Tk & Associates         13,500         0         0         13,500           Koochiching County         23,962         0         0         23,962         0         0         23,962           Joel Carlson         33,594         0         0         0         33,594		2 1 5 0	0		2 1 5 0
William Schreiber         20,000         0         0         20,000           Chestnut & Camronne         25,000         0         0         25,000           Rice, Michels & Johnson         30,000         0         0         30,000           Lockridge, Grindahl, Nauen & Holstein         50,000         0         0         52,618         797         53,415           Jan Harrington         0         52,676         712         53,388         Margaret Rehder         0         11,665         471         12,136           Margaret Rehder         0         11,665         471         12,136         116,959         1,980         262,089           Intermediate District 287         Intermediate School District 917         0         0         11,292         0         0         11,292           Intermediate School District 917         Ewald Consulting Group         11,550         0         0         11,550           Itasca County         Tk & Associates         13,500         0         0         13,500           Koochiching County         I         23,962         0         0         23,962           Ioel Carlson         33,594         0         0         0         33,594					
$\begin{array}{c ccccccccccccccccccccccccccccccccccc$	•				
Rice, Michels & Johnson $30,000$ $0$ $0$ $30,000$ Lockridge, Grindahl, Nauen & Holstein $50,000$ $0$ $0$ $50,000$ Mary Davidson $0$ $52,618$ $797$ $53,415$ Jan Harrington $0$ $52,676$ $712$ $53,388$ Margaret Rehder $0$ $11,665$ $471$ $12,136$ Intermediate District 287       Image: Consulting Group $11,292$ $0$ $0$ $11,292$ Intermediate School District 917       Ewald Consulting Group $11,550$ $0$ $0$ $11,550$ Itasca County       Intersection $11,550$ $0$ $0$ $13,500$ Itasca County       Itasco $13,500$ $0$ $0$ $13,500$ Flaherty & Hood $23,962$ $0$ $0$ $23,962$ $0$ $0$ $23,962$ Lyon County       Joel Carlson $33,594$ $0$ $0$ $0$ $33,594$		<i>c</i>			
Lockridge, Grindahl, Nauen & Holstein $50,000$ 00 $50,000$ Mary Davidson0 $52,618$ $797$ $53,415$ Jan Harrington0 $52,676$ $712$ $53,388$ Margaret Rehder0 $11,665$ $471$ $12,136$ Margaret Rehder0 $11,665$ $471$ $12,136$ Intermediate District 287143,150 $116,959$ $1,980$ $262,089$ Intermediate School District 91711,29200 $11,292$ Ewald Consulting Group $11,550$ 00 $11,550$ Itasca County11,55000 $11,550$ Itasca CountyTk & Associates $13,500$ 00Flaherty & Hood $23,962$ 00 $23,962$ Lyon CountyJoel Carlson $33,594$ 00Joel Carlson $33,594$ 00 $33,594$		<i>c</i>			
Mary Davidson052,61879753,415Jan Harrington052,67671253,388Margaret Rehder011,66547112,136Intermediate District 287143,150116,9591,980262,089Ewald Consulting Group11,2920011,292Intermediate School District 91711,5500011,550Ewald Consulting Group11,5500011,550Itasca County11,5500013,500Tk & Associates13,5000013,500Koochiching County23,9620023,962Lyon County33,5940033,594		<i>c</i>			
$\begin{array}{c ccccccccccccccccccccccccccccccccccc$	•		•		
Margaret Rehder $0$ $11,665$ $471$ $12,136$ Intermediate District 2871143,150 $116,959$ $1,980$ $262,089$ Ewald Consulting Group $11,292$ $0$ $0$ $11,292$ Intermediate School District 917 $11,292$ $0$ $0$ $0$ Ewald Consulting Group $11,550$ $0$ $0$ $11,550$ Intermediate School District 917 $11,550$ $0$ $0$ $0$ $11,550$ Ewald Consulting Group $11,550$ $0$ $0$ $0$ $11,550$ Itasca County $11,550$ $0$ $0$ $0$ $13,500$ Itasca County $13,500$ $0$ $0$ $0$ $13,500$ Koochiching County $23,962$ $0$ $0$ $23,962$ Lyon County $33,594$ $0$ $0$ $33,594$ $0$ $0$	•				
Intermediate District 287143,150116,9591,980262,089Ewald Consulting Group $11,292$ 00 $11,292$ Intermediate School District 917 $11,292$ 00 $0$ Ewald Consulting Group $11,550$ 00 $0$ Intermediate School District 917 $11,550$ 00 $0$ Ewald Consulting Group $11,550$ 00 $0$ $11,550$ Itasca County $11,550$ 000 $13,500$ Itasca County $13,500$ 00 $0$ $13,500$ Koochiching County $13,500$ 00 $23,962$ Flaherty & Hood $23,962$ 00 $23,962$ Lyon County $33,594$ 00 $33,594$	-				
Intermediate District 287         Ewald Consulting Group       11,292       0       0       11,292         Intermediate School District 917       0       0       0       11,292         Ewald Consulting Group       11,550       0       0       11,550         Itasca County       11,550       0       0       11,550         Itasca County       13,500       0       0       13,500         Koochiching County       13,500       0       0       13,500         Flaherty & Hood       23,962       0       0       23,962         Lyon County       33,594       0       0       33,594	Margaret Kender				
Ewald Consulting Group       11,292       0       0       11,292         Intermediate School District 917       0       0       0       11,292         Ewald Consulting Group       11,550       0       0       11,550         Ewald Consulting Group       11,550       0       0       11,550         Itasca County       11,550       0       0       11,550         Itasca County       13,500       0       0       13,500         Koochiching County       13,500       0       0       13,500         Flaherty & Hood       23,962       0       0       23,962         Lyon County       33,594       0       0       33,594		143,150	116,959	1,980	262,089
Intermediate School District 917         0         0         11,292           Ewald Consulting Group         11,550         0         0         11,550           Itasca County         11,550         0         0         11,550           Itasca County         13,500         0         0         13,500           Koochiching County         13,500         0         0         13,500           Koochiching County         23,962         0         0         23,962           Lyon County         33,594         0         0         33,594		11.000	0		11.000
Intermediate School District 917         Ewald Consulting Group       11,550       0       0       11,550         Itasca County       11,550       0       0       11,550         Itasca County       13,500       0       0       13,500         Koochiching County       13,500       0       0       13,500         Flaherty & Hood       23,962       0       0       23,962         Lyon County       33,594       0       0       33,594	Ewald Consulting Group				
Ewald Consulting Group $11,550$ 00 $11,550$ Itasca County13,5000011,550Itasca County13,5000013,500Tk & Associates $13,500$ 0013,500Koochiching County23,9620023,962Flaherty & Hood23,9620023,962Lyon County33,5940033,594		11,292	0	0	11,292
Itasca County Tk & Associates11,5500011,550Itasca County Tk & Associates13,5000013,50013,50000013,500Koochiching County Flaherty & Hood $23,962$ 0023,96223,96200023,962Lyon County Joel Carlson33,5940033,594					
Itasca County Tk & Associates       13,500       0       0       13,500         I3,500       0       0       0       13,500         Koochiching County Flaherty & Hood       23,962       0       0       23,962         Image: State of the state	Ewald Consulting Group				
Tk & Associates       13,500       0       0       13,500         Koochiching County       13,500       0       0       13,500         Koochiching County       23,962       0       0       23,962         Lyon County       33,594       0       0       33,594		11,550	0	0	11,550
I3,500         0         0         13,500           Koochiching County         Flaherty & Hood         23,962         0         0         23,962           Lyon County         Joel Carlson         33,594         0         0         33,594	Itasca County				
Koochiching County         23,962         0         0         23,962           Flaherty & Hood         23,962         0         0         23,962           Lyon County         33,594         0         0         33,594	Tk & Associates	13,500		0	13,500
Flaherty & Hood       23,962       0       0       23,962         23,962       0       0       0       23,962         Lyon County       33,594       0       0       33,594		13,500	0	0	13,500
Flaherty & Hood       23,962       0       0       23,962         23,962       0       0       0       23,962         Lyon County       33,594       0       0       33,594	Koochiching County				
23,962         0         0         23,962           Lyon County		23,962	0	0	23,962
Lyon County Joel Carlson33,5940033,594				0	
Joel Carlson 33,594 0 0 33,594	Lvon County		Ŭ	Ŭ	
		33 594	0	Ο	33 594
33,594 0 0 33,594				<u> </u>	

Marshall County Rinke-Noonan         3,175         0         0         3,175           Lindquist & Vennum         31,252         0         0         31,252           Metropolita Airports Commission         34,427         0         0         34,227           Metropolita Airports Commission         34,427         0         0         34,427           Metropolita Airports Commission         35,000         0         0         35,000           David Dombrowski         0         45,039         637         45,976           Metropolitan Council         0         45,339         637         45,976           Cathedral Hill Strategies         30,000         0         0         30,000           Metropolitan Carnet         0         105,354         0         05,354           Mike Kuehn         0         38,849         0         38,849         0         26,000           Metropolitan Mosquito Control District         5pano & Janecek         26,000         0         0         26,000           Garia & Associates         24,000         0         0         24,000         0         26,000           Metropolitan Mosquito Control District         5pano & Janecek         26,000         0         0	Name of Entity Contract or Employee Lobbyists	Amount of Contract & Expenses	Salary & Benefits Related to Lobbying	Employee Expenses Related to Lobbying	Total Lobbying Expenditures
Lindquist & Vennum         31,252         0         0         31,252           Metropolitan Airports Commission         34,427         0         0         34,427           Faegre & Benson         35,000         0         0         35,000           David Dombrowski         0         45,000         0         45,000           David Dombrowski         0         45,339         637         45,976           Mitchell Kilian         0         45,339         637         45,976           Metropolitan Council         0         45,339         637         45,976           Cathedral Hill Strategies         30,000         0         0         30,000           Mary Ann Campo         40,000         0         0         38,849         0         38,849         0         38,849         0         214,203           Metropolitan Mosquito Control District         Spano & Janecek         26,000         0         0         26,000         0         26,000         0         26,000         0         26,000         0         26,000         0         26,000         0         26,000         0         26,000         0         26,000         0         26,000         0         26,000         0 <td>Marshall County</td> <td></td> <td></td> <td></td> <td></td>	Marshall County				
Lindquist & Vennum         31,252         0         0         31,252           Metropolitan Airports Commission         34,427         0         0         34,427           Metropolitan Airports Commission         35,000         0         0         35,000           Megran, Shea, Franzen, Carnival         45,000         0         45,339         637         45,976           Michell Killan         0         45,339         637         45,976           Metropolitan Council         0         0         0         30,000         93,014         888         173,902           Metropolitan Council         0         105,354         0         0         30,000         0         30,000           Mary Ann Campo         40,000         0         0         38,849         0         38,849         0         38,849         0         214,203         0         214,203         0         214,203         0         214,203         0         214,203         0         26,000         0         0         26,000         0         0         26,000         0         0         26,000         0         0         26,000         0         0         26,000         0         0         26,000	Rinke-Noonan	3,175	0	0	3,175
34,427         0         0         34,427           Metropolitan Airports Commission         Faegre & Benson         35,000         0         0         35,000           Megran, Shea, Franzen, Carnival         45,000         0         0         45,000         0         45,000           David Dombrowski         0         47,675         251         47,926         45,976           Mitchell Kilan         0         45,339         637         45,976         45,976           Cathedral Hill Strategies         30,000         0         0         30,000         0         0         40,000           Kary Ann Campo         40,000         0         0         38,849         0         38,849         0         38,849         0         38,849         0         38,849         0         38,849         0         214,203         214,203         214,203         214,203         214,203         214,203         214,203         214,203         0         214,203         214,203         0         214,203         214,203         214,203         214,203         214,203         0         214,203         214,203         214,203         214,203         214,203         124,203         124,203         124,203         124,203 <td>Lindquist &amp; Vennum</td> <td>31,252</td> <td>0</td> <td></td> <td></td>	Lindquist & Vennum	31,252	0		
Faegre & Benson         35,000         0         0         35,000           Megran, Shea, Franzen, Carnival         45,000         0         0         45,000           David Dombrowski         0         45,039         637         45,976           Mitchell Kilian         0         45,339         637         45,976           Metropolitan Council         0         45,339         637         45,976           Cathedral Hill Strategies         30,000         0         0         30,000           Mary Ann Campo         40,000         0         0         40,000           Kim Isenberg         0         105,354         0         105,354           Mike Kuehn         0         38,849         0         38,849           Metropolitan Mosquito Control District         Spano & Janecek         26,000         0         0         26,000           Metropolitan Sports Facilities Commission         Garcia & Associates         24,000         0         0         30,000           Megran, Shea, Franzen, Carnival         80,000         0         0         30,000         0         26,000           Metropolitan Mosquito Control District         Spano & Janecek         26,000         0         0         30,000<		34,427	0		34,427
Faegre & Benson         35,000         0         0         35,000           Megran, Shea, Franzen, Carnival         45,000         0         0         45,000           David Dombrowski         0         45,039         637         45,976           Mitchell Kilian         0         45,339         637         45,976           Metropolitan Council         0         45,339         637         45,976           Cathedral Hill Strategies         30,000         0         0         30,000           Mary Ann Campo         40,000         0         0         40,000           Kim Isenberg         0         105,354         0         105,354           Mike Kuehn         0         38,849         0         38,849           Metropolitan Mosquito Control District         Spano & Janecek         26,000         0         0         26,000           Metropolitan Sports Facilities Commission         Garcia & Associates         24,000         0         0         30,000           Megran, Shea, Franzen, Carnival         80,000         0         0         30,000         0         26,000           Metropolitan Mosquito Control District         Spano & Janecek         26,000         0         0         30,000<	Metropolitan Airports Commission				
Megran, Shea, Franzen, Carnival         45,000         0         45,000           David Dombrowski         0         47,675         251         47,926           Mitchell Kilian         0         45,339         637         45,976           Metropolitan Council         88,000         93,014         888         173,902           Metropolitan Council         0         0         30,000         0         30,000           Kin Senberg         0         105,354         0         105,354         0         105,354           Mike Kuchn         0         38,849         0         38,849         0         26,000         0         26,000         0         26,000         0         26,000         0         26,000         0         26,000         0         26,000         0         26,000         0         26,000         0         24,000         0         24,000         0         24,000         0         24,000         0         26,000         0         0         20,000         0         104,000         0         0         104,000         0         0         104,000         0         0         26,000         0         0         26,000         0         0         26,0		35,000	0	0	35,000
David Dombrowski         0         47,675         251         47,926           Mitchell Kilian         0         45,339         637         45,976           Metropolitan Council         773,902           Cathedral Hill Strategies         30,000         0         0         30,000           Mary Ann Campo         40,000         0         0         40,000           Kim Isenberg         0         105,354         0         105,354           Mike Kuehn         0         38,849         0         38,849           Metropolitan Mosquito Control District         Spano & Janecek         26,000         0         0         214,203           Metropolitan Sports Facilities Commission         Garcia & Associates         24,000         0         0         24,000           Metropolitan Sports Facilities Commission         0         0         24,000         0         0         26,000           Metropolitan Sports Facilities Commission         0         0         0         0         26,000           Metropolitan Sports Facilities Commission         0         0         0         0         0           Josh Downham         26,000         0         0         0         26,000         0         26	e	,	0		
Mitchell Kilian         0         45,339         637         45,976           Retropolitan Council         Cathedral Hill Strategies         30,000         0         0         30,000           Mary Ann Campo         40,000         0         0         40,000         0         40,000           Kate of the Kuehn         0         38,849         0         38,849         0         38,849         0         214,203         0         214,203         0         214,203         0         226,000         0         0         26,000         0         0         26,000         0         0         26,000         0         0         26,000         0         0         26,000         0         0         26,000         0         0         26,000         0         0         26,000         0         0         26,000         0         0         26,000         0         0         26,000         0         0         26,000         0         0         24,000         0         0         24,000         0         0         26,000         0         0         26,000         0         0         26,000         0         0         26,000         0         0         26,000 <td< td=""><td></td><td></td><td>47,675</td><td></td><td></td></td<>			47,675		
$\overline{80,000}$ $\overline{93,014}$ $\overline{888}$ $\overline{173,902}$ Metropolitan Council $\overline{0}$ $\overline{30,000}$ $\overline{0}$ $\overline{30,000}$ Mary Ann Campo $40,000$ $\overline{0}$ $\overline{0}$ $\overline{30,000}$ Kim Isenberg $0$ $105,354$ $0$ $105,354$ $0$ Mike Kuehn $0$ $38,849$ $0$ $38,849$ $0$ $214,203$ Metropolitan Mosquito Control District $\overline{0}$ $0$ $0$ $26,000$ $0$ $0$ $26,000$ Metropolitan Sports Facilities Commission $\overline{0}$ $\overline{0}$ $26,000$ $\overline{0}$ $26,000$ Megran, Shea, Franzen, Carnival $80,000$ $\overline{0}$ $\overline{0}$ $26,000$ Mineapolis ISD # 1S $\overline{0}$ $0$ $3,150$ $\overline{0}$ $0$ $26,000$ James Grathwol $20,00$ $\overline{0}$ $0$ $26,000$ $\overline{0}$ $26,000$ $\overline{0}$ $26,000$ James Grathwol $0$ $0$ $96,808$ $5,820$ $102,628$ $\overline{13,1778}$ <td>Mitchell Kilian</td> <td>0</td> <td>,</td> <td></td> <td></td>	Mitchell Kilian	0	,		
Metropolitan Council           Cathedral Hill Strategies $30,000$ 0 $0$ $30,000$ Mary Ann Campo $40,000$ 0         0 $40,000$ Kim Isenberg         0 $105,354$ 0 $105,354$ Mike Kuehn         0 $38,849$ 0 $38,849$ Metropolitan Mosquito Control District $70,000$ $144,203$ $0$ $214,203$ Metropolitan Sports Facilities Commission $0$ $0$ $0$ $26,000$ Garcia & Associates $24,000$ $0$ $0$ $26,000$ Metropolitan Sports Facilities Commission $0$ $0$ $26,000$ $0$ $24,000$ Garcia & Associates $24,000$ $0$ $0$ $80,000$ $0$ $0$ $26,000$ Mineapolis ISD # 1S $0$ $0$ $0$ $0$ $26,000$ $0$ $0$ $26,000$ James Grathwol $0$ $0$ $0$ $0$ $26,000$ $0$ $26,000$ $131,778$ Minneapolis Park an		80,000			
$\begin{array}{c ccccc} Cathedral Hill Strategies & 30,000 & 0 & 0 & 30,000 \\ Mary Ann Campo & 40,000 & 0 & 0 & 40,000 \\ Kim Isenberg & 0 & 105,354 & 0 & 105,354 \\ Mike Kuehn & 0 & 38,849 & 0 & 38,849 \\ \hline $	Metropolitan Council	,	,		,
Mary Ann Campo         40,000         0         0         40,000           Kim Isenberg         0         105,354         0         105,354           Mike Kuehn         0         38,849         0         38,849           70,000         144,203         0         214,203           Metropolitan Mosquito Control District         5         0         0         26,000           Spano & Janecek         26,000         0         0         26,000           Metropolitan Sports Facilities Commission         0         24,000         0         0         24,000           Megran, Shea, Franzen, Carnival         80,000         0         0         80,000         0         0         24,000           Minneapolis ISD # 1S         Jeff Van Wychen         3,150         0         0         3,150         0         0         26,000           James Grathwol         0         96,808         5,820         102,628         102,628         102,628         102,628         131,778           Minneapolis Park and Recreation Board         Mary Ann Campo         40,000         0         0         119,964         0         119,964         0         119,964         0         119,964         0         119,964<	•	30,000	0	0	30,000
Kim Isenberg         0         105,354         0         105,354           Mike Kuehn         0         38,849         0         38,849           Metropolitan Mosquito Control District         38,849         0         214,203           Spano & Janceek         26,000         0         0         26,000           Metropolitan Sports Facilities Commission         0         0         26,000         0         0         26,000           Metropolitan Sports Facilities Commission         30,000         0         0         24,000         0         0         24,000           Megran, Shea, Franzen, Carnival         80,000         0         0         0         104,000         0         0         104,000           Jeff Van Wychen         3,150         0         0         3,150         0         0         26,000           James Grathwol         0         96,808         5,820         102,628         131,778           Minneapolis Park and Recreation Board         Mary Ann Campo         40,000         0         0         119,964           Mary Ann Campo         119,964         0         0         119,964         0         119,964           Ewald Consulting Group         11,292         0<	-	,			,
Mike Kuehn         0         38,849         0         38,849           Metropolitan Mosquito Control District         70,000         144,203         0         214,203           Metropolitan Mosquito Control District         26,000         0         0         26,000           Spano & Janecek         26,000         0         0         26,000           Metropolitan Sports Facilities Commission         0         0         26,000           Garcia & Associates         24,000         0         0         24,000           Metropolitan Sports Facilities Commission         0         0         24,000         0         24,000           Megran, Shea, Franzen, Carnival         80,000         0         0         80,000         0         0         104,000           Minneapolis ISD # 1S         15         15         15         15         105         100,000         0         0         26,000         26,000         104,000		, , , , , , , , , , , , , , , , , , , ,	105.354		,
70,000 $144,203$ $0$ $214,203$ Metropolitan Mosquito Control District         Spano & Janecek $26,000$ $0$ $0$ $26,000$ Metropolitan Sports Facilities Commission         Garcia & Associates $24,000$ $0$ $0$ $26,000$ Metropolitan Sports Facilities Commission         Garcia & Associates $24,000$ $0$ $0$ $24,000$ Megran, Shea, Franzen, Carnival $80,000$ $0$ $0$ $80,000$ Minneapolis ISD # 1S         Jeff Van Wychen $3,150$ $0$ $0$ $3,150$ Josh Downham $26,000$ $0$ $0$ $26,000$ $0$ $26,000$ James Grathwol $0$ $96,808$ $5,820$ $102,628$ $131,778$ Minneapolis Park and Recreation Board $0$ $0$ $0$ $0$ $119,964$ $0$ $0$ $119,964$ Mary Ann Campo $40,000$ $0$ $0$ $119,964$ $0$ $0$ $119,964$ Mary Ann Campo $11,292$ $0$ $0$ $1$	-	0			
Metropolitan Mosquito Control District           Spano & Janecek         26,000         0         0         26,000           Metropolitan Sports Facilities Commission         24,000         0         0         24,000           Garcia & Associates         24,000         0         0         24,000           Megran, Shea, Franzen, Carnival         80,000         0         0         80,000           Minneapolis ISD # 1S         Jeff Van Wychen         3,150         0         0         0         26,000           Jeff Van Wychen         3,150         0         0         0         26,000         0         0         26,000           James Grathwol         0         96,808         5,820         102,628         102,628           Minneapolis Park and Recreation Board         Mary Ann Campo         40,000         0         0         119,964           Mary Ann Campo         119,964         0         0         119,964           Ewald Consulting Group         11,292         0         0         11,292           Olimsted County         0         30,978         827         31,805           Osceo ISD # 279         0         0         0         33,000         0         0         33		70,000			
Spano & Janecek         26,000 26,000         0 0         26,000 26,000           Metropolitan Sports Facilities Commission Garcia & Associates         24,000 0         0 0         0 0         24,000 0           Metropolitan Sports Facilities Commission Garcia & Associates         24,000 0         0 0         0 0         24,000 0           Metropolitan Sports Facilities Commission Garcia & Associates         24,000 0         0 0         0 0         24,000 0           Metropolitan Sports Facilities Commission Garcia & Associates         24,000 0         0 0         0 0         24,000 0           Minneapolis ISD # 1S Jeff Van Wychen         3,150 0         0 0         0 0         3,150 0         0 0         0 0         3,150 0           Josh Downham         26,000 0         0 0         0 0         26,000 0         0 0         26,000 0         0 0         26,000 0         102,628 0           James Grathwol         0 0         96,808 0         5,820 0         102,628 0         131,778           Minneapolis Park and Recreation Board         0 119,964 0         0 0         0 119,964 0         0 0         119,964 0           Mary Ann Campo         40,000 0         11,292 0         0 0         0 11,292         0 0         0 11,292           Olmsted County Amy Caucutt         0 0 <td>Metropolitan Mosquito Control District</td> <td></td> <td>1.1,200</td> <td>Ŭ</td> <td></td>	Metropolitan Mosquito Control District		1.1,200	Ŭ	
Zé,000         0         0         Zé,000           Metropolitan Sports Facilities Commission         34,000         0         0         24,000           Megran, Shea, Franzen, Carnival         80,000         0         0         80,000         0         0         80,000           Minneapolis ISD # 1S         104,000         0         0         31,50         0         0         31,600           Jeff Van Wychen         3,150         0         0         26,000         0         26,000         0         26,000         31,50         0         26,000         0         26,000         26,000         31,50         102,628         102,628         102,628         131,778         131,778         131,778         131,778         131,778         131,778         131,778         131,778         131,778         131,778         131,778         131,778         131,778         131,996         0         119,964         0         0         119,964         159,964         0         0         119,964         159,964         0         0         159,964         0         0         11,292         0         0         11,292         0         0         11,292         0         0         11,292         0 <t< td=""><td></td><td>26,000</td><td>0</td><td>0</td><td>26,000</td></t<>		26,000	0	0	26,000
Metropolitan Sports Facilities Commission Garcia & Associates         24,000         0         0         24,000           Mcgran, Shea, Franzen, Carnival         80,000         0         0         80,000           Minneapolis ISD # 1S         104,000         0         0         30,000           Jeff Van Wychen         3,150         0         0         3,150           Josh Downham         26,000         0         0         26,000           James Grathwol         0         96,808         5,820         102,628           Minneapolis Park and Recreation Board         29,150         96,808         5,820         131,778           Minneapolis Park and Recreation Board         119,964         0         0         119,964           Mary Ann Campo         40,000         0         0         119,964           Mary Ann Campo         119,964         0         0         119,964           Ewald Consulting Group         11,292         0         0         11,292           Olmsted County         0         30,978         827         31,805           Osseo ISD # 279         0         0         0         33,000	Spuilo & Julicock				
Garcia & Associates         24,000         0         0         24,000           Mcgran, Shea, Franzen, Carnival $80,000$ 0         0         80,000           Minneapolis ISD # 1S         Jeff Van Wychen         3,150         0         0         3,150           Josh Downham         26,000         0         0         26,000         0         26,000           James Grathwol         0         96,808         5,820         102,628         131,778           Minneapolis Park and Recreation Board         29,150         96,808         5,820         131,778           Mary Ann Campo         40,000         0         0         119,964         0         0         119,964           Kortheast Metro 916 Intermediate School         11,292         0         0         11,292         0         0         11,292           Olmsted Consulting Group         11,292         0         0         11,292         0         0         11,292           Olmsted County         0         30,978         827         31,805         0         30,978         827         31,805           Osseo ISD # 279         0         0         0         33,000         0         0         33,000	Matropolitan Sports Facilities Commission	20,000	0	0	20,000
Mcgran, Shea, Franzen, Carnival $80,000$ 104,000 $0$ $0$ $80,000$ 104,000Minneapolis ISD # 1S $1S$ $1$ Jeff Van Wychen $3,150$ $0$ $0$ $3,150$ Josh Downham $26,000$ $0$ $0$ $26,000$ James Grathwol $0$ $96,808$ $5,820$ $102,628$ Minneapolis Park and Recreation Board $0$ $0$ $0$ $0$ Mary Ann Campo $40,000$ $0$ $0$ $0$ $119,964$ Mary Ann Campo $40,000$ $0$ $0$ $0$ $119,964$ Northeast Metro 916 Intermediate School $11,292$ $0$ $0$ $11,292$ Olmsted Consulting Group $11,292$ $0$ $0$ $11,292$ Olmsted County $0$ $30,978$ $8277$ $31,805$ Osseo ISD # 279 $0$ $0$ $0$ $0$ $33,000$ $0$ $0$ Government & Enterprise Services $33,000$ $0$ $0$ $0$ $33,000$		24,000	0	0	24 000
Image: Normal sector of the		,			
Minneapolis ISD # 1S         Jeff Van Wychen         3,150         0         0         3,150           Josh Downham         26,000         0         0         26,000         0         0         26,000           James Grathwol         0         96,808         5,820         102,628         102,628           29,150         96,808         5,820         131,778           Minneapolis Park and Recreation Board         40,000         0         0         40,000           Mary Ann Campo         40,000         0         0         119,964           Mineapolis & Johnson         119,964         0         0         119,964           Northeast Metro 916 Intermediate School         111,292         0         0         11,292           Olmsted County         11,292         0         0         11,292         0         0         11,292           Olmsted County         0         30,978         827         31,805         31,805         31,805         31,805         0         30,978         827         31,805         31,805         33,000         0         0         0         33,000         0         0         33,000         0         0         33,000         0         0	Wegran, Shea, Franzen, Carnivar				
Jeff Van Wychen $3,150$ 00 $3,150$ Josh Downham $26,000$ 00 $26,000$ James Grathwol0 $96,808$ $5,820$ $102,628$ <b>29,15096,808</b> $5,820$ $1131,778$ Minneapolis Park and Recreation Board $29,150$ $96,808$ $5,820$ $1131,778$ Mary Ann Campo $40,000$ 00 $40,000$ Rice, Michels & Johnson $119,964$ 00 $119,964$ Northeast Metro 916 Intermediate School $11,292$ 00 $11,292$ Ewald Consulting Group $11,292$ 00 $11,292$ Olmsted County $0$ $30,978$ $827$ $31,805$ Osseo ISD # 279 $0$ $0$ $0$ $33,000$ $0$ Government & Enterprise Services $33,000$ $0$ $0$ $33,000$	Minneenelis ISD # 18	104,000	U	U	104,000
Josh Downham       26,000       0       0       26,000         James Grathwol       0       96,808       5,820       102,628         29,150       96,808       5,820       131,778         Minneapolis Park and Recreation Board       29,150       96,808       5,820       131,778         Mary Ann Campo       40,000       0       0       40,000         Rice, Michels & Johnson       119,964       0       0       119,964         Northeast Metro 916 Intermediate School       11,292       0       0       11,292         Ewald Consulting Group       11,292       0       0       11,292         Olmsted County       0       30,978       827       31,805         Osseo ISD # 279       33,000       0       0       33,000	-	2 150	0	0	2 150
James Grathwol       0       96,808       5,820       102,628         Winneapolis Park and Recreation Board       96,808       5,820       131,778         Minneapolis Park and Recreation Board       40,000       0       0       40,000         Mary Ann Campo       40,000       0       0       40,000       0       0       40,000         Rice, Michels & Johnson       119,964       0       0       0       119,964         Northeast Metro 916 Intermediate School       11,292       0       0       11,292         Ewald Consulting Group       11,292       0       0       11,292         Olmsted County       0       30,978       827       31,805         Osseo ISD # 279       33,000       0       0       0       33,000	•				,
Z9,150         96,808         5,820         131,778           Minneapolis Park and Recreation Board            131,778           Mary Ann Campo         40,000         0         0         40,000           Rice, Michels & Johnson         119,964         0         0         119,964           Northeast Metro 916 Intermediate School         11,292         0         0         11,292           Ewald Consulting Group         11,292         0         0         11,292           Olmsted County         0         30,978         827         31,805           Osseo ISD # 279         33,000         0         0         33,000         0         33,000					
Minneapolis Park and Recreation Board         Mary Ann Campo       40,000       0       0       40,000         Rice, Michels & Johnson       119,964       0       0       119,964         Northeast Metro 916 Intermediate School       11,292       0       0       11,292         Ewald Consulting Group       11,292       0       0       11,292         Olmsted County       0       30,978       827       31,805         Osseo ISD # 279       030,00       0       0       33,000	James Gradiwoi				
Mary Ann Campo       40,000       0       0       40,000         Rice, Michels & Johnson       119,964       0       0       119,964         Northeast Metro 916 Intermediate School       11,292       0       0       11,292         Ewald Consulting Group       11,292       0       0       11,292         Olmsted County       0       30,978       827       31,805         Osseo ISD # 279       0       0       0       33,000       0       0       33,000		29,150	96,808	5,820	131,778
Rice, Michels & Johnson       119,964       0       0       119,964         Northeast Metro 916 Intermediate School       11,292       0       0       11,292         Ewald Consulting Group       11,292       0       0       11,292         Olmsted County       0       30,978       827       31,805         Osseo ISD # 279       0       0       0       33,000       0       0       33,000	-	10,000	0		40.000
IS9,964         0         0         159,964           Northeast Metro 916 Intermediate School         11,292         0         0         11,292           Ewald Consulting Group         11,292         0         0         11,292           Olmsted County         0         30,978         827         31,805           Osseo ISD # 279         0         0         0         33,000	• •				
Northeast Metro 916 Intermediate School         11,292         0         0         11,292           Ewald Consulting Group         11,292         0         0         11,292           Olmsted County         0         30,978         827         31,805           Amy Caucutt         0         30,978         827         31,805           Osseo ISD # 279         0         0         0         33,000	Rice, Michels & Johnson				
Ewald Consulting Group       11,292       0       0       11,292         11,292       0       0       11,292       0       0       11,292         Olmsted County       0       30,978       827       31,805       31,805         Osseo ISD # 279       0       0       0       0       33,000       0       0       33,000		159,964	0	0	159,964
11,292         0         0         11,292           Olmsted County         Amy Caucutt         0         30,978         827         31,805           O         30,978         827         31,805         31,805           Osseo ISD # 279         0         0         0         33,000					
Olmsted County       0       30,978       827       31,805         Amy Caucutt       0       30,978       827       31,805         Osseo ISD # 279       0       0       0       33,000         Government & Enterprise Services       33,000       0       0       33,000	Ewald Consulting Group				
Amy Caucutt     0     30,978     827     31,805       0     30,978     827     31,805       Osseo ISD # 279     0     0     0       Government & Enterprise Services     33,000     0     0		11,292	0	0	11,292
0         30,978         827         31,805           Osseo ISD # 279         0         0         0         33,000           Government & Enterprise Services         33,000         0         0         33,000	-				
Osseo ISD # 279         33,000         0         0         33,000	Amy Caucutt	0	30,978	827	31,805
Government & Enterprise Services         33,000         0         0         33,000		0	30,978		31,805
	Osseo ISD # 279				
33,000 0 0 33,000	Government & Enterprise Services	33,000	0	0	33,000
		33,000	0	0	33,000

Name of Entity	Amount of Contract &	Salary & Benefits Related to	Employee Expenses Related to	Total Lobbying
Contract or Employee Lobbyists	Expenses	Lobbying	Lobbying	Expenditures
Ramsey County				
Nick Riley	0	61,886	3,180	65,066
Theresa Speiker	0	43,547	3,780	47,327
	0	105,433	6,960	112,393
Rochester ISD # 535				
Capital Gains, Inc.	30,000	0	0	30,000
	30,000	0	0	30,000
Scott County	,			,
John Boland	48,000	0	0	48,000
	48,000	0	0	48,000
Sherburne County	10,000	Ū	Ū	10,000
Kathleen Heaney	1,504	0	0	1,504
Ratheen freakcy	1,504	0	<u> </u>	1,504
St. Louis County	1,504	U	U	1,504
Jeff Van Wychen	3,150	0	0	3,150
Craig Associates	13,500	0 0	0	13,500
Lockridge, Grindahl, Nauen & Holstein	45,000	0	0	45,000
John Ongaro	45,000	75,176	0	80,776
John Ongalo	61,650	75,176	5,600	
St. Paul ISD # 625	01,030	/3,1/0	5,600	142,426
	17 450	0		17 450
Linda Sandvig	17,450	0	0	17,450
Mary Gilbert	73,203	0	0	73,203
	90,653	0	0	90,653
Washington County	20.000	0		20.000
John Kaul	39,000	0	<u> </u>	39,000
	39,000	0	0	39,000
Total	2,312,397	1,069,789	41,686	3,423,872

Name of Entity Name of Employee	Annual Salary & Benefits	Percent of Time Spent Lobbying	Salary & Benefits Related to Lobbying	Expenses Related to Lobbying	Total Employee Lobbying Expenditures
Anoka County				• •	
Steve Novak	107,217	12.50%	13,402	0	13,402
Lona Schreiber	79,401	55.00%	43,671	5,284	48,955
	186,618		57,073	5,284	62,357
Anoka County Regional Railroad Authority					
Steve Novak	107,217	42.50%	45,567	520	46,087
	107,217		45,567	520	46,087
City of Minneapolis			*		,
William Barnhart	98,602	75.00%	73,952	0	73,952
Andrea Hart-Kajer	101,110	45.00%	45,499	1,176	46,675
Patty Holm	65,590	35.00%	22,957	0	22,957
Karen Lowery-Wagner	84,391	75.00%	63,293	610	63,903
, C	349,693		205,701	1,786	207,487
City of St. Paul	,		,	,	,
Michael Campell	60,007	60.00%	36,004	0	36,004
I II I II I	60,007		36,004	0	36,004
Dakota County	00,007		• •,• • •	Ũ	• •,• • •
Margaret Schreiner	68,576	26.00%	17,830	1,250	19,080
ina galet Sementer	68,576	20.0070	17,830	1,250	19,080
Duluth ISD # 709	00,570		17,000	1,250	19,000
Ronald Soberg	90,088	50.00%	45,044	10,771	55,815
Konald Soberg	90,088	50.0070	45,044	10,771	55,815
Harris Court	90,088		45,044	10,771	55,015
Hennepin County	105 226	50.000/	52 (19	707	52 415
Mary Davidson	105,236	50.00% 75.00%	52,618	797 712	53,415
Jan Harrington Margaret Rehder	70,235 46,659	75.00% 25.00%	52,676 11,665	471	53,388 12,136
Margaret Kender	222,130	23.00%			
	222,130		116,959	1,980	118,939
Metropolitan Airports Commission David Dombrowski	126 215	25.000/	17 (75	251	47.026
Mitchell Kilian	136,215	35.00% 50.00%	47,675	251	47,926
Milchen Killan	90,678	50.00%	45,339	637	45,976
	226,893		93,014	888	93,902
Metropolitan Council	1 40 470	75.000/	105 254	0	105.254
Kim Isenberg	140,472	75.00%	105,354	0	105,354
Mike Kuehn	77,697	50.00%	38,849	0	38,849
	218,169		144,203	0	144,203
Minneapolis ISD # 1S	06.000	100.000/	06.000	5 000	100 (00
James Grathwol	96,808	100.00%	96,808	5,820	102,628
	96,808		96,808	5,820	102,628
Olmsted County			<b>4</b> • • = •		
Amy Caucutt	61,956	50.00%	30,978	827	31,805
	61,956		30,978	827	31,805

Name of Entity Name of Employee	Annual Salary & Benefits	Percent of Time Spent Lobbying	Salary & Benefits Related to Lobbying	Expenses Related to Lobbying	Total Employee Lobbying Expenditures
Ramsey County					
Nick Riley	88,408	70.00%	61,886	3,180	65,066
Theresa Speiker	108,868	40.00%	43,547	3,780	47,327
	197,276		105,433	6,960	112,393
St. Louis County					
John Ongaro	100,234	75.00%	75,176	5,600	80,776
	100,234		75,176	5,600	80,776
Total	1,985,665		1,069,789	41,686	1,111,475

Name of Entity	Total Lobbying	
Contract Lobbyists	Expenditures	
A Chance to Grow	r	
Capital Hill Associates	13,758	
- up	13,758	
Anoka County	- )	
Maureen W. Bellis	38,257	
Ronald A. Jerich & Associates	39,109	
	77,366	
Anoka County Regional Railroad Authority		
Government & Enterprise Services	41,000	
Messerli & Kramer, Pa	80,783	
	121,783	
Anoka-Hennepin ISD # 11		
Brad Lundell	23,328	
Ronald A. Jerich & Associates	40,000	
	63,328	
Benton County	10.777	
Capitol Connections	18,656	
	18,656	
City of Bayport	9.742	
Legislative Associates, Inc.	8,742	
	8,742	
City of Bloomington	20.827	
Messerli & Kramer	29,837	
	29,837	
City of Breckenridge Flaherty & Hood	1,855	
Finierty & filod	1,855	
	1,035	
City of Brooklyn Park Kelm & Associates	60,000	
Kenn & Associates	60,000	
City of Drum anilla	00,000	
City of Burnsville Kennedy & Graven	1,471	
	1,471	
City of Coon Rapids	1,1/1	
Government & Enterprise Services	24,000	
	24,000	
City of Dayton	_ ,,,,,	
Legislative Associates, Inc.	6,600	
	6,600	
City of Dilworth	- /	
Flaherty & Hood	1,591	
-	1,591	
City of Duluth	·	
Fryberger, Buchanan, Smith, & Sanford	41,452	
	41,452	

Name of Entity Contract Lobbyists	Total Lobbying Expenditures	
City of Eagan		
North State Advisors & Associates, Inc.	20,000	
	20,000	
City of East Grand Forks		
Flaherty & Hood	4,506	
	4,506	
City of Fridley	,	
Government & Enterprises Services	36,000	
1	36,000	
City of Granite Falls		
Karen Novak	5,000	
	5,000	
	3,000	
City of Hermantown Messerli & Kramer	12 500	
Messeni & Klainer	12,500	
	12,500	
City of Hibbing	2 000	
Ronald A. Jerich & Associates	3,000	
	3,000	
City of Luverne		
Flaherty & Hood	42,349	
	42,349	
City of Mendota Heights		
Fagre & Benson	711	
	711	
City of Minneapolis		
North State Advisors & Associates, Inc.	31,000	
Ramsey County	3,100	
Rider, Bennett, Eagan, & Arundel	15,500	
	49,600	
City of Moorhead	19,000	
Flaherty & Hood	34,161	
	34,161	
	54,101	
City of Oak Park Heights Legislative Associates, Inc.	3,356	
Legislative Associates, nic.		
	3,356	
City of Osseo	7 (04	
Kennedy & Graven	7,684	
	7,684	
City of Proctor		
Cathedral Hill Strategies	16,800	
	16,800	
City of Richfield		
Kennedy & Graven	71,382	
Lockridge, Grindahl, Nauen & Holstein	34,704	

Name of Entity	Total Lobbying
Contract Lobbyists	Expenditures
The Rotunda Group	10,000
The Rolunda Group	116,086
City of Rochester	110,000
Dunlap & Seeger (Sandy Keith)	22,588
John Wade	23,031
	45,619
City of Savage	,
Flaherty & Hood	41,948
	41,948
City of Shakopee	
Kennedy & Graven	7,526
	7,526
City of Shorewood	
Larkin, Hoffman, Daly & Lindgren	29,356
	29,356
City of St. Cloud	
Flaherty & Hood	5,660
	5,660
City of St. Louis Park	
Kennedy & Graven	32,921
	32,921
City of St. Paul	
Jeff Van Wychen	2,400
Lockridge, Grindahl, Nauen & Holstein	45,000
The Rotunda Group	30,000
	77,400
City of Stillwater	
Demay & Associates	59,063
Legislative Associates, Inc.	50,180
Ted Thompson	1,663
	110,906
City of Waite Park	1.405
St. Cloud Area Planning Organization	1,497
	1,497
Dakota County	74.104
Capital Hill Consultants, Inc.	74,184
	74,184
Goodhue County	7,500
Dean K. Moe	7,500
	7,500
Hennepin County	25.000
Chestnut & Camronne	25,000
Jeff Van Wychen	3,150
Lockridge, Grindahl, Nauen & Holstein	50,000
Rice, Michels & Johnson	30,000

Name of Entity	Total Lobbying
Contract Lobbyists	Expenditures
Richard Ginsberg	15,000
William Schreiber	20,000
w man seneroer	<u> </u>
	145,150
Intermediate District 287 Ewald Consulting Group	11,292
Ewald Consulting Oroup	
	11,292
Intermediate School District 917	11.550
Ewald Consulting Group	11,550
	11,550
Itasca County	10 500
Tk & Associates	13,500
	13,500
Koochiching County	
Flaherty & Hood	23,962
	23,962
Lyon County	
Joel Carlson	33,594
	33,594
Marshall County	
Lindquist & Vennum	31,252
Rinke-Noonan	3,175
	34,427
Metropolitan Airports Commission	,
Faegre & Benson	35,000
Mcgran, Shea, Franzen, Carnival	45,000
	80,000
Metropolitan Council	00,000
Cathedral Hill Strategies	30,000
Mary Ann Campo	40,000
Mary Ann Campo	70,000
	70,000
Metropolitan Mosquito Control District Spano & Janecek	26,000
Spano & Jancek	
	26,000
Metropolitan Sports Facilities Commission	24,000
Garcia & Associates	24,000
Mcgran, Shea, Franzen, Carnival	80,000
	104,000
Minneapolis ISD # 18	2.150
Jeff Van Wychen	3,150
Josh Downham	26,000
	29,150
Minneapolis Park and Recreation Board	
Mary Ann Campo	40,000
Rice, Michels & Johnson	119,964
	159,964

Name of Entity Contract Lobbyists	Total Lobbying Expenditures	
Northeast Metro 916 Intermediate School		
Ewald Consulting Group	11,292	
	11,292	
Osseo ISD # 279		
Government & Enterprise Services	33,000	
	33,000	
Rochester ISD # 535		
Capital Gains, Inc.	30,000	
-	30,000	
Scott County	,	
John Boland	48,000	
	48,000	
Sherburne County	- )	
Kathleen Heaney	1,504	
2	1,504	
St. Louis County	-,	
Craig Associates	13,500	
Jeff Van Wychen	3,150	
Lockridge, Grindahl, Nauen & Holstein	45,000	
	61,650	
St. Paul ISD # 625	01,000	
Linda Sandvig	17,450	
Mary Gilbert	73,203	
	90,653	
Washington County	20,050	
John Kaul	39,000	
John Kuur	39,000	
	57,000	
Total	2,312,397	
	, ,	

		Proportion	
Name of Entity	Total	of Dues	Total Dues
Association Name	Dues Paid	Used for Lobbying	Used for Lobbying
A.C.G.C ISD # 2396			
Minnesota School Boards Association	2,271	12.69%	288
	2,271		288
Ada-Borup ISD # 2854	1 (0.1	<b>01</b> 000/	2.52
Minnesota Rural Education Association	1,604	21.99%	353
Minnesota School Boards Association	<u>1,678</u> <b>3,282</b>	12.69%	213 566
Adrian ISD # 511	5,202		300
Minnesota Rural Education Association	1,738	21.99%	382
Minnesota School Boards Association	1,833	12.69%	233
	3,571		615
Aitkin County	2 400	02 220/	2 000
Arrowhead Counties Association Association Of Minnesota Counties	2,400 6,398	83.33% 11.45%	2,000 733
Minnesota Rural Counties Caucus	2,000	50.00%	1,000
Miniesour Rurur Countres Caucas	10,798	20.0070	3,733
Aitkin ISD # 1	10,170		-,
Minnesota School Boards Association	2,678	12.69%	340
Range Association Of Municipalities And Schools	1,250	24.00%	300
	3,928		640
Aitkin SWCD Mn Association Of Soil And Water Conservation Districts	1,903	5.40%	103
Will Association of Son And Water Conservation Districts	1,903	5.4070	103
Albany ISD # 745	1,700		100
Minnesota Rural Education Association	2,375	21.99%	522
Minnesota School Boards Association	2,948	12.69%	374
	5,323		896
Albert Lea ISD # 241			
Minnesota School Boards Association	4,838	12.69%	614
Schools For Equity In Education	3,582	42.74%	1,531
Albert Lea Township	8,420		2,145
League Of Minnesota Cities	651	10.05%	65
League Of Winnesota Cities	<u> </u>	10.0370	<u>65</u>
Alden-Gonger ISD # 242	001		05
Minnesota School Boards Association	1,511	12.69%	192
	1,511		192
Alexandria ISD # 206			
Minnesota Rural Education Association	2,375	21.99%	522
Minnesota School Boards Association	5,040	12.69%	640
Schools For Equity In Education	3,794	42.74%	1,622
Alexandria Lake Area SSD	11,209		2,783
League Of Minnesota Cities	1,074	10.05%	108
	1,071	10.0070	100

Name of Entity	Total Dues	Proportion of Dues Used for	Total Dues Used for
Association Name	Paid	Lobbying	Lobbying
Minnesota Environmental Science And Economic Review Board	4,010	1.60%	64
	5,084		172
Annandale ISD # 876		10 (00)	410
Minnesota School Boards Association	3,254 1,883	12.69% 42.74%	413 805
Schools For Equity In Education	5,137	42.7470	1,218
Anoka Conservation District	3,137		1,210
League Of Minnesota Cities	1,074	10.05%	108
	1,074	10.0270	108
Anoka County			
Association Of Minnesota Counties	34,412	11.45%	3,940
Metropolitan Inter-County Association	75,108	33.00%	24,786
North Metro Crossing Coalition	10,000	69.58%	6,958
North Metro Highway 10 Corridor Coalition	10,000	58.91%	5,891
	129,520		41,575
Anoka SWCD	<b>2</b> 100	5 400/	110
Mn Association Of Soil And Water Conservation Districts	2,180	5.40%	118
A	2,180		118
Anoka-Hennepin ISD # 11	0.004	12 (00/	1.000
Minnesota School Boards Association Schools For Equity In Education	9,664 15,729	12.69% 42.74%	1,226 6,723
Schools For Equity III Education	25,393	42.7470	<u> </u>
Arbo Township	23,070		7,979
Range Association Of Municipalities And Schools	350	24.00%	84
Range Association of Municipanties And Schools	350	21.0070	84
Ashby ISD # 261	••••		01
Minnesota School Boards Association	1,365	12.69%	173
	1,365		173
Austin ISD # 492			
Minnesota School Boards Association	5,031	12.69%	638
	5,031		638
B.O.L.D. ISD # 2534			
Minnesota Rural Education Association	1,975	21.99%	434
Minnesota School Boards Association	2,257	12.69%	286
	4,232		721
Badger ISD # 676	1 225	01.000/	2.00
Minnesota Rural Education Association	1,225	21.99%	269
Minnesota School Boards Association	<u>1,184</u> <b>2,409</b>	12.69%	<u>150</u> <b>420</b>
Bagley ISD # 162	2,707		720
Minnesota Rural Education Association	2,260	21.99%	497
	2,200	L1.JJ/0	T/1
Minnesota School Boards Association	2,399	12.69%	304

	Total	Proportion of Dues	Total Dues
Name of Entity Association Name	Dues Paid	Used for	Used for
	1 alu	Lobbying	Lobbying
Balaton ISD # 411	1 1 2 1	12 (00/	144
Minnesota School Boards Association	<u>1,131</u> <b>1,131</b>	12.69%	<u>144</u> 144
Barnesville ISD # 146	1,131		144
Minnesota Rural Education Association	1,865	21.99%	410
Minnesota School Boards Association	1,943	12.69%	247
Williesota School Bourds Association	3,808	12.0770	657
Barnum ISD # 91	-,		
Consortium For Legislation For Lake Superior Schools	1,249	50.30%	628
Minnesota School Boards Association	1,810	12.69%	230
Schools For Equity In Education	1,189	42.74%	508
	4,248		1,366
Battle Lake ISD # 542			
Minnesota Rural Education Association	1,593	21.99%	350
Minnesota School Boards Association	1,650	12.69%	209
	3,243		560
Becker County	0.600	11 450/	1 10 4
Association Of Minnesota Counties	9,639	11.45%	1,104
	9,639		1,104
Becker ISD # 726	2 2 2 2	12 (00/	400
Minnesota School Boards Association	<u>3,333</u> <b>3,333</b>	12.69%	<u>423</u> <b>423</b>
Becker SWCD	5,555		423
Mn Association Of Soil And Water Conservation Districts	2,180	5.40%	118
will Association of Son And Water Conservation Districts	2,180	5.4070	118
Belgrade Township	<b>_</b> ,100		110
Highway 14 Partnership	55	54.80%	30
	55	•	30
Belgrade-Brooten-Elrosa ISD # 2364			
Minnesota Rural Education Association	1,965	21.99%	432
Minnesota School Boards Association	2,092	12.69%	265
	4,057		698
Belle Plaine ISD # 716			
Minnesota School Boards Association	2,428	12.69%	308
	2,428		308
Bellingham ISD # 371			
Minnesota School Boards Association	932	12.69%	118
Beltrami County	932		118
Association Of Minnesota Counties	10,605	11.45%	1,214
Minnesota Rural Counties Caucus	2,000	50.00%	1,000
	12,605		2,214

Name of Entity Association Name	Total Dues Paid	Proportion of Dues Used for Lobbying	Total Dues Used for Lobbying
Beltrami SWCD		• •	
Mn Association Of Soil And Water Conservation Districts	2,180 2,180	5.40%	118 <b>118</b>
Bemidji ISD # 31	2,100		110
Minnesota School Boards Association	5,806	12.69%	737 737
	5,806		737
Benson ISD # 777	2 2 ( 1	21 000/	510
Minnesota Rural Education Association Minnesota School Boards Association	2,361 2,513	21.99% 12.69%	519 319
Winnesota School Doards Association	4,874	12.0770	838
Benton County	,		
Association Of Minnesota Counties	10,226	11.45%	<u>1,171</u> <b>1,171</b>
	10,226		1,171
Benton SWCD Mn Association Of Soil And Water Conservation Districts	2,180	5.40%	118
Mil Association Of Son And Water Conservation Districts	2,180	3.4070	<u> </u>
Bertha-Hewitt ISD # 786	_,,		
Minnesota Rural Education Association	1,565	21.99%	344
Minnesota School Boards Association	1,621	12.69%	206
	3,186		550
Big Lake ISD # 727 Minnesota School Boards Association	2 620	12.69%	461
Schools For Equity In Education	3,629 2,210	42.74%	461 944
Schools I of Equity III Education	5,839	74.7770	1,405
Big Stone County	,		,
Association Of Minnesota Counties	3,588	11.45%	411
	3,588		411
Big Stone SWCD Mn Association Of Soil And Water Conservation Districts	1,780	5.40%	96
Will Association Of Son And Water Conservation Districts	1,780	5.4070	<u> </u>
Blackduck ISD # 32	,		
Minnesota Rural Education Association	1,929	21.99%	424
Minnesota School Boards Association	2,135	12.69%	271
	4,064		695
Blooming Grove Township Highway 14 Partnership	55	51 200/	20
Highway 14 Partnership	<u>55</u> 55	54.80%	<u>30</u> <b>30</b>
Blooming Prairie ISD # 756	55		
Minnesota Rural Education Association	1,994	21.99%	438
Minnesota School Boards Association	2,079	12.69%	264
Blasserie store ISD # 271	4,073		702
Bloomington ISD # 271 Association Of Metropolitan School Districts	12,145	30.00%	3,644
	12,110	20.0070	2,011

		Proportion	
Name of Entity	Total	of Dues	<b>Total Dues</b>
•	Dues	Used for	Used for
Association Name	Paid	Lobbying	Lobbying
Minnesota School Boards Association	8,087	12.69%	1,026
	20,232		4,670
Blue Earth Area ISD # 2860			
Minnesota Rural Education Association	2,375	21.99%	522
Minnesota School Boards Association	2,879	12.69%	365
	5,254		888
Blue Earth County	14217	11 450/	1 (20
Association Of Minnesota Counties Highway 14 Partnership	14,317 1,000	11.45% 54.80%	1,639 548
Metropolitan Inter-County Association	1,000	34.80%	4,803
Minnesota Counties Utility Coalition	1,127	100.00%	1,127
Thinksow counter counter	31,000	100.0070	8,118
Blue Earth SWCD	,		,
Mn Association Of Soil And Water Conservation Districts	2,180	5.40%	118
	2,180		118
Bois De Sioux Watershed District			
League Of Minnesota Cities	1,074	10.05%	108
Minnesota Association Of Watershed Districts	2,000	22.60%	452
	3,074		560
Braham ISD # 314			
Minnesota School Boards Association	2,236	12.69%	284
Schools For Equity In Education	1,480	42.74%	632
	3,716		916
Brainerd ISD # 181	0.075	21.000/	522
Minnesota Rural Education Association Minnesota School Boards Association	2,375 6,808	21.99% 12.69%	522 864
Schools For Equity In Education	6,324	42.74%	2,703
Schools I of Equity in Education	15,507	42.7470	4,089
Brainerd Public Utilities	10,007		1,005
Minnesota Environmental Science And Economic Review Board	2,104	1.60%	34
	2,104		34
Brandon ISD # 207	,		
Minnesota School Boards Association	1,373	12.69%	174
	1,373		<u>174</u> <b>174</b>
Breckenridge ISD # 846			
Minnesota Rural Education Association	2,019	21.99%	444
Minnesota School Boards Association	2,187	12.69%	278
	4,206		722
Breitung Township			
League Of Minnesota Cities	550	10.05%	<u>55</u> <b>55</b>
D	550		22
Brewster ISD # 513	1 075	21.000/	200
Minnesota Rural Education Association	1,275	21.99%	280

		Proportion	
	Total	of Dues	<b>Total Dues</b>
Name of Entity	Dues	Used for	Used for
Association Name	Paid	Lobbying	Lobbying
Minnesota School Boards Association	1,112	12.69%	141
	2,387		421
Brooklyn Center ISD # 286			
Association Of Metropolitan School Districts	6,527	30.00%	1,958
Minnesota School Boards Association	3,028	12.69%	384
	9,555		2,342
Browerville ISD # 787			
Minnesota Rural Education Association	1,590	21.99%	350
Minnesota School Boards Association	1,609	12.69%	204
	3,199		554
Brown County			
Association Of Minnesota Counties	9,231	11.45%	1,057
Highway 14 Partnership	1,000	54.80%	548
	10,231		1,605
Brown SWCD			
Mn Association Of Soil And Water Conservation Districts	2,130	5.40%	115
	2,130		115
Brown's Creek Watershed District	,		
League Of Minnesota Cities	1,074	10.05%	108
Minnesota Association Of Watershed Districts	2,000	22.60%	452
	3,074		560
Brown's Valley ISD # 801	,		
Minnesota School Boards Association	1,000	12.69%	127
	1,000		127
Buffalo Creek Watershed District	)		
Minnesota Association Of Watershed Districts	2,000	22.60%	452
	2,000	22.0070	452
Buffalo ISD # 877	_,		
Minnesota School Boards Association	5,351	12.69%	679
Schools For Equity In Education	4,274	42.74%	1,827
Schools for Equity in Education	9,625	12.7170	2,506
Buffalo Lake-Hector ISD # 2159	,,,,,,,,,,,,,,,,,,,,,,,,,,,,,,,,,,,,,,,		_,000
Minnesota Rural Education Association	1,703	21.99%	374
Minnesota School Boards Association	1,774	12.69%	225
	3,477	12.0770	600
Buffalo-Red River Watershed District	0,177		000
Minnesota Association Of Watershed Districts	2,000	22.60%	452
Winnesota Association of Watershed Districts	2,000	22.0070	452
Burnsville ISD # 191	2,000		754
Association Of Metropolitan School Districts	12,424	30.00%	3,727
Minnesota School Boards Association	8,231	12.69%	1,045
	20,655	12.07/0	4,772
	20,033		4,//2

	Total	Proportion of Dues	
Name of Entity	Dues	Used for	Total Dues Used for
Association Name	Paid		
Butterfield ISD # 836			
Minnesota School Boards Association	1,157	12.69%	147
	1,157		147
Byron ISD # 531	0.514	10 (00)	2.1.1
Minnesota School Boards Association	2,714	12.69%	344
Schools For Equity In Education	<u>1,605</u> <b>4,319</b>	42.74%	<u>686</u> 1,030
Caledonia ISD # 299	4,319		1,030
Minnesota Rural Education Association	2,220	21.99%	488
Minnesota School Boards Association	2,275	12.69%	289
	4,495		777
Cambridge-Isanti ISD # 911			
Minnesota School Boards Association	5,409	12.69%	686
Schools For Equity In Education	4,191	42.74%	1,791
Comptell Tintal ISD # 952	9,600		2,478
Campbell-Tintah ISD # 852 Minnesota School Boards Association	1,106	12.69%	140
Minnesota School Doards Association	1,100	12.09/0	<u>140</u> 140
Canby ISD # 891	1,100		110
Minnesota Rural Education Association	1,827	21.99%	402
Minnesota School Boards Association	1,919	12.69%	244
	3,746		645
Cannon Falls ISD # 252			
Minnesota School Boards Association	2,842	12.69%	361
Capital Region Watershed District	2,842		361
Minnesota Association Of Watershed Districts	2,000	22.60%	452
Williesold Association of Watershed Districts	2,000	22.0070	452
Carlton County	)		_
Arrowhead Counties Association	2,400	83.33%	2,000
Association Of Minnesota Counties	9,510	11.45%	1,089
	11,910		3,089
Carlton ISD # 93	1 200	50.000/	(52)
Consortium For Legislation For Lake Superior Schools Minnesota School Boards Association	1,298	50.30% 12.69%	653 247
Schools For Equity In Education	1,945 1,220	42.74%	521
Schools I of Equity in Education	4,463	42.7470	1,421
Carlton SWCD	)		,
Mn Association Of Soil And Water Conservation Districts	2,180	5.40%	118
	2,180		118
Carnelian-Marine Watershed District			
League Of Minnesota Cities	1,074	10.05%	108
Minnesota Association Of Watershed Districts	1,254	22.60%	283
	2,328		391

Name of EntityTotal Dues Association NameTotal Du Used for LobbyingCarver CountyAssociation Of Minnesota Counties15,982Metropolitan Inter-County Association16,16033,00%5,333Metropolitan Inter-County Association32,142The Association Of Soil And Water Conservation Districts2,180Mn Association Of Minnesota Counties2,180Mn Association Of Minnesota Counties9,967Mn Association Of Minnesota Counties9,967Association Of Minnesota Counties9,967Minnesota School Boards Association2,391Cass SWCD1,543Minnesota Chool Boards Association1,501Minnesota Chool Boards Association1,501Minnesota School Boards Association1,50121.99%333Minnesota School Boards Association1,50121.99%23,91Cedar Mountain ISD # 275412,69%Minnesota School Boards Association1,50121.99%333Minnesota School Boards Association1,50121.99%333Minnesota School Boards Association2,435Minnesota School Board
Association Name         Dues Paid         Used for Lobbying         Used for Lobbying         Used for Lobbying           Carver County Association Of Minnesota Counties         15,982         11.45%         1,830           Metropolitan Inter-County Association         16,160         33.00%         5,333           Carver SWCD         32,142         7,163           Mn Association Of Soil And Water Conservation Districts         2,180         5.40%         113           Cass County         2,180         5.40%         114           Association Of Minnesota Counties         9,967         11.45%         1,144           Cass Cass County         2,391         300         300           Cass Lake ISD # 115         9,967         1,141           Minnesota School Boards Association         2,391         300           Cass SWCD         1,843         5.40%         100           Minnesota Rural Education Association         1,501         21.99%         333           Minnesota School Boards Association         2,435         12.69%         100           Centennial ISD # 12         2,999         520         520%           Minnesota School Boards Association         2,435         300         2,577           Minnesota School Boards Association </th
Carver County         15,982         11,45%         1,830           Metropolitan Inter-County Association         16,160         33.00%         5,333           Metropolitan Inter-County Association         16,160         33.00%         5,333           Carver SWCD         32,142         7,163           Mn Association Of Soil And Water Conservation Districts         2,180         114           Cass County         2,180         114           Association Of Minnesota Counties         9,967         11,45%         1,144           Cass County         2,391         12,69%         300           Minnesota School Boards Association         2,391         12,69%         300           Cass SWCD         0         1,843         5,40%         100           Minnesota Rural Education Association         1,501         21,99%         303           Cedar Mountain ISD # 2754         1,843         5,40%         100           Minnesota School Boards Association         1,501         21,99%         303           Minnesota School Boards Association         1,601         21,99%         303           Centennial ISD # 12         2,999         520           Minnesota School Boards Association         6,622         12,69%         840
Association Of Minnesota Counties       15,982       11.45%       1,830         Metropolitan Inter-County Association       16,160       33.00%       5,333         Carver SWCD       32,142       7,163         Mn Association Of Soil And Water Conservation Districts       2,180       118         Cass County       2,180       114         Association Of Minnesota Counties       9,967       11.45%       1,14         Cass County       9,967       11.45%       1,14         Cass Lake ISD # 115       112       300       300         Minnesota School Boards Association       2,391       12.69%       300         Cass SWCD       1,843       5.40%       100         Minnesota Rural Education Association       1,501       21.99%       333         Minnesota School Boards Association       1,501       21.99%       333         Minnesota School Boards Association       1,498       12.69%       199         Centennial ISD # 12       2,999       520         Minnesota School Boards Association       6,622       12.69%       844         Schools For Equity In Education       6,021       42.74%       2.57         Minnesota School Boards Association       2,435       300       300
Metropolitan Inter-County Association         16,160         33.00%         5.33           Carver SWCD         32,142         7,163           Mn Association Of Soil And Water Conservation Districts         2,180         118           Cass County         2,180         114           Association Of Minnesota Counties         9,967         11.45%         1,14           Cass Lake ISD # 115         9,967         1,141           Cass SWCD         2,391         303           Minnesota School Boards Association         2,391         302           Cass SWCD         1,843         5.40%         100           Minnesota Rural Education Association         1,501         21.99%         333           Minnesota School Boards Association         1,498         12.69%         100           Centennial ISD # 2754         2,999         520           Minnesota Rural Education Association         1,501         21.99%         333           Minnesota School Boards Association         6,622         12.69%         844           Schools For Equity In Education         6,622         12.69%         300           Central School Boards Association         2,435         12.69%         300           Cheasta ISD # 112         2,435 <t< td=""></t<>
32,142         7,163           Carver SWCD         2,180         5,40%         114           Mn Association Of Soil And Water Conservation Districts         2,180         118           Cass County         2,180         114           Association Of Minnesota Counties         9,967         11,45%         1,14           Cass Lake ISD # 115         9,967         11,45%         1,14           Cass Store         2,391         2,69%         300           Cass SWCD         1,843         5,40%         100           Mn Association Of Soil And Water Conservation Districts         1,843         5,40%         100           Cedar Mountain ISD # 2754         1,843         5,40%         100           Minnesota Rural Education Association         1,501         21,99%         330           Minnesota School Boards Association         1,602         2,999         520           Centennial ISD # 12         2,999         520         520           Minnesota School Boards Association         6,622         12,69%         840           Schools For Equity In Education         6,021         42,74%         2,577           Minnesota School Boards Association         2,435         12,69%         300           Central Schools
Carver SWCD         2,180         5.40%         113           Cass County         2,180         5.40%         118           Cass County         2,180         11.45%         1,14           Cass County         9,967         11.45%         1,14           Cass Lake ISD # 115         9,967         1,141         1,141           Cass SWCD         2,391         12.69%         307           Minnesota School Boards Association         2,391         303         303           Cass SWCD         1,843         5.40%         100           Mn Association Of Soil And Water Conservation Districts         1,843         5.40%         100           Cedar Mountain ISD # 2754         1,498         12.69%         330           Minnesota Rural Education Association         1,501         21.99%         330           Minnesota School Boards Association         1,498         12.69%         194           Minnesota School Boards Association         6,622         12.69%         844           Schools FOF Equity In Education         6,621         42.74%         2.577           Minnesota School Boards Association         2,435         300         3.414           Central Schools ISD #         12.69%         300 <t< td=""></t<>
Cass County         2,180         118           Association Of Minnesota Counties         9,967         11.45%         1,14           Cass Lake ISD # 115         9,967         1,141           Cass SwcD         2,391         303           Cass SwCD         1,843         5.40%         100           Cedar Mountain ISD # 2754         1,843         100           Minnesota School Boards Association         1,501         21.99%         333           Minnesota Rural Education Association         1,501         21.99%         333           Minnesota School Boards Association         1,498         12.69%         190           Centennial ISD # 12         2,999         520         520           Minnesota School Boards Association         6,622         12.69%         840           Schools For Equity In Education         2,435         12.69%         300           Minnesota School Boards Association         2,435         3.09         301           Central School ISD #         2,435         3.00         3.00%         2.892           Minnesota School Boards Association         2,435         3.00         3.414           Central School ISD #         2,435         3.00         3.844           Minnesota S
Cass County         9,967         11.45%         1,14           Association Of Minnesota Counties         9,967         11.45%         1,14           Cass Lake ISD # 115         9,967         1,141           Cass Lake ISD # 115         2,391         12.69%         300           Cass SWCD         2,391         306         306           Cass SWCD         1,843         5.40%         100           Min Association Of Soil And Water Conservation Districts         1,843         5.40%         100           Cedar Mountain ISD # 2754         1,501         21.99%         333           Minnesota Rural Education Association         1,501         21.99%         333           Minnesota School Boards Association         1,498         12.69%         190           Centennial ISD # 12         2,999         520           Minnesota School Boards Association         6,622         12.69%         844           Schools For Equity In Education         2,435         12.69%         300           Central School IS ISD #         12,643         3,414         30.00%         2,899           Minnesota School Boards Association         2,435         12.69%         300           Chaska ISD # 112         30.00%         2,899
Association Of Minnesota Counties       9,967       11.45%       1,14         Cass Lake ISD # 115       115       12.69%       300         Minnesota School Boards Association       2,391       12.69%       300         Cass SWCD       2,391       12.69%       300         Mn Association Of Soil And Water Conservation Districts       1,843       5.40%       100         Cedar Mountain ISD # 2754       1,501       21.99%       330         Minnesota Rural Education Association       1,501       21.99%       330         Minnesota School Boards Association       1,498       12.69%       190         Centennial ISD # 12       2,999       520         Minnesota School Boards Association       6,622       12.69%       844         Schools For Equity In Education       6,621       42.74%       2.573         Minnesota School Boards Association       2,435       12.69%       300         Minnesota School Boards Association       2,435       12.69%       300         Chaska ISD # 112       12       12       300%       2,897         Association Of Metropolitan School Districts       9,641       30.00%       2,897         Minnesota School Boards Association       2,658       12.69%       844
9,967         1,141           Cass Lake ISD # 115         2,391         12.69%         302           Minnesota School Boards Association         2,391         12.69%         302           Cass SWCD         2,391         303         303           Cass SWCD         1,843         5.40%         100           Min Association Of Soil And Water Conservation Districts         1,843         5.40%         100           Cedar Mountain ISD # 2754         1,843         100         333           Minnesota Rural Education Association         1,501         21.99%         333           Minnesota School Boards Association         1,498         12.69%         190           Centennial ISD # 12         2,999         520           Minnesota School Boards Association         6,622         12.69%         840           Schools For Equity In Education         6,621         42.74%         2.577           Minnesota School Boards Association         2,435         12.69%         309           Chaska ISD #         2         309         309           Chaska ISD # 112         2         309         309           Association Of Metropolitan School Districts         9,641         30.00%         2,897           Minnesot
Cass Lake ISD # 115         2,391         12.69%         302           Minnesota School Boards Association         2,391         12.69%         302           Cass SWCD         2,391         303         303           Cass SWCD         1,843         5.40%         100           Mn Association Of Soil And Water Conservation Districts         1,843         5.40%         100           Cedar Mountain ISD # 2754         1,643         100           Minnesota Rural Education Association         1,501         21.99%         333           Minnesota School Boards Association         1,498         12.69%         190           Minnesota School Boards Association         6,622         12.69%         840           Schools For Equity In Education         6,622         12.69%         840           Schools For Equity In Education         6,622         12.69%         840           Minnesota School Boards Association         2,435         12.69%         300           Minnesota School Boards Association         2,435         12.69%         300           Central Schools ISD #         2,435         12.69%         300           Minnesota School Boards Association         2,435         300           Chaska ISD # 112         2         3
Minnesota School Boards Association         2,391         12.69%         303           Cass SWCD         303           Mn Association Of Soil And Water Conservation Districts         1,843         5.40%         100           Cedar Mountain ISD # 2754         1,843         5.40%         100           Cedar Mountain ISD # 2754         1,501         21.99%         330           Minnesota Rural Education Association         1,501         21.99%         330           Minnesota School Boards Association         1,498         12.69%         190           Centennial ISD # 12         6         2,999         520           Minnesota School Boards Association         6,622         12.69%         840           Schools For Equity In Education         2,435         12.69%         309           Minnesota School Boards Association         2,435         12.69%         309           Central Schools ISD #         7         7         309           Minnesota School Boards Association         2,435         12.69%         309           Chaska ISD # 112         7         309         309         309           Chaska ISD # 112         7         309         309         309         309         309           Chaska ISD #
Cass SWCD         1,843         5.40%         100           Mn Association Of Soil And Water Conservation Districts         1,843         5.40%         100           Cedar Mountain ISD # 2754         1,843         100           Minnesota Rural Education Association         1,501         21.99%         330           Minnesota School Boards Association         1,498         12.69%         190           Centennial ISD # 12         2,999         520           Minnesota School Boards Association         6,622         12.69%         840           Schools For Equity In Education         6,021         42.74%         2,577           Minnesota School Boards Association         2,435         12.69%         309           Central Schools ISD #         2,435         12.69%         309           Chaska ISD # 112         2,435         30.00%         2,892           Minnesota School Boards Association         2,638         12.69%         849           Minnesota School Boards Association         2,435         12.69%         309           Chaska ISD # 112         30.00%         2,892         30.00%         2,892           Minnesota School Boards Association         6,658         12.69%         849           Minnesota School Boards Assoc
Cass SWCD         1,843         5.40%         100           Mn Association Of Soil And Water Conservation Districts         1,843         5.40%         100           Cedar Mountain ISD # 2754         1,843         100           Minnesota Rural Education Association         1,501         21.99%         330           Minnesota School Boards Association         1,498         12.69%         190           Centennial ISD # 12         2,999         520           Minnesota School Boards Association         6,622         12.69%         840           Schools For Equity In Education         6,021         42.74%         2,577           Minnesota School Boards Association         2,435         12.69%         309           Central Schools ISD #         2,435         12.69%         309           Chaska ISD # 112         2,435         30.00%         2,892           Minnesota School Boards Association         2,638         12.69%         849           Chaska ISD # 112         42.69%         30.00%         2,892           Minnesota School Boards Association         6,658         12.69%         849           Minnesota School Boards Association         2,435         30.00%         2,892           Minnesota School Boards Association         <
Mn Association Of Soil And Water Conservation Districts         1,843         5.40%         100           Ig843         100         1,843         100           Cedar Mountain ISD # 2754         1         100         100           Minnesota Rural Education Association         1,501         21.99%         330           Minnesota School Boards Association         1,498         12.69%         190           Centennial ISD # 12         2,999         520           Minnesota School Boards Association         6,622         12.69%         840           Schools For Equity In Education         6,622         12.69%         840           Central School Boards Association         2,435         12.69%         300           Minnesota School Boards Association         2,435         12.69%         300           Central Schools ISD #         U         U         U         300           Chaska ISD # 112         Z         30.00%         2,892         30.00%         2,892           Minnesota School Boards Association         6,658         12.69%         843           Chaska ISD # 112         Z         30.00%         2,892           Minnesota School Boards Association         6,658         12.69%         843           <
Image: 180 mark         100           Cedar Mountain ISD # 2754         1           Minnesota Rural Education Association         1,501         21.99%         333           Minnesota School Boards Association         1,498         12.69%         199           Centennial ISD # 12         2,999         520           Minnesota School Boards Association         6,622         12.69%         840           Schools For Equity In Education         6,021         42.74%         2,577           Minnesota School Boards Association         2,435         12.69%         840           Minnesota School Boards Association         2,435         12.69%         309           Central Schools ISD #         2         309         309           Minnesota School Boards Association         2,435         12.69%         309           Chaska ISD # 112         2         30.00%         2,892         309           Minnesota School Boards Association         6,658         12.69%         844           Minnesota School Boards Association         2,435         30.00%         2,892           Minnesota School Boards Association         6,658         12.69%         844           Minnesota School Boards Association         6,658         12.69%         844
Cedar Mountain ISD # 2754           Minnesota Rural Education Association         1,501         21.99%         330           Minnesota School Boards Association         1,498         12.69%         199           Centennial ISD # 12         2,999         520           Minnesota School Boards Association         6,622         12.69%         840           Schools For Equity In Education         6,021         42.74%         2,577           Minnesota School Boards Association         6,021         42.74%         2,577           Central Schools ISD #         12,643         3,414           Minnesota School Boards Association         2,435         12.69%         309           Chaska ISD # 112         2,435         12.69%         309           Chaska ISD # 112         30.00%         2,892         309           Minnesota School Boards Association         2,658         12.69%         844           Minnesota School Boards Association         2,435         30.00%         2,892           Minnesota School Boards Association         6,658         12.69%         844           Minnesota School Boards Association         6,658         12.69%         844
Minnesota Rural Education Association       1,501       21.99%       330         Minnesota School Boards Association       1,498       12.69%       190 <b>2,999 520 Centennial ISD # 12</b> 500         Minnesota School Boards Association       6,622       12.69%       840         Schools For Equity In Education       6,021       42.74%       2,577 <b>12,643 3,414</b> Central School Boards Association       2,435       12.69%       300         Minnesota School Boards Association       2,435       309       300         Chaska ISD #         300       300         Chaska ISD # 112        30.00%       2,897         Association Of Metropolitan School Districts       9,641       30.00%       2,897         Minnesota School Boards Association       6,658       12.69%       844         Chaska ISD # 112         30.00%       2,897         Minnesota School Boards Association       6,658       12.69%       844         Minnesota School Boards Association       6,658       12.69%       844
Minnesota School Boards Association       1,498       12.69%       190         Question       2,999       520         Centennial ISD # 12       3       2       3       3       4       3       3       4       4       3       3       4       <
2,999         520           Centennial ISD # 12
Centennial ISD # 12           Minnesota School Boards Association         6,622         12.69%         840           Schools For Equity In Education         6,021         42.74%         2,57           Image: Central Schools ISD #         Image: Central School Boards Association         3,414           Minnesota School Boards Association         2,435         12.69%         309           Central School Boards Association         2,435         12.69%         309           Chaska ISD # 112         Image: Central School Boards Association         9,641         30.00%         2,892           Minnesota School Boards Association         6,658         12.69%         844           Association Of Metropolitan School Districts         9,641         30.00%         2,892           Minnesota School Boards Association         6,658         12.69%         844
Schools For Equity In Education         6,021         42.74%         2,57           12,643         3,414           Central Schools ISD #         2,435         12.69%         309           Minnesota School Boards Association         2,435         12.69%         309           Chaska ISD # 112         2,643         30.00%         2,892           Minnesota School Boards Association         6,658         12.69%         849
12,643       3,414         Central Schools ISD #         Minnesota School Boards Association       2,435       12.69%       309         2,435       12.69%       309         Chaska ISD # 112         Association Of Metropolitan School Districts       9,641       30.00%       2,892         Minnesota School Boards Association       6,658       12.69%       843         Minnesota School Boards Association       3,737
Central Schools ISD #Minnesota School Boards Association2,43512.69%3092,43512.69%309Chaska ISD # 11230.00%2,892Minnesota School Boards Association6,65812.69%84916,2993,735
Minnesota School Boards Association         2,435         12.69%         309           2,435         2,435         309           Chaska ISD # 112         30.00%         2,892           Association Of Metropolitan School Districts         9,641         30.00%         2,892           Minnesota School Boards Association         6,658         12.69%         844           16,299         3,737
2,435309Chaska ISD # 112
Chaska ISD # 112Association Of Metropolitan School Districts9,64130.00%2,892Minnesota School Boards Association6,65812.69%84316,2993,732
Association Of Metropolitan School Districts9,64130.00%2,892Minnesota School Boards Association6,65812.69%84316,2993,732
Minnesota School Boards Association         6,658         12.69%         843           16,299         3,737
Minnesota Rural Education Association 2,075 21.99% 450
Minnesota School Boards Association2,07521.9776490Minnesota School Boards Association2,19812.69%279
4,273 735
<b>Chippewa County</b>
Association Of Minnesota Counties 5,589 11.45% 640
5,589 640
Chippewa SWCD
Mn Association Of Soil And Water Conservation Districts1,7805.40%901,78090
Chisago County
Association Of Minnesota Counties 12,193 11.45% 1,390
12,193 1,390

Name of Entity Association Name	Total Dues Paid	Proportion of Dues Used for Lobbying	Total Dues Used for Lobbying
Chisago Lakes Area ISD # 2144		200 × JB	Loosjing
Minnesota School Boards Association	4,579	12.69%	581
Schools For Equity In Education	3,240	42.74%	1,385
	7,819		1,966
Chisago SWCD			ŕ
Mn Association Of Soil And Water Conservation Districts	2,180	5.40%	118
	2,180		118
Chisholm ISD # 695			
Minnesota School Boards Association	2,193	12.69%	278
Range Association Of Municipalities And Schools	1,250	24.00%	300
	3,443		578
Chokio-Alberta ISD # 771			
Minnesota School Boards Association	1,238	12.69%	157
	1,238		<u> </u>
City of Ada			
League Of Minnesota Cities	1,240	10.05%	125
Minnesota Association Of Small Cities	528	100.00%	528
	1,768		652
City of Adams			
League Of Minnesota Cities	646	10.05%	65 <b>65</b>
	646		65
City of Adrian			
League Of Minnesota Cities	947	10.05%	<u>95</u> <b>95</b>
	947		95
City of Afton			
League Of Minnesota Cities	2,060	10.05%	207
	2,060		207
City of Aitkin			
League Of Minnesota Cities	1,467	10.05%	147
	1,467		147
City of Akeley			
League Of Minnesota Cities	377	10.05%	38
Minnesota Association Of Small Cities	202	100.00%	202 239
	579		239
City of Albany			
League Of Minnesota Cities	1,337	10.05%	134
Minnesota Association Of Small Cities	549	100.00%	549
City of Albert Lea	1,886		683
Coalition Of Greater Minnesota Cities	21,253	30.50%	6,482
League Of Minnesota Cities	10,425	10.05%	1,048
	31,678		7,530

	Total	Proportion	
Name of Entity	Dues	of Dues Used for	Total Dues Used for
Association Name	Paid		Lobbying
City of Alberta			
League Of Minnesota Cities	262	10.05%	<u>26</u> <b>26</b>
	262		26
City of Albertville	2 (02	10.050/	2(2
League Of Minnesota Cities	<u>2,603</u> <b>2,603</b>	10.05%	<u>262</u> 262
City of Alden	2,005		202
League Of Minnesota Cities	543	10.05%	55
Minnesota Association Of Small Cities	250	100.00%	250
	793	10010070	305
City of Aldrich			
League Of Minnesota Cities	262	10.05%	<u>26</u> <b>26</b>
	262		26
City of Alexandria			
Coalition Of Greater Minnesota Cities	11,845	30.50%	3,613
League Of Minnesota Cities	5,723	10.05%	575
	17,568		4,188
City of Alpha	2(2	10.050/	26
League Of Minnesota Cities	<u>262</u> <b>262</b>	10.05%	<u>26</u> <b>26</b>
City of Altura	202		20
League Of Minnesota Cities	380	10.05%	38
Minnesota Association Of Small Cities	193	100.00%	193
	573		231
City of Alvarado			
League Of Minnesota Cities	348	10.05%	35 <b>35</b>
	348		35
City of Amboy			
League Of Minnesota Cities	490	10.05%	49
	490		49
City of Andover	5.075	20 400/	1 70 4
Association Of Metropolitan Municipalities League Of Minnesota Cities	5,865 13,149	29.40%	1,724 1,321
League OI Minnesota Cities	<u> </u>	10.05%	<u> </u>
City of Annandale	17,014		5,040
League Of Minnesota Cities	1,953	10.05%	196
Minnesota Association Of Small Cities	782	100.00%	782
	2,735		978
City of Anoka			
Association Of Metropolitan Municipalities	4,962	29.40%	1,459
League Of Minnesota Cities	10,289	10.05%	1,034
North Metro Highway 10 Corridor Coalition	2,208	58.91%	1,301
North Metro Mayors Association	9,667	16.52%	1,597
	27,126		5,391

		Proportion	
Name of Entity	Total	of Dues	<b>Total Dues</b>
	Dues	Used for	Used for
Association Name	Paid	Lobbying	Lobbying
City of Apple Valley			
Association Of Metropolitan Municipalities	8,729	29.40%	2,566
League Of Minnesota Cities	18,700	10.05%	1,879
Municipal Legislative Commission	11,205	60.00%	6,723
Suburban Transit Association	8,997	60.00%	5,398
City of Applaton	47,631		16,567
City of Appleton League Of Minnesota Cities	2,082	10.05%	209
	2,082	10.0370	209
City of Arco	2,002		20)
League Of Minnesota Cities	262	10.05%	26
Lougue of Minnesota Offes	262	10.0270	<u>26</u> 26
City of Arden Hills			
Association Of Metropolitan Municipalities	3,044	29.40%	895
League Of Minnesota Cities	6,195	10.05%	623
North Metro I35W Corridor Coalition	6,909	5.93%	410
	16,148		1,927
City of Argyle			
League Of Minnesota Cities	546	10.05%	55
Minnesota Association Of Small Cities	<u> </u>	100.00%	<u>252</u> <b>307</b>
City of Arlington	/90		307
League Of Minnesota Cities	1,511	10.05%	152
Minnesota Association Of Small Cities	596	10.05 %	596
whilesour Association of Shah Chies	2,107	100.0070	748
City of Ashby			
League Of Minnesota Cities	418	10.05%	42
Minnesota Association Of Small Cities	217	100.00%	217
	635		259
City of Askov			
League Of Minnesota Cities	346	10.05%	35
Minnesota Association Of Small Cities	185	100.00%	185
	531		220
City of Atwater	020	10.050/	0.4
League Of Minnesota Cities	839 386	10.05% 100.00%	84 386
Minnesota Association Of Small Cities	1,225	100.00%	<u> </u>
City of Audubon	1,225		470
League Of Minnesota Cities	400	10.05%	40
Minnesota Association Of Small Cities	201	100.00%	201
	601		241
City of Aurora			
League Of Minnesota Cities	1,374	10.05%	138
	-		

		Proportion	
Name of Entity	Total	of Dues	<b>Total Dues</b>
Association Name	Dues	Used for	Used for
	Paid	Lobbying	Lobbying
Range Association Of Municipalities And Schools	700	24.00%	168
	2,074		306
City of Austin			
Coalition Of Greater Minnesota Cities	28,740	30.50%	8,766
League Of Minnesota Cities	12,189	10.05%	1,225
Minnesota Environmental Science And Economic Review Board	6,460	1.60%	103
	47,389		10,094
City of Avoca	2(2	10.050/	26
League Of Minnesota Cities	<u>262</u> 262	10.05%	<u>26</u> <b>26</b>
City of Ayon	202		20
City of Avon	052	10.050/	06
League Of Minnesota Cities	<u>952</u> 952	10.05%	<u>96</u> <b>96</b>
City of Babbitt	932		90
League Of Minnesota Cities	1,249	10.05%	126
Minnesota Association Of Small Cities	513	100.00%	513
Range Association Of Municipalities And Schools	700	24.00%	168
Runge Abboendion of Municipanties And Schools	2,462	21.0070	807
City of Backus	) -		
League Of Minnesota Cities	307	10.05%	31
Minnesota Association Of Small Cities	177	100.00%	177
	484		207
City of Badger			
League Of Minnesota Cities	417	10.05%	42
Minnesota Association Of Small Cities	214	100.00%	214
	631		256
City of Bagley	0.40		- <b>-</b>
League Of Minnesota Cities	948	10.05%	95
Minnesota Association Of Small Cities	476	100.00%	476
City of Dalatan	1,424		571
City of Balaton League Of Minnesota Cities	533	10.05%	54
Minnesota Association Of Small Cities	273	10.03%	273
Whilesota Association of Shian Cities	806	100.0070	<u> </u>
City of Barnesville	000		521
League Of Minnesota Cities	1,598	10.05%	161
	1,598	10.0270	161
City of Barnum	_,2,2		
League Of Minnesota Cities	455	10.05%	46
Minnesota Association Of Small Cities	229	100.00%	229
	684		275
City of Barrett			
League Of Minnesota Cities	337	10.05%	<u>34</u> <b>34</b>
	337		34

		Proportion	
Name of Entity	Total	of Dues	<b>Total Dues</b>
Association Name	Dues	Used for	Used for
Association manie	Paid	Lobbying	Lobbying
City of Barry			
League Of Minnesota Cities	262	10.05%	<u>26</u> <b>26</b>
	262		26
City of Battle Lake		10.050/	
League Of Minnesota Cities	567	10.05%	57
Minnesota Association Of Small Cities	<u>269</u> <b>836</b>	100.00%	<u>269</u> <b>326</b>
City of Baudette	030		520
League Of Minnesota Cities	857	10.05%	86
Minnesota Association Of Small Cities	409	10.03%	409
Whilesota Association of Shian effes	1,266	100.0070	405
City of Baxter	1,200		170
Coalition Of Greater Minnesota Cities	6,475	30.50%	1,975
League Of Minnesota Cities	3,873	10.05%	389
	10,348	1010070	2,364
City of Bayport	- )		)
Association Of Metropolitan Municipalities	1,116	29.40%	328
League Of Minnesota Cities	2,284	10.05%	230
	3,400		558
City of Beardsley			
League Of Minnesota Cities	273	10.05%	27
Minnesota Association Of Small Cities	164	100.00%	164
	437		192
City of Beaver Bay			
League Of Minnesota Cities	262	10.05%	26
Minnesota Association Of Small Cities	<u>138</u> <b>400</b>	100.00%	<u>138</u> <b>164</b>
City of Decume Creek	400		104
City of Beaver Creek	264	10.05%	27
League Of Minnesota Cities	<u> </u>	10.03%	<u> </u>
City of Becker	204		21
Coalition Of Utility Cities	40,170	37.74%	15,160
League Of Minnesota Cities	1,945	10.05%	19,100
	42,115	10.0570	15,356
City of Bejou	12,110		10,000
League Of Minnesota Cities	262	10.05%	26
Minnesota Association Of Small Cities	122	100.00%	122
	384		149
City of Belgrade			
League Of Minnesota Cities	611	10.05%	61
Minnesota Association Of Small Cities	273	100.00%	273
	884		334

	T ( )	Proportion	
Name of Entity	Total	of Dues	Total Dues
Association Name	Dues Paid	Used for Lobbying	Used for Lobbying
City of Belle Plaine		18	
League Of Minnesota Cities	2,719	10.05%	273
	2,719		273
City of Bellechester			
League Of Minnesota Cities	262	10.05%	26
Minnesota Association Of Small Cities	137	100.00%	137
	399		164
City of Bellingham		10.050/	24
League Of Minnesota Cities	262	10.05%	26
Minnesota Association Of Small Cities	<u>150</u> <b>412</b>	100.00%	<u>150</u> 177
City of Beltrami	412		1//
League Of Minnesota Cities	262	10.05%	26
League Of Winnesota Cities	262	10.0370	20
City of Belview	_0_		_0
League Of Minnesota Cities	377	10.05%	38
Minnesota Association Of Small Cities	194	100.00%	194
	571		232
City of Bemidji			
Coalition Of Greater Minnesota Cities	14,786	30.50%	4,510
League Of Minnesota Cities	7,317	10.05%	735
	22,103		5,245
City of Bena			
League Of Minnesota Cities	262	10.05%	26
	262		26
City of Benson	4 900	20 500/	1 467
Coalition Of Greater Minnesota Cities League Of Minnesota Cities	4,809 2,433	30.50% 10.05%	1,467 245
Minnesota Environmental Science And Economic Review Board	1,019	1.60%	16
Miniesou Environnenui Science And Economie Review Bourd	8,261	1.0070	1,728
City of Bertha	- )		_,
League Of Minnesota Cities	417	10.05%	42
Minnesota Association Of Small Cities	216	100.00%	216
	633		258
City of Bethel			
League Of Minnesota Cities	398	10.05%	40
Minnesota Association Of Small Cities	209	100.00%	209
City of Big Falls	607		249
League Of Minnesota Cities	274	10.05%	28
Minnesota Association Of Small Cities	181	100.00%	181
	455		208

Name of Entity Association Name	Total Dues Paid	Proportion of Dues Used for Lobbying	Total Dues Used for Lobbying
City of Big Lake			200091118
League Of Minnesota Cities	4,161	10.05%	418
	4,161		418
City of Bigelow			
League Of Minnesota Cities	262	10.05%	26
Minnesota Association Of Small Cities	157	100.00%	157
City of Digford	419		183
City of Bigfork League Of Minnesota Cities	416	10.05%	42
Minnesota Association Of Small Cities	216	10.03%	216
Winnesota Association of Sman Cities	<u> </u>	100.0070	210
City of Bingham Lake	002		
League Of Minnesota Cities	262	10.05%	26
	262		<u>26</u> <b>26</b>
City of Birchwood			
League Of Minnesota Cities	762	10.05%	77 <b>77</b>
	762		77
City of Bird Island			
League Of Minnesota Cities	920	10.05%	92
Minnesota Association Of Small Cities	447	100.00%	447
	1,367		540
City of Biscay	262	10.050/	26
League Of Minnesota Cities	<u>262</u> <b>262</b>	10.05%	<u>26</u> 26
City of Biwabik	202		20
League Of Minnesota Cities	753	10.05%	76
Range Association Of Municipalities And Schools	700	24.00%	168
	1,453		244
City of Blackduck	,		
League Of Minnesota Cities	574	10.05%	58
	574		58
City of Blaine			
Association Of Metropolitan Municipalities	8,924	29.40%	2,624
League Of Minnesota Cities	18,529	10.05%	1,862
North Metro Crossing Coalition	7,000	69.58%	4,871
North Metro I35W Corridor Coalition North Metro Mayors Association	24,198 24,756	5.93%	1,435 4,090
Norui Metto Mayors Association	83,407	16.52%	14,881
City of Blomkest	00,107		1,001
League Of Minnesota Cities	262	10.05%	26
	262	10.0070	26
City of Blooming Prairie			-
League Of Minnesota Cities	1,432	10.05%	144
•	,		

		Proportion	
Name of Entity	Total	of Dues	Total Dues
Association Name	Dues Paid	Used for Lobbying	Used for Lobbying
Minnesota Association Of Small Cities	603	100.00%	603
Whilesour Association of Shian Cities	2,035	100.0070	747
City of Bloomington	,		
Association Of Metropolitan Municipalities	11,333	29.40%	3,332
League Of Minnesota Cities	22,942	10.05%	2,306
Municipal Legislative Commission	12,000	60.00%	7,200
	46,275		12,838
City of Blue Earth	2 (02	10.050/	
League Of Minnesota Cities	2,603	10.05%	262
Minnesota Association Of Small Cities	1,079	100.00%	1,079
City of Bluffton	3,682		1,341
League Of Minnesota Cities	262	10.05%	26
League of whileson entes	262	10.0570	<u>26</u> 26
City of Bock			
League Of Minnesota Cities	262	10.05%	26
	262		26
City of Borup			
League Of Minnesota Cities	262	10.05%	<u>26</u> 26
	262		26
City of Bovey	550	10.050/	
League Of Minnesota Cities	550	10.05%	55
Minnesota Association Of Small Cities Range Association Of Municipalities And Schools	261 450	100.00% 24.00%	261
Kange Association of Municipanties And Schools	1,261	24.0070	<u>108</u> <b>425</b>
City of Bowlus	1,201		120
League Of Minnesota Cities	271	10.05%	27
	271		<u> </u>
City of Boyd			
League Of Minnesota Cities	262	10.05%	26
Minnesota Association Of Small Cities	154	100.00%	154
	416		180
City of Braham	07(	10.050/	0.9
League Of Minnesota Cities	<u>976</u> 976	10.05%	<u>98</u> 98
City of Brainerd	970		90
Coalition Of Greater Minnesota Cities	17,534	30.50%	5,348
League Of Minnesota Cities	7,926	10.05%	797
	25,460		6,144
City of Brandon			
League Of Minnesota Cities	403	10.05%	<u>41</u> <b>41</b>
	403		41
City of Breckenridge		<b>20 5 6 6</b>	1 10 6
Coalition Of Greater Minnesota Cities	4,707	30.50%	1,436

		Proportion	
Name of Entity	Total	of Dues	<b>Total Dues</b>
•	Dues	Used for	Used for
Association Name	Paid	Lobbying	Lobbying
League Of Minnesota Cities	2,560	10.05%	257
Minnesota Association Of Small Cities	1,083	100.00%	1,083
Minnesota Environmental Science And Economic Review Board	695	1.60%	11
	9,045		2,787
City of Breezy Point		10.050/	
League Of Minnesota Cities	770	10.05%	77
Minnesota Association Of Small Cities	<u> </u>	100.00%	273 <b>350</b>
City of Brewster	1,043		330
League Of Minnesota Cities	439	10.05%	11
	439	10.0370	44
City of Bricelyn	-137		
League Of Minnesota Cities	354	10.05%	36
Minnesota Association Of Small Cities	210	100.00%	210
	564		246
City of Brook Park			
League Of Minnesota Cities	262	10.05%	26
	262		26
City of Brooklyn Center			
Association Of Metropolitan Municipalities	7,066	29.40%	2,077
League Of Minnesota Cities	13,906	10.05%	1,398
North Metro Highway 100 Council	3,500	66.90%	2,341
North Metro Mayors Association	16,136	16.52%	2,666
City of Due alder Deals	40,608		8,482
City of Brooklyn Park	10 277	20 400/	2 0 2 1
Association Of Metropolitan Municipalities League Of Minnesota Cities	10,277 21,463	29.40% 10.05%	3,021 2,157
North Metro Crossing Coalition	35,000	69.58%	24,354
North Metro Mayors Association	35,961	16.52%	5,941
	102,701	10.0270	35,473
City of Brooks	,		,
League Of Minnesota Cities	262	10.05%	26
	262		26
City of Brooten			
League Of Minnesota Cities	541	10.05%	54
Minnesota Association Of Small Cities	253	100.00%	253
	794		307
City of Browerville			
League Of Minnesota Cities	601	10.05%	60
Minnesota Association Of Small Cities	281	100.00%	281
City of Brown's Volloy	882		342
City of Brown's Valley	570	10.050/	57
League Of Minnesota Cities	570	10.05%	57

Association Name         Paid         Lobbying         Lobbying           Minnesota Association Of Small Cities         278         100.00%         278           City of Brownsolale         848         335           League Of Minnesota Cities         589         59           City of Brownsvile         889         59           League Of Minnesota Cities         227         100.05%         455           Minnesota Association Of Small Cities         271         100.00%         2227           City of Brownton         677         272         65           Minnesota Association Of Small Cities         651         10.05%         65           Minnesota Association Of Small Cities         299         364         299           Idin for Bruno         262         10.05%         26           League Of Minnesota Cities         262         10.05%         26           Minnesota Association Of Small Cities         147         100.00%         241           League Of Minnesota Cities         6439         647         409         173           League Of Minnesota Cities         6439         100.05%         647           League Of Minnesota Cities         733         100.00%         281	Name of Entity	Total Dues	Proportion of Dues	<b>Total Dues</b>
State         State         State           City of Brownsdale         589         10.05%         59           City of Brownsville         589         59           League Of Minnesota Cities         450         10.05%         45           Minnesota Association Of Small Cities         227         100.00%         227           City of Brownton         677         272           League Of Minnesota Cities         651         10.05%         65           Minnesota Association Of Small Cities         299         100.00%         299           Otty of Bruno         262         10.05%         26           League Of Minnesota Cities         262         10.05%         26           City of Buckman         262         10.05%         26           League Of Minnesota Cities         262         10.05%         26           Minnesota Association Of Small Cities         147         100.00%         147           City of Buffalo         103         647         100.00%         281           League Of Minnesota Cities         6439         647         10.05%         63           League Of Minnesota Cities         281         100.00%         281         100.00%         281	Association Name			
City of Brownsdale         589         10.05%         59           City of Brownsville         50         50         50           League Of Minnesota Cities         450         10.05%         45           Minnesota Association Of Small Cities         227         272           City of Brownsville         677         272           City of Brownson         677         272           League Of Minnesota Cities         651         10.05%         65           Minnesota Association Of Small Cities         299         100.00%         299           Minnesota Association Of Small Cities         262         10.05%         65           Minnesota Association Of Small Cities         262         10.05%         26           City of Bruno         262         10.05%         26           League Of Minnesota Cities         262         10.05%         26           Minnesota Association Of Small Cities         147         100.00%         147           Minnesota Association Of Small Cities         6.439         647           League Of Minnesota Cities         6.439         647           League Of Minnesota Cities         773         10.05%         63           Minnesota Association Of Small Cities         333	Minnesota Association Of Small Cities		100.00%	278
League Of Minnesota Cities         589         10.05%         59           City of Brownsville         589         59           League Of Minnesota Cities         450         10.05%         45           Minnesota Association Of Small Cities         227         100.00%         227           City of Brownton         677         272           League Of Minnesota Cities         651         10.05%         65           Minnesota Association Of Small Cities         299         00.00%         299           City of Bruno         262         26         26           League Of Minnesota Cities         262         26         26           Minnesota Association Of Small Cities         262         26         26           Minnesota Association Of Small Cities         262         10.05%         64           League Of Minnesota Cities         262         10.05%         647           City of Buffalo         100.00%         241         100.00%         281           League Of Minnesota Cities         6,439         100.05%         647           City of Buffalo         100.00%         281         100.00%         281           League Of Minnesota Cities         773         10.05%         63 <td< td=""><td></td><td>848</td><td></td><td>335</td></td<>		848		335
City of Brownsville         450         10.05%         45           League Of Minnesota Cities         227         100.00%         227           City of Brownton         677         272           City of Brownton         677         272           City of Brownton         651         10.05%         65           Minnesota Association Of Small Cities         299         100.00%         299           Of Winnesota Cities         299         100.00%         299           City of Bruno         262         10.05%         26           League Of Minnesota Cities         262         10.05%         26           City of Buckman         262         10.05%         26           League Of Minnesota Cities         262         10.05%         26           Minnesota Association Of Small Cities         262         10.05%         26           Minnesota Association Of Small Cities         262         10.05%         647           League Of Minnesota Cities         6,439         10.05%         647           League Of Minnesota Cities         210         10.05%         63           Minnesota Association Of Small Cities         21         10.05%         63           Minnesota Association Of Small Citie	•	500	10.050/	50
City of Brownsville         450         10.05%         45           League Of Minnesota Cities         227         100.00%         227           City of Brownton         677         272           City of Brownton         677         272           City of Brownton         651         10.05%         65           Minnesota Association Of Small Cities         299         100.00%         299           Of Winnesota Cities         299         100.00%         299           City of Bruno         262         10.05%         26           League Of Minnesota Cities         262         10.05%         26           City of Buckman         262         10.05%         26           League Of Minnesota Cities         262         10.05%         26           Minnesota Association Of Small Cities         262         10.05%         26           Minnesota Association Of Small Cities         262         10.05%         647           League Of Minnesota Cities         6,439         10.05%         647           League Of Minnesota Cities         210         10.05%         63           Minnesota Association Of Small Cities         21         10.05%         63           Minnesota Association Of Small Citie	League Of Minnesota Cities		10.05%	<u> </u>
League Of Minnesota Cities       450       10.05%       45         Minnesota Association Of Small Cities       677       272         City of Brownton       677       272         League Of Minnesota Cities       651       10.05%       65         Minnesota Association Of Small Cities       299       100.00%       299         City of Bruno       262       10.05%       26         League Of Minnesota Cities       262       10.05%       26         City of Buckman       262       10.05%       26         League Of Minnesota Cities       262       10.05%       26         Minnesota Association Of Small Cities       147       100.00%       147         League Of Minnesota Cities       6,439       10.05%       647         City of Buffalo       284       10.05%       63         League Of Minnesota Cities       6,439       10.05%       63         Minnesota Association Of Small Cities       281       100.00%       281         League Of Minnesota Cities       281       100.00%       281         League Of Minnesota Cities       773       10.05%       78         Minnesota Association Of Small Cities       773       10.05%       78	City of Brownsvillo	589		59
Minnesota Association Of Small Cities         227         100.00%         227           City of Brownton         677         272           League Of Minnesota Cities         651         10.05%         65           Minnesota Association Of Small Cities         299         100.00%         299           Store         950         364         364           City of Bruno         262         10.05%         26           League Of Minnesota Cities         262         26         26           Minnesota Association Of Small Cities         262         26         26           Minnesota Association Of Small Cities         262         10.05%         26           Minnesota Association Of Small Cities         262         10.05%         26           Minnesota Association Of Small Cities         262         10.05%         26           Minnesota Association Of Small Cities         6439         647           League Of Minnesota Cities         224         10.05%         63           Minnesota Association Of Small Cities         284         100.00%         281           League Of Minnesota Cities         294         100.00%         343           Range Association Of Small Cities         773         10.05%         78	•	450	10.050/	15
City of Brownton         677         272           League Of Minnesota Cities         651         10.05%         65           Minnesota Association Of Small Cities         299         100.00%         299           City of Bruno         262         364           League Of Minnesota Cities         262         26           City of Buckman         262         26           League Of Minnesota Cities         262         10.05%         26           Minnesota Association Of Small Cities         147         100.00%         147           League Of Minnesota Cities         6,439         10.05%         647           League Of Minnesota Cities         6,439         10.05%         647           League Of Minnesota Cities         6,439         10.05%         647           City of Buffalo         281         100.00%         281           League Of Minnesota Cities         281         100.00%         281           Outoout Association Of Small Cities         773         10.05%         78           Minnesota Association Of Small Cities         773         10.05%         78           Minnesota Association Of Small Cities         700         24.00%         168           City of Burbil         200				
City of Brownton         651         10.05%         65           Minnesota Association Of Small Cities         299         100.00%         299           City of Bruno         262         10.05%         26           League Of Minnesota Cities         262         10.05%         26           City of Buckman         262         10.05%         26           League Of Minnesota Cities         262         10.05%         26           Minnesota Association Of Small Cities         262         10.05%         26           Minnesota Association Of Small Cities         262         10.05%         26           Minnesota Association Of Small Cities         409         173           City of Buffalo         409         173           League Of Minnesota Cities         6,439         10.05%         647           City of Buffalo Lake         281         100.00%         281           League Of Minnesota Cities         624         10.05%         63           Minnesota Association Of Small Cities         31         000.00%         281           League Of Minnesota Cities         773         100.05%         78           Minnesota Association Of Small Cities         700         24.00%         168	Whilesota Association of Shian Cities		100.0070	
League Of Minnesota Cities         651         10.05%         65           Minnesota Association Of Small Cities         299         100.00%         299           City of Bruno         950         364           League Of Minnesota Cities         262         26           City of Buckman         262         26           League Of Minnesota Cities         262         10.05%         26           Minnesota Association Of Small Cities         147         100.00%         147           League Of Minnesota Cities         6,439         10.05%         647           City of Buffalo         409         173         647           League Of Minnesota Cities         6,439         10.05%         647           City of Buffalo Lake         281         100.00%         281           League Of Minnesota Cities         281         100.00%         281           Minnesota Association Of Small Cities         773         10.05%         78           Minnesota Association Of Municipalities And Schools         700         24.00%         168           City of Burnsville         10.05%         2.097         10.05%         2.097           Municipal Legislative Commission         12.000         60.00%         2.097	City of Brownton	077		_/_
Minnesota Association Of Small Cities         299         100.00%         299           City of Bruno         950         364           League Of Minnesota Cities         262         10.05%         26           City of Buckman         262         26         26           League Of Minnesota Cities         262         10.05%         26           Minnesota Association Of Small Cities         262         10.05%         26           Minnesota Association Of Small Cities         262         10.05%         26           League Of Minnesota Cities         6,439         10.05%         647           League Of Minnesota Cities         6,439         10.05%         647           City of Buffalo Lake         281         100.00%         281           League Of Minnesota Cities         281         100.00%         281           League Of Minnesota Cities         773         10.05%         78           Minnesota Association Of Small Cities         343         100.00%         343           League Of Minnesota Cities         700         24.00%         168           City of Burnsville         1816         588           City of Burtrum         10.00%         2.968           League Of Minnesota Cities	•	651	10.05%	65
950         364           City of Bruno         262         10.05%         26           City of Buckman         262         26           League Of Minnesota Cities         262         10.05%         26           Minnesota Association Of Small Cities         147         100.00%         147           City of Buffalo         409         173         173           City of Buffalo         6,439         10.05%         647           League Of Minnesota Cities         6,439         10.05%         647           City of Buffalo Lake         6,439         10.05%         63           League Of Minnesota Cities         281         100.00%         281           Minnesota Association Of Small Cities         281         100.00%         281           League Of Minnesota Cities         773         10.05%         78           Minnesota Association Of Small Cities         343         100.00%         343           Range Association Of Municipalities And Schools         700         24.00%         168           City of Burnsville         18,816         588         588           City of Burnant Association         10,000         60,00%         7,200           Suburban Transit Association         20,				
League Of Minnesota Cities         262         10.05%         26           City of Buckman         262         10.05%         26           League Of Minnesota Cities         262         10.05%         26           Minnesota Association Of Small Cities         262         10.05%         26           Minnesota Association Of Small Cities         262         10.05%         26           League Of Minnesota Cities         6,439         100.05%         647           League Of Minnesota Cities         6,439         647           League Of Minnesota Cities         624         10.05%         63           Minnesota Association Of Small Cities         281         100.00%         281           Use of Buhl         905         344         24         24         26           City of Buhl         10.05%         78         343         100.00%         343           Range Association Of Small Cities         773         10.05%         78         343           City of Burnsville         1816         588         588         588         52         2097           Municipal Legislative Commission         12,000         60.00%         7,200         60.00%         7,200           Suburban Transit Association<				
262         26           City of Buckman         262         10.05%         26           Minnesota Cities         262         10.05%         26           Minnesota Association Of Small Cities         147         100.00%         147           City of Buffalo         409         173           City of Buffalo         6,439         10.05%         647           League Of Minnesota Cities         6,439         10.05%         647           City of Buffalo Lake         624         10.05%         63           Minnesota Association Of Small Cities         281         100.00%         281           Minnesota Association Of Small Cities         281         100.00%         281           City of Buhl         100.00%         2433         100.00%         343           Range Association Of Small Cities         773         10.05%         78           Minnesota Association Of Small Cities         700         24.00%         168           City of Burnsville         1816         588         588           City of Burnsui Association Of Metropolitan Municipalities         10,006         2.097           Municipal Legislative Commission         12,000         60.00%         7.200           Suburban Transit Ass	City of Bruno			
City of Buckman         262         10.05%         266           Minnesota Association Of Small Cities         147         100.00%         147           Minnesota Association Of Small Cities         409         173           City of Buffalo         6,439         10.05%         647           League Of Minnesota Cities         6,439         10.05%         647           City of Buffalo Lake         6,439         10.05%         647           League Of Minnesota Cities         624         10.05%         63           Minnesota Association Of Small Cities         281         100.00%         281           League Of Minnesota Cities         773         10.05%         78           Minnesota Association Of Small Cities         773         10.05%         78           Minnesota Association Of Small Cities         700         24.00%         168           League Of Minnesota Cities         700         24.00%         2.968           City of Burnsville         10.096         29.40%         2.968           Association Of Metropolitan Municipalities         10.000         60.00%         7.200           Suburban Transit Association         12.000         60.00%         7.200           Suburban Transit Association         10.00%<	League Of Minnesota Cities		10.05%	26
League Of Minnesota Cities         262         10.05%         26           Minnesota Association Of Small Cities         147         100.00%         147           City of Buffalo           League Of Minnesota Cities         6,439         10.05%         647           City of Buffalo Lake           League Of Minnesota Cities         624         10.05%         63           Minnesota Association Of Small Cities         281         100.00%         281           League Of Minnesota Cities         624         10.05%         63           Minnesota Association Of Small Cities         281         100.00%         281           League Of Minnesota Cities         773         10.05%         78           Minnesota Association Of Small Cities         343         100.00%         343           Range Association Of Municipalities And Schools         700         24.00%         168            1816         588         588           City of Burnsville         10,006         29.40%         2,968           Association Of Metropolitan Municipalities         10,006         60.00%         7,200           Municipal Legislative Commission         12,000         60.00%         7,200		262		26
Minnesota Association Of Small Cities         147         100.00%         147           409         173           City of Buffalo	•			
409         173           City of Buffalo         6,439         10.05%         647           League Of Minnesota Cities         6,439         10.05%         647           City of Buffalo Lake         6,439         647           League Of Minnesota Cities         624         10.05%         63           Minnesota Association Of Small Cities         281         100.00%         281           905         344         905         344           City of Buhl         773         10.05%         78           Minnesota Association Of Small Cities         343         100.00%         343           Range Association Of Small Cities And Schools         700         24.00%         168           City of Burnsvile         110,096         29.40%         2.968           League Of Minnesota Cities         20,866         10.05%         2.097           Municipal Legislative Commission         12,000         60.00%         7.200           Suburban Transit Association         10,000         60.00%         7.200           Suburban Transit Association         10,000         60.00%         6.000           City of Burtrum         10.05%         26         262         26           City of Burtrum				
City of Buffalo         6,439         10.05%         647           League Of Minnesota Cities         6,439         10.05%         647           City of Buffalo Lake         624         10.05%         63           League Of Minnesota Cities         624         10.05%         63           Minnesota Association Of Small Cities         281         100.00%         281           905         344           City of Buhl         905         343           League Of Minnesota Cities         773         10.05%         78           Minnesota Association Of Small Cities         343         100.00%         343           Range Association Of Municipalities And Schools         700         24.00%         168           City of Burnsvile         18.16         588         588           City of Minnesota Cities         10,096         29.40%         2.968           League Of Minnesota Cities         20,866         10.05%         2.097           Municipal Legislative Commission         12,000         60.00%         7,200           Suburban Transit Association         10,000         60.00%         6,000           League Of Minnesota Cities         262         10.05%         26           City of Burtrum	Minnesota Association Of Small Cities		100.00%	
League Of Minnesota Cities         6,439         10.05%         647           City of Buffalo Lake         6,439         60,439         647           League Of Minnesota Cities         624         10.05%         63           Minnesota Association Of Small Cities         281         100.00%         281           League Of Minnesota Cities         281         100.00%         281           City of Buhl         905         344           League Of Minnesota Cities         773         10.05%         78           Minnesota Association Of Small Cities         343         100.00%         343           Range Association Of Municipalities And Schools         700         24.00%         168           City of Burnsville         10,096         29.40%         2,968           League Of Minnesota Cities         20,866         10.05%         2,097           Municipal Legislative Commission         12,000         60.00%         7,200           Suburban Transit Association         10,000         60.00%         6,000           Suburban Transit Association         10,000         60.00%         6,000           City of Burtrum         262         10.05%         26           City of Burtrum         262         206		409		173
6,439         647           City of Buffalo Lake         624         10.05%         63           League Of Minnesota Cities         281         100.00%         281           905         344           City of Buhl         905         344           League Of Minnesota Cities         773         10.05%         78           Minnesota Association Of Small Cities         773         10.05%         78           Minnesota Association Of Small Cities         343         100.00%         343           Range Association Of Municipalities And Schools         700         24.00%         168           League Of Minnesota Cities         10,096         29.40%         2,968           League Of Minnesota Cities         20,866         10.05%         2,097           Municipal Legislative Commission         12,000         60.00%         7,200           Suburban Transit Association         10,000         60.00%         6,000           City of Burtrum         262         10.05%         26           City of Burtried         262         26         26	•	( 120	10.050/	( 17
City of Buffalo Lake         624         10.05%         63           League Of Minnesota Cities         281         100.00%         281           905         344           City of Buhl         905         344           League Of Minnesota Cities         773         10.05%         78           Minnesota Association Of Small Cities         773         10.05%         78           Minnesota Association Of Small Cities         743         100.00%         343           Range Association Of Municipalities And Schools         700         24.00%         168           League Of Minnesota Cities         700         24.00%         168           Minnesota Association Of Municipalities And Schools         700         29.40%         2.968           City of Burnsville         10.096         29.40%         2.968           League Of Minnesota Cities         20,866         10.05%         2.097           Municipal Legislative Commission         12,000         60.00%         7.200           Suburban Transit Association         10,000         60.00%         6.000           Suburban Transit Association         262         10.05%         26           City of Burtrum         262         266         262	League Of Minnesota Cities		10.05%	64/
League Of Minnesota Cities       624       10.05%       63         Minnesota Association Of Small Cities       281       100.00%       281         905       344         City of Buhl       773       10.05%       78         Minnesota Association Of Small Cities       773       10.05%       78         Minnesota Association Of Small Cities       343       100.00%       343         Range Association Of Municipalities And Schools       700       24.00%       168         Isociation Of Municipalities And Schools       700       24.00%       168         Of Burnsville         Association Of Metropolitan Municipalities       10,096       29.40%       2.968         League Of Minnesota Cities       20,866       10.05%       2.097         Municipal Legislative Commission       12,000       60.00%       7,200         Suburban Transit Association       10,000       60.00%       6,000         League Of Minnesota Cities       262       10.05%       26         City of Burtrum       262       10.05%       26         City of Butterfield       262       26       26	City of Duffala Laka	0,439		047
Minnesota Association Of Small Cities         281         100.00%         281           905         344           City of Buhl         773         10.05%         78           Minnesota Association Of Small Cities         343         100.00%         343           Range Association Of Municipalities And Schools         700         24.00%         168           City of Burnsville         1,816         588           City of Burnsville         20,866         10.05%         2,968           League Of Minnesota Cities         20,866         10.05%         2,097           Municipal Legislative Commission         12,000         60.00%         7,200           Suburban Transit Association         10,000         60.00%         6,000           League Of Minnesota Cities         262         10.05%         26           City of Burtrum         262         26         26           City of Burtrum         262         26         26           City of Butterfield         262         26         26	•	624	10.050/	62
905         344           City of Buhl         -           League Of Minnesota Cities         773         10.05%         78           Minnesota Association Of Small Cities         343         100.00%         343           Range Association Of Municipalities And Schools         700         24.00%         168 <b>1,816</b> 588           City of Burnsville         -         -         -           Association Of Metropolitan Municipalities         10,096         29.40%         2,968           League Of Minnesota Cities         20,866         10.05%         2,097           Municipal Legislative Commission         12,000         60.00%         7,200           Suburban Transit Association         10,000         60.00%         6,000           52,962         18,265         City of Burtrum         -           League Of Minnesota Cities         262         10.05%         26           City of Burtrum         -         -         262         26           City of Butterfield         -         262         26				
City of Buhl         773         10.05%         78           League Of Minnesota Cities         773         10.05%         78           Minnesota Association Of Small Cities         343         100.00%         343           Range Association Of Municipalities And Schools         700         24.00%         168           City of Burnsville           Association Of Metropolitan Municipalities         10,096         29.40%         2,968           League Of Minnesota Cities         20,866         10.05%         2,097           Municipal Legislative Commission         12,000         60.00%         7,200           Suburban Transit Association         10,000         60.00%         6,000           City of Burtrum           League Of Minnesota Cities         262         10.05%         26           City of Burtrum           League Of Minnesota Cities         262         10.05%         26           City of Burtrum         262         20         26           City of Butterfield         262         26         26	Winnesota Association of Sinan Cities		100.0070	
League Of Minnesota Cities       773       10.05%       78         Minnesota Association Of Small Cities       343       100.00%       343         Range Association Of Municipalities And Schools       700       24.00%       168 <b>1,816</b> 588         City of Burnsville         Association Of Metropolitan Municipalities       10,096       29.40%       2,968         League Of Minnesota Cities       20,866       10.05%       2,097         Municipal Legislative Commission       12,000       60.00%       7,200         Suburban Transit Association       10,000       60.00%       6,000         League Of Minnesota Cities       262       10.05%       26         City of Burtrum         League Of Minnesota Cities       262       10.05%       26         City of Burtrum         League Of Minnesota Cities       262       10.05%       26         City of Butterfield	City of Buhl	705		011
Minnesota Association Of Small Cities       343       100.00%       343         Range Association Of Municipalities And Schools       700       24.00%       168 <b>1,816</b> 588         City of Burnsville         Association Of Metropolitan Municipalities       10,096       29.40%       2,968         League Of Minnesota Cities       20,866       10.05%       2,097         Municipal Legislative Commission       12,000       60.00%       7,200         Suburban Transit Association       10,000       60.00%       6,000 <b>52,962 18,265</b> City of Burtrum       262       10.05%       26         City of Burtrifield       262       10.05%       26	•	773	10.05%	78
Range Association Of Municipalities And Schools         700         24.00%         168           I,816         588           City of Burnsville         10,096         29.40%         2,968           Association Of Metropolitan Municipalities         10,096         29.40%         2,968           League Of Minnesota Cities         20,866         10.05%         2,097           Municipal Legislative Commission         12,000         60.00%         7,200           Suburban Transit Association         10,000         60.00%         6,000           League Of Minnesota Cities         262         10.05%         26           City of Burtrum         262         20.05%         26           City of Butterfield         262         10.05%         26				
City of Burnsville         1,816         588           Association Of Metropolitan Municipalities         10,096         29.40%         2,968           League Of Minnesota Cities         20,866         10.05%         2,097           Municipal Legislative Commission         12,000         60.00%         7,200           Suburban Transit Association         10,000         60.00%         6,000           League Of Minnesota Cities         262         10.05%         26           City of Burtrum         262         10.05%         26           City of Butterfield         262         10.05%         26	Range Association Of Municipalities And Schools			
Association Of Metropolitan Municipalities       10,096       29.40%       2,968         League Of Minnesota Cities       20,866       10.05%       2,097         Municipal Legislative Commission       12,000       60.00%       7,200         Suburban Transit Association       10,000       60.00%       6,000 <b>S2,962 18,265</b> City of Burtrum         League Of Minnesota Cities       262       10.05%       26 <b>262</b> 10.05%       26 <b>City of Burtrum</b> League Of Minnesota Cities       262       10.05%       26 <b>262 262</b>		1,816		
League Of Minnesota Cities       20,866       10.05%       2,097         Municipal Legislative Commission       12,000       60.00%       7,200         Suburban Transit Association       10,000       60.00%       6,000 <b>52,962 18,265</b> City of Burtrum         League Of Minnesota Cities       262       10.05%       26 <b>262</b> 26         City of Butterfield	City of Burnsville			
Municipal Legislative Commission       12,000       60.00%       7,200         Suburban Transit Association       10,000       60.00%       6,000         52,962       18,265         City of Burtrum         League Of Minnesota Cities       262       10.05%       26         City of Butterfield	Association Of Metropolitan Municipalities			2,968
Suburban Transit Association         10,000         60.00%         6,000           52,962         18,265           City of Burtrum         262         10.05%         26           League Of Minnesota Cities         262         262         26           City of Butterfield         262         26         26				
Signal				
City of BurtrumLeague Of Minnesota Cities26210.05%2626226226City of Butterfield26226	Suburban Transit Association		60.00%	
League Of Minnesota Cities         262         10.05%         26           262         262         26         26           City of Butterfield         26         26	City of Development	52,962		18,265
City of Butterfield 262 26	•	2(2	10.050/	20
City of Butterfield	League OI minnesota Chies		10.05%	
•	City of Butterfield	202		20
<u> </u>	•	487	10.05%	48
		482	10.0570	48

Name of Entity Association Name	Total Dues Paid	Proportion of Dues Used for Lobbying	Total Dues Used for Lobbying
City of Byron	1 alu	Lobbying	Lobbying
Highway 14 Partnership	400	54.80%	219
League Of Minnesota Cities	2,519	10.05%	219
	2,919	10.0270	472
City of Caledonia	)		
League Of Minnesota Cities	2,148	10.05%	216
	2,148		216
City of Callaway			
League Of Minnesota Cities	262	10.05%	26
Minnesota Association Of Small Cities	153	100.00%	153
	415		179
City of Calumet	257	10.050/	26
League Of Minnesota Cities Minnesota Association Of Small Cities	357 192	10.05% 100.00%	36 192
Range Association Of Municipalities And Schools	450	24.00%	192
Range Association of Municipanties And Schools	<u> </u>	24.0070	336
City of Cambridge			
League Of Minnesota Cities	3,853	10.05%	387
	3,853		387
City of Campbell	,		
League Of Minnesota Cities	262	10.05%	26
Minnesota Association Of Small Cities	155	100.00%	155
	417		182
City of Canby			
League Of Minnesota Cities	1,411	10.05%	142
	1,411		142
City of Cannon Falls	2 722	10.050/	274
League Of Minnesota Cities	<u>2,723</u> <b>2,723</b>	10.05%	<u> </u>
City of Canton	2,723		2/4
League Of Minnesota Cities	329	10.05%	33
	329	10.0370	<u> </u>
City of Carlos	02)		00
League Of Minnesota Cities	319	10.05%	32
Minnesota Association Of Small Cities	181	100.00%	181
	500		213
City of Carlton			
League Of Minnesota Cities	653	10.05%	66
Minnesota Association Of Small Cities	336	100.00%	336
	989		402
City of Carver	0.60	10.0=0/	~-
League Of Minnesota Cities	969	10.05%	97
	969		97

Name of Entity Association Name	Total Dues Paid	Proportion of Dues Used for Lobbying	Total Dues Used for Lobbying
City of Cass Lake			
League Of Minnesota Cities	687	10.05%	69
	687		69
City of Cedar Mills	2.62	10.050/	•
League Of Minnesota Cities	262	10.05%	<u>26</u> <b>26</b>
City of Conton City	262		20
City of Center City League Of Minnesota Cities	495	10.05%	50
Minnesota Association Of Small Cities	244	10.03 %	244
Winnesota Association of Shian effes	739	100.0070	293
City of Centerville			
League Of Minnesota Cities	2,312	10.05%	232
	2,312		232
City of Ceylon			
League Of Minnesota Cities	377	10.05%	38
Minnesota Association Of Small Cities	205	100.00%	205
	582		243
City of Champlin			
Association Of Metropolitan Municipalities	5,520	29.40%	1,623
League Of Minnesota Cities	11,861	10.05%	1,192
North Metro Crossing Coalition North Metro Highway 10 Corridor Coalition	3,500 2,500	69.58% 58.91%	2,435 1,473
North Metro Mayors Association	10,779	16.52%	1,473
	34,160	10.02/0	8,504
City of Chandler	- )		-)
League Of Minnesota Cities	282	10.05%	28
	282		<u>28</u> 28
City of Chanhassen			
Association Of Metropolitan Municipalities	4,801	29.40%	1,411
League Of Minnesota Cities	11,312	10.05%	1,137
Suburban Transit Association	3,653	60.00%	2,192
	19,766		4,740
City of Chaska	4 2 2 1	20 400/	1 070
Association Of Metropolitan Municipalities League Of Minnesota Cities	4,331 9,987	29.40% 10.05%	1,273 1,004
Suburban Transit Association	3,092	60.00%	1,004
Suburban Hansit Association	17,410	00.0070	4,132
City of Chatfield			
League Of Minnesota Cities	1,751	10.05%	176
Minnesota Association Of Small Cities	762	100.00%	762
	2,513		938
City of Chickamaw Beach			
League Of Minnesota Cities	262	10.05%	26
	262		26

		Proportion	
Name of Entity	Total	of Dues	Total Dues
Association Name	Dues Paid	Used for Lobbying	Used for Lobbying
City of Chisago City			• •
League Of Minnesota Cities	1,910	10.05%	192
Minnesota Association Of Small Cities	730	100.00%	730
City of Chisholm	2,640		922
Coalition Of Greater Minnesota Cities	3,000	30.50%	915
League Of Minnesota Cities	3,531	10.05%	355
Range Association Of Municipalities And Schools	950	24.00%	228
City of Chokio	7,481		1,498
League Of Minnesota Cities	398	10.05%	40
Minnesota Association Of Small Cities	208	100.00%	208
	606		248
City of Circle Pines Association Of Metropolitan Municipalities	1,664	29.40%	489
League Of Minnesota Cities	3,325	10.05%	334
North Metro I35W Corridor Coalition	2,242	5.93%	133
North Metro Mayors Association	2,262	16.52%	374
	9,493		1,330
City of Clara City League Of Minnesota Cities	1,057	10.05%	106
Minnesota Association Of Small Cities	449	10.05 %	449
	1,506	100.0070	555
City of Claremont			
League Of Minnesota Cities	521	10.05%	52
Minnesota Association Of Small Cities	231 <b>752</b>	100.00%	231 283
City of Clarissa	152		200
League Of Minnesota Cities	513	10.05%	52
Minnesota Association Of Small Cities	250	100.00%	250
City of Clarkfield	763		302
League Of Minnesota Cities	746	10.05%	75
Minnesota Association Of Small Cities	333	100.00%	333
	1,079		408
City of Clarks Grove League Of Minnesota Cities	600	10.05%	60
Minnesota Association Of Small Cities	268	10.03%	268
Winnesou Association of Shian Chies	868	100.0070	328
City of Clear Lake			
League Of Minnesota Cities	275	10.05%	28
City of Clearbrook	275		28
League Of Minnesota Cities	473	10.05%	48

		Proportion	
Name of Entity	Total Dues	of Dues Used for	Total Dues Used for
Association Name	Paid	Lobbying	Lobbying
Minnesota Association Of Small Cities	237	100.00%	237
	710		285
City of Clearwater	(0)(	10.050/	60
League Of Minnesota Cities	686	10.05% 100.00%	69 202
Minnesota Association Of Small Cities	<u> </u>	100.00%	293 <b>362</b>
City of Clements			502
League Of Minnesota Cities	262	10.05%	26
Minnesota Association Of Small Cities	147	100.00%	147
	409	100.0070	173
City of Cleveland			
League Of Minnesota Cities	558	10.05%	56
Minnesota Association Of Small Cities	285	100.00%	285
	843		341
City of Climax			
League Of Minnesota Cities	262	10.05%	26
	262		26
City of Clinton	405	10.050/	4.1
League Of Minnesota Cities	405	10.05%	41
Minnesota Association Of Small Cities	<u>231</u> <b>636</b>	100.00%	231 272
City of Clontarf	050		
League Of Minnesota Cities	262	10.05%	26
Minnesota Association Of Small Cities	139	100.00%	139
Winnesour Association of Smail Chies	401	100.0070	166
City of Cloquet			
Coalition Of Greater Minnesota Cities	6,090	30.50%	1,857
League Of Minnesota Cities	6,972	10.05%	701
	13,062		2,558
City of Coates			
League Of Minnesota Cities	262	10.05%	26
Minnesota Association Of Small Cities	144	100.00%	144
	406		170
City of Cohasset	16 500		( 202
Coalition Of Utility Cities	16,700	37.74%	6,303
League Of Minnesota Cities	<u>1,812</u> <b>18,512</b>	10.05%	<u>182</u> 6,485
City of Cokato	10,312		0,403
League Of Minnesota Cities	1,982	10.05%	199
Minnesota Association Of Small Cities	847	10.05 %	847
The store and the store of the	2,829	100.0070	1,046
City of Cold Spring	,		)
League Of Minnesota Cities	2,154	10.05%	216
	2,154		216

		Proportion	
Name of Entity	Total	of Dues	<b>Total Dues</b>
Association Name	Dues Paid	Used for	Used for Lobbying
City of Coleraine	1 aru	Lobbying	Lobbying
League Of Minnesota Cities	861	10.05%	87
Range Association Of Municipalities And Schools	700	24.00%	168
	1,561		255
City of Cologne			
League Of Minnesota Cities	793	10.05%	80
	793		80
City of Columbia Heights	5 1 9 7	20 400/	1 525
Association Of Metropolitan Municipalities League Of Minnesota Cities	5,187 10,504	29.40% 10.05%	1,525 1,056
North Metro Mayors Association	8,762	16.52%	1,030
	24,453	10.02/0	4,028
City of Comfrey	,		,
League Of Minnesota Cities	346	10.05%	35
Minnesota Association Of Small Cities	190	100.00%	190
	536		225
City of Comstock	262	10.050/	26
League Of Minnesota Cities Minnesota Association Of Small Cities	262 137	10.05% 100.00%	26 137
Winnesota Association of Sinan Cities	<u> </u>	100.0070	163
City of Conger	• • • • •		
League Of Minnesota Cities	262	10.05%	26
	262		<u>26</u> <b>26</b>
City of Cook			
League Of Minnesota Cities	522	10.05%	52
Minnesota Association Of Small Cities	253	100.00%	253
Range Association Of Municipalities And Schools	<u>450</u> 1,225	24.00%	<u>108</u> <b>414</b>
City of Coon Rapids	1,223		717
Association Of Metropolitan Municipalities	10,248	29.40%	3,013
League Of Minnesota Cities	20,982	10.05%	2,109
North Metro Crossing Coalition	10,000	69.58%	6,958
North Metro Highway 10 Corridor Coalition	7,598	58.91%	4,476
North Metro Mayors Association	33,598	16.52%	5,550
City of Corcoran	82,426		22,106
League Of Minnesota Cities	3,915	10.05%	393
League Or Minnesota Cities	3,915	10.0370	393
City of Correll	0,910		070
League Of Minnesota Cities	262	10.05%	26
	262		26
City of Cosmos			
League Of Minnesota Cities	495	10.05%	50

		Proportion	
Name of Entity	Total	of Dues	<b>Total Dues</b>
Association Name	Dues Paid	Used for	Used for
		Lobbying	Lobbying
Minnesota Association Of Small Cities	<u>244</u> 739	100.00%	<u>244</u> <b>293</b>
City of Cottage Grove	139		293
Association Of Metropolitan Municipalities	6,920	29.40%	2,034
League Of Minnesota Cities	14,320	10.05%	1,439
	21,240	10.0270	3,474
City of Cottonwood	,		,
League Of Minnesota Cities	887	10.05%	89
Minnesota Association Of Small Cities	386	100.00%	386
	1,273		475
City of Courtland			
Highway 14 Partnership	400	54.80%	219
League Of Minnesota Cities	464	10.05%	47
Minnesota Association Of Small Cities	216	100.00%	216
	1,080		482
City of Cromwell			
League Of Minnesota Cities	262	10.05%	26
Minnesota Association Of Small Cities	150	100.00%	150
	412		177
City of Crookston			
Coalition Of Greater Minnesota Cities	9,178	30.50%	2,799
League Of Minnesota Cities	5,367	10.05%	539
Minnesota Environmental Science And Economic Review Board	2,211	1.60%	35
	16,756		3,374
City of Crosby	1 (0)	10.050/	1(0
League Of Minnesota Cities	1,686	10.05%	169
	1,686		169
City of Crosslake	1 404	10.050/	1 4 1
League Of Minnesota Cities Minnesota Association Of Small Cities	1,404	10.05% 100.00%	141
Minnesota Association Of Sman Cities	<u>502</u> 1,906	100.00%	<u> </u>
City of Crystal	1,900		043
Association Of Metropolitan Municipalities	6,256	29.40%	1,839
League Of Minnesota Cities	12,009	29.40%	1,839
North Metro Highway 100 Council	3,500	66.90%	2,341
North Metro Mayors Association	11,623	16.52%	1,920
	33,388	10.02/0	7,308
City of Currie	)		)
League Of Minnesota Cities	262	10.05%	26
	262	10.0070	<u>26</u> <b>26</b>
City of Cuyuna			
J J	262	10.05%	26
League Of Minnesota Cities	2.07	100070	2.01
League Of Minnesota Cities Minnesota Association Of Small Cities	165	100.00%	165

Name of Entity Association Name	Total Dues Paid	Proportion of Dues Used for Lobbying	Total Dues Used for Lobbying
City of Cyrus			
League Of Minnesota Cities	301	10.05%	<u>30</u> <b>30</b>
	301		30
City of Dakota League Of Minnesota Cities	319	10.05%	32
League Of Minnesota Cities	<u>319</u>	10.0370	<u>32</u> <b>32</b>
City of Dalton	•17		
League Of Minnesota Cities	270	10.05%	27
Minnesota Association Of Small Cities	159	100.00%	159
	429		186
City of Danube	4.50	10.050/	
League Of Minnesota Cities	458	10.05%	46
Minnesota Association Of Small Cities	<u>236</u> 694	100.00%	236 282
City of Danvers	074		202
League Of Minnesota Cities	262	10.05%	26
Minnesota Association Of Small Cities	125	100.00%	125
	387		151
City of Darfur			
League Of Minnesota Cities	262	10.05%	<u>26</u> <b>26</b>
	262		26
City of Darwin	202	10.050/	20
League Of Minnesota Cities	<u>282</u> 282	10.05%	<u>28</u> 28
City of Dassel	202		20
League Of Minnesota Cities	946	10.05%	95
Minnesota Association Of Small Cities	428	100.00%	428
	1,374		523
City of Dawson			
League Of Minnesota Cities	1,158	10.05%	116
Minnesota Association Of Small Cities	<u>515</u> <b>1,673</b>	100.00%	<u>515</u> <b>632</b>
City of Dayton	1,075		052
League Of Minnesota Cities	3,350	10.05%	337
North Metro Highway 10 Corridor Coalition	660	58.91%	389
North Metro Mayors Association	2,262	16.52%	374
	6,272		1,099
City of Deephaven	1 001	00 400/	202
Association Of Metropolitan Municipalities League Of Minnesota Cities	1,301 2,763	29.40% 10.05%	382
League OI WIIIIIESOLA CILLES	4,064	10.0370	<u> </u>
City of Deer Creek	7,007		000
League Of Minnesota Cities	319	10.05%	32
	319	*	<u>32</u> <b>32</b>

		Proportion	
Name of Entity	Total	of Dues	<b>Total Dues</b>
Association Name	Dues Paid	Used for Lobbying	Used for Lobbying
City of Deer River		Lobbying	Lobbying
League Of Minnesota Cities	717	10.05%	72
Minnesota Association Of Small Cities	323	100.00%	323
	1,040		395
City of Deerwood		10.050/	<b>5</b> 0
League Of Minnesota Cities	<u> </u>	10.05%	<u> </u>
City of DeGraff	500		50
League Of Minnesota Cities	262	10.05%	26
Minnesota Association Of Small Cities	133	100.00%	133
	395		159
City of Delano			
League Of Minnesota Cities Minnesota Association Of Small Cities	2,752	10.05%	277
	<u>1,005</u> <b>3,757</b>	100.00%	<u>1,005</u> <b>1,282</b>
City of Delavan	0,101		1,202
League Of Minnesota Cities	262	10.05%	26
	262		26
City of Delhi			
League Of Minnesota Cities	262	10.05%	<u>26</u> <b>26</b>
City of Dellwood	262		20
League Of Minnesota Cities	807	10.05%	81
League of Minicson Offics	807	10.0270	81
City of Denham			
League Of Minnesota Cities	262	10.05%	<u>26</u> <b>26</b>
	262		26
City of Dennison	2(2	10.050/	26
League Of Minnesota Cities Minnesota Association Of Small Cities	262 137	10.05% 100.00%	26 137
Winnesota Association of Sman Cities	399	100.0070	163
City of Dent			
League Of Minnesota Cities	262	10.05%	<u>26</u> <b>26</b>
	262		26
City of Detroit Lakes	10 221	20.500/	2 1 5 1
Coalition Of Greater Minnesota Cities League Of Minnesota Cities	10,331 4,889	30.50% 10.05%	3,151 491
Minnesota Environmental Science And Economic Review Board	4,889 6,841	1.60%	109
	22,061	,	3,752
City of Dexter			
League Of Minnesota Cities	322	10.05%	32
Minnesota Association Of Small Cities	175	100.00%	175
	497		207

		Proportion	
Name of Entity	Total	of Dues	<b>Total Dues</b>
	Dues	Used for	Used for
Association Name	Paid	Lobbying	Lobbying
City of Dilworth			
League Of Minnesota Cities	2,172	10.05%	218
Minnesota Association Of Small Cities	912	100.00%	912
	3,084		1,131
City of Dodge Center	100	54.000/	210
Highway 14 Partnership	400	54.80%	219
League Of Minnesota Cities Minnesota Association Of Small Cities	1,635 698	10.05%	164 698
Minnesota Association Of Small Cities	2,733	100.00%	1,081
City of Donnelly	2,155		1,001
League Of Minnesota Cities	267	10.05%	27
	267	10.0270	27 27
City of Doran League Of Minnesota Cities	262	10.05%	26
League OI Minifesota Cities	262	10.0370	<u>26</u> <b>26</b>
City of Dover	202		20
League Of Minnesota Cities	395	10.05%	40
League of Miniesota Chies	395	10.0270	40
City of Dovray			
League Of Minnesota Cities	262	10.05%	<u>26</u> <b>26</b>
	262		26
City of Duluth	22 000	10.050/	2 2 2 0
League Of Minnesota Cities	<u>23,088</u> 23,088	10.05%	<u>2,320</u> 2,320
City of Dumont	23,000		2,520
League Of Minnesota Cities	262	10.05%	26
League Of Winniesota Cities	262	10.0370	$\frac{20}{26}$
City of Dundas			-0
League Of Minnesota Cities	470	10.05%	47
Minnesota Association Of Small Cities	235	100.00%	235
	705		282
City of Dundee			
League Of Minnesota Cities	262	10.05%	26
Minnesota Association Of Small Cities	124	100.00%	124
City of Dunnell	386		151
League Of Minnesota Cities	262	10.05%	26
League Of Minnesota Cities	262	10.0370	<u>26</u> 26
City of Eagan	202		20
Association Of Metropolitan Municipalities	10,135	29.40%	2,980
League Of Minnesota Cities	21,144	10.05%	2,125
Municipal Legislative Commission	12,000	60.00%	7,200
Suburban Transit Association	10,000	60.00%	6,000
	53,279		18,305

Name of Entity Association Name	Total Dues Paid	Proportion of Dues Used for Lobbying	Total Dues Used for Lobbying
City of Eagle Bend			
League Of Minnesota Cities	504	10.05%	51
Minnesota Association Of Small Cities	231	100.00%	231
	735		282
City of Eagle Lake			
League Of Minnesota Cities	1,330	10.05%	134
	1,330		134
City of East Bethel	6.046	10.050/	(00
League Of Minnesota Cities	6,846	10.05%	<u>688</u> 688
City of Fost Crowd Foster	6,846		000
City of East Grand Forks	11 451	20 500/	2 402
Coalition Of Greater Minnesota Cities	11,451	30.50%	3,493
League Of Minnesota Cities Minnesota Environmental Science And Economic Review Board	4,976 1,800	10.05% 1.60%	500 29
Winnesota Environmental Science And Economic Review Board	1,800	1.00/0	4,021
City of East Gull Lake	10,227		7,021
League Of Minnesota Cities	769	10.05%	77
Minnesota Association Of Small Cities	341	10.03%	341
Williesola Association of Silian Cities	1,110	100.0070	<u> </u>
City of Easton	1,110		717
League Of Minnesota Cities	262	10.05%	26
Minnesota Association Of Small Cities	154	10.03%	154
Winnesota Association of Sman Cities	416	100.0070	134
City of Echo	110		100
League Of Minnesota Cities	284	10.05%	29
Minnesota Association Of Small Cities	172	100.00%	172
	456	100.0070	201
City of Eden Prairie			_ • -
Association Of Metropolitan Municipalities	9,681	29.40%	2,846
League Of Minnesota Cities	20,424	10.05%	2,053
Municipal Legislative Commission	12,000	60.00%	7,200
Suburban Transit Association	10,000	60.00%	6,000
	52,105		18,099
City of Eden Valley			
League Of Minnesota Cities	692	10.05%	70
Minnesota Association Of Small Cities	314	100.00%	314
	1,006		383
City of Edgerton			
League Of Minnesota Cities	807	10.05%	81
Minnesota Association Of Small Cities	401	100.00%	401
	1,208		482
City of Edina			
Association Of Metropolitan Municipalities	9,385	29.40%	2,759
League Of Minnesota Cities	19,256	10.05%	1,935

Name of EntityDues PaidUsed for LobbyingUsed for LobbyingMunicipal Legislative Commission11,81960.00%7.09140.46011,78626226City of Effe26226League Of Minnesota Cities26210.05%League Of Minnesota Cities26226City of Elba26210.05%League Of Minnesota Cities97598League Of Minnesota Cities97598League Of Minnesota Cities26110.05%Picague Of Minnesota Cities26210.05%League Of Minnesota Cities26110.05%League Of Minnesota Cities26210.05%League Of Minnesota Cities26210.05%League Of Minnesota Cities26210.05%City of Elka26210.05%League Of Minnesota Cities26210.05%North Metro Highway 10 Corridor Coalition2,28358,91%City of Elko26226226League Of Minnesota Cities11,7862222City of Elkon26210.05%26League Of Minnesota Cities180100.00%1345City of Elkon26226226League Of Minnesota Cit			Proportion	
Association NameDues for PaidUsed for LobbyingUsed for LobbyingMunicipal Legislative Commission11,81960.00%7,091City of Effic40,46011,786League Of Minnesota Cities26210.05%26City of Eitzen26210.05%26Minnesota Association Of Small Cities26210.05%26Minnesota Association Of Small Cities26210.05%26City of Elba26210.05%26League Of Minnesota Cities26210.05%26City of Elba26210.05%26League Of Minnesota Cities2622026City of Elba26210.05%26League Of Minnesota Cities97510.05%98City of Elgin9759821League Of Minnesota Cities291100.00%291Minnesota Association Of Small Cities26210.05%26Minnesota Association Of Small Cities26210.05%26City of Elka26210.05%26Minnesota Association Of Small Cities26210.05%26City of Elko11,7862,300142City of Elko11,7862,3002,300City of Elkon26226226City of Elkon26226226City of Elkon26226226City of Elkon26226226City of Elkoale26226226 <td< th=""><th>Name of Entity</th><th>Total</th><th>of Dues</th><th>Total Dues</th></td<>	Name of Entity	Total	of Dues	Total Dues
40,460         11,786           City of Effic         262         10.05%         26           City of Eizen         262         10.05%         26           League Of Minnesota Cities         262         10.05%         26           Minnesota Association Of Small Cities         156         100.00%         156           Icague Of Minnesota Cities         262         26         26           City of Elba         183         183           City of Elba         262         26         26           League Of Minnesota Cities         262         26         26           City of Elgin         975         98         98         21         20.05%         26           City of Elizabeth         291         100.05%         67         358         262         10.05%         26           Minnesota Association Of Small Cities         262         10.05%         26         358         358           City of Elizabeth         262         10.05%         26         358         358         358         358         358         358         358         358         358         358         358         358         358         358         358         358         358				
City of Effic         262         10.05%         266           League Of Minnesota Cities         262         10.05%         266           City of Eitzen         156         100.00%         156           Minnesota Association Of Small Cities         262         262         266           City of Elba         418         183         183           City of Elba         262         262         266           League Of Minnesota Cities         262         266         262         266           City of Elbow Lake         262         26         265         262         266           League Of Minnesota Cities         975         98         291         100.05%         67           Minnesota Association Of Small Cities         291         100.00%         291         358           City of Elizabeth         262         10.05%         26         358           League Of Minnesota Cities         262         10.05%         26           Minnesota Association Of Small Cities         262         100.05%         26           Minnesota Association Of Small Cities         262         10.05%         26           Minnesota Association Of Small Cities         9,503         10.05%         26	Municipal Legislative Commission	11,819	60.00%	7,091
League Of Minnesota Cities         262         10.05%         26           City of Elizen         262         260         260           Minnesota Association Of Small Cities         156         100.00%         156           City of Elba         418         183           City of Elba         262         10.05%         26           League Of Minnesota Cities         262         10.05%         26           City of Elbow Lake         262         26         26           League Of Minnesota Cities         975         10.05%         98           City of Elizin         262         26         26           League Of Minnesota Cities         975         98         291         100.00%         291           City of Elizabeth         291         100.00%         291         358         358           City of Elizabeth         2283         58.91%         1.345           Leazue Of Minnesota Cities         9.503         10.05%         955           North Metro Highway 10 Corridor Coalition         2.283         58.91%         1.345           City of Elizabeth         11.786         2.300         222         226           City of Elkton         100.05%         955		40,460		11,786
262         262         26           City of Eitzen         262         10.05%         26           Minnesota Association Of Small Cities         156         100.00%         156           City of Elba         418         183           League Of Minnesota Cities         262         10.05%         26           City of Elba         262         10.05%         26           League Of Minnesota Cities         262         26         26           City of Elgin         262         210.05%         98           City of Elgin         975         98         21         100.00%         291           League Of Minnesota Cities         291         100.00%         291         200.00%         291           League Of Minnesota Cities         262         10.05%         67         358           City of Elizabeth         295         358         20         20         26           League Of Minnesota Cities         262         10.05%         95         358           City of Elk River         2283         58.91%         1.345           League Of Minnesota Cities         9.503         10.05%         955           North Metro Highway 10 Corridor Coalition         2.283	•			
City of Elizen         262         10.05%         26           Minnesota Association Of Small Cities         156         100.00%         156           City of Elba         418         183           City of Elbo         262         10.05%         26           City of Elbow Lake         262         26           League Of Minnesota Cities         975         10.05%         98           City of Elgin         775         98           League Of Minnesota Cities         664         10.05%         67           Minnesota Association Of Small Cities         291         100.00%         291           League Of Minnesota Cities         262         10.05%         26           Minnesota Association Of Small Cities         291         100.00%         291           League Of Minnesota Cities         262         10.05%         26           Minnesota Association Of Small Cities         142         100.00%         142           League Of Minnesota Cities         283         58.91%         1.345           Vity of Elk River         223         58.91%         1.345           League Of Minnesota Cities         418         10.05%         42           Minnesota Association Of Small Cities         180	League Of Minnesota Cities		10.05%	26
League Of Minnesota Cities         262         10.05%         26           Minnesota Association Of Small Cities         188         183           City of Elba         262         10.05%         26           League Of Minnesota Cities         262         262         26           City of Elbow Lake         262         26         26           League Of Minnesota Cities         975         98         275         98           City of Elgin         291         100.05%         27         358           League Of Minnesota Cities         664         10.05%         26           Minnesota Association Of Small Cities         262         10.00%         291           League Of Minnesota Cities         262         10.05%         26           Minnesota Association Of Small Cities         262         10.05%         26           Minnesota Association Of Small Cities         262         10.05%         26           Minnesota Association Of Small Cities         262         10.05%         26           Minnesota Cities         2,283         58.91%         1,345           League Of Minnesota Cities         9.503         10.05%         42           Minnesota Association Of Small Cities         11,786         <	City of Fitzan	262		26
Minnesota Association Of Small Cities         156         100.00%         156           City of Elba         183         183           League Of Minnesota Cities         262         10.05%         26           City of Elbow Lake         262         10.05%         98           League Of Minnesota Cities         975         10.05%         98           City of Elgin         975         10.05%         98           League Of Minnesota Cities         664         10.05%         67           Minnesota Association Of Small Cities         291         100.00%         291           League Of Minnesota Cities         262         10.05%         26           Minnesota Association Of Small Cities         9,503         10.05%         95           North Metro Highway 10 Corridor Coalition         2,283         38.91%         1,345           League Of Minnesota Cities         418         100.00%         180           League Of Minnesota Cities         262         10	•	262	10.05%	26
418         183           City of Elba         262         10.05%         26           City of Elbow Lake         262         26         26           League Of Minnesota Cities         975         10.05%         98           City of Elgin         975         98         98           League Of Minnesota Cities         664         10.05%         67           Minnesota Association Of Small Cities         291         100.00%         291           League Of Minnesota Cities         262         10.05%         67           Minnesota Association Of Small Cities         295         358           City of Elizabeth         262         10.00%         142           League Of Minnesota Cities         262         10.05%         26           Minnesota Association Of Small Cities         142         100.00%         142           League Of Minnesota Cities         9,503         10.05%         955           North Metro Highway 10 Corridor Coalition         2,283         58.91%         1,345           League Of Minnesota Cities         418         100.00%         180           League Of Minnesota Cities         262         10.05%         26           City of Elkon         2262         2				
City of Elba         262         10.05%         26           City of Elbow Lake         262         26           League Of Minnesota Cities         975         10.05%         98           Or of Elgin         975         98         975         98           City of Elgin         664         10.05%         67           Minnesota Association Of Small Cities         291         100.00%         291           Output         955         358         358           City of Elizabeth         262         10.05%         26           Minnesota Association Of Small Cities         262         10.05%         26           Minnesota Association Of Small Cities         262         10.05%         26           Minnesota Association Of Small Cities         142         100.00%         142           League Of Minnesota Cities         2,283         58.91%         1,345           North Metro Highway 10 Corridor Coalition         2,283         58.91%         1,345           League Of Minnesota Cities         11,786         2,300         222           City of Elko         262         10.05%         42           League Of Minnesota Cities         262         10.05%         26           L	Whilesow Association of Shah Offes		100.0070	
League Of Minnesota Cities         262         10.05%         266           City of Elbow Lake         262         266           League Of Minnesota Cities         975         10.05%         98           City of Elgin         975         98           League Of Minnesota Cities         664         10.05%         67           Minnesota Association Of Small Cities         291         100.00%         291           Use of Elizabeth         955         358           City of Elizabeth         262         10.05%         26           League Of Minnesota Cities         262         10.00%         291           Use of Elizabeth         262         10.05%         26           League Of Minnesota Cities         262         10.05%         26           Minnesota Association Of Small Cities         9,503         10.05%         95           North Metro Highway 10 Corridor Coalition         2,283         58.91%         1,345           League Of Minnesota Cities         418         100.00%         180           League Of Minnesota Cities         180         100.00%         180           League Of Minnesota Cities         262         26         26           City of Elkon         262	City of Elba	-		
City of Elbow Lake         975         10.05%         98           City of Elgin         975         98           League Of Minnesota Cities         664         10.05%         67           Minnesota Association Of Small Cities         291         100.00%         291           Minnesota Association Of Small Cities         291         100.00%         291           League Of Minnesota Cities         955         358           City of Elizabeth         262         10.05%         26           League Of Minnesota Cities         142         100.00%         142           League Of Minnesota Cities         262         10.05%         955           North Metro Highway 10 Corridor Coalition         2.283         58.91%         1.345           City of Elko         11,786         2.300         2.300           City of Elko         11,786         2.300         2.200           City of Elko         11,786         2.300         2.22           City of Elko         10.05%         42         Minnesota Association Of Small Cities         180         100.00%         180           League Of Minnesota Cities         262         10.05%         26         262         26         26           City of Elk	-	262	10.05%	26
League Of Minnesota Cities         975         10.05%         98           975         98         975         98           City of Elgin         71         100.05%         67           League Of Minnesota Cities         664         10.05%         67           Minnesota Association Of Small Cities         291         100.00%         291           955         358           City of Elizabeth         262         10.05%         26           Minnesota Association Of Small Cities         242         100.00%         142           0         404         169         169           City of Elk River         2233         35.891%         1,345           League Of Minnesota Cities         9.503         10.05%         42           Minnesota Association Of Small Cities         418         10.05%         42           Minnesota Association Of Small Cities         11,786         2,300           City of Elko         262         10.05%         42           Minnesota Association Of Small Cities         262         10.05%         42           Minnesota Association Of Small Cities         262         26         26           City of Elkon         245         100.05%         50		262		26
975         98           City of Elgin         664         10.05%         67           League Of Minnesota Cities         291         100.00%         291           955         358           City of Elizabeth         955         358           League Of Minnesota Cities         262         10.05%         26           Minnesota Association Of Small Cities         142         100.00%         142           0         404         169         169           City of Elk River         2,283         58.91%         1,345           League Of Minnesota Cities         9.503         10.05%         955           North Metro Highway 10 Corridor Coalition         2,283         58.91%         1,345           League Of Minnesota Cities         418         10.05%         42           Minnesota Association Of Small Cities         180         100.00%         180           City of Elkon         262         10.05%         26           202         204         262         26           City of Elkton         262         20         26           League Of Minnesota Cities         205         205         206           City of Elkon         245         100.00%	•			
City of Elgin         664         10.05%         67           Minnesota Association Of Small Cities         291         100.00%         291           955         358           City of Elizabeth         262         10.05%         26           Minnesota Association Of Small Cities         142         100.00%         142           Minnesota Association Of Small Cities         142         100.00%         142           City of Elk River         404         169           League Of Minnesota Cities         9.503         10.05%         955           North Metro Highway 10 Corridor Coalition         2.283         58.91%         1.345           League Of Minnesota Cities         9.503         10.05%         42           Minnesota Association Of Small Cities         11.786         2.300           City of Elko         11.786         2.300           League Of Minnesota Cities         180         100.00%         180           League Of Minnesota Cities         262         10.05%         42           Minnesota Association Of Small Cities         262         10.05%         26           City of Elkton         262         266         26           League Of Minnesota Cities         500         10.05% </td <td>League Of Minnesota Cities</td> <td></td> <td>10.05%</td> <td>98</td>	League Of Minnesota Cities		10.05%	98
League Of Minnesota Cities         664         10.05%         67           Minnesota Association Of Small Cities         291         100.00%         291           Sector         955         358           City of Elizabeth         262         10.05%         26           League Of Minnesota Cities         142         100.00%         142           City of Elk River         404         169           City of Elk River         2,283         58.91%         1,345           League Of Minnesota Cities         9,503         10.05%         955           North Metro Highway 10 Corridor Coalition         2,283         58.91%         1,345           League Of Minnesota Cities         418         10.05%         42           Minnesota Association Of Small Cities         180         100.00%         180           League Of Minnesota Cities         262         10.05%         42           Minnesota Association Of Small Cities         180         100.00%         180           League Of Minnesota Cities         262         26         26           City of Elkton         262         26         26           League Of Minnesota Cities         200         10.05%         50           Minnesota Associati		975		98
Minnesota Association Of Small Cities         291         100.00%         291           955         358           City of Elizabeth         262         10.05%         26           Minnesota Association Of Small Cities         142         100.00%         142           City of Elk River         404         169           League Of Minnesota Cities         9.503         10.05%         955           North Metro Highway 10 Corridor Coalition         2.283         58.91%         1.345           League Of Minnesota Cities         9.503         10.05%         955           North Metro Highway 10 Corridor Coalition         2.283         58.91%         1.345           League Of Minnesota Cities         418         100.00%         180           League Of Minnesota Cities         180         100.00%         180           League Of Minnesota Cities         262         10.05%         26           City of Elkton         262         266         26           League Of Minnesota Cities         262         10.05%         50           Minnesota Association Of Small Cities         245         100.00%         245           City of Elkon         745         296         245           League Of Minnesota Citi	• •		10.050/	
955         358           City of Elizabeth         262         10.05%         26           Minnesota Association Of Small Cities         142         100.00%         142           City of Elk River         404         169           League Of Minnesota Cities         9,503         10.05%         955           North Metro Highway 10 Corridor Coalition         2,283         58.91%         1,345           League Of Minnesota Cities         9,503         10.05%         955           North Metro Highway 10 Corridor Coalition         2,283         58.91%         1,345           League Of Minnesota Cities         418         10.05%         42           Minnesota Association Of Small Cities         180         100.00%         180           League Of Minnesota Cities         262         10.05%         26           City of Elkton         262         26         262           League Of Minnesota Cities         245         100.00%         245           Minnesota Association Of Small Cities         245         100.00%         245           City of Elleworth         745         296         245           City of Ellsworth         238         100.00%         238				
City of Elizabeth         262         10.05%         26           Minnesota Association Of Small Cities         142         100.00%         142           404         169           City of Elk River         404         169           League Of Minnesota Cities         9,503         10.05%         955           North Metro Highway 10 Corridor Coalition         2,283         58.91%         1,345           League Of Minnesota Cities         9,503         10.05%         42           Minnesota Association Of Small Cities         418         10.05%         42           Minnesota Association Of Small Cities         418         100.00%         180           League Of Minnesota Cities         262         10.05%         26           City of Elkton         598         2222           City of Ellendale         262         10.05%         26           League Of Minnesota Cities         262         10.05%         50           Minnesota Association Of Small Cities         245         100.00%         245           City of Ellendale         745         296         296           City of Ellendale         745         296         245           City of Ellsworth         745         296	Minnesota Association Of Sman Cities		100.00%	
League Of Minnesota Cities         262         10.05%         266           Minnesota Association Of Small Cities         142         100.00%         142           404         169           City of Elk River         700.00%         10.05%         955           North Metro Highway 10 Corridor Coalition         2,283         58.91%         1,345           City of Elko         11,786         2,300           City of Elko         180         100.00%         180           League Of Minnesota Cities         418         10.05%         422           Minnesota Association Of Small Cities         180         100.00%         180           League Of Minnesota Cities         262         10.05%         26           City of Elkton         262         260         26           League Of Minnesota Cities         262         10.05%         26           City of Ellendale         262         26         26           City of Ellendale         745         296           City of Ellsworth         745         296     <	City of Elizabeth	755		550
Minnesota Association Of Small Cities         142         100.00%         142           404         169           City of Elk River	•	262	10.05%	26
404         169           City of Elk River         9,503         10.05%         955           North Metro Highway 10 Corridor Coalition         2,283         58.91%         1,345           11,786         2,300           City of Elko         11,786         2,300           City of Elko         180         100.05%         42           Minnesota Cities         418         10.05%         42           Minnesota Association Of Small Cities         180         100.00%         180           League Of Minnesota Cities         262         10.05%         26           City of Elkton         262         10.05%         26           League Of Minnesota Cities         262         10.05%         26           City of Ellendale         262         10.05%         50           League Of Minnesota Cities         500         10.05%         50           Minnesota Association Of Small Cities         245         100.00%         245           City of Ellsworth         745         296         296           City of Ellsworth         238         100.00%         238				
League Of Minnesota Cities       9,503       10.05%       955         North Metro Highway 10 Corridor Coalition       2,283       58.91%       1,345         11,786       2,300         City of Elko       11,786       2,300         League Of Minnesota Cities       418       10.05%       42         Minnesota Association Of Small Cities       180       100.00%       180         League Of Minnesota Cities       262       10.05%       26         City of Elkton       262       26       26         League Of Minnesota Cities       262       10.05%       50         Minnesota Association Of Small Cities       500       10.05%       50         Minnesota Association Of Small Cities       245       100.00%       245         City of Ellendale       745       296         City of Ellsworth       245       100.00%       245         League Of Minnesota Cities       466       10.05%       47         Minnesota Association Of Small Cities       238       100.00%       238		404		169
North Metro Highway 10 Corridor Coalition         2,283         58.91%         1,345           11,786         2,300           City of Elko         418         10.05%         42           Minnesota Association Of Small Cities         418         10.05%         42           Minnesota Association Of Small Cities         180         100.00%         180           City of Elkton         598         222           City of Ellendale         262         10.05%         26           City of Ellendale         262         26         26           City of Ellendale         245         100.00%         245           Minnesota Association Of Small Cities         245         100.00%         245           City of Ellsworth         245         296         296           City of Ellsworth         238         100.00%         238	•			
11,786       2,300         City of Elko         League Of Minnesota Cities       418       10.05%       42         Minnesota Association Of Small Cities       180       100.00%       180         598       222         City of Elkton         League Of Minnesota Cities       262       10.05%       26         City of Ellendale         League Of Minnesota Cities       500       10.05%       50         Minnesota Association Of Small Cities       245       100.00%       245         City of Ellendale         League Of Minnesota Cities       245       100.00%       245         City of Ellsworth         League Of Minnesota Cities       466       10.05%       47         Minnesota Association Of Small Cities       238       100.00%       238				
City of Elko         418         10.05%         42           Minnesota Association Of Small Cities         180         100.00%         180           S98         222           City of Elkton         262         10.05%         26           League Of Minnesota Cities         262         10.05%         26           City of Ellendale         262         200         26           League Of Minnesota Cities         245         100.00%         245           Minnesota Association Of Small Cities         245         100.00%         245           City of Elleworth         245         296         245           City of Ellsworth         466         10.05%         47           Minnesota Association Of Small Cities         238         100.00%         238	North Metro Highway 10 Corridor Coalition		58.91%	
League Of Minnesota Cities       418       10.05%       42         Minnesota Association Of Small Cities       180       100.00%       180         S98       222         City of Elkton       262       10.05%       26         League Of Minnesota Cities       262       10.05%       26         City of Ellendale       262       26       26         League Of Minnesota Cities       500       10.05%       50         Minnesota Association Of Small Cities       245       100.00%       245         City of Ellsworth       296       296       296         City of Ellsworth       296       296       296         City of Ellsworth       296       296       296         City of Ellsworth       238       100.00%       238		11,/86		2,300
Minnesota Association Of Small Cities         180         100.00%         180           System         System <td>•</td> <td>/18</td> <td>10.05%</td> <td>12</td>	•	/18	10.05%	12
Signal         Signal<				
City of Elkton         262         10.05%         26           League Of Minnesota Cities         262         262         26           City of Ellendale         262         10.05%         50           League Of Minnesota Cities         500         10.05%         50           Minnesota Association Of Small Cities         245         100.00%         245           City of Ellsworth         745         296           City of Ellsworth         466         10.05%         47           Minnesota Association Of Small Cities         238         100.00%         238	Whilesow Association of Shah Offes		100.0070	
Z62Z62City of EllendaleLeague Of Minnesota Cities50010.05%50Minnesota Association Of Small Cities245100.00%245745296City of Ellsworth24610.05%47League Of Minnesota Cities46610.05%47Minnesota Association Of Small Cities238100.00%238	City of Elkton			
Z62         Z6           City of Ellendale         500         10.05%         50           League Of Minnesota Cities         245         100.00%         245           Minnesota Association Of Small Cities         745         296           City of Ellsworth         745         296           League Of Minnesota Cities         466         10.05%         47           Minnesota Association Of Small Cities         238         100.00%         238	League Of Minnesota Cities	262	10.05%	26
League Of Minnesota Cities         500         10.05%         50           Minnesota Association Of Small Cities         245         100.00%         245           745         296           City of Ellsworth         466         10.05%         47           League Of Minnesota Cities         466         10.05%         47           Minnesota Association Of Small Cities         238         100.00%         238		262		
Minnesota Association Of Small Cities245100.00%245745296City of Ellsworth46610.05%47League Of Minnesota Cities466100.00%238Minnesota Association Of Small Cities238100.00%238				
City of Ellsworth745296League Of Minnesota Cities46610.05%47Minnesota Association Of Small Cities238100.00%238				
City of Ellsworth46610.05%47League Of Minnesota Cities46610.05%47Minnesota Association Of Small Cities238100.00%238	Minnesota Association Of Small Cities		100.00%	
League Of Minnesota Cities46610.05%47Minnesota Association Of Small Cities238100.00%238	City of Elloworth	745		296
Minnesota Association Of Small Cities238100.00%238	•	166	10.050/	17
/04 285	minesou resociation of Shian Clues	704	100.0070	238

Name of Entity	Total Dues	Proportion of Dues Used for	Total Dues Used for
Association Name	Paid	Lobbying	Lobbying
City of Elmdale			
League Of Minnesota Cities	262	10.05%	<u>26</u> <b>26</b>
	262		26
City of Elmore League Of Minnesota Cities	601	10.05%	60
League Of Millinesota Cities	<u> </u>	10.0370	<u> </u>
City of Elrosa			
League Of Minnesota Cities	262	10.05%	26
	262		26
City of Ely	0 (54	10.050/	• (0
League Of Minnesota Cities Range Association Of Municipalities And Schools	2,674 700	10.05% 24.00%	269 168
Kange Association Of Municipanties And Schools	3,374	24.00%	437
City of Elysian	0,071		
League Of Minnesota Cities	428	10.05%	43
Minnesota Association Of Small Cities	217	100.00%	217
	645		260
City of Emily	(70	10.050/	(0
League Of Minnesota Cities Minnesota Association Of Small Cities	678 292	10.05% 100.00%	68 292
Winnesou Association of Sman effes	<u> </u>	100.0070	360
City of Emmons			
League Of Minnesota Cities	391	10.05%	<u> </u>
	391		39
City of Erhard	2(2	10.050/	26
League Of Minnesota Cities Minnesota Association Of Small Cities	262 142	10.05% 100.00%	26 142
Winnesota Association of Sinan effects	404	100.0070	169
City of Erskine			
League Of Minnesota Cities	394	10.05%	40
Minnesota Association Of Small Cities	208	100.00%	208
City of From	602		247
City of Evan League Of Minnesota Cities	262	10.05%	26
Minnesota Association Of Small Cities	129	10.03%	129
	391	100.0070	155
City of Evansville			
League Of Minnesota Cities	484	10.05%	49
Minnesota Association Of Small Cities	<u>240</u> 724	100.00%	240
City of Eveleth	/24		288
League Of Minnesota Cities	2,772	10.05%	279
Range Association Of Municipalities And Schools	700	24.00%	168
· · · · ·	3,472		447

		Proportion	
Name of Entity	Total	of Dues	Total Dues
Association Name	Dues Paid	Used for Lobbying	Used for Lobbying
City of Excelsior			
Association Of Metropolitan Municipalities	847	29.40%	249
League Of Minnesota Cities	1,751	10.05%	176
Minnesota Association Of Small Cities	751	100.00%	751
City of Eyota	3,349		1,176
League Of Minnesota Cities	1,231	10.05%	124
Minnesota Association Of Small Cities	521	100.00%	521
	1,752	10010070	645
City of Fairfax			
League Of Minnesota Cities	989	10.05%	99
Minnesota Association Of Small Cities	450	100.00%	450
City of Fairmont	1,439		549
Coalition Of Greater Minnesota Cities	12,268	30.50%	3,742
League Of Minnesota Cities	6,821	10.05%	686
Leugue of Mininebour Chief	19,089	10.0070	4,427
City of Falcon Heights	- )		,
Association Of Metropolitan Municipalities	1,850	29.40%	544
League Of Minnesota Cities	3,882	10.05%	390
	5,732		934
City of Faribault	25 446	20 500/	77(1
Coalition Of Greater Minnesota Cities League Of Minnesota Cities	25,446 11,458	30.50% 10.05%	7,761 1,152
Minnesota Environmental Science And Economic Review Board	5,345	1.60%	1,132
Winnesota Environmental Science And Leonomic Review Board	42,249	1.0070	8,998
City of Farmington			
Association Of Metropolitan Municipalities	3,214	29.40%	945
League Of Minnesota Cities	7,533	10.05%	757
	10,747		1,702
City of Farwell League Of Minnesota Cities	262	10.05%	26
	262	10.0370	<u> </u>
City of Federal Dam	202		-0
League Of Minnesota Cities	262	10.05%	26
	262		26 26
City of Felton	• • •		•
League Of Minnesota Cities	262	10.05%	26
Minnesota Association Of Small Cities	<u>149</u> <b>411</b>	100.00%	<u>149</u> 175
City of Fergus Falls	411		175
Coalition Of Greater Minnesota Cities	17,800	30.50%	5,429
League Of Minnesota Cities	8,067	10.05%	811
	0,007	-0.0070	011

		Proportion	
Name of Entity	Total	of Dues	Total Dues
Association Name	Dues Paid	Used for Lobbying	Used for Lobbying
Minnesota Environmental Science And Economic Review Board	3,850	1.60%	62
	29,717	1.0070	6,301
City of Fertile			
League Of Minnesota Cities	710	10.05%	71
Minnesota Association Of Small Cities	<u>320</u> <b>1,030</b>	100.00%	<u>320</u> <b>392</b>
City of Fifty Lakes	1,030		372
League Of Minnesota Cities	363	10.05%	36
	363		<u>36</u> <b>36</b>
City of Finlayson			
League Of Minnesota Cities	309	10.05%	<u>31</u> <b>31</b>
	309		31
City of Fisher	202	10.050/	20
League Of Minnesota Cities Minnesota Association Of Small Cities	393 207	10.05% 100.00%	39 207
Winnesota Association of Sinan Cities	<u> </u>	100.0070	247
City of Flensburg			
League Of Minnesota Cities	262	10.05%	26
	262		26
City of Floodwood		4 0 0 70 /	
League Of Minnesota Cities Minnesota Association Of Small Cities	440 236	10.05% 100.00%	44 236
Miniesota Association Of Shian Chies	<u> </u>	100.0070	230
City of Foley	070		200
League Of Minnesota Cities	1,585	10.05%	159
Minnesota Association Of Small Cities	699	100.00%	699
	2,284		858
City of Forada		10.050/	26
League Of Minnesota Cities	262	10.05%	<u>26</u> <b>26</b>
City of Forest Lake	262		20
League Of Minnesota Cities	8,535	10.05%	858
	8,535		858
City of Foreston			
League Of Minnesota Cities	361	10.05%	<u>36</u> <b>36</b>
	361		36
City of Fort Ripley	2(2	10.050/	20
League Of Minnesota Cities	<u>262</u> 262	10.05%	<u>26</u> 26
City of Fosston	202		20
League Of Minnesota Cities	1,183	10.05%	119
Minnesota Association Of Small Cities	495	100.00%	495
	1,678		614

		Proportion	
	Total	of Dues	<b>Total Dues</b>
Name of Entity	Dues	Used for	Used for
Association Name	Paid	Lobbying	Lobbying
City of Fountain			
League Of Minnesota Cities	329	10.05%	33
Minnesota Association Of Small Cities	180	100.00%	180
	509		213
City of Foxhome			
League Of Minnesota Cities	262	10.05%	26
Minnesota Association Of Small Cities	138	100.00%	138
	400		164
City of Franklin			
League Of Minnesota Cities	436	10.05%	44
Minnesota Association Of Small Cities	224	100.00%	224
	660		267
City of Frazee			
League Of Minnesota Cities	1,046	10.05%	105
Minnesota Association Of Small Cities	428	100.00%	428
	1,474		533
City of Freeborn			
League Of Minnesota Cities	303	10.05%	30
	303		30
City of Freeport			
League Of Minnesota Cities	406	10.05%	41
Minnesota Association Of Small Cities	240	100.00%	240
	646		280
City of Fridley			
Association Of Metropolitan Municipalities	6,925	29.40%	2,036
League Of Minnesota Cities	13,401	10.05%	1,347
	20,326		3,383
City of Frost	2(5	10.050/	27
League Of Minnesota Cities	265	10.05% 100.00%	27
Minnesota Association Of Small Cities	<u>158</u> <b>423</b>	100.00%	<u>158</u> <b>184</b>
City of Fulda	423		104
League Of Minnesota Cities	981	10.05%	99
Minnesota Association Of Small Cities	435	10.03%	
Winnesota Association Of Sinan Cities	<u> </u>	100.00%	<u>435</u> <b>533</b>
City of Garfield	1,710		555
League Of Minnesota Cities	286	10.05%	20
League OI Millinesota Cities	286	10.0370	<u>29</u> <b>29</b>
City of Garrison	200		2)
League Of Minnesota Cities	262	10.05%	26
Minnesota Association Of Small Cities	134	100.00%	134
manesour resourced of shigh offeet	396	100.0070	161
	570		101

City of Garvin League Of Minnesota Cities         262         10.05%         26           City of Gary League Of Minnesota Cities         262         10.05%         26           City of Gary League Of Minnesota Cities         1.672         10.05%         168           Minnesota Association Of Small Cities         734         100.00%         734           City of Gen Lake         2,406         902           League Of Minnesota Cities         382         38           City of Geneva League Of Minnesota Cities         382         10.05%         40           City of Geneva League Of Minnesota Cities         262         26         26           City of Geneva League Of Minnesota Cities         262         10.05%         40           City of Genota         402         400         40           League Of Minnesota Cities         262         26         26           City of Gibbon         262         26         26         26           City of Gibbon         209         10.05%         31         31           Minnesota Association Of Small Cities         1.372         10.05%         138           Minnesota Association Of Small Cities         590         100.05%         138           Minnesota Association Of Small Cities <th>Name of Entity Association Name</th> <th>Total Dues Paid</th> <th>Proportion of Dues Used for Lobbying</th> <th>Total Dues Used for Lobbying</th>	Name of Entity Association Name	Total Dues Paid	Proportion of Dues Used for Lobbying	Total Dues Used for Lobbying
262         262         26           City of Gary         262         26           League Of Minnesota Cities         262         26           City of Gaylord         262         26           League Of Minnesota Cities         1.672         10.05%         168           Minnesota Association Of Small Cities         734         100.00%         734           City of Gen Lake         2,406         902         38           League Of Minnesota Cities         382         38         38           City of Geneva         382         38         38           League Of Minnesota Cities         402         40         40           League Of Minnesota Cities         262         26         26           City of Genola         262         26         26           League Of Minnesota Cities         309         10.05%         31           Minnesota Association Of Small Cities         178         100.05%         31           Minnesota Association Of Small Cities         590         10.05%         65           City of Gibbon         265         10.05%         65           League Of Minnesota Cities         590         10.05%         138           Minnesota Associat	City of Garvin			
City of Gary         262         10.05%         266           City of Gaylord         262         260           League Of Minnesota Cities         1,672         10.05%         168           Minnesota Association Of Small Cities         734         100.00%         734           Minnesota Association Of Small Cities         734         100.00%         734           League Of Minnesota Cities         382         38           City of Gen Lake         2,406         902           League Of Minnesota Cities         382         38           City of Geneva         402         10.05%         40           League Of Minnesota Cities         262         10.05%         40           League Of Minnesota Cities         262         10.05%         31           League Of Minnesota Cities         262         10.05%         31           League Of Minnesota Cities         309         10.05%         31           League Of Minnesota Cities         178         100.00%         178           League Of Minnesota Cities         651         10.05%         65           City of Gibbon         262         262         209           League Of Minnesota Cities         1,372         10.05%         138 </td <td>League Of Minnesota Cities</td> <td>262</td> <td>10.05%</td> <td>26</td>	League Of Minnesota Cities	262	10.05%	26
League Of Minnesota Cities         262         262         26           City of Gaylord         262         26         26           Minnesota Association Of Small Cities         1,672         10,05%         168           Minnesota Association Of Small Cities         734         100,00%         734           League Of Minnesota Cities         382         10,05%         38           City of Gem Lake         382         38         38           League Of Minnesota Cities         382         38         38           City of Geneva         402         40         402         40           League Of Minnesota Cities         262         26         26         262         26           City of Genola         402         40 <td></td> <td>262</td> <td></td> <td>26</td>		262		26
City of Gaylord         League Of Minnesota Cities         1,672         10.05%         168           Minnesota Association Of Small Cities         734         100.00%         734           League Of Minnesota Cities         382         38           City of Gen Lake         382         38           League Of Minnesota Cities         382         38           City of Geneva         402         10.05%         40           League Of Minnesota Cities         402         40           City of Genola         262         10.05%         26           League Of Minnesota Cities         262         10.05%         31           Minnesota Association Of Small Cities         309         10.05%         31           Minnesota Association Of Small Cities         178         100.00%         178           League Of Minnesota Cities         651         10.05%         65           League Of Minnesota Cities         590         100.00%         590           Rage Association Of Small Cities         590         100.00%         590           Rage Of Minnesota Cities         651         10.5%         65           League Of Minnesota Cities         590         100.00%         590           Rage Association Of Sma		262	10.05%	26
City of Gaylord         League Of Minnesota Cities         1,672         10.05%         168           Minnesota Association Of Small Cities         734         100.00%         734           League Of Minnesota Cities         382         38           City of Gen Lake         382         38           League Of Minnesota Cities         382         38           City of Geneva         402         10.05%         40           League Of Minnesota Cities         402         40           City of Genola         262         10.05%         26           League Of Minnesota Cities         262         10.05%         31           Minnesota Association Of Small Cities         309         10.05%         31           Minnesota Association Of Small Cities         178         100.00%         178           League Of Minnesota Cities         651         10.05%         65           League Of Minnesota Cities         590         100.00%         590           Rage Association Of Small Cities         590         100.00%         590           Rage Of Minnesota Cities         651         10.5%         65           League Of Minnesota Cities         590         100.00%         590           Rage Association Of Sma	League Of Willinesola Cities	262	10.0370	20
League Of Minnesota Cities         1,672         10.05%         168           Minnesota Association Of Small Cities         734         100.00%         734           League Of Minnesota Cities         382         100.5%         38           City of Gen Lake         382         38           League Of Minnesota Cities         382         38           City of Geneva         402         10.05%         40           League Of Minnesota Cities         402         10.05%         40           City of Genola         262         10.05%         26           League Of Minnesota Cities         262         10.05%         31           Minnesota Association Of Small Cities         309         10.05%         31           Minnesota Association Of Small Cities         178         100.00%         178           League Of Minnesota Cities         651         10.05%         65           City of Gibbon         651         100.00%         190           League Of Minnesota Cities         1,372         10.05%         188           Minnesota Association Of Small Cities         590         100.00%         190           League Of Minnesota Cities         262         10.05%         188           Minnesota	City of Gaylord	202		20
Minnesota Association Of Small Cities         734         100.00%         734           City of Gem Lake         2,406         902           League Of Minnesota Cities         382         10.05%         38           City of Geneva         382         10.05%         40           League Of Minnesota Cities         402         402         40           City of Genola         262         10.05%         26           League Of Minnesota Cities         262         26         26           City of Genola         262         26         26           League Of Minnesota Cities         309         10.05%         31           Minnesota Association Of Small Cities         178         100.00%         178           League Of Minnesota Cities         651         10.05%         65           City of Gibbon         651         651         65           League Of Minnesota Cities         1,372         10.05%         138           Minnesota Association Of Small Cities         590         100.00%         590           League Of Minnesota Cities         2,662         896         65           City of Gilban         262         262         26           League Of Minnesota Cities <t< td=""><td>• •</td><td>1,672</td><td>10.05%</td><td>168</td></t<>	• •	1,672	10.05%	168
City of Gem Lake         382         10.05%         38           City of Geneva         382         382         38           City of Geneva         402         10.05%         40           League Of Minnesota Cities         402         10.05%         40           City of Genola         402         40         40           League Of Minnesota Cities         262         26         26           City of Ghent         262         26         26           League Of Minnesota Cities         309         10.05%         31           Minnesota Association Of Small Cities         309         10.05%         31           League Of Minnesota Cities         651         10.05%         65           City of Gibbon         209         209         209           League Of Minnesota Cities         651         10.05%         65           City of Gibbon         24.00%         138         Minnesota Association Of Small Cities         590         100.00%         590           Range Association Of Small Cities         700         24.00%         168         24.00%         168           City of Gilman         262         262         26         262         26         262         26	• *			734
League Of Minnesota Cities         382         10.05%         38           City of Geneva         382         38           League Of Minnesota Cities         402         10.05%         40           City of Genola         402         40           League Of Minnesota Cities         262         26           City of Genola         262         26           League Of Minnesota Cities         309         10.05%         31           Minnesota Association Of Small Cities         178         100.00%         178           Minnesota Association Of Small Cities         651         10.05%         65           City of Gibbon         487         209         209           League Of Minnesota Cities         651         10.05%         65           City of Gilbert         651         655         65           League Of Minnesota Cities         1,372         10.05%         138           Minnesota Association Of Small Cities         590         100.00%         590           Range Association Of Small Cities         262         10.05%         65           City of Glenan         2         262         26           League Of Minnesota Cities         2,366         30.50%         1.942		2,406		902
City of Geneva         402         10.05%         40           League Of Minnesota Cities         402         40           City of Genola         262         26           League Of Minnesota Cities         262         26           City of Ghent         262         26           League Of Minnesota Cities         309         10.05%         31           Minnesota Association Of Small Cities         178         100.00%         178           League Of Minnesota Cities         651         10.05%         65           City of Gibbon         651         651         65           League Of Minnesota Cities         651         10.05%         138           Minnesota Association Of Small Cities         590         100.00%         590           Range Association Of Small Cities         700         24.00%         168           Minnesota Association Of Small Cities         700         24.00%         168           City of Glencoe         262         262         26           City of Glencoe         262         26         26           Coalition Of Greater Minnesota Cities         3.815         10.05%         383           Minnesota Environmental Science And Economic Review Board         916	-			
City of Geneva         402         10.05%         40           League Of Minnesota Cities         402         40           City of Genola         262         26           League Of Minnesota Cities         262         26           City of Ghent         262         26           League Of Minnesota Cities         309         10.05%         31           Minnesota Association Of Small Cities         178         100.00%         178           League Of Minnesota Cities         651         10.05%         65           City of Gibbon         651         651         65           League Of Minnesota Cities         651         10.05%         138           Minnesota Association Of Small Cities         590         100.00%         590           Range Association Of Small Cities         700         24.00%         168           Minnesota Association Of Small Cities         700         24.00%         168           City of Glencoe         262         262         26           City of Glencoe         262         26         26           Coalition Of Greater Minnesota Cities         3.815         10.05%         383           Minnesota Environmental Science And Economic Review Board         916	League Of Minnesota Cities		10.05%	38
League Of Minnesota Cities         402         10.05%         40           City of Genola         402         40           League Of Minnesota Cities         262         10.05%         26           City of Genola         262         26         26           City of Ghent         262         26         26           League Of Minnesota Cities         309         10.05%         31           Minnesota Association Of Small Cities         178         100.00%         178           City of Gibbon         265         651         10.05%         65           League Of Minnesota Cities         651         10.05%         65           City of Gibbon         209         209         209         209           League Of Minnesota Cities         1,372         10.05%         65         651         651         65           City of Gibert         262         200         26         262         896         262         10.05%         188           Minnesota Association Of Small Cities         590         100.00%         590         100.05%         262         26         262         26         26         26         26         26         26         26         26         2		382		38
40240City of Genola26210.05%26League Of Minnesota Cities26226City of Ghent26226League Of Minnesota Cities30910.05%31Minnesota Association Of Small Cities178100.00%178City of Gibbon487209League Of Minnesota Cities65110.05%65City of Gibbon65165165League Of Minnesota Cities590100.00%590Minnesota Association Of Small Cities590100.00%590Range Association Of Small Cities2,662896City of Gilman26226League Of Minnesota Cities26226City of Gencoe26226Coalition Of Greater Minnesota Cities3,81510.05%383Minnesota Environmental Science And Economic Review Board9161.60%15City of Glenville11,0992,3402340City of Glenville59010.05%59590	•	402	10.050/	40
City of GenolaLeague Of Minnesota Cities26210.05%26City of Ghent26226League Of Minnesota Cities30910.05%31Minnesota Association Of Small Cities178100.00%178Very of Gibbon487209City of Gibbon65165165League Of Minnesota Cities65110.05%65City of Gibbert65165165League Of Minnesota Cities1,37210.05%138Minnesota Association Of Small Cities590100.00%590Range Association Of Small Cities2,662896City of Gilman26210.05%26League Of Minnesota Cities26210.05%26City of Glence262266262City of Glence3,81510.05%383Minnesota Environmental Science And Economic Review Board9161.60%15Uty of Glenville11,0992,3402,340City of Glenville59010.05%59590	League Of Minnesota Cities		10.05%	
League Of Minnesota Cities         262         10.05%         26           City of Ghent         10.05%         31           Minnesota Association Of Small Cities         309         10.05%         31           Minnesota Association Of Small Cities         178         100.00%         178           City of Gibbon         487         209           City of Gilbert         651         10.05%         65           League Of Minnesota Cities         651         10.05%         138           Minnesota Association Of Small Cities         590         100.00%         590           Range Association Of Small Cities         590         100.00%         590           Range Association Of Municipalities And Schools         700         24.00%         168           League Of Minnesota Cities         262         10.05%         26           City of Gilman         262         20         26           Coalition Of Greater Minnesota Cities         6,368         30.50%         1,942           League Of Minnesota Cities         3,815         10.05%         383           Minnesota Environmental Science And Economic Review Board         916         1.60%         15           Up of Glenville         11,099         2,340         2	City of Genola	702		<b>T</b> U
City of Ghent30910.05%31Minnesota Association Of Small Cities178100.00%178Minnesota Association Of Small Cities178100.00%178League Of Minnesota Cities65110.05%65City of Gibbon651651655League Of Minnesota Cities1,37210.05%138Minnesota Association Of Small Cities590100.00%590Range Association Of Municipalities And Schools70024.00%168City of Gilman2,662896896City of Glencoe26210.05%383Minnesota Cities2,3403.81510.05%383Minnesota Environmental Science And Economic Review Board9161.60%15City of Glenville11,0992,3402,340City of Glenville59010.05%5910.05%59	•	262	10.05%	26
City of Ghent30910.05%31Minnesota Association Of Small Cities178100.00%178Minnesota Association Of Small Cities178100.00%178League Of Minnesota Cities65110.05%65City of Gibbon651651655League Of Minnesota Cities1,37210.05%138Minnesota Association Of Small Cities590100.00%590Range Association Of Municipalities And Schools70024.00%168City of Gilman2,662896896City of Glencoe26210.05%383Minnesota Cities2,3403.81510.05%383Minnesota Environmental Science And Economic Review Board9161.60%15City of Glenville11,0992,3402,340City of Glenville59010.05%5910.05%59			10.0070	26
League Of Minnesota Cities         309         10.05%         31           Minnesota Association Of Small Cities         178         100.00%         178           City of Gibbon         487         209           City of Gibbon         651         10.05%         65           League Of Minnesota Cities         651         10.05%         65           City of Gibbert         651         651         65           League Of Minnesota Cities         1,372         10.05%         138           Minnesota Association Of Small Cities         590         100.00%         590           Range Association Of Municipalities And Schools         700         24.00%         168           League Of Minnesota Cities         2,662         896         262           City of Gilman         2         266         262         266           Coalition Of Greater Minnesota Cities         3,815         10.05%         383           Minnesota Environmental Science And Economic Review Board         916         1.60%         15           City of Glenville         11,099         2,340         2,340	City of Ghent			
487         209           City of Gibbon         651         10.05%         65           651         651         65         65           City of Gilbert         1,372         10.05%         138           Minnesota Association Of Small Cities         590         100.00%         590           Range Association Of Municipalities And Schools         700         24.00%         168           League Of Minnesota Cities         262         896         896           City of Gilman         262         26         26           Coalition Of Greater Minnesota Cities         6,368         30.50%         1,942           League Of Minnesota Cities         6,368         30.50%         1,942           League Of Minnesota Cities         3,815         10.05%         383           Minnesota Environmental Science And Economic Review Board         916         1.60%         15           Uty of Glenville         11,099         2,340         2,340	-	309	10.05%	31
City of Gibbon         651         10.05%         655           City of Gilbert         651         651         655           League Of Minnesota Cities         1,372         10.05%         138           Minnesota Association Of Small Cities         590         100.00%         590           Range Association Of Municipalities And Schools         700         24.00%         168           Z,662         896         896         896           City of Gilman         262         262         26           League Of Minnesota Cities         262         262         26           City of Glencoe         262         26         262         26           City of Glencoe         3,815         10.05%         383           Minnesota Cities         3,815         10.05%         383           Minnesota Environmental Science And Economic Review Board         916         1.60%         15           Uty of Glenville         11,099         2,340         2,340	Minnesota Association Of Small Cities		100.00%	178
League Of Minnesota Cities         651         10.05%         65           City of Gilbert         651         651         651           League Of Minnesota Cities         1,372         10.05%         138           Minnesota Association Of Small Cities         590         100.00%         590           Range Association Of Municipalities And Schools         700         24.00%         168           Z,662         896         262         262         266           City of Gilman         262         262         266           City of Glencoe         262         266         262         266           City of Glencoe         3,815         10.05%         383           Minnesota Cities         6,368         30.50%         1,942           League Of Minnesota Cities         3,815         10.05%         383           Minnesota Environmental Science And Economic Review Board         916         1.60%         15           11,099         2,340         2,340         2,340         2,340		487		209
City of Gilbert65165City of Gilbert1,37210.05%138Minnesota Association Of Small Cities590100.00%590Range Association Of Municipalities And Schools70024.00%1682,662896City of GilmanLeague Of Minnesota Cities26210.05%26Coalition Of Greater Minnesota Cities6,36830.50%1,942League Of Minnesota Cities6,36830.50%1,942League Of Minnesota Cities3,81510.05%383Minnesota Environmental Science And Economic Review Board9161.60%1511,0992,340City of Glenville59010.05%59	•			
City of Gilbert1,37210.05%138Minnesota Association Of Small Cities590100.00%590Range Association Of Municipalities And Schools70024.00%1682,6628962,662896City of Gilman26210.05%26League Of Minnesota Cities26210.05%26City of Glencoe262266262Coalition Of Greater Minnesota Cities6,36830.50%1,942League Of Minnesota Cities3,81510.05%383Minnesota Environmental Science And Economic Review Board9161.60%1511,0992,3402,340City of Glenville59010.05%59	League Of Minnesota Cities		10.05%	65
League Of Minnesota Cities1,37210.05%138Minnesota Association Of Small Cities590100.00%590Range Association Of Municipalities And Schools70024.00%168 <b>2,662896</b> City of Gilman26210.05%26League Of Minnesota Cities26210.05%26City of Glencoe2622626City of Glencoe3,81510.05%383Minnesota Cities6,36830.50%1,942League Of Minnesota Cities3,81510.05%383Minnesota Environmental Science And Economic Review Board9161.60%15City of Glenville11,0992,340City of Glenville59010.05%59	City of Cills and	651		65
Minnesota Association Of Small Cities590100.00%590Range Association Of Municipalities And Schools70024.00%1682,6622,662896City of Gilman26210.05%26League Of Minnesota Cities2622626Coalition Of Greater Minnesota Cities6,36830.50%1,942League Of Minnesota Cities3,81510.05%383Minnesota Environmental Science And Economic Review Board9161.60%15City of Glenville11,0992,340City of Glenville59010.05%59	•	1 272	10.050/	120
Range Association Of Municipalities And Schools70024.00%1682,662896City of Gilman26210.05%26League Of Minnesota Cities26226226Coalition Of Greater Minnesota Cities6,36830.50%1,942League Of Minnesota Cities3,81510.05%383Minnesota Environmental Science And Economic Review Board9161.60%15City of Glenville2,340League Of Minnesota Cities59010.05%59	1)			
City of Gilman2,662896League Of Minnesota Cities26210.05%26City of Glencoe26226Coalition Of Greater Minnesota Cities6,36830.50%1,942League Of Minnesota Cities3,81510.05%383Minnesota Environmental Science And Economic Review Board9161.60%1511,0992,340City of Glenville59010.05%59				
League Of Minnesota Cities26210.05%2626226226City of Glencoe6,36830.50%1,942League Of Minnesota Cities6,36830.50%1,942Minnesota Cities3,81510.05%383Minnesota Environmental Science And Economic Review Board9161.60%15 <b>11,0992,340</b> City of Glenville59010.05%59	, , ,			
City of GlencoeCoalition Of Greater Minnesota Cities6,36830.50%1,942League Of Minnesota Cities3,81510.05%383Minnesota Environmental Science And Economic Review Board9161.60%15 <b>11,0992,340</b> City of GlenvilleLeague Of Minnesota Cities59010.05%59	City of Gilman			
City of GlencoeCoalition Of Greater Minnesota Cities6,36830.50%1,942League Of Minnesota Cities3,81510.05%383Minnesota Environmental Science And Economic Review Board9161.60%15 <b>11,0992,340</b> City of GlenvilleLeague Of Minnesota Cities59010.05%59	League Of Minnesota Cities	262	10.05%	26
Coalition Of Greater Minnesota Cities6,36830.50%1,942League Of Minnesota Cities3,81510.05%383Minnesota Environmental Science And Economic Review Board9161.60%15 <b>11,0992,340</b> City of GlenvilleLeague Of Minnesota Cities59010.05%59		262		26
League Of Minnesota Cities3,81510.05%383Minnesota Environmental Science And Economic Review Board9161.60%1511,0992,340City of GlenvilleLeague Of Minnesota Cities59010.05%59	•		/	
Minnesota Environmental Science And Economic Review Board9161.60%1511,0992,340City of Glenville59010.05%59				
11,099         2,340           City of Glenville         590         10.05%         59				
City of GlenvilleLeague Of Minnesota Cities59010.05%59	Winnesota Environmental Science And Economic Review Board		1.00/0	
League Of Minnesota Cities59010.05%59	City of Glenville	, 0 / /		_,• ••
	•	590	10.05%	59
	·	590		59

	Total	Proportion	
Name of Entity	Dues	of Dues Used for	Total Dues Used for
Association Name	Paid		Lobbying
City of Glenwood			
League Of Minnesota Cities	1,890	10.05%	190
	1,890		190
City of Glyndon	010		
League Of Minnesota Cities Minnesota Association Of Small Cities	819 332	10.05% 100.00%	82
Minnesota Association Of Small Cities	<u> </u>	100.00%	<u> </u>
City of Golden Valley	1,131		415
Association Of Metropolitan Municipalities	5,861	29.40%	1,723
League Of Minnesota Cities	11,300	10.05%	1,136
North Metro Highway 100 Council	3,500	66.90%	2,341
	20,661		5,200
City of Gonvick	205	10.050/	20
League Of Minnesota Cities	<u> </u>	10.05%	<u> </u>
City of Good Thunder	295		50
League Of Minnesota Cities	502	10.05%	50
Minnesota Association Of Small Cities	245	100.00%	245
	747	, .	296
City of Goodhue			
League Of Minnesota Cities	631	10.05%	63
	631		63
City of Goodridge	2.62	10.050/	
League Of Minnesota Cities	<u>262</u> 262	10.05%	<u>26</u> <b>26</b>
City of Goodview	202		20
Coalition Of Greater Minnesota Cities	4,415	30.50%	1,347
League Of Minnesota Cities	2,431	10.05%	244
	6,846		1,591
City of Graceville			
League Of Minnesota Cities	511	10.05%	51
Minnesota Association Of Small Cities	260	100.00%	260
	771		311
City of Granada League Of Minnesota Cities	211	10.05%	21
League OI Winnesota Cities	<u>311</u> <b>311</b>	10.03%	<u>31</u> <b>31</b>
City of Grand Marais	511		51
League Of Minnesota Cities	1,029	10.05%	103
Minnesota Association Of Small Cities	429	100.00%	429
	1,458		532
City of Grand Meadow			
League Of Minnesota Cities	746	10.05%	75
Minnesota Association Of Small Cities	344	100.00%	344
	1,090		419

Name of Entity Association Name	Total Dues Paid	Proportion of Dues Used for Lobbying	Total Dues Used for Lobbying
City of Grand Rapids			
Coalition Of Greater Minnesota Cities	9,729	30.50%	2,967
League Of Minnesota Cities	5,125	10.05%	515
Range Association Of Municipalities And Schools	<u>950</u> <b>15,804</b>	24.00%	<u> </u>
City of Granite Falls	15,004		3,710
Coalition Of Utility Cities	1,851	37.74%	699
League Of Minnesota Cities	2,220	10.05%	223
	4,071	1010070	922
City of Grant	,		
League Of Minnesota Cities	2,883	10.05%	290
	2,883		290
City of Grasston			
League Of Minnesota Cities	262	10.05%	26
	262		26
City of Green Isle	222	10.050/	22
League Of Minnesota Cities Minnesota Association Of Small Cities	323 172	10.05% 100.00%	32 172
	<u> </u>	100.00%	<u> </u>
City of Greenbush	475		203
League Of Minnesota Cities	635	10.05%	64
League of Miniesota Oracs	635	10.0270	<u>64</u> 64
City of Greenfield			
League Of Minnesota Cities	1,856	10.05%	187
Minnesota Association Of Small Cities	575	100.00%	575
	2,431		761
City of Greenwald			
League Of Minnesota Cities	262	10.05%	26
	262		26
City of Greenwood League Of Minnesota Cities	507	10.05%	(0
League OI Minnesota Cities	<u> </u>	10.05%	<u> </u>
City of Grey Eagle	371		00
League Of Minnesota Cities	323	10.05%	32
League of minicoou offics	323	10.0270	<u>32</u> <b>32</b>
City of Grove City			
League Of Minnesota Cities	513	10.05%	52
Minnesota Association Of Small Cities	247	100.00%	247
City of Grygla	760		299
League Of Minnesota Cities	262	10.05%	26
Minnesota Association Of Small Cities	159	100.00%	159
	421		185

Nome of Entity	Total	Proportion of Dues	Total Dues
Name of Entity Association Name	Dues Paid	Used for Lobbying	Used for Lobbying
City of Gully			
League Of Minnesota Cities	262	10.05%	<u>26</u> <b>26</b>
	262		26
City of Hackensack	200	10.050/	20
League Of Minnesota Cities Minnesota Association Of Small Cities	289 163	10.05% 100.00%	29 163
Winnesota Association of Sman effects	452	100.0070	<u>163</u> <b>192</b>
City of Hadley			
Minnesota Association Of Small Cities	123	100.00%	123 123
	123		123
City of Hallock			
League Of Minnesota Cities	921	10.05%	<u>93</u> 93
City of Helsted	921		93
City of Halstad League Of Minnesota Cities	522	10.05%	52
League of Winnesota Cities	522	10.0370	<u>52</u> <b>52</b>
City of Ham Lake			
League Of Minnesota Cities	7,700	10.05%	774
	7,700		774
City of Hamburg			
League Of Minnesota Cities	464	10.05%	47
Minnesota Association Of Small Cities	<u>230</u> 694	100.00%	<u>230</u> 277
City of Hammond	074		211
League Of Minnesota Cities	262	10.05%	26
Minnesota Association Of Small Cities	149	100.00%	149
	411		175
City of Hampton			
League Of Minnesota Cities	392	10.05%	39
City of Herecoly	392		39
City of Hancock League Of Minnesota Cities	588	10.05%	59
Minnesota Association Of Small Cities	277	100.00%	277
	865	100.0070	336
City of Hanley Falls			
League Of Minnesota Cities	315	10.05%	<u>32</u> <b>32</b>
	315		32
City of Hanover	1.001	10.050/	104
League Of Minnesota Cities	1,031	10.05%	104
Minnesota Association Of Small Cities	<u>438</u> <b>1,469</b>	100.00%	438 542
City of Hanska	1,107		
League Of Minnesota Cities	398	10.05%	40
			-

		Proportion	
Name of Entity	Total	of Dues	<b>Total Dues</b>
	Dues	Used for	Used for
Association Name	Paid	Lobbying	Lobbying
Minnesota Association Of Small Cities	208	100.00%	208
	606		248
City of Hardwick			
League Of Minnesota Cities	262	10.05%	<u>26</u> <b>26</b>
	262		26
City of Harmony	0.40		<u>.</u>
League Of Minnesota Cities	840	10.05%	84
Minnesota Association Of Small Cities	<u> </u>	100.00%	<u> </u>
City of Harris	1,237		401
League Of Minnesota Cities	869	10.05%	87
League of Minnesota Cities	869	10.0570	<u>87</u> <b>87</b>
City of Hartland			01
League Of Minnesota Cities	291	10.05%	29
	291		<u>29</u> <b>29</b>
City of Hastings			
Association Of Metropolitan Municipalities	4,858	29.40%	1,428
League Of Minnesota Cities	10,351	10.05%	1,040
	15,209		2,469
City of Hatfield			
League Of Minnesota Cities	262	10.05%	26
	262		26
City of Hawley League Of Minnesota Cities	1 206	10.05%	140
Minnesota Association Of Small Cities	1,396 554	10.03%	554
Whilesota Association of Shian Cities	1,950	100.0070	<u> </u>
City of Hayfield	1,700		071
League Of Minnesota Cities	1,010	10.05%	102
Minnesota Association Of Small Cities	448	100.00%	448
	1,458		550
City of Hayward			
League Of Minnesota Cities	262	10.05%	26
	262		26
City of Hazel Run			
League Of Minnesota Cities	262	10.05%	<u>26</u> <b>26</b>
	262		26
City of Hector	000	10.050/	00
League Of Minnesota Cities	<u> </u>	10.05%	<u> </u>
City of Heidelberg	900		90
League Of Minnesota Cities	262	10.05%	26
League OI Willinesota Ottes	262	10.0370	<u>26</u> <b>26</b>
	202		20

Name of Entity Association Name	Total Dues Paid	Proportion of Dues Used for	Total Dues Used for Lobbying
City of Henderson		Lobbying	Lobbying
League Of Minnesota Cities	722	10.05%	73
	722	10.00 / 0	73 73
City of Hendricks			
League Of Minnesota Cities	594	10.05%	60
	594		60
City of Hendrum	• • • •		
League Of Minnesota Cities	309	10.05%	31
Minnesota Association Of Small Cities	<u> </u>	100.00%	<u>173</u> <b>204</b>
City of Henning	402		204
League Of Minnesota Cities	590	10.05%	59
Minnesota Association Of Small Cities	292	100.00%	292
	882		351
City of Henriette			
League Of Minnesota Cities	262	10.05%	26
Minnesota Association Of Small Cities	125	100.00%	125
	387		151
City of Herman	105	10.050/	41
League Of Minnesota Cities	<u>405</u> <b>405</b>	10.05%	<u>41</u> 41
City of Hermantown	403		41
Coalition Of Greater Minnesota Cities	8,316	30.50%	2,536
League Of Minnesota Cities	4,946	10.05%	497
	13,262		3,033
City of Heron Lake			
League Of Minnesota Cities	624	10.05%	63
	624		63
City of Hewitt			
League Of Minnesota Cities	276	10.05%	28
	276		28
City of Hibbing	0.004	10.050/	0.95
League Of Minnesota Cities Range Association Of Municipalities And Schools	9,804 1,200	10.05% 24.00%	985 288
Kange Association of Municipanties And Schools	11,004	24.0070	1,273
City of Hill City	11,001		1,270
League Of Minnesota Cities	423	10.05%	43
Minnesota Association Of Small Cities	218	100.00%	218
City of Hills	641		261
League Of Minnesota Cities	483	10.05%	49
Minnesota Association Of Small Cities	239	100.00%	239
	722		288

Name of Entity	Total Dues	Proportion of Dues Used for	Total Dues Used for
Association Name	Paid	Lobbying	Lobbying
City of Hilltop			
League Of Minnesota Cities	622	10.05%	63
Minnesota Association Of Small Cities	<u>292</u> <b>914</b>	100.00%	<u>292</u> <b>354</b>
City of Hinckley	914		334
League Of Minnesota Cities	986	10.05%	99
Minnesota Association Of Small Cities	411	100.00%	411
	1,397		510
City of Hitterdal			•
League Of Minnesota Cities	<u>262</u> 262	10.05%	<u>26</u> 26
City of Hoffman	202		20
League Of Minnesota Cities	557	10.05%	56
Minnesota Association Of Small Cities	257	100.00%	257
	814		313
City of Hokah			
League Of Minnesota Cities Minnesota Association Of Small Cities	517 273	10.05% 100.00%	52 273
Mininesota Association Of Sman Cities	<u> </u>	100.00%	325
City of Holdingford	170		020
League Of Minnesota Cities	601	10.05%	60
Minnesota Association Of Small Cities	258	100.00%	258
	859		318
City of Holland	262	10.050/	26
League Of Minnesota Cities	<u>262</u> 262	10.05%	<u>26</u> <b>26</b>
City of Hollandale	202		20
League Of Minnesota Cities	294	10.05%	30
Minnesota Association Of Small Cities	168	100.00%	168
	462		198
City of Holloway	262	10.050/	26
League Of Minnesota Cities Minnesota Association Of Small Cities	262 129	10.05% 100.00%	26 129
Miniesou Association of Shan Chies	391	100.0070	125
City of Holt			
Minnesota Association Of Small Cities	128	100.00%	128
	128		128
City of Hopkins	4 710	20.400/	1 205
Association Of Metropolitan Municipalities League Of Minnesota Cities	4,710 9,840	29.40% 10.05%	1,385 989
	14,550	10.05/0	2,374
City of Houston	, -		/
League Of Minnesota Cities	798	10.05%	80

		Proportion	
Name of Entity	Total	of Dues	<b>Total Dues</b>
Association Name	Dues Paid	Used for Lobbying	Used for Lobbying
Minnasota Association Of Small Cities			
Minnesota Association Of Small Cities	<u>347</u> 1,145	100.00%	<u> </u>
City of Howard Lake	1,143		427
League Of Minnesota Cities	1,376	10.05%	138
Minnesota Association Of Small Cities	551	100.00%	551
	1,927		689
City of Hoyt Lakes			
Coalition Of Greater Minnesota Cities	1,640	30.50%	500
Coalition Of Utility Cities	2,708	37.74%	1,022
League Of Minnesota Cities	1,535	10.05%	154
Minnesota Association Of Small Cities	736	100.00%	736
Range Association Of Municipalities And Schools	700	24.00%	168
City of Hugo	7,319		2,580
Association Of Metropolitan Municipalities	1,974	29.40%	580
League Of Minnesota Cities	4,331	10.05%	435
	6,305		1,016
City of Humboldt			
League Of Minnesota Cities	262	10.05%	26
Minnesota Association Of Small Cities	115	100.00%	115
	377		141
City of Hutchinson			
League Of Minnesota Cities	7,878	10.05%	792 <b>792</b>
City of Ihlen	7,878		192
League Of Minnesota Cities	262	10.05%	26
Minnesota Association Of Small Cities	126	10.05 %	126
Miniesota Association of Shan Offes	388	100.0070	153
City of Independence	••••		100
Association Of Metropolitan Municipalities	1,124	29.40%	330
League Of Minnesota Cities	2,335	10.05%	235
	3,459		565
City of International Falls			
Coalition Of Greater Minnesota Cities	9,631	30.50%	2,937
Highway 53 Task Force	2,000	100.00%	2,000
League Of Minnesota Cities	4,523	10.05%	455
	16,154		5,392
City of Inver Grove Heights		20 400/	1 071
Association Of Metropolitan Municipalities	6,705	29.40%	1,971
League Of Minnesota Cities	<u>14,076</u> <b>20,781</b>	10.05%	<u>1,415</u> <b>3,386</b>
City of Iron Junction	20,701		-,
League Of Minnesota Cities	262	10.05%	26
	262		26
	_ 3 _		

Minnesota Association Of Small Cities         239         100.00%         239           City of Isanti         675         283           League Of Minnesota Cities         1,703         10.05%         171           Minnesota Association Of Small Cities         745         100.00%         745           City of Isle         2,448         916           League Of Minnesota Cities         581         10.05%         58           City of Ivanhoe         581         10.05%         56           League Of Minnesota Cities         267         00.00%         267           City of Jackson         829         324           City of Jackson         2,519         10.05%         253           Call of Janesville         2,519         253         254         10.05%         253           City of Janesville         2,519         253         267         10.05%         253           Call of Janesville         2,519         253         265         10.05%         254           Call of Janesville         2,519         253         265         10.05%         156           Call of Janesville         2,519         254         10.05%         156           League Of Minnesota Cities	Name of Entity Association Name	Total Dues Paid	Proportion of Dues Used for Lobbying	Total Dues Used for Lobbying
League Of Minnesota Cities         436         10.05%         44           Minnesota Association Of Small Cities         239         100.00%         239           City of Isanti         675         283           League Of Minnesota Cities         1,703         10.05%         171           Minnesota Association Of Small Cities         745         100.00%         745           City of Isle         2,448         916         581         582           League Of Minnesota Cities         581         588         582         562         10.05%         562           Minnesota Association Of Small Cities         562         10.05%         266         30.00%         267           League Of Minnesota Cities         2,519         100.05%         253         324           City of Jackson         2,519         253         31.00.05%         253           City of Janesvile         2,519         253         31.00.05%         156           City of Jasper         3,480         841         3480         841           League Of Minnesota Cities         366         10.05%         51           Minnesota Association Of Small Cities         366         10.05%         51           League Of Minnesota Cities <td>City of Ironton</td> <td></td> <td></td> <td></td>	City of Ironton			
Minnesota Association Of Small Cities         239         100.00%         239           City of Isanti         675         283           League Of Minnesota Cities         1,703         10.05%         171           Minnesota Association Of Small Cities         745         100.00%         745           City of Isle         2,448         916           League Of Minnesota Cities         581         10.05%         58           City of Ivanhoe         581         10.05%         562         10.05%         56           League Of Minnesota Cities         267         100.00%         267         324           City of Ivanhoe         562         10.05%         263         324           City of Jackson         2,519         253         324           League Of Minnesota Cities         2,519         253         324           Catodition Of Greater Minnesota Cities         1,526         30.50%         465           Highway 14 Partnership         400         54.80%         219           League Of Minnesota Cities         1,554         10.05%         51           League Of Minnesota Cities         505         10.05%         51           Minnesota Association Of Small Cities         3,480	•	436	10.05%	44
City of Isanti         1,703         10.05%         171           Minnesota Association Of Small Cities         745         100.00%         745           City of Isle         2,448         916           League Of Minnesota Cities         581         10.05%         58           City of Ivanhoe         581         582         562         10.05%         56           League Of Minnesota Cities         267         100.00%         267           City of Jackson         829         324           City of Jackson         2,519         253           City of Janesville         2,519         253           Coalition Of Greater Minnesota Cities         1,526         30.50%         465           Highway 14 Partnership         400         54.80%         219           League Of Minnesota Cities         1,554         100.05%         51           League Of Minnesota Cities         3,480         841         City of Jasper         247         100.00%         247           League Of Minnesota Cities         247         100.00%         247         247         100.00%         247           City of Jeffers         240         564         234         234         234           League		239	100.00%	239
League Of Minnesota Cities         1,703         10.05%         171           Minnesota Association Of Small Cities         745         100.00%         745           City of Isle         2,448         916           League Of Minnesota Cities         581         58           City of Ivanhoe         581         582           League Of Minnesota Cities         562         10.05%         56           Minnesota Association Of Small Cities         267         100.00%         267           League Of Minnesota Cities         2,519         253         253           City of Jackson         2,519         253         253           City of Janesville         2,519         253         253           Coalition Of Greater Minnesota Cities         1,526         30.50%         465           Highway 14 Partnership         400         54.80%         219           League Of Minnesota Cities         1,554         10.05%         156           City of Jasper         3,480         841         247         100.00%         247           League Of Minnesota Cities         198         100.00%         198         100.00%         247           Minnesota Association Of Small Cities         192         100.5%		675		283
Minnesota Association Of Small Cities         745         100.00%         745           City of Isle         2,448         916           League Of Minnesota Cities         581         10.05%         58           City of Ivanhoe         581         582         582           League Of Minnesota Cities         562         10.05%         56           Minnesota Association Of Small Cities         267         100.00%         267           Icague Of Minnesota Cities         2,519         10.05%         253           City of Jackson         2,519         10.05%         253           City of Janesville         2,519         253           City of Janesville         1.526         30.50%         465           Highway 14 Partnership         400         54.80%         219           League Of Minnesota Cities         1.554         10.05%         51           Minnesota Association Of Small Cities         505         10.05%         51           Minnesota Association Of Small Cities         247         100.00%         247           City of Jeffers         247         100.00%         198         100.00%         198           League Of Minnesota Cities         182         100.00%         198	City of Isanti			
2,448         916           City of Isle         581         10.05%         58           League Of Minnesota Cities         581         58           City of Ivanhoe         562         10.05%         56           League Of Minnesota Cities         267         100.00%         267           Minnesota Association Of Small Cities         2,519         324           City of Jackson         829         324           City of Jackson         2,519         253           City of Janesville         10.05%         253           Coalition Of Greater Minnesota Cities         1,526         30.50%         465           Hishway 14 Partnership         400         54.80%         219           League Of Minnesota Cities         1,554         10.05%         156           Gity of Jasper         3,480         841         641           City of Jasper         247         100.00%         247           League Of Minnesota Cities         505         10.05%         51           Minnesota Association Of Small Cities         247         100.00%         198           City of Jeffers         290         10.05%         37           League Of Minnesota Cities         290         10.0	League Of Minnesota Cities	1,703	10.05%	171
City of Isle         581         10.05%         58           League Of Minnesota Cities         581         58           City of Ivanhoe         267         100.00%         267           League Of Minnesota Cities         262         10.05%         56           Minnesota Association Of Small Cities         267         100.00%         267           League Of Minnesota Cities         2,519         324           City of Jackson         2,519         253           City of Janesville         2,519         253           Coalition Of Greater Minnesota Cities         1,526         30.50%         465           Highway 14 Partnership         400         54.80%         219           League Of Minnesota Cities         1,554         10.05%         156           League Of Minnesota Cities         3,480         841           City of Jasper         3,480         841           League Of Minnesota Cities         205         10.05%         51           Minnesota Association Of Small Cities         247         100.00%         247           League Of Minnesota Cities         198         100.00%         198           League Of Minnesota Cities         290         10.05%         29	Minnesota Association Of Small Cities		100.00%	745
League Of Minnesota Cities         581         10.05%         58           City of Ivanhoe         581         582           League Of Minnesota Cities         562         10.05%         56           Minnesota Association Of Small Cities         267         100.00%         267           City of Jackson         829         324           League Of Minnesota Cities         2,519         10.05%         253           City of Janesville         2,519         10.05%         253           Collition Of Greater Minnesota Cities         1,526         30.50%         465           Highway 14 Partnership         400         54.80%         219           League Of Minnesota Cities         1,554         10.05%         156           City of Jasper         3,480         841           City of Jeffers         247         100.00%         247           League Of Minnesota Cities         366         10.05%         37           Minnesota Association Of Small Cities         198         100.00%         284           City of Jeffers         182         100.00%         29           League Of Minnesota Cities         290         10.05%         29           Minnesota Association Of Small Cities         29		2,448		916
S81         58           City of Ivanhoe         10.05%         56           League Of Minnesota Cities         267         100.00%         267           Minnesota Association Of Small Cities         267         100.00%         267           League Of Minnesota Cities         2,519         10.05%         253           City of Jackson         2,519         253           City of Janesville         2,519         253           Coalition Of Greater Minnesota Cities         1,526         30.50%         465           Highway 14 Partnership         400         54.80%         219           League Of Minnesota Cities         1,554         10.05%         156           Gity of Jasper         3,480         841         841           City of Jeffers         247         100.00%         247           League Of Minnesota Cities         247         100.00%         247           Minnesota Association Of Small Cities         198         100.00%         198           League Of Minnesota Cities         198         100.00%         198           League Of Minnesota Cities         198         100.00%         182           City of Jeffers         182         100.00%         182	City of Isle			
S81         58           City of Ivanhoe         10.05%         56           League Of Minnesota Cities         267         100.00%         267           Minnesota Association Of Small Cities         267         100.00%         267           League Of Minnesota Cities         2,519         324           City of Jackson         2,519         253           League Of Minnesota Cities         2,519         253           City of Janesville         2,519         253           Coalition Of Greater Minnesota Cities         1,526         30.50%         465           Highway 14 Partnership         400         54.80%         219           League Of Minnesota Cities         1,554         10.05%         156           Gity of Jasper         3,480         841         841           City of Jeffers         247         100.00%         247           League Of Minnesota Cities         366         10.05%         37           Minnesota Association Of Small Cities         198         100.00%         198           League Of Minnesota Cities         198         100.00%         182           League Of Minnesota Cities         182         100.00%         182           Minnesota Association Of	League Of Minnesota Cities	581	10.05%	58
League Of Minnesota Cities         562         10.05%         56           Minnesota Association Of Small Cities         267         100.00%         267           City of Jackson         829         324           League Of Minnesota Cities         2,519         10.05%         253           City of Janesville         2,519         253           Collition Of Greater Minnesota Cities         1,526         30.50%         465           Highway 14 Partnership         400         54.80%         219           League Of Minnesota Cities         1,554         10.05%         156           Guy of Japer         3,480         841           League Of Minnesota Cities         505         10.05%         51           Minnesota Association Of Small Cities         247         100.00%         247           Minnesota Association Of Small Cities         198         100.00%         198           City of Jeffers         100.00%         198         100.00%         198           League Of Minnesota Cities         290         10.05%         37           Minnesota Association Of Small Cities         182         100.00%         182           City of Jenkins         290         10.05%         29 <td< td=""><td></td><td>581</td><td></td><td>58</td></td<>		581		58
Minnesota Association Of Small Cities         267         100.00%         267           City of Jackson         829         324           League Of Minnesota Cities         2,519         10.05%         253           City of Janesville         2,519         10.05%         253           Coalition Of Greater Minnesota Cities         1,526         30.50%         465           Highway 14 Partnership         400         54.80%         219           League Of Minnesota Cities         1,554         10.05%         156           Gity of Jasper         3,480         841           City of Jasper         247         100.00%         247           Minnesota Association Of Small Cities         266         10.05%         51           Minnesota Association Of Small Cities         198         100.00%         198           City of Jenkins         198         100.00%         182           League Of Minnesota Cities         182         100.00%         182           Minnesota Association Of Small Cities         2,750         2,750           Minnesota Association Of Small Cities         2,750         2,766           City of Jordan         2,750         2,750         2,766           League Of Minnesota Cities	City of Ivanhoe			
829         324           City of Jackson         2,519         10.05%         253           League Of Minnesota Cities         2,519         10.05%         253           City of Janesville         2,519         2,539         253           City of Janesville         1,526         30.50%         465           Highway 14 Partnership         400         54.80%         219           League Of Minnesota Cities         1,554         10.05%         156           Gity of Jasper         3,480         841           League Of Minnesota Cities         505         10.05%         51           Minnesota Association Of Small Cities         247         100.00%         247           City of Jeffers         247         100.00%         247           League Of Minnesota Cities         366         10.05%         37           Minnesota Association Of Small Cities         198         100.00%         198           League Of Minnesota Cities         290         10.05%         29           Minnesota Association Of Small Cities         182         100.00%         182           City of Jenkins         2,750         10.05%         276           League Of Minnesota Cities         2,750         10	League Of Minnesota Cities	562	10.05%	56
City of Jackson         2,519         10.05%         253           City of Janesville         2,519         253           City of Janesville         2,519         253           Collition Of Greater Minnesota Cities         1,526         30.50%         465           Highway 14 Partnership         400         54.80%         219           League Of Minnesota Cities         1,554         10.05%         156           Gity of Jasper         3,480         841           City of Jeffers         247         100.00%         247           League Of Minnesota Cities         505         10.05%         51           Minnesota Association Of Small Cities         247         100.00%         247           League Of Minnesota Cities         198         100.00%         198           League Of Minnesota Cities         198         100.00%         198           League Of Minnesota Cities         290         10.05%         29           Minnesota Association Of Small Cities         182         100.00%         182           League Of Minnesota Cities         2,750         10.05%         296           Minnesota Association Of Small Cities         2,750         10.05%         276           City of Jordan	Minnesota Association Of Small Cities	267	100.00%	267
League Of Minnesota Cities         2,519         10.05%         253           City of Janesville         2,519         253           Coalition Of Greater Minnesota Cities         1,526         30.50%         465           Highway 14 Partnership         400         54.80%         219           League Of Minnesota Cities         1,554         10.05%         55           Highway 14 Partnership         400         54.80%         219           League Of Minnesota Cities         1,554         10.05%         156           Stague Of Minnesota Cities         505         10.05%         51           Minnesota Association Of Small Cities         247         100.00%         247           Iceague Of Minnesota Cities         366         10.05%         37           Minnesota Association Of Small Cities         198         100.00%         198           League Of Minnesota Cities         290         10.05%         27           Minnesota Association Of Small Cities         182         100.00%         182           League Of Minnesota Cities         2,750         276         2,750           City of Jordan         2,750         276         2,750         276           League Of Minnesota Cities         2,750		829		324
2,519         253           City of Janesville         -           Coalition Of Greater Minnesota Cities         1,526         30.50%         465           Highwav 14 Partnership         400         54.80%         219           League Of Minnesota Cities         1,554         10.05%         156           City of Jasper         -         -         -           League Of Minnesota Cities         505         10.05%         51           Minnesota Association Of Small Cities         247         100.00%         247           City of Jeffers         -         -         298           City of Jeffers         -         -         298           League Of Minnesota Cities         366         10.05%         37           Minnesota Association Of Small Cities         198         100.00%         198           League Of Minnesota Cities         290         10.05%         29           Minnesota Association Of Small Cities         182         100.00%         182           League Of Minnesota Cities         2,750         10.05%         276           City of Jordan         -         -         2,750         276           League Of Minnesota Cities         2,750         10.05%	City of Jackson			
City of Janesville         1,526         30.50%         465           Highwav 14 Partnership         400         54.80%         219           League Of Minnesota Cities         1,554         10.05%         156           City of Jasper           League Of Minnesota Cities         505         10.05%         51           Minnesota Association Of Small Cities         247         100.00%         247           Totague Of Minnesota Cities         505         10.05%         51           Minnesota Association Of Small Cities         247         100.00%         247           City of Jeffers           League Of Minnesota Cities         366         10.05%         37           Minnesota Association Of Small Cities         198         100.00%         198           City of Jeffers           League Of Minnesota Cities         290         10.05%         37           Minnesota Association Of Small Cities         182         100.00%         182           League Of Minnesota Cities         290         10.05%         29           Minnesota Association Of Small Cities         2,750         10.05%         276           City of Jordan         2,750         2,750	League Of Minnesota Cities	2,519	10.05%	253
Coalition Of Greater Minnesota Cities       1,526       30.50%       465         Highway 14 Partnership       400       54.80%       219         League Of Minnesota Cities       1,554       10.05%       156         3,480       841         City of Jasper       3,480       841         League Of Minnesota Cities       505       10.05%       51         Minnesota Association Of Small Cities       247       100.00%       247         City of Jeffers       752       298         City of Jeffers       366       10.05%       37         Minnesota Association Of Small Cities       366       10.05%       37         Minnesota Association Of Small Cities       198       100.00%       198         League Of Minnesota Cities       198       100.00%       182         League Of Minnesota Cities       182       100.00%       182         Minnesota Association Of Small Cities       182       100.00%       182         League Of Minnesota Cities       2,750       276       2,750       276         City of Jordan       2,750       2,750       276         League Of Minnesota Cities       2,750       2,750       276         City of Kandiyohi		2,519		253
Highway 14 Partnership       400       54.80%       219         League Of Minnesota Cities       1,554       10.05%       156         3,480       841         City of Jasper       505       10.05%       51         Minnesota Cities       505       10.05%       51         Minnesota Association Of Small Cities       247       100.00%       247         City of Jeffers       752       298         League Of Minnesota Cities       366       10.05%       37         Minnesota Association Of Small Cities       366       10.05%       37         Minnesota Association Of Small Cities       198       100.00%       198         League Of Minnesota Cities       290       10.05%       29         Minnesota Association Of Small Cities       182       100.00%       182         League Of Minnesota Cities       290       10.05%       29         Minnesota Association Of Small Cities       2,750       10.05%       276         City of Jordan       2,750       2,750       276         League Of Minnesota Cities       2,750       276         City of Kandiyohi       230       100.00%       230	City of Janesville			
Highway 14 Partnership       400       54.80%       219         League Of Minnesota Cities       1,554       10.05%       156         3,480       841         City of Jasper       505       10.05%       51         Minnesota Cities       505       10.05%       51         Minnesota Association Of Small Cities       247       100.00%       247         City of Jeffers       752       298         City of Jeffers       366       10.05%       37         Minnesota Association Of Small Cities       366       10.05%       37         Minnesota Association Of Small Cities       198       100.00%       198         City of Jenkins       564       234         League Of Minnesota Cities       182       100.00%       182         Minnesota Association Of Small Cities       182       100.00%       182         Minnesota Association Of Small Cities       2,750       10.05%       29         Minnesota Cities       2,750       10.05%       276         City of Jordan       2,750       2,750       276         League Of Minnesota Cities       2,750       10.05%       276         City of Kandiyobi       230       230       100.00% <td>Coalition Of Greater Minnesota Cities</td> <td>1,526</td> <td>30.50%</td> <td>465</td>	Coalition Of Greater Minnesota Cities	1,526	30.50%	465
City of Jasper         3,480         841           City of Jasper         505         10.05%         51           Minnesota Association Of Small Cities         247         100.00%         247           City of Jeffers         752         298           City of Jeffers         366         10.05%         37           Minnesota Association Of Small Cities         366         10.05%         37           Minnesota Association Of Small Cities         198         100.00%         198           City of Jenkins         564         234           League Of Minnesota Cities         290         10.05%         29           Minnesota Association Of Small Cities         182         100.00%         182           League Of Minnesota Cities         290         10.05%         29           Minnesota Association Of Small Cities         2750         10.05%         276           City of Jordan         2,750         2766         2,750         276           City of Kandiyohi         230         100.00%         48	Highway 14 Partnership	400	54.80%	219
3,480         841           City of Jasper	League Of Minnesota Cities	1,554	10.05%	156
League Of Minnesota Cities       505       10.05%       51         Minnesota Association Of Small Cities       247       100.00%       247         752       298         City of Jeffers         League Of Minnesota Cities       366       10.05%       37         Minnesota Association Of Small Cities       198       100.00%       198         City of Jeffers         League Of Minnesota Cities       198       100.00%       198         City of Jenkins         League Of Minnesota Cities       290       10.05%       29         Minnesota Association Of Small Cities       182       100.00%       182         City of Jordan         League Of Minnesota Cities       2,750       10.05%       276         City of Kandiyohi       Z       276       276         City of Kandiyohi       Z       230       230       230		3,480		841
Minnesota Association Of Small Cities         247         100.00%         247           Minnesota Association Of Small Cities         752         298           City of Jeffers         366         10.05%         37           Minnesota Association Of Small Cities         366         10.05%         37           Minnesota Association Of Small Cities         198         100.00%         198           City of Jenkins         564         234           League Of Minnesota Cities         290         10.05%         29           Minnesota Association Of Small Cities         182         100.00%         182           City of Jordan         472         211         216           City of Kandiyohi         2,750         10.05%         276           City of Kandiyohi         476         10.05%         48           Minnesota Association Of Small Cities         230         100.00%         230	City of Jasper			
City of Jeffers         752         298           League Of Minnesota Cities         366         10.05%         37           Minnesota Association Of Small Cities         198         100.00%         198           City of Jenkins         564         234           League Of Minnesota Cities         290         10.05%         29           Minnesota Association Of Small Cities         182         100.00%         182           League Of Minnesota Cities         290         10.05%         29           Minnesota Association Of Small Cities         182         100.00%         182           City of Jordan         2,750         10.05%         276           City of Kandiyohi         2,750         276         2,750           City of Kandiyohi         476         10.05%         48           Minnesota Association Of Small Cities         230         100.00%         230	League Of Minnesota Cities	505	10.05%	51
City of Jeffers         366         10.05%         37           Minnesota Association Of Small Cities         198         100.00%         198           City of Jenkins         564         234           City of Jenkins         290         10.05%         29           Minnesota Association Of Small Cities         290         10.05%         29           Minnesota Association Of Small Cities         182         100.00%         182           League Of Minnesota Cities         290         10.05%         29           Minnesota Association Of Small Cities         182         100.00%         182           City of Jordan         472         211           City of Kandiyohi         2,750         10.05%         276           City of Kandiyohi         476         10.05%         48           Minnesota Association Of Small Cities         230         100.00%         230	Minnesota Association Of Small Cities		100.00%	247
League Of Minnesota Cities       366       10.05%       37         Minnesota Association Of Small Cities       198       100.00%       198         City of Jenkins       564       234         City of Jenkins       290       10.05%       29         Minnesota Association Of Small Cities       290       10.05%       29         Minnesota Association Of Small Cities       182       100.00%       182         City of Jordan       472       211         City of Kandiyohi       2,750       10.05%       276         City of Kandiyohi       476       10.05%       48         Minnesota Association Of Small Cities       2,750       10.05%       230		752		298
Minnesota Association Of Small Cities         198         100.00%         198           City of Jenkins         564         234           City of Jenkins         290         10.05%         29           Minnesota Association Of Small Cities         182         100.00%         182           Minnesota Association Of Small Cities         182         100.00%         182           City of Jordan         472         211           City of Kandiyohi         2,750         10.05%         276           City of Kandiyohi         476         10.05%         48           Minnesota Association Of Small Cities         230         100.00%         230	City of Jeffers			
Solution         564         234           City of Jenkins         290         10.05%         29           Minnesota Association Of Small Cities         182         100.00%         182           Minnesota Association Of Small Cities         472         211           City of Jordan         2,750         10.05%         276           League Of Minnesota Cities         2,750         10.05%         276           City of Kandiyohi         2,750         276         276           League Of Minnesota Cities         476         10.05%         48           Minnesota Association Of Small Cities         230         100.00%         230				37
City of Jenkins         290         10.05%         29           Minnesota Association Of Small Cities         182         100.00%         182           Minnesota Association Of Small Cities         472         211           City of Jordan         2,750         10.05%         276           City of Kandiyohi         2,750         10.05%         276           City of Kandiyohi         476         10.05%         48           Minnesota Association Of Small Cities         230         100.00%         230	Minnesota Association Of Small Cities		100.00%	198
League Of Minnesota Cities       290       10.05%       29         Minnesota Association Of Small Cities       182       100.00%       182         472       211         City of Jordan       2,750       10.05%       276         League Of Minnesota Cities       2,750       10.05%       276         City of Kandiyohi       2       276       276         League Of Minnesota Cities       476       10.05%       48         Minnesota Association Of Small Cities       230       100.00%       230		564		234
Minnesota Association Of Small Cities         182         100.00%         182           472         211           City of Jordan         2,750         10.05%         276           League Of Minnesota Cities         2,750         10.05%         276           City of Kandiyohi         476         10.05%         48           Minnesota Association Of Small Cities         230         100.00%         230	•			
472         211           City of Jordan         2,750         10.05%         276           League Of Minnesota Cities         2,750         276           City of Kandiyohi         2         276           League Of Minnesota Cities         476         10.05%         48           Minnesota Association Of Small Cities         230         100.00%         230				29
City of Jordan         2,750         10.05%         276           League Of Minnesota Cities         2,750         276         276           City of Kandiyohi         476         10.05%         48           Minnesota Association Of Small Cities         230         100.00%         230	Minnesota Association Of Small Cities		100.00%	182
League Of Minnesota Cities         2,750         10.05%         276           2,750         276         276         276           City of Kandiyohi         476         10.05%         48           League Of Minnesota Cities         476         10.05%         48           Minnesota Association Of Small Cities         230         100.00%         230		472		211
2,750276City of Kandiyohi47610.05%48League Of Minnesota Cities47610.05%48Minnesota Association Of Small Cities230100.00%230	•			
City of Kandiyohi47610.05%48League Of Minnesota Cities47610.05%48Minnesota Association Of Small Cities230100.00%230	League Of Minnesota Cities		10.05%	276
League Of Minnesota Cities47610.05%48Minnesota Association Of Small Cities230100.00%230	City of Kandivohi	2,750		276
Minnesota Association Of Small Cities 230 100.00% 230		<u></u> 176	10.05%	48
///////////////////////////////////////	Annuesou resounder of shine offes	706	100.0070	278

Name of Entity	Total Dues	Proportion of Dues Used for	Total Dues Used for
Association Name	Paid		Lobbying
City of Karlstad			
League Of Minnesota Cities	642	10.05%	65
	642		65
City of Kasota			
League Of Minnesota Cities	<u> </u>	10.05%	<u>57</u> <b>57</b>
City of Vascon	503		57
City of Kasson Highway 14 Partnership	400	54.80%	219
League Of Minnesota Cities	3,141	34.80% 10.05%	316
Minnesota Association Of Small Cities	1,228	100.00%	1,228
Minitesour Association of Smail Chies	4,769	100.0070	1,763
City of Keewatin	)		)
League Of Minnesota Cities	898	10.05%	90
Range Association Of Municipalities And Schools	700	24.00%	168
	1,598		258
City of Keliher			
Minnesota Association Of Small Cities	192	100.00%	192
	192		192
City of Kelliher			• •
League Of Minnesota Cities	295	10.05%	<u> </u>
	295		30
City of Kellogg	205	10.050/	40
League Of Minnesota Cities Minnesota Association Of Small Cities	395 209	10.05% 100.00%	$40 \\ 209$
Winnesota Association of Sinan Cities	<u> </u>	100.0070	<u> </u>
City of Kennedy	001		219
League Of Minnesota Cities	268	10.05%	27
Minnesota Association Of Small Cities	163	100.00%	163
	431		190
City of Kensington			
League Of Minnesota Cities	289	10.05%	<u>29</u> <b>29</b>
	289		29
City of Kent			
League Of Minnesota Cities	262	10.05%	<u>26</u> 26
	262		26
City of Kenyon	1.0.42	10.050/	105
League Of Minnesota Cities	<u>1,243</u> <b>1,243</b>	10.05%	125 125
City of Kerkhoven	1,243		125
League Of Minnesota Cities	617	10.05%	62
	<u>617</u>	10.03/0	<u>62</u> 62
City of Kerrick	VII		~
League Of Minnesota Cities	262	10.05%	26
	262	· · · · · ·	<u>26</u> 26

Name of Entity Association Name	Total Dues Paid	Proportion of Dues Used for Lobbying	Total Dues Used for Lobbying
City of Kettle River			
League Of Minnesota Cities	262	10.05%	26
Minnesota Association Of Small Cities	147	100.00%	147
City of Visator	409		174
City of Kiester League Of Minnesota Cities	466	10.05%	47
Minnesota Association Of Small Cities	245	10.03%	245
Winnesour Association of Sman Crites	711	100.0070	292
City of Kilkenny			
League Of Minnesota Cities	262	10.05%	26
Minnesota Association Of Small Cities	141	100.00%	141
	403		168
City of Kimball			
League Of Minnesota Cities	531	10.05%	53
City of Kinney	531		53
League Of Minnesota Cities	262	10.05%	26
Minnesota Association Of Small Cities	160	10.03 %	160
Milliosou Association of Shan Chies	422	100.0070	186
City of La Crescent			
Coalition Of Greater Minnesota Cities	5,778	30.50%	1,762
League Of Minnesota Cities	3,506	10.05%	352
	9,284		2,115
City of La Prairie			
League Of Minnesota Cities	511	10.05%	51
Minnesota Association Of Small Cities	<u> </u>	100.00%	<u>229</u> <b>280</b>
City of La Salle	/40		200
League Of Minnesota Cities	262	10.05%	26
League of Mininesota Chies	262	10.0570	26
City of Lafayette			
League Of Minnesota Cities	458	10.05%	46
Minnesota Association Of Small Cities	218	100.00%	218
	676		264
City of Lake Benton			
League Of Minnesota Cities	579	10.05%	58
	579		58
City of Lake Bronson	2(2	10.050/	26
League Of Minnesota Cities Minnesota Association Of Small Cities	262 172	10.05% 100.00%	26 172
	434	100.0070	<u>172</u> <b>198</b>
City of Lake City	<b>F</b> .F		170
Coalition Of Greater Minnesota Cities	5,744	30.50%	1,752
	0,,,,,,	20.2070	-,,,,,

	Total	Proportion	
Name of Entity	Dues	of Dues Used for	Total Dues
Association Name	Paid		Used for Lobbying
League Of Minnesota Cities	3,524	10.05%	354
	9,268		2,106
City of Lake Crystal			
League Of Minnesota Cities	1,770	10.05%	178
Minnesota Association Of Small Cities	<u>709</u> 2,479	100.00%	709 <b>887</b>
City of Lake Elmo	2,479		007
League Of Minnesota Cities	4,614	10.05%	464
Leugue of Minnesota Onles	4,614	10.0570	464
City of Lake Henry	-,		
League Of Minnesota Cities	262	10.05%	26
	262		<u>26</u> 26
City of Lake Lillian			
League Of Minnesota Cities	269	10.05%	27
Minnesota Association Of Small Cities	156	100.00%	156
	425		183
City of Lake Park	(22)	10.050/	<i>C</i> <b>A</b>
League Of Minnesota Cities	<u>633</u> 633	10.05%	<u> </u>
City of Laka Shara	033		04
City of Lake Shore League Of Minnesota Cities	761	10.05%	76
Minnesota Association Of Small Cities	319	10.05 %	319
Whilesow Association of Shah Cries	1,080	100.0070	395
City of Lake St. Croix Beach	_,		
League Of Minnesota Cities	882	10.05%	89
	882		89
City of Lake Wilson			
League Of Minnesota Cities	278	10.05%	28
Minnesota Association Of Small Cities	176	100.00%	176
	454		204
City of Lakefield	1 005	10.050/	120
League Of Minnesota Cities Minnesota Association Of Small Cities	1,285 541	10.05% 100.00%	129 541
Willinesota Association of Sinan Cities	1,826	100.0070	<u> </u>
City of Lakeland	1,020		070
League Of Minnesota Cities	1,421	10.05%	143
Minnesota Association Of Small Cities	645	100.00%	645
	2,066		787
City of Lakeland Shore			
League Of Minnesota Cities	337	10.05%	<u>34</u> <b>34</b>
	337		34
City of Lakeville	2 2		
Association Of Metropolitan Municipalities	8,027	29.40%	2,360
League Of Minnesota Cities	17,997	10.05%	1,809

Name of Entity Association Name	Total Dues Paid	Proportion of Dues Used for Lobbying	Total Dues Used for Lobbying
Municipal Legislative Commission	10,079	60.00%	6,047
City of Lamberton	36,103		10,216
League Of Minnesota Cities Minnesota Association Of Small Cities	687 337	10.05% 100.00%	69 337
	1,024		406
City of Lancaster League Of Minnesota Cities	343	10.05%	34
	343	10.0370	34
City of Landfall			
League Of Minnesota Cities Minnesota Association Of Small Cities	577 273	10.05% 100.00%	58 273
Minnesota Association Of Sinan Cities	<u> </u>	100.0070	<u> </u>
City of Lanesboro			
League Of Minnesota Cities	<u>638</u> 638	10.05%	<u> </u>
City of Laporte	030		04
League Of Minnesota Cities	262	10.05%	26 26
	262		26
City of Lastrup League Of Minnesota Cities	262	10.05%	26
Ledgue of Winnesota effes	262	10.0570	26
City of Lauderdale		10.050	
League Of Minnesota Cities	<u>1,731</u> <b>1,731</b>	10.05%	<u>174</u> 174
City of Le Center	1,751		1/7
League Of Minnesota Cities	1,645	10.05%	165
	1,645		165
City of Le Sueur Coalition Of Greater Minnesota Cities	5,869	30.50%	1,790
League Of Minnesota Cities	2,811	10.05%	283
Minnesota Environmental Science And Economic Review Board	1,090	1.60%	17
City of Lengby	9,770		2,090
League Of Minnesota Cities	262	10.05%	26
Minnesota Association Of Small Cities	126	100.00%	126
City of Leonard	388		152
League Of Minnesota Cities	262	10.05%	<u>26</u> <b>26</b>
City of Leonidas	262		26
League Of Minnesota Cities	262	10.05%	26
Minnesota Association Of Small Cities	115	100.00%	115
	377		141

Name of Entity Association Name	Total Dues Paid	Proportion of Dues Used for Lobbying	Total Dues Used for Lobbying
City of Leroy		10	
League Of Minnesota Cities	733	10.05%	74 <b>74</b>
	733		74
City of Lester Prairie	1.046	10.050/	105
League Of Minnesota Cities	1,046	10.05%	<u>105</u> <b>105</b>
City of Lowiston	1,046		105
City of Lewiston League Of Minnesota Cities	1,120	10.05%	113
	<u>1,120</u> <b>1,120</b>	10.0370	<u>113</u>
City of Lewisville	1,120		115
League Of Minnesota Cities	281	10.05%	28
League of Minicola Chies	281	10.0270	28 28
City of Lexington	_		_
League Of Minnesota Cities	1,627	10.05%	164
	1,627		164
City of Lilydale			
League Of Minnesota Cities	474	10.05%	48
	474		48
City of Lindstrom			
League Of Minnesota Cities	2,182	10.05%	219
	2,182		219
City of Lino Lakes	0.000	10.050/	070
League Of Minnesota Cities	<u>9,669</u> <b>9,669</b>	10.05%	<u>972</u> 972
City of Lismore	9,009		972
League Of Minnesota Cities	262	10.05%	26
Minnesota Association Of Small Cities	161	100.00%	161
Winnesour Association of Shah Crites	423	100.0070	187
City of Litchfield			
Coalition Of Greater Minnesota Cities	8,125	30.50%	2,478
League Of Minnesota Cities	4,443	10.05%	447
Minnesota Environmental Science And Economic Review Board	1,659	1.60%	27
	14,227		2,951
City of Little Canada			
League Of Minnesota Cities	6,262	10.05%	629
	6,262		629
City of Little Falls	10 ((1	20 500/	2 252
Coalition Of Greater Minnesota Cities League Of Minnesota Cities	10,661 5,099	30.50% 10.05%	3,252 512
Minnesota Environmental Science And Economic Review Board	1,869	1.60%	30
Standbow Data official stands and Dechomic Review Dould	17,629	1.0070	3,794
City of Littlefork	,		,
League Of Minnesota Cities	563	10.05%	57 <b>57</b>
	563		57

	Total	Proportion of Dues	
Name of Entity	Dues	Used for	Total Dues
Association Name	Paid		Used for Lobbying
City of Long Beach			
League Of Minnesota Cities	279	10.05%	28
Minnesota Association Of Small Cities	157	100.00%	157
	436		185
City of Long Lake			• • •
Association Of Metropolitan Municipalities	700	29.40%	206
League Of Minnesota Cities	1,369	10.05%	138
	2,069		343
City of Long Prairie	2 200	10.050/	221
League Of Minnesota Cities	2,200	10.05%	221
	2,200		221
City of Longville League Of Minnesota Cities	262	10.05%	26
League OI Mininesota Cities	<u>262</u> 262	10.03%	<u>26</u> 26
City of Lonsdale	202		20
League Of Minnesota Cities	1,125	10.05%	112
League OI Millilesota Cities	1,125	10.0370	113 113
City of Loretto	1,123		115
League Of Minnesota Cities	486	10.05%	49
Minnesota Association Of Small Cities	230	100.00%	230
Winnesota Association of Sman Cities	716	100.0070	230
City of Lowry	,10		,
League Of Minnesota Cities	279	10.05%	28
League of Minnesota Crites	279	10.0270	<u>28</u> 28
City of Lucan	-		-
League Of Minnesota Cities	262	10.05%	26
Minnesota Association Of Small Cities	156	100.00%	156
	418		182
City of Luverne			
Coalition Of Greater Minnesota Cities	6,702	30.50%	2,044
League Of Minnesota Cities	3,293	10.05%	331
Minnesota Environmental Science And Economic Review Board	1,425	1.60%	23
	11,420		2,398
City of Lyle			
League Of Minnesota Cities	484	10.05%	49
Minnesota Association Of Small Cities	225	100.00%	225
	709		274
City of Lynd	221	10.050/	22
League Of Minnesota Cities	331	10.05%	<u> </u>
	331		33
City of Mahel			
City of Mabel League Of Minnesota Cities	677	10 05%	63
City of Mabel League Of Minnesota Cities Minnesota Association Of Small Cities	622 283	10.05% 100.00%	63 283

	Total	Proportion of Dues	
Name of Entity	Dues	Used for	Total Dues
Association Name	Paid		Used for Lobbying
City of Madelia			
League Of Minnesota Cities	1,714	10.05%	172
Minnesota Association Of Small Cities	722	100.00%	722
City of Madison	2,436		895
League Of Minnesota Cities	1,317	10.05%	132
Minnesota Association Of Small Cities	560	100.00%	560
minesou rissoemien er sindh entes	1,877	100.0070	<u> </u>
City of Madison Lake	,		
League Of Minnesota Cities	672	10.05%	68
Minnesota Association Of Small Cities	283	100.00%	283
	955		350
City of Magnolia	2(2	10.050/	26
League Of Minnesota Cities Minnesota Association Of Small Cities	262 138	10.05% 100.00%	26 138
Winnesota Association of Sinan Cities	400	100.0070	158
City of Mahnomen	100		
League Of Minnesota Cities	925	10.05%	93
Minnesota Association Of Small Cities	420	100.00%	420
	1,345		513
City of Mahtomedi	0.040		(00
Association Of Metropolitan Municipalities League Of Minnesota Cities	2,340	29.40% 10.05%	688 504
	<u>5,011</u> <b>7,351</b>	10.0370	<u> </u>
City of Manchester	7,001		1,172
League Of Minnesota Cities	262	10.05%	26
	262		26
City of Manhattan Beach			
League Of Minnesota Cities	262	10.05%	26
	262		26
City of Mankato	41 7/7	20.500/	10 720
Coalition Of Greater Minnesota Cities Coalition Of Utility Cities	41,767 3,170	30.50% 37.74%	12,739 1,196
Highway 14 Partnership	5,000	54.80%	2,740
League Of Minnesota Cities	14,860	10.05%	1,493
Minnesota Environmental Science And Economic Review Board	8,250	1.60%	132
	73,047		18,301
City of Mantorville			
League Of Minnesota Cities	822	10.05%	83
City of Maple Grove	822		83
Association Of Metropolitan Municipalities	9,251	29.40%	2,720
League Of Minnesota Cities	20,046	10.05%	2,015
North Metro Crossing Coalition	40,000	69.58%	27,833

		Proportion	
Name of Entity	Total	of Dues	<b>Total Dues</b>
Association Name	Dues Paid	Used for	Used for
		Lobbying	Lobbying
North Metro Mayors Association	32,597	16.52% 60.00%	5,385
Suburban Transit Association	<u> </u>	00.00%	<u>5,830</u> 43,782
City of Maple Lake	111,010		10,702
League Of Minnesota Cities	1,224	10.05%	123
Minnesota Association Of Small Cities	501	100.00%	501
	1,725		624
City of Maple Plain	1 520	10.050/	155
League Of Minnesota Cities	<u>1,539</u> <b>1,539</b>	10.05%	<u>155</u> <b>155</b>
City of Mapleton	1,007		100
League Of Minnesota Cities	1,255	10.05%	126
Minnesota Association Of Small Cities	566	100.00%	566
	1,821		692
City of Mapleview	2(2	10.050/	26
League Of Minnesota Cities	<u>262</u> 262	10.05%	<u>26</u> <b>26</b>
City of Maplewood	202		20
Association Of Metropolitan Municipalities	7,589	29.40%	2,231
League Of Minnesota Cities	15,599	10.05%	1,568
Municipal Legislative Commission	8,945	60.00%	5,367
	32,133		9,166
City of Marble	570	10.050/	50
League Of Minnesota Cities Minnesota Association Of Small Cities	573 252	10.05% 100.00%	58 252
Range Association Of Municipalities And Schools	450	24.00%	108
	1,275	, .	418
City of Marietta			
League Of Minnesota Cities	262	10.05%	26
Minnesota Association Of Small Cities	<u>148</u> <b>410</b>	100.00%	<u>148</u> 175
City of Marine On St. Croix	410		1/5
League Of Minnesota Cities	509	10.05%	51
Minnesota Association Of Small Cities	262	100.00%	262
	771		313
City of Marshall		/	
Coalition Of Greater Minnesota Cities League Of Minnesota Cities	15,492	30.50%	4,725
Minnesota Environmental Science And Economic Review Board	7,712 2,300	10.05% 1.60%	775 37
Miniesou Environmental Science / na Economic Review Board	25,504	1.0070	5,537
City of Mayer	,		<i>,</i>
League Of Minnesota Cities	475	10.05%	48
Minnesota Association Of Small Cities	237	100.00%	237
	712		284

Name of Entity Association Name	Total Dues Paid	Proportion of Dues Used for Lobbying	Total Dues Used for Lobbying
City of Maynard	1 414	Lobbying	Lobbying
League Of Minnesota Cities	360	10.05%	36
	360		36
City of Mazeppa			
League Of Minnesota Cities	631	10.05%	63
Minnesota Association Of Small Cities	288	100.00%	288
	919		351
City of Mc Grath	2(2	10.050/	26
League Of Minnesota Cities	<u>262</u> <b>262</b>	10.05%	<u>26</u> <b>26</b>
City of Ma Crossor	202		20
City of Mc Gregor League Of Minnesota Cities	371	10.05%	37
Minnesota Association Of Small Cities	191	10.05 %	191
Winnesota Association of Sman Cities	562	100.0070	228
City of Mc Intosh	002		
League Of Minnesota Cities	534	10.05%	54
Minnesota Association Of Small Cities	257	100.00%	257
	791		311
City of Mc Kinley			
League Of Minnesota Cities	262	10.05%	26
Range Association Of Municipalities And Schools	450	24.00%	108
	712		134
City of Meadowlands			
League Of Minnesota Cities	262	10.05%	26
Minnesota Association Of Small Cities	<u>130</u> <b>392</b>	100.00%	130
City of Medford	392		156
League Of Minnesota Cities	774	10.05%	78
Minnesota Association Of Small Cities	293	10.03%	293
Winnesota Association of Sinan Cities	1,067	100.0070	371
City of Medicine Lake	-,		• • • •
League Of Minnesota Cities	346	10.05%	35
Minnesota Association Of Small Cities	192	100.00%	192
	538		227
City of Medina			
League Of Minnesota Cities	2,869	10.05%	288
	2,869		288
City of Meire Grove			
League Of Minnesota Cities	262	10.05%	26
	262		26
City of Melrose	0.005	10.050/	225
League Of Minnesota Cities	2,235	10.05%	225
	2,235		225

Name of Entity	Total Dues	Proportion of Dues Used for	Total Dues Used for
Association Name	Paid		Lobbying
City of Menahga			
League Of Minnesota Cities	937	10.05%	<u>94</u> 94
	937		94
City of Mendota	2(2	10.050/	26
League Of Minnesota Cities	<u>262</u> <b>262</b>	10.05%	<u>26</u> <b>26</b>
City of Mendota Heights	202		20
Association Of Metropolitan Municipalities	3,352	29.40%	985
League Of Minnesota Cities	7,084	10.05%	712
	10,436		1,697
City of Mentor	2/2	10.050/	26
League Of Minnesota Cities Minnesota Association Of Small Cities	262 144	10.05% 100.00%	26 144
Willinesota Association Of Sinan Cities	406	100.00%	<u>144</u> 170
City of Middle River	100		170
League Of Minnesota Cities	312	10.05%	31
Minnesota Association Of Small Cities	167	100.00%	167
	479		199
City of Miesville			
League Of Minnesota Cities	262	10.05%	<u>26</u> <b>26</b>
	262		26
City of Milaca League Of Minnesota Cities	1,880	10.05%	189
League OI Minnesota Cities	1,880	10.03%	<u>189</u>
City of Milan	1,000		107
League Of Minnesota Cities	317	10.05%	32
Minnesota Association Of Small Cities	181	100.00%	181
	498		213
City of Millerville			
League Of Minnesota Cities	262	10.05%	26
Minnesota Association Of Small Cities	<u>124</u> <b>386</b>	100.00%	<u>124</u> <b>151</b>
City of Millville	300		151
League Of Minnesota Cities	262	10.05%	26
League of Minnesota Crites	262	10.0270	<u>26</u> 26
City of Milroy			
League Of Minnesota Cities	279	10.05%	28
Minnesota Association Of Small Cities	171	100.00%	171
	450		199
City of Miltona	205	10.050/	20
League Of Minnesota Cities	<u>285</u> <b>285</b>	10.05%	<u>29</u> <b>29</b>
City of Minneapolis	205		27
Association Of Metropolitan Municipalities	21,507	29.40%	6,323
Association of metropontal mainerpaintes	21,507	27.7070	0,525

		Proportion	
	Total	of Dues	<b>Total Dues</b>
Name of Entity	Dues	Used for	Used for
Association Name	Paid	Lobbying	Lobbying
League Of Minnesota Cities	44,710	10.05%	4,493
North Metro Mayors Association	37,000	16.52%	6,112
City of Minneota	103,217		16,929
League Of Minnesota Cities	1,096	10.05%	110
Minnesota Association Of Small Cities	481	100.00%	481
	1,577	100.0070	592
City of Minnesota City	-,		<b>U</b> / <b>_</b>
League Of Minnesota Cities	262	10.05%	26
Minnesota Association Of Small Cities	158	100.00%	158
City of Minnesota Lake	420		184
League Of Minnesota Cities	563	10.05%	57
Minnesota Association Of Small Cities	268	10.03%	268
Winnesota Association of Sinan Crites	831	100.0070	324
City of Minnetonka	001		524
Association Of Metropolitan Municipalities	9,878	29.40%	2,904
League Of Minnesota Cities	20,124	10.05%	2,022
Municipal Legislative Commission	12,000	60.00%	7,200
	42,002		12,127
City of Minnetonka Beach	517	10.050/	50
League Of Minnesota Cities Minnesota Association Of Small Cities	517 244	10.05% 100.00%	52 244
Minnesota Association Of Sman Citles	<u></u> 761	100.00%	<u>244</u> <b>295</b>
City of Minnetrista	/01		275
League Of Minnesota Cities	3,114	10.05%	313
Lougue of Ministon Chief	3,114	10.0070	313
City of Montevideo	,		
Coalition Of Greater Minnesota Cities	6,480	30.50%	1,976
League Of Minnesota Cities	3,754	10.05%	377
	10,234		2,354
City of Montgomery			
League Of Minnesota Cities	2,029	10.05%	204
City of Monticello	2,029		204
Coalition Of Utility Cities	18,298	37.74%	6,906
League Of Minnesota Cities	5,184	10.05%	521
	23,482		7,427
City of Montrose	004	10.050/	00
League Of Minnesota Cities	884	10.05%	89
Minnesota Association Of Small Cities	384	100.00%	<u>384</u> <b>473</b>
City of Moorhead	1,268		4/3
Coalition Of Greater Minnesota Cities	43,907	30.50%	13,392

		Proportion	
Name of Entity	Total Dues	of Dues Used for	Total Dues Used for
Association Name	Paid	Lobbying	Lobbying
League Of Minnesota Cities	14,787	10.05%	1,486
Minnesota Environmental Science And Economic Review Board	<u>10,696</u> <b>69,390</b>	1.60%	<u>171</u> <b>15,049</b>
City of Moose Lake	09,390		15,049
League Of Minnesota Cities	1,644	10.05%	165
	1,644		165
City of Mora			
Coalition Of Greater Minnesota Cities	5,018	30.50%	1,530
League Of Minnesota Cities	2,306 7,324	10.05%	<u> </u>
City of Morgan	7,324		1,/02
League Of Minnesota Cities	717	10.05%	72
	717	10.0070	72 72
City of Morris			
League Of Minnesota Cities	3,597	10.05%	361
	3,597		361
City of Morristown	221	10.050/	
League Of Minnesota Cities	771 310	10.05%	210
Minnesota Association Of Small Cities	<u> </u>	100.00%	<u>310</u> 388
City of Morton	1,001		200
League Of Minnesota Cities	398	10.05%	40
Minnesota Association Of Small Cities	208	100.00%	208
	606		248
City of Motley	40.7	10.050/	-
League Of Minnesota Cities	497	10.05%	50
City of Mound	497		50
Association Of Metropolitan Municipalities	3,048	29.40%	896
League Of Minnesota Cities	6,072	10.05%	610
	9,120		1,506
City of Mounds View			
Association Of Metropolitan Municipalities	3,794	29.40%	1,115
League Of Minnesota Cities	7,713	10.05%	775
North Metro Crossing Coalition	1,000	69.58%	696 275
North Metro I35W Corridor Coalition	6,328	5.93%	375
North Metro Mayors Association	<u>6,417</u> <b>25,252</b>	16.52%	<u>1,060</u> <b>4,022</b>
City of Mountain Iron			19022
League Of Minnesota Cities	2,171	10.05%	218
Range Association Of Municipalities And Schools	700	24.00%	168
	2,871		386
City of Mountain Lake		10.050	
League Of Minnesota Cities	1,535	10.05%	154

	<b>T</b> ( )	Proportion	
Name of Entity	Total	of Dues	Total Dues
Association Name	Dues Paid	Used for Lobbying	Used for Lobbying
Minnesota Association Of Small Cities	681	100.00%	681
	2,216		836
City of Murdock			
League Of Minnesota Cities	301	10.05%	30
Minnesota Association Of Small Cities	168	100.00%	168
City of Months	469		198
City of Myrtle League Of Minnesota Cities	262	10.05%	26
	262	10.0370	<u>26</u> <b>26</b>
City of Nashua	202		20
League Of Minnesota Cities	262	10.05%	26
League of minicoou onles	262	10.0070	<u>26</u> 26
City of Nashwauk			
League Of Minnesota Cities	740	10.05%	74
Minnesota Association Of Small Cities	331	100.00%	331
Range Association Of Municipalities And Schools	700	24.00%	168
	1,771		573
City of Nassau	2(2	10.050/	26
League Of Minnesota Cities	<u>262</u> <b>262</b>	10.05%	<u>26</u> 26
City of Nelson	202		20
League Of Minnesota Cities	262	10.05%	26
League of Winnesota Cities	262	10.0370	20
City of Nerstrand	-0-		-0
League Of Minnesota Cities	262	10.05%	26
	262	10.00 / 0	<u>26</u> 26
City of Nevis			
League Of Minnesota Cities	343	10.05%	34
Minnesota Association Of Small Cities	190	100.00%	190
	533		224
City of New Auburn	100	10.050/	10
League Of Minnesota Cities	429	10.05%	43
Minnesota Association Of Small Cities	<u>190</u> <b>619</b>	100.00%	<u>190</u> <b>233</b>
City of New Brighton	017		255
Association Of Metropolitan Municipalities	5,930	29.40%	1,743
League Of Minnesota Cities	11,865	10.05%	1,192
North Metro I35W Corridor Coalition	12,518	5.93%	742
North Metro Mayors Association	12,871	16.52%	2,126
	43,184		5,805
City of New Germany			
League Of Minnesota Cities	331	10.05%	33
Minnesota Association Of Small Cities	193	100.00%	193
	524		227

City of New Hope         Loboying 1000ying           Association Of Metropolitan Municipalities         5,914         29,40%         1,739           League Of Minnesota Cities         11,474         10,05%         1,133           North Metro Highway 100 Council         3,500         66,09%         2,341           North Metro Mayors Association         12,568         16,52%         2,076           City of New London         33,456         7,309           League Of Minnesota Cities         830         83           City of New Market         830         83           League Of Minnesota Cities         321         32           City of New Market         331         32           League Of Minnesota Cities         335         10,05%         34           Minnesota Association Of Small Cities         3,253         10,05%         32           City of New Prague         516         214         21         22           League Of Minnesota Cities         3,253         327         327         32           City of New Richland         32         327         32         327           City of New Ulm         386         150         386         30           City of New Ulm         32,193	Name of Entity	Total Dues	Proportion of Dues Used for	Total Dues Used for
Association Of Metropolitan Municipalities       5,914       29,40%       1,739         League Of Minnesota Cities       11,474       10,05%       1,153         North Metro Highway 100 Council       3,500       66,90%       2,341         North Metro Mayors Association       12,568       16,52%       2,076         City of New London       33,456       7,309         League Of Minnesota Cities       830       10,05%       83         City of New Market       830       321       322         League Of Minnesota Cities       321       10,05%       32         League Of Minnesota Cities       335       10,05%       34         Minnesota Association Of Small Citics       181       100,00%       181         City of New Prague       516       214       21       227         League Of Minnesota Cities       3,253       327       327         City of New Richland       326       221       93         League Of Minnesota Cities       262       10,05%       36         League Of Minnesota Cities       124       100,00%       124         Minnesota Association Of Small Cities       124       100,00%       124         League Of Minnesota Cities       8,126	Association Name	Paid	Lobbying	Lobbying
League Of Minnesota Cities         11,474         10,05%         1,153           North Metro Highway 100 Council         3,500         66,90%         2,341           North Metro Mavors Association         12,568         16,52%         2,076           Gity of New London           League Of Minnesota Cities         830         83           City of New Market         830         83           League Of Minnesota Cities         321         32           City of New Market         321         32           League Of Minnesota Cities         321         32           City of New Market         321         32           League Of Minnesota Cities         335         10,05%         34           Minnesota Association Of Small Cities         181         100,00%         181           League Of Minnesota Cities         3,253         327         327           City of New Brider         921         10,05%         34           Minnesota Association Of Small Cities         221         10,05%         327           City of New Trier         921         93         10,00%         26           Minnesota Association Of Small Cities         18,818         30,50%         5,739           Highw	City of New Hope			
North Metro Highway 100 Council         3,500         66,90%         2,341           North Metro Mayors Association         12,568         16,52%         2,076           33,456         7,309         33,456         7,309           City of New London         830         10,05%         83           League Of Minnesota Cities         810         83         63           City of New Market         321         10,05%         32           City of New Munich         321         00,05%         34           League Of Minnesota Cities         335         10,05%         34           Minnesota Association Of Small Cities         3253         10,05%         327           City of New Prague         516         214         214         214           City of New Richland         3253         327         327           City of New Richland         24         100,05%         32           League Of Minnesota Cities         262         10,05%         36           City of New Ulm         386         150         124           City of New Ulm         32,193         7,252         33           City of New York Mills         32,193         7,252           City of New York Mills				
North Metro Mayors Association         12,568         16.52%         2,076           City of New London         33,456         7,309           League Of Minnesota Cities         830         83           City of New Market         830         83           League Of Minnesota Cities         321         32           City of New Market         321         32           League Of Minnesota Cities         321         32           City of New Munich         321         32           League Of Minnesota Cities         181         100.00%         181           Minnesota Association Of Small Cities         3,253         10.05%         32           League Of Minnesota Cities         3,253         10.05%         32           League Of Minnesota Cities         3,253         327         327           City of New Prague         221         10.05%         32           League Of Minnesota Cities         921         10.05%         32           League Of Minnesota Cities         262         10.05%         26           Minnesota Association Of Small Cities         124         100.00%         124           League Of Minnesota Cities         18,818         30.50%         5,739           Hig				
33,456         7,309           City of New London         830         10.05%         83           League Of Minnesota Cities         830         83           City of New Market         321         10.05%         32           League Of Minnesota Cities         321         32           City of New Munich         321         32           League Of Minnesota Cities         335         10.05%         34           Minnesota Association Of Small Cities         181         100.00%         181           City of New Prague         516         214         21           League Of Minnesota Cities         3,253         327         327           City of New Richland         3,253         327         321         93           City of New Trier         921         93         26         10.05%         26           Minnesota Association Of Small Cities         124         100.00%         124         100.00%         124           Coalition Of Greater Minnesota Cities         18,818         30.50%         5,739         11,50         54,80%         630           League Of Minnesota Cities         18,216         10.05%         817         7,252         7,252         7,252         7,252				
City of New London         830         833           League Of Minnesota Cities         830         83           City of New Market         321         10.05%         32           League Of Minnesota Cities         321         32         32           City of New Munich         321         32         32           League Of Minnesota Cities         335         10.05%         34           Minnesota Association Of Small Cities         181         100.00%         181           City of New Prague         516         214         21           League Of Minnesota Cities         3,253         327         327           City of New Richland         3,253         327         321         93           City of New Richland         262         10.05%         93           League Of Minnesota Cities         262         10.05%         26           Minnesota Association Of Small Cities         124         100.00%         124           City of New Uhm         386         150         124         100.05%         630           League Of Minnesota Cities         18,818         30.50%         5,739         1150         54.80%         630           League Of Minnesota Cities         894	North Metro Mayors Association		16.52%	
League Of Minnesota Cities         830         10.05%         83           City of New Market         830         83           League Of Minnesota Cities         321         10.05%         32           City of New Munich         321         32           League Of Minnesota Cities         335         10.05%         34           Minnesota Association Of Small Cities         335         10.05%         34           City of New Prague         516         214           League Of Minnesota Cities         3.253         327           City of New Richland         3.253         327           League Of Minnesota Cities         921         10.05%         93           City of New Trier         262         10.05%         26           Minnesota Association Of Small Cities         262         10.05%         26           Minnesota Association Of Small Cities         124         100.00%         124           Collition Of Greater Minnesota Cities         8.126         10.05%         817           Minnesota Environmental Science And Economic Review Board         4.099         66         7.252           City of New York Mills         342         10.05%         34         90         65           League Of	City of New London	33,430		7,309
830         83           City of New Market         321         10.05%         32           League Of Minnesota Cities         321         32           City of New Munich         321         32           League Of Minnesota Cities         335         10.05%         34           Minnesota Association Of Small Cities         181         100.00%         181           City of New Prague         516         214           League Of Minnesota Cities         3,253         327           City of New Prague         3,253         327           League Of Minnesota Cities         921         10.05%         93           City of New Richland         2021         93         21         93           City of New Trier         262         10.05%         26         Minnesota Association Of Small Cities         124         100.00%         124           Coalition Of Greater Minnesota Cities         18,818         30.50%         5,739         40.000%         124           Minnesota Environmental Science And Economic Review Board         4.099         1.60%         630           League Of Minnesota Cities         894         90         66         62         10.05%         317           Minnesota Environmenta	-	830	10.05%	83
City of New Market         321         10.05%         32           City of New Munich         331         32           League Of Minnesota Cities         335         10.05%         34           Minnesota Association Of Small Cities         335         10.05%         34           Minnesota Association Of Small Cities         335         10.05%         34           City of New Prague         516         214           League Of Minnesota Cities         3,253         327           City of New Richland         3,253         327           League Of Minnesota Cities         921         10.05%         93           City of New Trier         921         93         93           City of New Trier         262         10.05%         26           Minnesota Association Of Small Cities         124         100.00%         124           O colition Of Greater Minnesota Cities         18,818         30.50%         5,739           Highway 14 Partnership         1,150         54,80%         630           League Of Minnesota Cities         8,126         10.05%         817           Minnesota Eities         8,126         10.05%         640           League Of Minnesota Cities         894         100	League Of Winnesota Citles		10.0370	
League Of Minnesota Cities         321         10.05%         32           City of New Munich         321         32           League Of Minnesota Cities         335         10.05%         34           Minnesota Association Of Small Cities         181         100.00%         181           City of New Prague         516         214           League Of Minnesota Cities         3,253         327           City of New Richland         3,253         327           League Of Minnesota Cities         921         93           City of New Richland         262         10.05%         26           League Of Minnesota Cities         921         93         24           City of New Trier         262         10.05%         26           Minnesota Association Of Small Cities         124         100.00%         124           Out of New Trier         386         150         24           City of New Ulm         386         150         24           Coalition Of Greater Minnesota Cities         18,818         30.50%         5,739           Highway 14 Partnership         1,150         54.80%         630           League Of Minnesota Cities         894         10.05%         817 <t< td=""><td>City of New Market</td><td>000</td><td></td><td>00</td></t<>	City of New Market	000		00
City of New Munich         335         10.05%         34           Minnesota Association Of Small Cities         181         100.00%         181           City of New Prague         516         214           League Of Minnesota Cities         3,253         10.05%         327           City of New Richland         3,253         327         327           City of New Richland         3,253         327           League Of Minnesota Cities         921         10.05%         93           City of New Trier         262         10.05%         26           League Of Minnesota Cities         262         10.05%         26           Minnesota Association Of Small Cities         124         100.00%         124           Colition Of Greater Minnesota Cities         18,818         30.50%         5,739           Highway 14 Partnership         1,150         54.80%         630           League Of Minnesota Cities         8,126         10.05%         817           Minnesota Environmental Science And Economic Review Board         4,099         1.60%         650           League Of Minnesota Cities         894         10.05%         90           City of New York Mills         32,193         7,252 <t< td=""><td>•</td><td>321</td><td>10.05%</td><td>32</td></t<>	•	321	10.05%	32
City of New Munich         335         10.05%         34           Minnesota Association Of Small Cities         181         100.00%         181           City of New Prague         516         214           League Of Minnesota Cities         3,253         10.05%         327           City of New Richland         3,253         327         327           City of New Richland         3,253         327           League Of Minnesota Cities         921         10.05%         93           City of New Trier         262         10.05%         26           League Of Minnesota Cities         262         10.05%         26           Minnesota Association Of Small Cities         124         100.00%         124           Colition Of Greater Minnesota Cities         18,818         30.50%         5,739           Highway 14 Partnership         1,150         54.80%         630           League Of Minnesota Cities         8,126         10.05%         817           Minnesota Environmental Science And Economic Review Board         4,099         1.60%         650           League Of Minnesota Cities         894         10.05%         90           City of New York Mills         32,193         7,252 <t< td=""><td>League of Miniesota Offes</td><td></td><td>10.0270</td><td>32</td></t<>	League of Miniesota Offes		10.0270	32
Minnesota Association Of Small Cities         181         100.00%         181           City of New Prague         516         214           League Of Minnesota Cities         3,253         327           City of New Richland         3,253         327           League Of Minnesota Cities         921         10.05%         93           City of New Richland         921         93         93           City of New Trier         262         10.05%         26           League Of Minnesota Cities         262         10.05%         26           Minnesota Association Of Small Cities         124         100.00%         124           Coalition Of Greater Minnesota Cities         18,818         30.50%         5,739           Highway 14 Partnership         1,150         54.80%         630           League Of Minnesota Cities         8,126         10.05%         817           Minnesota Environmental Science And Economic Review Board         4,099         1.60%         66           Us of New York Mills         32,193         7,252         7,252           City of Newfolden         189         10.05%         90           League Of Minnesota Cities         189         100.00%         189           City	City of New Munich			
Minnesota Association Of Small Cities         181         100.00%         181           City of New Prague         516         214           League Of Minnesota Cities         3,253         327           City of New Richland         3,253         327           League Of Minnesota Cities         921         10.05%         93           City of New Richland         921         93         93           City of New Trier         262         10.05%         26           League Of Minnesota Cities         262         10.05%         26           Minnesota Association Of Small Cities         124         100.00%         124           Coalition Of Greater Minnesota Cities         18,818         30.50%         5,739           Highway 14 Partnership         1,150         54.80%         630           League Of Minnesota Cities         8,126         10.05%         817           Minnesota Environmental Science And Economic Review Board         4,099         1.60%         66           32,193         7,252         10.05%         90         894         90           City of New York Mills         10.05%         90         10.05%         34           League Of Minnesota Cities         342         10.05%	League Of Minnesota Cities	335	10.05%	34
City of New Prague           League Of Minnesota Cities         3,253         10.05%         327           City of New Richland         3,253         327           City of New Richland         921         10.05%         93           City of New Trier         921         93           City of New Trier         262         10.05%         26           Minnesota Association Of Small Cities         262         10.05%         26           Minnesota Association Of Small Cities         124         100.00%         124           Coalition Of Greater Minnesota Cities         18,818         30.50%         5,739           Highway 14 Partnership         1,150         54,80%         630           League Of Minnesota Cities         8,126         10.05%         817           Minnesota Environmental Science And Economic Review Board         4,099         1.60%         66           32,193         7,252         City of New York Mills         7,252         7,252           City of Newfolden         894         90         90         90         90         10.05%         34           Minnesota Association Of Small Cities         189         100.00%         189         189         100.00%         189 <tr< td=""><td></td><td></td><td>100.00%</td><td>181</td></tr<>			100.00%	181
League Of Minnesota Cities         3,253         10.05%         327           City of New Richland         3,253         327           League Of Minnesota Cities         921         10.05%         93           City of New Trier         921         93           League Of Minnesota Cities         262         10.05%         26           Minnesota Association Of Small Cities         124         100.00%         124           Coalition Of Greater Minnesota Cities         18,818         30.50%         5,739           Highway 14 Partnership         1,150         54.80%         630           League Of Minnesota Cities         8,126         10.05%         817           Minnesota Environmental Science And Economic Review Board         4,099         1.60%         66           32,193         7,252         7,252         7,252         7,252           City of New York Mills         894         90         90         10.05%         90           City of Newfolden         342         10.05%         34         100.05%         34           League Of Minnesota Cities         189         100.00%         189         189           City of Newfolden         189         100.00%         189         189		516		214
3,253327City of New RichlandLeague Of Minnesota Cities92110.05%9392192193City of New Trier26210.05%26Minnesota Association Of Small Cities124100.00%124Colspan="2">City of New UlmCoalition Of Greater Minnesota Cities18,81830.50%5,739Highway 14 Partnership1,15054.80%630League Of Minnesota Cities8,12610.05%817Minnesota Environmental Science And Economic Review Board4,0991.60%66City of New York MillsLeague Of Minnesota Cities89410.05%90City of New York MillsLeague Of Minnesota Cities34210.05%34Minnesota Association Of Small Cities34210.05%34City of Newport3327,25233City of Newport3334210.05%34Association Of Metropolitan Municipalities1,30129.40%382League Of Minnesota Cities2,66810.05%268	City of New Prague			
City of New Richland         921         10.05%         93           921         93         93         921         93           City of New Trier         921         93         93           League Of Minnesota Cities         262         10.05%         26           Minnesota Association Of Small Cities         124         100.00%         124           City of New Ulm         386         150           City of New Ulm         1,150         54.80%         630           League Of Minnesota Cities         18,818         30.50%         5,739           Highway 14 Partnership         1,150         54.80%         630           League Of Minnesota Cities         8,126         10.05%         817           Minnesota Environmental Science And Economic Review Board         4,099         1.60%         66           32,193         7,252         City of New York Mills         10.05%         90         90           City of Newfolden         10.05%         34         100.00%         189         100.00%         189           City of Newport         531         224         City of Newport         1.301         29.40%         382           League Of Minnesota Cities         2,668         10.05% </td <td>League Of Minnesota Cities</td> <td>1</td> <td>10.05%</td> <td></td>	League Of Minnesota Cities	1	10.05%	
League Of Minnesota Cities         921         10.05%         93           City of New Trier         921         93           League Of Minnesota Cities         262         10.05%         26           Minnesota Association Of Small Cities         124         100.00%         124           Gity of New Um         386         150           City of New Um         11,50         54.80%         630           League Of Minnesota Cities         18,818         30.50%         5,739           Highway 14 Partnership         1,150         54.80%         630           League Of Minnesota Cities         8,126         10.05%         817           Minnesota Environmental Science And Economic Review Board         4,099         1.60%         66           Use of New York Mils         32,193         7,252         7,252           City of New York Mils         894         90         90         10.05%         90           City of Newfolden         129         10.05%         34         34         349         100.00%         189           City of Newport         531         224         224         24         224         2668         10.05%         382           League Of Minnesota Cities         1,30		3,253		327
921         93           City of New Trier         262         10.05%         26           Minnesota Association Of Small Cities         124         100.00%         124           City of New Ulm         386         150           City of New Ulm         1,150         54.80%         630           League Of Minnesota Cities         18,818         30.50%         5,739           Highway 14 Partnership         1,150         54.80%         630           League Of Minnesota Cities         8,126         10.05%         817           Minnesota Environmental Science And Economic Review Board         4,099         1.60%         66           32,193         7,252         7         7         7         7           City of New York Mills         894         90         90         894         90           City of Newfolden         894         10.05%         90         894         90           League Of Minnesota Cities         342         10.05%         34         189         100.00%         189           City of Newfolden         531         224         224         224         224         224         224         224         224         268         10.05%         268	•			
City of New Trier         262         10.05%         26           Minnesota Association Of Small Cities         124         100.00%         124           386         150           City of New Ulm           Coalition Of Greater Minnesota Cities         18,818         30.50%         5,739           Highway 14 Partnership         1,150         54.80%         630           League Of Minnesota Cities         8,126         10.05%         817           Minnesota Environmental Science And Economic Review Board         4,099         1.60%         66           City of New York Mills           League Of Minnesota Cities         894         10.05%         90           State	League Of Minnesota Cities		10.05%	93
League Of Minnesota Cities         262         10.05%         26           Minnesota Association Of Small Cities         124         100.00%         124           386         150           City of New Ulm         386         150           Coalition Of Greater Minnesota Cities         18,818         30.50%         5,739           Highway 14 Partnership         1,150         54.80%         630           League Of Minnesota Cities         8,126         10.05%         817           Minnesota Environmental Science And Economic Review Board         4,099         1.60%         66           32,193         7,252         City of New York Mills         7,252           League Of Minnesota Cities         894         10.05%         90           894         90         894         90           City of Newfolden         189         100.00%         189           League Of Minnesota Cities         342         10.05%         34           Minnesota Association Of Small Cities         189         100.00%         189           City of Newport         531         224           City of Newport         1,301         29.40%         382           League Of Minnesota Cities         2,668         10.05%<		921		93
Minnesota Association Of Small Cities         124         100.00%         124           386         150           City of New Ulm         386         150           Coalition Of Greater Minnesota Cities         18,818         30.50%         5,739           Highway 14 Partnership         1,150         54.80%         630           League Of Minnesota Cities         8,126         10.05%         817           Minnesota Environmental Science And Economic Review Board         4,099         1.60%         66           32,193         7,252         City of New York Mills         200         894         90           League Of Minnesota Cities         894         10.05%         90         894         90           City of Newfolden         189         100.00%         189         189         100.00%         189           League Of Minnesota Cities         342         10.05%         34         189         100.00%         189           City of Newport         531         224         224           City of Newport         1,301         29.40%         382           League Of Minnesota Cities         2,668         10.05%         268	•		10.050/	•
City of New Ulm         386         150           Coalition Of Greater Minnesota Cities         18,818         30.50%         5,739           Highway 14 Partnership         1,150         54.80%         630           League Of Minnesota Cities         8,126         10.05%         817           Minnesota Environmental Science And Economic Review Board         4,099         1.60%         66           32,193         7,252           City of New York Mills         32,193         7,252           League Of Minnesota Cities         894         10.05%         90           894         90         894         90           City of Newfolden         342         10.05%         34           League Of Minnesota Cities         342         10.05%         34           Minnesota Association Of Small Cities         189         100.00%         189           City of Newport         531         224         24           City of Newport         1,301         29.40%         382           League Of Minnesota Cities         2,668         10.05%         268				
City of New Ulm         18,818         30.50%         5,739           Highway 14 Partnership         1,150         54.80%         630           League Of Minnesota Cities         8,126         10.05%         817           Minnesota Environmental Science And Economic Review Board         4,099         1.60%         66           32,193         7,252           City of New York Mills         7,252           League Of Minnesota Cities         894         10.05%         90           Gity of New York Mills         894         90           City of Newfolden         894         90           League Of Minnesota Cities         342         10.05%         34           Minnesota Association Of Small Cities         189         100.00%         189           City of Newport         531         224         224           City of Newport         1,301         29.40%         382           League Of Minnesota Cities         1,301         29.40%         382           League Of Minnesota Cities         2,668         10.05%         268	Minnesota Association Of Small Cities		100.00%	
Coalition Of Greater Minnesota Cities       18,818       30.50%       5,739         Highway 14 Partnership       1,150       54.80%       630         League Of Minnesota Cities       8,126       10.05%       817         Minnesota Environmental Science And Economic Review Board       4,099       1.60%       66         32,193       7,252         City of New York Mills         League Of Minnesota Cities       894       10.05%       90         894       90         City of Newfolden         League Of Minnesota Cities       342       10.05%       34         Minnesota Association Of Small Cities       189       100.00%       189         City of Newport         Association Of Metropolitan Municipalities       1,301       29.40%       382         League Of Minnesota Cities       2,668       10.05%       268	City of New IIIm	500		130
Highway 14 Partnership       1,150       54.80%       630         League Of Minnesota Cities       8,126       10.05%       817         Minnesota Environmental Science And Economic Review Board       4,099       1.60%       66         32,193       7,252         City of New York Mills       7,252         League Of Minnesota Cities       894       10.05%       90         Gity of Newfolden       894       90         League Of Minnesota Cities       342       10.05%       34         Minnesota Association Of Small Cities       189       100.00%       189         City of Newport       531       224         City of Newport       1,301       29.40%       382         League Of Minnesota Cities       1,301       29.40%       382         League Of Minnesota Cities       2,668       10.05%       268	•	18 8 1 8	30 50%	5 730
League Of Minnesota Cities8,12610.05%817Minnesota Environmental Science And Economic Review Board4,0991.60%6632,1937,252City of New York Mills89410.05%90League Of Minnesota Cities89490City of Newfolden89490League Of Minnesota Cities34210.05%34Minnesota Association Of Small Cities189100.00%189City of Newport531224City of Newport1,30129.40%382League Of Minnesota Cities2,66810.05%268				,
Minnesota Environmental Science And Economic Review Board4,0991.60%6632,1937,252City of New York Mills7,252League Of Minnesota Cities89410.05%90City of Newfolden89490League Of Minnesota Cities34210.05%34Minnesota Association Of Small Cities189100.00%189City of Newport531224City of Newport1,30129.40%382League Of Minnesota Cities2,66810.05%268				
City of New York MillsLeague Of Minnesota Cities89410.05%9089490City of Newfolden10.05%34League Of Minnesota Cities34210.05%34Minnesota Association Of Small Cities189100.00%189City of NewportAssociation Of Metropolitan Municipalities1,30129.40%382League Of Minnesota Cities2,66810.05%268				66
League Of Minnesota Cities         894         10.05%         90           Rewfolden         894         90           City of Newfolden         342         10.05%         34           Minnesota Cities         342         10.05%         34           Minnesota Association Of Small Cities         189         100.00%         189           City of Newport         531         224           City of Newport         1,301         29.40%         382           League Of Minnesota Cities         2,668         10.05%         268		32,193		7,252
City of Newfolden89490League Of Minnesota Cities34210.05%34Minnesota Association Of Small Cities189100.00%189531224City of Newport1,30129.40%382League Of Minnesota Cities2,66810.05%268	City of New York Mills			
City of Newfolden34210.05%34League Of Minnesota Cities34210.05%34Minnesota Association Of Small Cities189100.00%189531224City of Newport1,30129.40%382League Of Minnesota Cities2,66810.05%268	League Of Minnesota Cities		10.05%	90
League Of Minnesota Cities34210.05%34Minnesota Association Of Small Cities189100.00%189531224City of NewportAssociation Of Metropolitan Municipalities1,30129.40%382League Of Minnesota Cities2,66810.05%268		894		90
Minnesota Association Of Small Cities189100.00%189531224City of Newport1,30129.40%382League Of Minnesota Cities2,66810.05%268	•			
City of Newport531224Association Of Metropolitan Municipalities1,30129.40%382League Of Minnesota Cities2,66810.05%268				
City of NewportAssociation Of Metropolitan Municipalities1,30129.40%382League Of Minnesota Cities2,66810.05%268	Minnesota Association Of Small Cities		100.00%	
Association Of Metropolitan Municipalities1,30129.40%382League Of Minnesota Cities2,66810.05%268	City of Noumout	531		224
League Of Minnesota Cities 2,668 10.05% 268		1 201	20 400/	201
	Lougue Of Willingsom Chiles	3,969	10.0370	<u> </u>

Name of Entity Association Name	Total Dues Paid	Proportion of Dues Used for Lobbying	Total Dues Used for Lobbying
City of Nicollet		Loosjing	Loobying
Highway 14 Partnership	400	54.80%	219
League Of Minnesota Cities	708	10.05%	71
Minnesota Association Of Small Cities	310	100.00%	310
	1,418		601
City of Nielsville			
League Of Minnesota Cities	262	10.05%	<u>26</u> <b>26</b>
	262		26
City of Nisswa			
League Of Minnesota Cities	<u>1,446</u> <b>1,446</b>	10.05%	<u>145</u> <b>145</b>
	1,446		145
City of Norcross			
League Of Minnesota Cities	262	10.05%	<u>26</u> <b>26</b>
	262		26
City of North Branch			
League Of Minnesota Cities	5,271	10.05%	530
	5,271		530
City of North Mankato			
Coalition Of Greater Minnesota Cities	12,844	30.50%	3,917
Highway 14 Partnership	1,150	54.80%	630
League Of Minnesota Cities	7,260	10.05%	730
	21,254		5,277
City of North Oaks			• • • •
League Of Minnesota Cities	2,784	10.05%	280
	2,784		280
City of North St. Paul	2 700	00 400/	1 1 1 4
Association Of Metropolitan Municipalities	3,788	29.40%	1,114
League Of Minnesota Cities	7,323	10.05%	736
City of North Cold	11,111		1,850
City of Northfield	0.941	10.050/	000
League Of Minnesota Cities Minnesota Environmental Science And Economic Review Board	9,841 2,876	10.05% 1.60%	989 46
Mininesota Environmental Science And Economic Review Board	12,717	1.00%	1,035
City of Northome	12,/1/		1,055
League Of Minnesota Cities	262	10.05%	26
Minnesota Association Of Small Cities	170	10.03 %	170
whilesota Association of Shian Chies	432	100.0070	<u> </u>
City of Northrop	102		177
League Of Minnesota Cities	273	10.05%	27
Minnesota Association Of Small Cities	165	100.00%	165
	438	100.0070	193
City of Norwood Young America			± / •
League Of Minnesota Cities	2,247	10.05%	226
	2,247	10.0070	226
	_, /		

Name of Entity	Total Dues	Proportion of Dues Used for	Total Dues Used for
Association Name	Paid		Lobbying
City of Oak Grove			
League Of Minnesota Cities	4,637	10.05%	466
North Metro Mayors Association	2,262	16.52%	374
	6,899		840
City of Oak Park Heights			
Association Of Metropolitan Municipalities	1,409	29.40%	414
Coalition Of Utility Cities	6,122	37.74%	2,310
League Of Minnesota Cities	2,836	10.05%	285
City of Oakdale	10,367		3,010
Association Of Metropolitan Municipalities	6,268	29.40%	1,843
League Of Minnesota Cities	13,168	10.05%	1,323
League Of Winnesota Chies	19,436	10.0570	3,166
City of Odessa	17,100		0,100
League Of Minnesota Cities	262	10.05%	<u>26</u> <b>26</b>
	262		26
City of Odin League Of Minnesota Cities	262	10.05%	26
League OI Mininesota Cities	262	10.0376	<u>26</u> 26
City of Ogema	202		20
League Of Minnesota Cities	262	10.05%	26
Minnesota Association Of Small Cities	138	100.00%	138
	400		164
City of Ogilvie			
League Of Minnesota Cities	420	10.05%	42
Minnesota Association Of Small Cities	229	100.00%	229
	649		271
City of Okabena	2(2	10.050/	26
League Of Minnesota Cities	262	10.05%	26
Minnesota Association Of Small Cities	<u>153</u> <b>415</b>	100.00%	<u>153</u> <b>179</b>
City of Oklee	-15		177
League Of Minnesota Cities	366	10.05%	37
Minnesota Association Of Small Cities	198	100.00%	198
	564	100.0070	234
City of Olivia			
League Of Minnesota Cities	1,874	10.05%	188
City of Onamia	1,874		188
League Of Minnesota Cities	678	10.05%	68
Minnesota Association Of Small Cities	303	100.00%	303
Timesour Association of Sman Ottos	<u> </u>	100.0070	<u> </u>
City of Ormsby			
League Of Minnesota Cities	262	10.05%	26

		Proportion	
Name of Entity	Total	of Dues	Total Dues
Association Name	Dues Paid	Used for Lobbying	Used for Lobbying
Minnesota Association Of Small Cities	136	100.00%	136
	398		162
City of Orono			
Association Of Metropolitan Municipalities	2,475	29.40%	728
League Of Minnesota Cities	<u>4,997</u> <b>7,472</b>	10.05%	<u> </u>
City of Oronoco	7,772		1,230
League Of Minnesota Cities	703	10.05%	71
	703		71 71
City of Orr			
League Of Minnesota Cities	262	10.05%	26
Minnesota Association Of Small Cities	<u> </u>	100.00%	<u> </u>
City of Ortonville	432		190
League Of Minnesota Cities	1,588	10.05%	160
Minnesota Association Of Small Cities	685	100.00%	685
	2,273		845
City of Osakis			
League Of Minnesota Cities	1,178	10.05%	118
Minnesota Association Of Small Cities	<u>453</u> <b>1,631</b>	100.00%	453 571
City of Oslo	1,001		571
League Of Minnesota Cities	332	10.05%	33
Minnesota Association Of Small Cities	189	100.00%	189
	521		223
City of Osseo	1.046		200
Association Of Metropolitan Municipalities League Of Minnesota Cities	1,046 1,779	29.40% 10.05%	308 179
League Of Williesola Cities	2,825	10.0370	<u> </u>
City of Ostrander	_,===		
League Of Minnesota Cities	262	10.05%	26
Minnesota Association Of Small Cities	152	100.00%	152
	414		178
City of Otsego	1 2 1 5	10.050/	427
League Of Minnesota Cities	<u>4,345</u> <b>4,345</b>	10.05%	<u>437</u> <b>437</b>
City of Ottertail	-,5-5		
League Of Minnesota Cities	404	10.05%	41
Minnesota Association Of Small Cities	202	100.00%	202
	606		242
City of Owatonna	00.015	20 500/	0.000
Coalition Of Greater Minnesota Cities Highway 14 Partnership	28,215 5,000	30.50% 54.80%	8,606 2,740
mgnway 14 raimeismp	5,000	34.0070	∠,/40

Name of Entity Association Name	Total Dues Paid	Proportion of Dues Used for Lobbying	Total Dues Used for Lobbying
League Of Minnesota Cities	11,931	10.05%	1,199
	45,146		12,545
City of Palisade			
League Of Minnesota Cities	262	10.05%	26
City of Doub Douids	262		26
City of Park Rapids League Of Minnesota Cities	2,363	10.05%	237
Minnesota Association Of Small Cities	2,303	10.03%	921
Winnesour Association of Shah Chies	3,284	100.0070	1,158
City of Parkers Prairie	-) -		)
League Of Minnesota Cities	778	10.05%	78 <b>78</b>
	778		78
City of Paynesville			
League Of Minnesota Cities	1,663	10.05%	167
Minnesota Association Of Small Cities	750	100.00%	750 918
City of Pease	2,413		918
League Of Minnesota Cities	262	10.05%	26
League Of Mininesota Cities	262	10.0370	<u>26</u> 26
City of Pelican Rapids	_0_		
Coalition Of Greater Minnesota Cities	2,998	30.50%	914
League Of Minnesota Cities	1,738	10.05%	175
Minnesota Environmental Science And Economic Review Board	362	1.60%	6
	5,098		1,095
City of Pemberton	2(2	10.050/	26
League Of Minnesota Cities	<u>262</u> 262	10.05%	<u>26</u> <b>26</b>
City of Pennock	202		20
League Of Minnesota Cities	441	10.05%	44
Minnesota Association Of Small Cities	220	100.00%	220
	661		264
City of Pequot Lakes			
League Of Minnesota Cities	748	10.05%	75 75
	748		75
City of Perham	• • • •		1 1 0 0
Coalition Of Greater Minnesota Cities	3,897	30.50%	1,189
League Of Minnesota Cities Minnesota Association Of Small Cities	1,866 845	10.05% 100.00%	188 845
Winnesota Association of Sinan effects	6,608	100.0070	2,221
City of Perley	-,		_ <b>,</b>
League Of Minnesota Cities	262	10.05%	26
Minnesota Association Of Small Cities	130	100.00%	130
	392		156

	Proportion		
Name of Entity	Total	of Dues	Total Dues
Association Name	Dues Paid	Used for Lobbying	Used for Lobbying
City of Peterson			• •
League Of Minnesota Cities	278	10.05%	28
Minnesota Association Of Small Cities	<u>136</u> <b>414</b>	100.00%	<u>136</u> <b>164</b>
City of Pierz	414		104
League Of Minnesota Cities	977	10.05%	98
	977		98
City of Pillager			
League Of Minnesota Cities	382	10.05%	38
Minnesota Association Of Small Cities	<u>203</u> 585	100.00%	<u>203</u> 242
City of Pine City	303		242
League Of Minnesota Cities	2,202	10.05%	221
Deugue of minimosou entes	2,202	10.0070	221
City of Pine Island			
League Of Minnesota Cities	1,712	10.05%	172
Minnesota Association Of Small Cities	733	100.00%	733 905
City of Pine River	2,445		905
League Of Minnesota Cities	735	10.05%	74
League Of Whilesota Citles	735	10.0570	<u>74</u> 74
City of Pine Springs			
League Of Minnesota Cities	383	10.05%	38
Minnesota Association Of Small Cities	210	100.00%	210
City of Directory	593		248
City of Pipestone Coalition Of Greater Minnesota Cities	5,503	30.50%	1,678
League Of Minnesota Cities	3,060	10.05%	308
	8,563	10.0070	1,986
City of Plainview			
League Of Minnesota Cities	2,304	10.05%	232
	2,304		232
City of Plato League Of Minnesota Cities	324	10.05%	33
Minnesota Association Of Small Cities	324 182	10.05%	182
Winnesour Association of Sman Crices	506	100.0070	214
City of Pleasant Lake			
League Of Minnesota Cities	441	10.05%	44
	441		44
City of Plummer	<b>67</b> 0	10.050/	20
League Of Minnesota Cities Minnesota Association Of Small Cities	278 169	10.05% 100.00%	28 169
	447	100.0070	<u> </u>
			171

		Proportion	
Name of Entity	Total	of Dues	Total Dues
Association Name	Dues Paid	Used for Lobbying	Used for Lobbying
City of Plymouth			
Association Of Metropolitan Municipalities	10,240	29.40%	3,011
League Of Minnesota Cities	21,338	10.05%	2,144
Municipal Legislative Commission	12,000	60.00%	7,200
Suburban Transit Association	10,000	60.00%	6,000
City of Porter	53,578		18,355
League Of Minnesota Cities	262	10.05%	26
Leugue of Mininesota Chies	262	10.0070	26
City of Preston			
League Of Minnesota Cities	1,080	10.05%	109
	1,080		109
City of Princeton	2 400	20 500/	7(0)
Coalition Of Greater Minnesota Cities	2,498	30.50% 10.05%	762 283
League Of Minnesota Cities	<u>2,819</u> <b>5,317</b>	10.03%	1,045
City of Prinsburg	5,017		1,015
League Of Minnesota Cities	409	10.05%	41
Minnesota Association Of Small Cities	213	100.00%	213
	622		254
City of Prior Lake			
Association Of Metropolitan Municipalities	4,174	29.40%	1,227
League Of Minnesota Cities Suburban Transit Association	9,248 2,970	10.05% 60.00%	929 1,782
Suburban Transit Association	16,392	00.0070	<u> </u>
City of Proctor	10,072		0,505
League Of Minnesota Cities	2,069	10.05%	208
	2,069		208
City of Quamba			
Minnesota Association Of Small Cities	130	100.00%	130
	130		130
City of Racine League Of Minnesota Cities	337	10.05%	24
League OI Minnesota Cities	<u> </u>	10.03%	<u>34</u> <b>34</b>
City of Ramsey	007		01
Association Of Metropolitan Municipalities	4,964	29.40%	1,459
League Of Minnesota Cities	10,499	10.05%	1,055
North Metro Highway 10 Corridor Coalition	2,250	58.91%	1,326
North Metro Mayors Association	10,320	16.52%	1,705
City of Randall	28,033		5,545
League Of Minnesota Cities	462	10.05%	46
Minnesota Association Of Small Cities	232	100.00%	232
	694		278

Name of Entity Association Name	Total Dues Paid	Proportion of Dues Used for Lobbying	Total Dues Used for Lobbying
City of Randolph			
League Of Minnesota Cities	312	10.05%	31
	312		<u>31</u> <b>31</b>
City of Ranier			
League Of Minnesota Cities	262	10.05%	<u>26</u> <b>26</b>
	262		26
City of Raymond			
League Of Minnesota Cities	648	10.05%	65
Minnesota Association Of Small Cities	267	100.00%	267
	915		333
City of Red Lake Falls			
League Of Minnesota Cities	1,194	10.05%	120
Minnesota Association Of Small Cities	516	100.00%	516
	1,710		636
City of Red Wing	10 0 10	20 500/	5 770
Coalition Of Greater Minnesota Cities Coalition Of Utility Cities	18,948 26,980	30.50% 37.74%	5,779 10,182
League Of Minnesota Cities	20,980 9,344	10.05%	939
Minnesota Environmental Science And Economic Review Board	4,812	1.60%	77
Winnesota Environmental Science / and Economic Review Board	60,084	1.0070	16,977
City of Redwood Falls	00,001		
Coalition Of Greater Minnesota Cities	7,578	30.50%	2,311
League Of Minnesota Cities	3,818	10.05%	384
Minnesota Environmental Science And Economic Review Board	1,642	1.60%	26
	13,038		2,721
City of Remer			
League Of Minnesota Cities	349	10.05%	<u>35</u> <b>35</b>
	349		35
City of Renville			
League Of Minnesota Cities	1,009	10.05%	101
Minnesota Association Of Small Cities	450	100.00%	450
	1,459		552
City of Revere		40050	• 6
League Of Minnesota Cities	262	10.05%	<u>26</u> <b>26</b>
	262		26
City of Rice	50.4	10.050/	50
League Of Minnesota Cities	584	10.05%	59
Minnesota Association Of Small Cities	281 865	100.00%	<u>281</u> <b>339</b>
City of Richfield	003		559
Association Of Metropolitan Municipalities	8,013	29.40%	2,356
League Of Minnesota Cities	15,450	29.40% 10.05%	2,550
	23,463	10.0370	<u> </u>
	23,703		5,707

Name of Entity Association Name	Total Dues Paid	Proportion of Dues Used for Lobbying	Total Dues Used for Lobbying
City of Richmond			10
League Of Minnesota Cities	932	10.05%	94
Minnesota Association Of Small Cities	400	100.00%	400
	1,332		494
City of Richville			
League Of Minnesota Cities	262	10.05%	26
Minnesota Association Of Small Cities	130	100.00%	130
	392		157
City of Riverton		10.050/	•
League Of Minnesota Cities	262	10.05%	<u>26</u> <b>26</b>
City of Dobbingdolo	262		26
City of Robbinsdale	4 164	20 400/	1 224
Association Of Metropolitan Municipalities League Of Minnesota Cities	4,164 8,382	29.40% 10.05%	1,224 842
North Metro Highway 100 Council	8,582 3,500	66.90%	2,341
North Metro Mayors Association	6,774	16.52%	1,119
	22,820	10.3270	5,527
City of Rochester	,00		0,021
Coalition Of Greater Minnesota Cities	90,662	30.50%	27,652
Highway 14 Partnership	5,000	54.80%	2,740
League Of Minnesota Cities	22,995	10.05%	2,311
Minnesota Environmental Science And Economic Review Board	11,000	1.60%	176
	129,657		32,879
City of Rock Creek			
League Of Minnesota Cities	867	10.05%	87
	867		87
City of Rockford			
League Of Minnesota Cities	2,508	10.05%	252
Minnesota Association Of Small Cities	992	100.00%	992
	3,500		1,244
City of Rockville			
League Of Minnesota Cities	611	10.05%	61
Minnesota Association Of Small Cities	<u>263</u> 874	100.00%	<u>263</u> <b>325</b>
City of Rogers	0/4		525
League Of Minnesota Cities	2,580	10.05%	259
League OI Minnesota Cities	2,580	10.0370	<u> </u>
City of Rollingstone	2,300		239
League Of Minnesota Cities	574	10.05%	58
Minnesota Association Of Small Cities	282	10.03%	282
Winnesou Association of Small Ottes	856	100.0070	339
City of Ronneby	000		
League Of Minnesota Cities	262	10.05%	26
	262	10.0070	26

		Proportion	l
Nome of Entity	Total	of Dues	<b>Total Dues</b>
Name of Entity	Dues	Used for	Used for
Association Name	Paid	Lobbying	Lobbying
City of Roosevelt			
League Of Minnesota Cities	262	10.05%	26
Minnesota Association Of Small Cities	145	100.00%	145
	407		172
City of Roscoe			
Minnesota Association Of Small Cities	134	100.00%	134
	134		134
City of Rose Creek			
League Of Minnesota Cities	337	10.05%	34
Minnesota Association Of Small Cities	<u> </u>	100.00%	<u> </u>
City of Desser	529		220
City of Roseau	2 755	20 500/	1 1 1 4 5
Coalition Of Greater Minnesota Cities League Of Minnesota Cities	3,755 2,003	30.50% 10.05%	1,145 $201$
Minnesota Association Of Small Cities	852	100.00%	852
Winnesota Association of Shian Chies	6,610	100.0070	2,199
City of Rosemount	0,010		_,,
Association Of Metropolitan Municipalities	3,815	29.40%	1,122
League Of Minnesota Cities	8,621	10.05%	866
Suburban Transit Association	2,667	60.00%	1,600
	15,103		3,588
City of Roseville			
Association Of Metropolitan Municipalities	7,721	29.40%	2,270
League Of Minnesota Cities	15,231	10.05%	1,531
Municipal Legislative Commission	8,637	60.00%	5,182
North Metro I35W Corridor Coalition	25,318	5.93%	1,502
City of Dotheory	56,907		10,485
City of Rothsay League Of Minnesota Cities	436	10.05%	11
Minnesota Association Of Small Cities	430 211	10.03%	44 211
Whitesota Association of Shian Cities	<u> </u>	100.0070	255
City of Round Lake	017		200
League Of Minnesota Cities	385	10.05%	39
Minnesota Association Of Small Cities	204	100.00%	204
	589		243
City of Royalton			
League Of Minnesota Cities	657	10.05%	66
Minnesota Association Of Small Cities	311	100.00%	311
	968		377
City of Rush City			
League Of Minnesota Cities	1,549	10.05%	156
Minnesota Association Of Small Cities	529	100.00%	529
	2,078		685

	Total	Proportion of Dues	Total Dues
Name of Entity Association Name	Dues Paid	Used for	Used for Lobbying
City of Rushford			v o
Coalition Of Greater Minnesota Cities	3,138	30.50%	957
League Of Minnesota Cities	1,267	10.05%	127
	4,405		1,084
City of Rushford Village	50/	10.050/	50
League Of Minnesota Cities	<u>586</u> 586	10.05%	<u> </u>
City of Rushmore	500		57
League Of Minnesota Cities	352	10.05%	35
Minnesota Association Of Small Cities	189	100.00%	189
	541		225
City of Russell			
League Of Minnesota Cities	348	10.05%	<u>35</u> <b>35</b>
	348		35
City of Ruthton	• • • •	10.050/	•
League Of Minnesota Cities	288	10.05%	29
Minnesota Association Of Small Cities	<u> </u>	100.00%	<u>170</u> <b>199</b>
City of Rutledge	430		177
League Of Minnesota Cities	262	10.05%	26
League of Minnesota Chies	262	10.0570	<u>26</u> <b>26</b>
City of Sabin			
League Of Minnesota Cities	383	10.05%	38
Minnesota Association Of Small Cities	204	100.00%	204
	587		242
City of Sacred Heart		4.0.0.50/	
League Of Minnesota Cities	472	10.05%	47
Minnesota Association Of Small Cities	<u> </u>	100.00%	<u> </u>
City of Sanborn	/10		271
League Of Minnesota Cities	392	10.05%	39
League of Minnesota Chies	392	10.0270	<u> </u>
City of Sandstone			
League Of Minnesota Cities	1,165	10.05%	117
	1,165		117
City of Sargeant			
League Of Minnesota Cities	262	10.05%	26
City of Sartell	262		26
Coalition Of Greater Minnesota Cities	11,125	30.50%	3,393
League Of Minnesota Cities	6,189	10.05%	622
City of Sauk Centre	17,314		4,015
League Of Minnesota Cities	2,817	10.05%	283

	Total	Proportion of Dues	Total Dues
Name of Entity	Dues	Used for	Used for
Association Name	Paid		Lobbying
Minnesota Association Of Small Cities	1,122	100.00%	1,122
	3,939		1,405
City of Sauk Rapids			
Coalition Of Greater Minnesota Cities	2,588	30.50%	789
League Of Minnesota Cities	<u>6,495</u> <b>9,083</b>	10.05%	<u>653</u> 1,442
City of Savage	9,005		1,442
Association Of Metropolitan Municipalities	4,722	29.40%	1,388
League Of Minnesota Cities	11,545	10.05%	1,160
Suburban Transit Association	3,564	60.00%	2,138
	19,831		4,687
City of Scanlon	(7)	10.050/	(9
League Of Minnesota Cities Minnesota Association Of Small Cities	672 319	10.05% 100.00%	68 319
Winnesota Association Of Sman Crues	<u> </u>	100.0070	386
City of Seaforth	···-		••••
League Of Minnesota Cities	262	10.05%	26
	262		26
City of Sebeka			- 0
League Of Minnesota Cities	583	10.05%	59
Minnesota Association Of Small Cities	<u>262</u> 845	100.00%	<u>262</u> <b>320</b>
City of Sedan	045		520
League Of Minnesota Cities	262	10.05%	26
	262		<u>26</u> <b>26</b>
City of Shafer			
League Of Minnesota Cities	329	10.05%	33
Minnesota Association Of Small Cities	198	100.00%	198
City of Shakopee	527		231
Association Of Metropolitan Municipalities	4,490	29.40%	1,320
League Of Minnesota Cities	11,384	10.05%	1,144
Suburban Transit Association	3,305	60.00%	1,983
	19,179		4,447
City of Shelly			
League Of Minnesota Cities	275	10.05%	28 28
City of Sherburn	275		28
League Of Minnesota Cities	841	10.05%	85
Minnesota Association Of Small Cities	393	100.00%	393
	1,234		478
City of Shevlin League Of Minnesota Cities	262	10.05%	26
	262	10.03/0	<u>26</u> 26
	202		20

	Proportion		
Name of Entity	Total	of Dues	Total Dues
Association Name	Dues Paid	Used for Lobbying	Used for Lobbying
City of Shoreview			
League Of Minnesota Cities	12,954	10.05%	1,302
Municipal Legislative Commission	6,636	60.00%	3,982
North Metro I35W Corridor Coalition	15,486	5.93%	918
	35,076		6,202
City of Shorewood	2 277	29.40%	669
Association Of Metropolitan Municipalities League Of Minnesota Cities	2,277 4,918	29.40% 10.05%	494
League of Minnesota Chies	7,195	10.0370	1,164
City of Silver Bay	7,175		1,104
League Of Minnesota Cities	1,525	10.05%	153
Minnesota Association Of Small Cities	680	100.00%	680
Range Association Of Municipalities And Schools	700	24.00%	168
	2,905		1,002
City of Silver Lake			
League Of Minnesota Cities	619	10.05%	62
Minnesota Association Of Small Cities	299	100.00%	299
City of Shuling	918		361
City of Skyline	320	10.05%	32
League Of Minnesota Cities Minnesota Association Of Small Cities	520 184	10.03%	184
	504	100.0070	216
City of Slayton			
League Of Minnesota Cities	1,528	10.05%	154
Minnesota Association Of Small Cities	704	100.00%	704
	2,232		858
City of Sleepy Eye	2,520	10.050/	254
League Of Minnesota Cities	<u>2,529</u> <b>2,529</b>	10.05%	<u> </u>
City of Sobieski	2,529		254
League Of Minnesota Cities	262	10.05%	26
	262		26
City of Solway			
League Of Minnesota Cities	262	10.05%	<u>26</u> <b>26</b>
City of South Haven	262		26
League Of Minnesota Cities	262	10.05%	26
Minnesota Association Of Small Cities	150	10.03%	20 150
Winnesota Association of Sman Crues	412	100.0070	176
City of South St. Paul	• • • •		1.0
Association Of Metropolitan Municipalities	5,530	29.40%	1,626
League Of Minnesota Cities	11,267	10.05%	1,132
	16,797		2,758

	Total	Proportion of Dues	
Name of Entity	Dues	Used for	Total Dues
Association Name	Paid		Used for Lobbying
City of Spicer			
League Of Minnesota Cities	872	10.05%	88
	872		88
City of Spring Grove			
League Of Minnesota Cities	995	10.05%	100
Minnesota Association Of Small Cities	<u>446</u> 1,441	100.00%	<u>446</u> <b>546</b>
City of Spring Hill	1,441		340
League Of Minnesota Cities	262	10.05%	26
League Of Willinesota Cities	262	10.0370	<u>26</u> 26
City of Spring Lake Park	202		20
Association Of Metropolitan Municipalities	2,306	29.40%	678
League Of Minnesota Cities	4,562	10.05%	458
North Metro Mayors Association	2,262	16.52%	374
	9,130		1,510
City of Spring Park			
Association Of Metropolitan Municipalities	667	29.40%	196
League Of Minnesota Cities	1,282	10.05%	129
Minnesota Association Of Small Cities	548	100.00%	548
	2,497		873
City of Spring Valley League Of Minnesota Cities	1 0 2 7	10.05%	105
Minnesota Association Of Small Cities	1,837 793	10.03%	185 793
Whilesota Association Of Small Cities	2,630	100.0070	<u> </u>
City of Springfield	_,		2.0
League Of Minnesota Cities	1,627	10.05%	164
Minnesota Association Of Small Cities	713	100.00%	713
	2,340		877
City of Squaw Lake			
League Of Minnesota Cities	262	10.05%	26
	262		26
City of St. Anthony	• (0.0		
Association Of Metropolitan Municipalities	2,689	29.40%	791
League Of Minnesota Cities	<u>5,265</u> <b>7,954</b>	10.05%	529
City of St. Anthony (Stearns)	7,934		1,320
League Of Minnesota Cities	262	10.05%	26
	262	10.0370	20
City of St. Augusta			-0
League Of Minnesota Cities	2,217	10.05%	223
	2,217		223
City of St. Bonifacius	,		
League Of Minnesota Cities	1,390	10.05%	140
	1,390		140

Name of Entity Association Name	Total Dues Paid	Proportion of Dues Used for Lobbying	Total Dues Used for Lobbying
City of St. Charles	1 uiu	Lubbying	LUDDying
Coalition Of Greater Minnesota Cities	5,008	30.50%	1,527
League Of Minnesota Cities	2,376	10.05%	239
Minnesota Association Of Small Cities	935	100.00%	935
	8,319	10010070	2,701
City of St. Clair	,		,
League Of Minnesota Cities	665	10.05%	67
Minnesota Association Of Small Cities	278	100.00%	278
	943		345
City of St. Cloud			
Coalition Of Greater Minnesota Cities	73,886	30.50%	22,535
League Of Minnesota Cities	20,774	10.05%	2,088
Minnesota Environmental Science And Economic Review Board	10,924	1.60%	175
	105,584		24,798
City of St. Francis			
Association Of Metropolitan Municipalities	1,368	29.40%	402
League Of Minnesota Cities	3,497	10.05%	351
	4,865		754
City of St. Hilaire			
League Of Minnesota Cities	280	10.05%	28
Minnesota Association Of Small Cities	173	100.00%	173
	453		201
City of St. James			
Coalition Of Greater Minnesota Cities	5,392	30.50%	1,645
League Of Minnesota Cities	3,347	10.05%	336
	8,739		1,981
City of St. Joseph			
League Of Minnesota Cities	3,338	10.05%	335
	3,338		335
City of St. Leo			• •
League Of Minnesota Cities	262	10.05%	26
Minnesota Association Of Small Cities	126	100.00%	126
	388		152
City of St. Louis Park	0.045	<b>2</b> 0 400/	2 (2)
Association Of Metropolitan Municipalities	8,945	29.40%	2,630
League Of Minnesota Cities	18,289	10.05%	1,838
City of St. Montin	27,234		4,468
City of St. Martin	204	10.050/	20
League Of Minnesota Cities	284	10.05%	29
Minnesota Association Of Small Cities	<u>170</u> 454	100.00%	170
City of St. Mamila Daint	434		198
City of St. Mary's Point	220	10.050/	22
League Of Minnesota Cities	<u>330</u> 330	10.05%	<u>33</u> <b>33</b>
	330		33

N	Total	Proportion of Dues	Total Dues
Name of Entity Association Name	Dues Paid	Used for Lobbying	Used for Lobbying
City of St. Michael			
League Of Minnesota Cities	5,881	10.05%	591
	5,881		591
City of St. Paul	10.000	20 400/	5 529
Association Of Metropolitan Municipalities League Of Minnesota Cities	18,802 39,747	29.40% 10.05%	5,528 3,995
	58,549	10.0370	<u>9,522</u>
City of St. Paul Park	,		,
Association Of Metropolitan Municipalities	1,750	29.40%	515
League Of Minnesota Cities	3,598	10.05%	362
	5,348		876
City of St. Peter Coalition Of Greater Minnesota Cities	10,017	30.50%	3,055
League Of Minnesota Cities	6,249	10.05%	628
Beugue of Minnesota entres	16,266	10.0070	3,683
City of St. Rosa	,		,
League Of Minnesota Cities	262	10.05%	26
	262		26
City of St. Stephen	(07	10.050/	(0)
League Of Minnesota Cities	<u>687</u> 687	10.05%	<u> </u>
City of Stacy	007		07
League Of Minnesota Cities	977	10.05%	98
Minnesota Association Of Small Cities	439	100.00%	439
	1,416		537
City of Staples			
Coalition Of Greater Minnesota Cities League Of Minnesota Cities	3,973 2,244	30.50% 10.05%	1,212 226
League Of Minnesota Cities	<u> </u>	10.0370	1,437
City of Starbuck	0,217		1,107
League Of Minnesota Cities	1,002	10.05%	101
	1,002		101
City of Steen			
League Of Minnesota Cities	262	10.05%	26
City of Starbar	262		26
City of Stephen League Of Minnesota Cities	582	10.05%	58
Minnesota Association Of Small Cities	270	10.03%	270
	852	100.0070	329
City of Stewart			
League Of Minnesota Cities	482	10.05%	48
Minnesota Association Of Small Cities	241	100.00%	241
	723		290

		Proportion	
ame of Entity	Total	of Dues	<b>Total Dues</b>
Association Name	Dues Paid	Used for	Used for Lobbying
City of Stewartville	1 alu	Lobbying	Lobbying
Coalition Of Greater Minnesota Cities	3,500	30.50%	1,068
League Of Minnesota Cities	3,791	10.05%	381
Lougue of Minnesota Onles	7,291	10.0270	1,448
City of Stillwater	,		,
Association Of Metropolitan Municipalities	4,547	29.40%	1,337
League Of Minnesota Cities	8,874	10.05%	892
	13,421		2,229
City of Stockton			
League Of Minnesota Cities	564	10.05%	57
Minnesota Association Of Small Cities	268	100.00%	268
City of Standay	832		325
City of Storden League Of Minnesota Cities	281	10.05%	28
League OI Minnesota Cities	281	10.0370	28
City of Strandquist	201		20
League Of Minnesota Cities	262	10.05%	26
	262	10.0570	20
City of Sturgeon Lake			
League Of Minnesota Cities	332	10.05%	33
Minnesota Association Of Small Cities	164	100.00%	164
	496		197
City of Sunburg			
League Of Minnesota Cities	262	10.05%	26
Minnesota Association Of Small Cities	127	100.00%	127
	389		154
City of Sunfish Lake	205	20 400/	(0)
Association Of Metropolitan Municipalities League Of Minnesota Cities	205	29.40% 10.05%	60
League OI Minnesota Cities	<u> </u>	10.03%	<u> </u>
City of Swanville	040		103
League Of Minnesota Cities	334	10.05%	34
Minnesota Association Of Small Cities	179	100.00%	179
Miniesou Association of Shan Chies	513	100.0070	212
City of Taconite			
League Of Minnesota Cities	309	10.05%	31
Minnesota Association Of Small Cities	177	100.00%	177
Range Association Of Municipalities And Schools	450	24.00%	108
	936		316
City of Tamarack	_		-
League Of Minnesota Cities	262	10.05%	26
	262		26
City of Taunton	0.40	10.050/	•
League Of Minnesota Cities	262	10.05%	26

	<b>T</b> - 4 - 1	Proportion	
Name of Entity	Total	of Dues	Total Dues
Association Name	Dues Paid	Used for Lobbying	Used for Lobbying
Minnesota Association Of Small Cities	142	100.00%	142
	404		168
City of Taylor Falls			
League Of Minnesota Cities	751	10.05%	<u>75</u> 75
	751		75
City of Tenstrike	2(2	10.050/	20
League Of Minnesota Cities	<u>262</u> 262	10.05%	<u>26</u> <b>26</b>
City of Thief River Falls	202		20
Coalition Of Greater Minnesota Cities	9,484	30.50%	2,893
League Of Minnesota Cities	5,491	10.05%	552
Minnesota Environmental Science And Economic Review Board	2,428	1.60%	39
	17,403	1.0070	3,483
City of Thomson	2 ( 2	10.050/	•
League Of Minnesota Cities	262	10.05%	26
Minnesota Association Of Small Cities	<u>138</u> <b>400</b>	100.00%	<u>138</u> <b>164</b>
City of Tintah	400		104
League Of Minnesota Cities	262	10.05%	26
	262		<u>26</u> <b>26</b>
City of Tonka Bay	1 1 6 4	10.050/	115
League Of Minnesota Cities	1,164	10.05%	117
City of Tower	1,164		117
League Of Minnesota Cities	423	10.05%	43
Minnesota Association Of Small Cities	218	100.00%	218
Range Association Of Municipalities And Schools	450	24.00%	108
	1,091		368
City of Tracy			
League Of Minnesota Cities	1,664	10.05%	167
Minnesota Association Of Small Cities	<u>674</u> 2,338	100.00%	<u> </u>
City of Trail	2,000		041
League Of Minnesota Cities	262	10.05%	<u>26</u> <b>26</b>
	262		26
City of Trimont			
League Of Minnesota Cities	614	10.05%	62
Minnesota Association Of Small Cities	281 <b>895</b>	100.00%	281 <b>342</b>
City of Trommald	095		542
League Of Minnesota Cities	262	10.05%	26
	262	10.03/0	<u>26</u> <b>26</b>
City of Truman			-
League Of Minnesota Cities	964	10.05%	97

		Proportion	
Name of Entity	Total	of Dues	Total Dues
Association Name	Dues Paid	Used for Lobbying	Used for Lobbying
Minnesota Association Of Small Cities	439	100.00%	439
	1,403		536
City of Twin Lakes			
League Of Minnesota Cities	262	10.05%	26
	262		26
City of Twin Valley	(01	10.050/	(0)
League Of Minnesota Cities Minnesota Association Of Small Cities	691 299	10.05%	69 299
Minnesota Association Of Small Cities	<u> </u>	100.00%	<u> </u>
City of Two Harbors	//0		500
League Of Minnesota Cities	2,597	10.05%	261
Minnesota Association Of Small Cities	1,046	100.00%	1,046
Range Association Of Municipalities And Schools	700	24.00%	168
	4,343		1,475
City of Tyler			
League Of Minnesota Cities	936	10.05%	94
Minnesota Association Of Small Cities	428	100.00%	428 <b>522</b>
	1,364		522
City of Ulen	460	10.050/	10
League Of Minnesota Cities Minnesota Association Of Small Cities	460 232	10.05% 100.00%	46 232
Winnesota Association of Sinan Cities	<u> </u>	100.0070	278
City of Underwood	0/2		270
League Of Minnesota Cities	312	10.05%	31
	312		<u>31</u> <b>31</b>
City of Upsala			
League Of Minnesota Cities	385	10.05%	39
	385		39
City of Utica			
League Of Minnesota Cities	262	10.05%	26
Minnesota Association Of Small Cities	152	100.00%	152
City of Vodrois Heishts	414		178
City of Vadnais Heights League Of Minnesota Cities	7 972	10.050/	701
	7,873 <b>7,873</b>	10.05%	<u>791</u> <b>791</b>
City of Vergas	1,015		//1
League Of Minnesota Cities	307	10.05%	31
League of Minnesota Chies	307	10.0070	<u>31</u> <b>31</b>
City of Vermillion			
League Of Minnesota Cities	394	10.05%	40
	394		40
City of Verndale			
League Of Minnesota Cities	490	10.05%	49

		Proportion	
Name of Entity	Total	of Dues	<b>Total Dues</b>
Association Name	Dues	Used for	Used for
	Paid		Lobbying
Minnesota Association Of Small Cities	237	100.00%	237
	727		286
City of Vernon Center	2.10		
League Of Minnesota Cities	340	10.05%	<u>34</u> 34
City of Vesto	340		34
City of Vesta League Of Minnesota Cities	326	10.05%	33
Minnesota Association Of Small Cities	320 181	10.03%	
Winnesota Association of Sinan Cities	507	100.0070	214
City of Victoria	007		<b>2</b> 1 1
Association Of Metropolitan Municipalities	1,312	29.40%	386
League Of Minnesota Cities	2,883	10.05%	290
	4,195		675
City of Viking			
League Of Minnesota Cities	262	10.05%	26
Minnesota Association Of Small Cities	122	100.00%	122
	384		149
City of Villard			
League Of Minnesota Cities	262	10.05%	26
Minnesota Association Of Small Cities	159	100.00%	159
City of Vining	421		186
City of Vining League Of Minnesota Cities	262	10.05%	26
	262	10.0370	<u>26</u> <b>26</b>
City of Virginia	202		20
Coalition Of Greater Minnesota Cities	9,390	30.50%	2,864
Highway 53 Task Force	2,000	100.00%	2,004
League Of Minnesota Cities	5,914	10.05%	594
Range Association Of Municipalities And Schools	950	24.00%	228
	18,254		5,686
City of Wabasha			
League Of Minnesota Cities	1,894	10.05%	190
	1,894		190
City of Wabasso			
League Of Minnesota Cities	537	10.05%	54
Minnesota Association Of Small Cities	271	100.00%	271
	808		325
City of Waconia	1 507	10.050/	<i>AC</i> 1
League Of Minnesota Cities	<u>4,586</u> <b>4,586</b>	10.05%	<u>461</u> <b>461</b>
City of Wadena	4,300		401
Coalition Of Greater Minnesota Cities	5,274	30.50%	1,609
League Of Minnesota Cities	3,069	10.05%	308
	5,007	10.05/0	500

		Proportion	
Name of Entity	Total	of Dues	<b>Total Dues</b>
Association Name	Dues	Used for	Used for
	Paid	10	Lobbying
Minnesota Environmental Science And Economic Review Board	1,058	1.60%	17
City of Wahkon	9,401		1,934
League Of Minnesota Cities	309	10.05%	31
League Of Whilesota Citles	<u> </u>	10.0370	<u>31</u> <b>31</b>
City of Waite Park	•••		• -
League Of Minnesota Cities	4,447	10.05%	447
	4,447		447
City of Waldorf			
League Of Minnesota Cities	262	10.05%	26
Minnesota Association Of Small Cities	<u>160</u> <b>422</b>	100.00%	160
City of Walker	422		186
League Of Minnesota Cities	832	10.05%	84
Minnesota Association Of Small Cities	364	10.05%	364
Miniesou Association of Sman Cities	1,196	100.0070	447
City of Walnut Grove	,		
League Of Minnesota Cities	506	10.05%	51
Minnesota Association Of Small Cities	255	100.00%	255
	761		306
City of Walters	2(2	10.050/	26
League Of Minnesota Cities Minnesota Association Of Small Cities	262 118	10.05% 100.00%	26
Mininesota Association Of Sinan Cities	380	100.0070	<u>118</u> 145
City of Waltham	000		110
League Of Minnesota Cities	262	10.05%	26
Minnesota Association Of Small Cities	156	100.00%	156
	418		182
City of Wanamingo			
League Of Minnesota Cities	789	10.05%	79
City of Wanda	789		79
League Of Minnesota Cities	262	10.05%	26
League Of Minnesota Cities	262	10.0370	<u>26</u> 26
City of Warba	202		20
League Of Minnesota Cities	262	10.05%	26
	262		<u>26</u> 26
City of Warren			
League Of Minnesota Cities	1,255	10.05%	126
Minnesota Association Of Small Cities	538	100.00%	538
City of Warmand	1,793		664
City of Warroad Coalition Of Greater Minnesota Cities	2 6 4 2	20 500/	1 1 1 1
League Of Minnesota Cities	3,642 1,285	30.50% 10.05%	1,111 129
Leugue Or miniesota Cities	1,200	10.0370	12)

Name of Entity	Total Dues	of Dues	T-4-1 D
Association Name	Paid	Used for Lobbying	Total Dues Used for Lobbying
Minnesota Association Of Small Cities	549	100.00%	<u> </u>
Minnesota Environmental Science And Economic Review Board	400	1.60%	6
	5,876		1,795
City of Waseca			
Coalition Of Greater Minnesota Cities	8,072	30.50%	2,462
Highway 14 Partnership	1,150	54.80%	630
League Of Minnesota Cities	5,538	10.05%	557
City of Watertown	14,760		3,649
City of Watertown	049	20 400/	270
Association Of Metropolitan Municipalities League Of Minnesota Cities	948 2,192	29.40% 10.05%	279 220
League Of Minifesota Cities	3,140	10.0370	<u> </u>
City of Waterville	3,140		
League Of Minnesota Cities	1,362	10.05%	137
Minnesota Association Of Small Cities	577	100.00%	577
	1,939	10010070	714
City of Watkins	,		
League Of Minnesota Cities	701	10.05%	70
Minnesota Association Of Small Cities	312	100.00%	312
	1,013		383
City of Watson			
League Of Minnesota Cities	262	10.05%	26
Minnesota Association Of Small Cities	149	100.00%	149
	411		176
City of Waubun			
League Of Minnesota Cities	371	10.05%	37
Minnesota Association Of Small Cities	210	100.00%	210
C'te ef Wennele	581		247
City of Waverly	500	10.050/	(0
League Of Minnesota Cities Minnesota Association Of Small Cities	599 264	10.05% 100.00%	60 264
Willinesota Association Of Sinan Cities	863	100.0070	324
City of Wayzata	005		524
Association Of Metropolitan Municipalities	1,432	29.40%	421
League Of Minnesota Cities	2,944	10.05%	296
	4,376	1010070	717
City of Welcome	) <del>-</del>		
League Of Minnesota Cities	591	10.05%	59
Minnesota Association Of Small Cities	278	100.00%	278
	869		337
City of Wells			
League Of Minnesota Cities	1,821	10.05%	183
	1,821		183

	Proportion			
Nome of Entity	Total	of Dues	<b>Total Dues</b>	
Name of Entity	Dues	Used for	Used for	
Association Name	Paid	Lobbying	Lobbying	
City of Wendell				
League Of Minnesota Cities	262	10.05%	26	
Minnesota Association Of Small Cities	140	100.00%	140	
	402		166	
City of West Concord				
League Of Minnesota Cities	671	10.05%	67	
Minnesota Association Of Small Cities	306	100.00%	306	
	977		374	
City of West St. Paul	5 2 ( 0	20 400/	1.570	
Association Of Metropolitan Municipalities League Of Minnesota Cities	5,368 10,931	29.40% 10.05%	1,578 1,099	
	<u>16,299</u>	10.0370	<u>1,099</u> <b>2,677</b>	
City of Westbrook	10,277		2,077	
League Of Minnesota Cities	615	10.05%	62	
Minnesota Association Of Small Cities	307	100.00%	307	
	922	10010070	369	
City of Whalan				
League Of Minnesota Cities	262	10.05%	26	
Minnesota Association Of Small Cities	111	100.00%	111	
	373		137	
City of Wheaton				
League Of Minnesota Cities	1,214	10.05%	122	
Minnesota Association Of Small Cities	523	100.00%	523	
	1,737		645	
City of White Bear Lake	())(5	20 400/	1 071	
Association Of Metropolitan Municipalities	6,365 12,486	29.40% 10.05%	1,871	
League Of Minnesota Cities	12,480	10.03%	<u>1,255</u> <b>3,126</b>	
City of Wilder	10,051		5,120	
League Of Minnesota Cities	262	10.05%	26	
Minnesota Association Of Small Cities	119	100.00%	119	
	381	10010070	146	
City of Willernie				
League Of Minnesota Cities	472	10.05%	47	
	472		47 47	
City of Williams				
League Of Minnesota Cities	262	10.05%	<u>26</u> <b>26</b>	
	262		26	
City of Willmar				
Coalition Of Greater Minnesota Cities	19,903	30.50%	6,070	
League Of Minnesota Cities	10,422	10.05%	1,047	
	30,325		7,118	

Name of Entity Association Name	Total Dues	Proportion of Dues Used for	Total Dues Used for
	Paid	Lobbying	Lobbying
City of Willow River	205	10.050/	2.1
League Of Minnesota Cities	<u>305</u> <b>305</b>	10.05%	<u>31</u> <b>31</b>
City of Wilmont	305		31
City of Wilmont League Of Minnesota Cities	321	10.05%	30
	<u> </u>	10.0370	<u>32</u> <b>32</b>
City of Wilton	521		52
League Of Minnesota Cities	262	10.05%	26
League of Minnesota Cities	262	10.0370	20
City of Windom	202		20
Coalition Of Greater Minnesota Cities	5,543	30.50%	1,691
League Of Minnesota Cities	3,205	10.05%	322
	8,748		2,013
City of Winger			
League Of Minnesota Cities	262	10.05%	26
Minnesota Association Of Small Cities	137	100.00%	137
	399		164
City of Winnebago			
League Of Minnesota Cities	1,122	10.05%	113
Minnesota Association Of Small Cities	498	100.00%	498
	1,620		610
City of Winona			
Coalition Of Greater Minnesota Cities	34,207	30.50%	10,433
League Of Minnesota Cities	13,290	10.05%	1,336
Minnesota Environmental Science And Economic Review Board	6,600	1.60%	106
City of Winsted	54,097		11,874
League Of Minnesota Cities	1 5 1 2	10.05%	155
Minnesota Association Of Small Cities	1,543 569	10.03%	155 569
Winnesota Association of Sman Cities	2,112	100.0070	<u> </u>
City of Winthrop	2,112		/ 24
League Of Minnesota Cities	1,039	10.05%	104
Minnesota Association Of Small Cities	454	100.00%	454
	1,493	10010070	558
City of Winton	,		
League Of Minnesota Cities	262	10.05%	26
	262		<u>26</u> <b>26</b>
City of Wolf Lake			
League Of Minnesota Cities	262	10.05%	26
Minnesota Association Of Small Cities	108	100.00%	108
	370		134
City of Wolverton			
League Of Minnesota Cities	262	10.05%	26
	262		26

		Proportion	
Name of Entity	Total	of Dues	<b>Total Dues</b>
Association Name	Dues Paid	Used for Lobbying	Used for Lobbying
City of Wood Lake		<i>v</i> 8	<b>/</b> 8
League Of Minnesota Cities	393	10.05%	39
Minnesota Association Of Small Cities	201	100.00%	201
	594		241
City of Woodbury			
Association Of Metropolitan Municipalities	8,075	29.40%	2,374
League Of Minnesota Cities	18,974	10.05%	1,907
Municipal Legislative Commission	10,586	60.00%	6,352
	37,635		10,633
City of Woodland			
Association Of Metropolitan Municipalities	220	29.40%	65
League Of Minnesota Cities	424	10.05%	43
	644		107
City of Woodstock			•
League Of Minnesota Cities	262	10.05%	26
	262		26
City of Worthington	12 (11	20 500/	4 1 6 1
Coalition Of Greater Minnesota Cities	13,641	30.50%	4,161
League Of Minnesota Cities	<u>7,011</u> <b>20,652</b>	10.05%	705 <b>4,865</b>
City of Wrenshall	20,032		4,003
League Of Minnesota Cities	305	10.05%	31
Minnesota Association Of Small Cities	176	10.03 %	176
Winnesota Association of Sinan Crites	481	100.0070	206
City of Wright			200
League Of Minnesota Cities	262	10.05%	26
	262	1010070	26
City of Wykoff			
League Of Minnesota Cities	410	10.05%	41
Minnesota Association Of Small Cities	217	100.00%	217
	627		258
City of Wyoming			
League Of Minnesota Cities	2,205	10.05%	222
Minnesota Association Of Small Cities	861	100.00%	861
	3,066		1,082
City of Zimmerman			
League Of Minnesota Cities	2,068	10.05%	208
Minnesota Association Of Small Cities	875	100.00%	875
	2,943		1,083
City of Zumbro Falls			
League Of Minnesota Cities	262	10.05%	26
	262		26
City of Zumbrota	• • • •	10.0	• • •
League Of Minnesota Cities	2,025	10.05%	204

	Total	Proportion of Dues	Total Dues
Name of Entity	Dues	Used for	Used for
Association Name	Paid		Lobbying
Minnesota Association Of Small Cities	797	100.00%	797
	2,822		1,001
Clay County			
Association Of Minnesota Counties	13,417	11.45%	1,536
Minnesota Rural Counties Caucus	2,000	50.00%	1,000
	15,417		2,536
Clay SWCD	2 1 9 0	5 400/	110
Mn Association Of Soil And Water Conservation Districts	<u>2,180</u> <b>2,180</b>	5.40%	<u>118</u> <b>118</b>
Clearbrook-Gonvick ISD # 2311	2,100		110
Minnesota Rural Education Association	1,677	21.99%	369
Minnesota School Boards Association	1,730	12.69%	220
Winnesota School Boards Association	3,407	12.0770	588
Clearwater County	-,		
Association Of Minnesota Counties	3,903	11.45%	447
Minnesota Counties Utility Coalition	1,627	100.00%	1,627
Minnesota Rural Counties Caucus	2,000	50.00%	1,000
	7,530		3,074
Clearwater River Watershed District			
League Of Minnesota Cities	1,074	10.05%	108
Minnesota Association Of Watershed Districts	2,000	22.60%	452
	3,074		560
Clearwater SWCD			
Mn Association Of Soil And Water Conservation Districts	1,780	5.40%	96
	1,780		96
Cleveland ISD # 391			101
Minnesota School Boards Association	1,505	12.69%	191
	1,505		191
Climax ISD # 592	1 005	12 (00/	120
Minnesota School Boards Association	1,085	12.69%	138
Clinton Cresswills Boardslaw ISD # 2000	1,085		138
Clinton-Graceville-Beardsley ISD # 2888 Minnesota Rural Education Association	1 (17	21 000/	256
Minnesota Rural Education Association Minnesota School Boards Association	1,617 1,680	21.99% 12.69%	356 213
Willinesota School Boards Association	<u> </u>	12.09/0	<u> </u>
Cloquet ISD # 94	5,271		507
Consortium For Legislation For Lake Superior Schools	2,803	50.30%	1,410
Minnesota School Boards Association	3,813	12.69%	484
Schools For Equity In Education	2,075	42.74%	887
	8,691		2,781
Cold Spring-Roccori ISD # 750	<i>,</i>		,
Minnesota School Boards Association	3,593	12.69%	456
Schools For Equity In Education	2,196	42.74%	939
	5,789		1,395

Name of Entity Association Name	Total Dues Paid	Proportion of Dues Used for Lobbying	Total Dues Used for Lobbying
Columbia Heights ISD # 13			
Association Of Metropolitan School Districts	7,462	30.00%	2,239
Minnesota School Boards Association	4,152	12.69%	527
	11,614		2,765
Comfort Lake Forest Lake Watershed District	• • • • •		4.50
Minnesota Association Of Watershed Districts	2,000	22.60%	<u>452</u> <b>452</b>
Comfront ISD # 91	2,000		452
Comfrey ISD # 81 Minnagata School Deards Association	1 106	12 600/	140
Minnesota School Boards Association	<u>1,106</u> <b>1,106</b>	12.69%	<u>140</u> <b>140</b>
Cook County	1,100		140
Arrowhead Counties Association	2,400	83.33%	2,000
Association Of Minnesota Counties	3,143	11.45%	360
Minnesota Rural Counties Caucus	2,000	50.00%	1,000
	7,543		3,360
Cook County ISD # 166	ŕ		ŕ
Consortium For Legislation For Lake Superior Schools	1,314	50.30%	661
Minnesota School Boards Association	1,911	12.69%	243
Range Association Of Municipalities And Schools	1,250	24.00%	300
Schools For Equity In Education	1,208	42.74%	516
	5,683		1,720
Cook SWCD	1 700	5 400/	06
Mn Association Of Soil And Water Conservation Districts	<u>1,780</u> <b>1,780</b>	5.40%	<u> </u>
Coon Creek Watershed District	1,700		90
League Of Minnesota Cities	1,074	10.05%	108
Minnesota Association Of Watershed Districts	2,000	22.60%	452
	3,074	22.0070	560
Cormorant Lakes Watershed District	- ) -		
Minnesota Association Of Watershed Districts	514	22.60%	116
	514		116
Cottonwood County			
Association Of Minnesota Counties	5,642	11.45%	646
	5,642		646
Cottonwood SWCD			
Mn Association Of Soil And Water Conservation Districts	1,853	5.40%	100
	1,853		100
Courtland Township			
Highway 14 Partnership	55	54.80%	30
	55		30
Crane Lake Watershed Dist	1 074	10.050/	100
League Of Minnesota Cities	1,074	10.05%	108
	1,074		108

	<b>T</b> - 4 - 1	Proportion	
Name of Entity	Total	of Dues	Total Dues
Association Name	Dues Paid	Used for Lobbying	Used for Lobbying
Cromwell ISD # 95			
Consortium For Legislation For Lake Superior Schools	962	50.30%	484
Minnesota School Boards Association	1,353	12.69%	172
Schools For Equity In Education	1,110	42.74%	474
	3,425		1,130
Crooked Creek Watershed District			
Minnesota Association Of Watershed Districts	230	22.60%	<u>52</u> <b>52</b>
	230		52
Crookston ISD # 539	0.001	10 (00)	200
Minnesota School Boards Association	2,991	12.69%	380
Creater Ironton ISD # 192	2,991		380
Crosby-Ironton ISD # 182 Minnesota School Boards Association	2,861	12.69%	363
Range Association Of Municipalities And Schools	1,250	24.00%	303
Range Association of Municipanties And Schools	4,111	24.0070	<u> </u>
Crow Wing County	1,111		000
Association Of Minnesota Counties	14,975	11.45%	1,715
Minnesota Rural Counties Caucus	2,000	50.00%	1,000
	16,975		2,715
Crow Wing SWCD			
Mn Association Of Soil And Water Conservation Districts	2,180	5.40%	118
	2,180		118
Cyrus ISD # 611			
Minnesota Rural Education Association	1,146	21.99%	252
Minnesota School Boards Association	969	12.69%	123
	2,115		375
Dakota County	26.002	11 450/	4 222
Association Of Minnesota Counties	36,883	11.45% 33.00%	4,223
Metropolitan Inter-County Association	<u> </u>	33.00%	<u>28,903</u> <b>33,126</b>
Dakota SWCD	124,407		33,120
Mn Association Of Soil And Water Conservation Districts	2,180	5.40%	118
where Conservation Districts	2,180	5.4070	118
Dassel-Cokato ISD # 466	2,100		110
Minnesota School Boards Association	3,568	12.69%	453
Schools For Equity In Education	2,132	42.74%	911
	5,700		1,364
Dawson-Boyd ISD # 378			
Minnesota Rural Education Association	1,754	21.99%	386
Minnesota School Boards Association	1,828	12.69%	232
	3,582		618
Deer River ISD # 317			
Minnesota School Boards Association	2,402	12.69%	305
	2,402		305

	T ( )	Proportion	
Name of Entity	Total	of Dues	Total Dues
Association Name	Dues Paid	Used for Lobbying	Used for Lobbying
Delano ISD # 879		• •	10
Minnesota School Boards Association	3,142	12.69%	399
Schools For Equity In Education	941	42.74%	402
	4,083		801
Detroit Lakes ISD # 22			
Minnesota Rural Education Association	2,375	21.99%	522
Minnesota School Boards Association	4,086	12.69%	519
	6,461		1,041
Dilworth-Glyndon-Felton ISD # 2164	• • • • •	• • • • • • • • •	
Minnesota Rural Education Association	2,375	21.99%	522
Minnesota School Boards Association	2,597	12.69%	330
De las Consta	4,972		852
Dodge County	(017	11 450/	702
Association Of Minnesota Counties	6,917	11.45%	792
Highway 14 Partnership	1,000	54.80%	548
Dodge SWCD	7,917		1,340
0	1,780	5.40%	06
Mn Association Of Soil And Water Conservation Districts	<u>1,780</u> <b>1,780</b>	5.40%	<u>96</u> <b>96</b>
Douglas County	1,700		90
Association Of Minnesota Counties	10,256	11.45%	1,174
Association of Winnesota Counties	10,256	11.4370	1,174
Douglas SWCD	10,230		1,171
Mn Association Of Soil And Water Conservation Districts	2,180	5.40%	118
With Association of Son And Water Conservation Districts	2,180	5.4070	118
Dover, Eyota, St. Charles Sanitary District	2,100		110
League Of Minnesota Cities	1,074	10.05%	108
Minnesota Environmental Science And Economic Review Board	1,745	1.60%	28
	2,819	110070	136
Dover-Eyota ISD # 533	)		
Minnesota School Boards Association	2,323	12.69%	295
	2,323		295
Duluth ISD # 709	,		
Minnesota School Boards Association	8,387	12.69%	1,064
	8,387		1,064
Eagle Valley ISD # 2759	<i>,</i>		,
Minnesota Rural Education Association	1,505	21.99%	331
Minnesota School Boards Association	1,550	12.69%	197
	3,055		528
East Central School ISD # 2580			
Minnesota School Boards Association	2,332	12.69%	296
	2,332		296
East Grand Forks ISD # 595			
Minnesota Rural Education Association	2,375	21.99%	522

Name of Entity Dues Used for	Total Dues Used for Lobbying 406 928
Association NameDuesOsed for PaidMinnesota School Boards Association3,19712.69%Minnesota School Boards Association5,572Eden Prairie ISD # 2725,572Association Of Metropolitan School Districts11,65730.00%Minnesota School Boards Association7,99112.69%West Suburban School District Association13,115100.00%Eden Valley-Watkins ISD # 46332,763Eden Valley-Watkins ISD # 46332,763Ederton ISD # 5813,570Minnesota School Boards Association1,27421.99%Minnesota Rural Education Association1,27421.99%Minnesota School Boards Association1,26112.69%Vest Suburban School District Association1,26112.69%Minnesota School Boards Association1,26112.69%Minnesota School Boards Association1,27421.99%Minnesota School Boards Association1,27421.99%Minnesota School Boards Association1,27421.99%Minnesota School Boards Association1,27412.69%West Suburban School District Association1,72412.69%Minnesota School Boards Association1,72412.69%Elgin-Millville ISD # 7281,72412.69%Minnesota School Boards Association1,12312.69%Minnesota School Boards Association1,12312.69%Minnesota School Boards Association1,25024.00%Kinnesota School Boards Association1,29912.69%M	Lobbying 406
Intervention of the properties of the	406
5,572           Eden Prairie ISD # 272           Association Of Metropolitan School Districts           Minnesota School Boards Association         7,991         12,69%           West Suburban School District Association         13,115         100,00%           West Suburban School Boards Association         13,115         100,00%           Eden Valley-Watkins ISD # 463         32,763           Minnesota School Boards Association         2,107         12,69%           Schools For Equity In Education         1,463         42,74%           Gegerton ISD # 581           Minnesota School Boards Association         1,261         12,69%           Minnesota School Boards Association         1,261         12,69%           Minnesota School Boards Association         6,629         12,69%           West Suburban School District Association         6,629         12,69%           West Suburban School District Association         13,115         100,00%           West Suburban School Boards Association         1,724         12,69%           Minnesota School Boards Association         1,724         12,69%           Minnesota School Boards Association         1,724         12,69%           Elgin-Millville ISD # 806         1,724         12,69%<	
Eden Prairie ISD # 272           Association Of Metropolitan School Districts         11,657         30.00%           Minnesota School Boards Association         7,991         12.69%           West Suburban School District Association         32,1763           Eden Valley-Watkins ISD # 463         32,763           Minnesota School Boards Association         2,107         12.69%           Schools For Equity In Education         1,463         34,774           Minnesota Rural Education Association         1,274         21.99%           Minnesota Rural Education Association         1,261         12.69%           Minnesota School Boards Association         1,261         12.69%           Minnesota School Boards Association         1,261         12.69%           Minnesota School Boards Association         6,629         12.69%           Minnesota School District Association         6,629         12.69%           West Suburban School District Association         1,724         12.69%           West Suburban School District Association         1,724         12.69%           West Suburban School District Association         1,724         12.69%           Minnesota School Boards Association         1,724         12.69%           Minnesota School Boards Association         7,571	928
Association Of Metropolitan School Districts       11,657       30.00%         Minnesota School Boards Association       7,991       12.69%         West Suburban School District Association       13,115       100.00%         Eden Valley-Watkins ISD # 463       32,763         Minnesota School Boards Association       2,107       12.69%         Schools For Equity In Education       1,463       42.74%         Schools For Equity In Education       1,463       42.74%         Edgerton ISD # 581       3,570       35         Edina ISD # 273       2,535       2,535         Edina ISD # 273       2,535       30.00%         Minnesota School Boards Association       1,215       100.00%         West Suburban School District Association       6,629       12.69%         West Suburban School District Association       13,115       100.00%         West Suburban School District Association       1,724       12.69%         West Suburban School District Association       1,724       12.69%         Minnesota School Boards Association       1,724       12.69%         Minnesota School Boards Association       1,724       12.69%         Minnesota School Boards Association       1,123       12.69%         Minnesota School Boards Associati	
Minnesota School Boards Association       7,991       12.69%         West Suburban School District Association       13,115       100.00%         Eden Valley-Watkins ISD # 463       32,763         Minnesota School Boards Association       2,107       12.69%         Schools For Equity In Education       1,463       42.74%         Edgerton ISD # 581       3,570         Edgerton ISD # 581       3,570         Minnesota Rural Education Association       1,261       12.69%         Minnesota School Boards Association       1,261       12.69%         Minnesota School Boards Association       1,261       12.69%         Minnesota School Boards Association       1,261       12.69%         Minnesota School District Association       1,261       12.69%         West Suburban School District Association       13,115       100.00%         West Suburban School District Association       13,115       100.00%         Elgin-Millville ISD # 806       1,724       12.69%         Minnesota School Boards Association       1,724       12.69%         Minnesota School Boards Association       1,724       12.69%         Minnesota School Boards Association       1,724       12.69%         Els River ISD # 728       7,571       12.69%	<b>•</b> • • •
West Suburban School District Association         13,115         100.00%           Beden Valley-Watkins ISD # 463         32,763           Minnesota School Boards Association         2,107         12.69%           Schools For Equity In Education         1,463         42.74%           Bedgerton ISD # 581         3,570           Edgerton ISD # 581         1.274         21.99%           Minnesota School Boards Association         1,261         12.69%           Minnesota School Boards Association         1,261         12.69%           Minnesota School Boards Association         1,261         12.69%           Minnesota School Boards Association         6,629         12.69%           West Suburban School District Association         6,629         12.69%           West Suburban School District Association         13,115         100.00%           West Suburban School Boards Association         1,724         12.69%           Minnesota School Boards Association         1,123         12.69%           Elg ISD # 696         1,123         12.69% <td>3,497</td>	3,497
Eden Valley-Watkins ISD # 463         32,763           Minnesota School Boards Association         2,107         12.69%           Schools For Equity In Education         1,463         42.74%           Bedgerton ISD # 581         3,570           Edgerton ISD # 581         1,261         12.69%           Minnesota Rural Education Association         1,261         12.69%           Minnesota School Boards Association         1,261         12.69%           Association Of Metropolitan School Districts         9,394         30.00%           Minnesota School Boards Association         6,629         12.69%           West Suburban School District Association         13,115         100.00%           Elgin-Millville ISD # 806         1,724         12.69%           Minnesota School Boards Association         1,724         12.69%           Minnesota School Boards Association         1,724         12.69%           Elgin-Millville ISD # 806         7,571         12.69%           Minnesota School Boards Association         7,571         12.69%           Elloworth ISD # 514         1,123         12.69%           Minnesota School Boards Association         1,299         12.69%           Minnesota School Boards Association         1,299         12.69%	1,014 13,115
Eden Valley-Watkins ISD # 463         Minnesota School Boards Association       2,107       12.69%         Schools For Equity In Education       1.463       42.74%         Schools For Equity In Education       1.463       42.74%         Edgerton ISD # 581       3,570         Minnesota Rural Education Association       1.261       12.69%         Minnesota School Boards Association       1.261       12.69%         Association Of Metropolitan School Districts       9,394       30.00%         Minnesota School Doards Association       6,629       12.69%         West Suburban School District Association       13,115       100.00%         West Suburban School District Association       1,724       12.69%         Minnesota School Boards Association       1,724       12.69%         Elgin-Millville ISD # 806       1,724       12.69%         Minnesota School Boards Association       1,724       12.69%         Ely ISD # 514       1,123       12.69%         Minnesota School Boards Association       1,999       12.69%	17,626
Minnesota School Boards Association       2,107       12.69%         Schools For Equity In Education       1,463       42.74%         Edgerton ISD # 581       3,570         Edgerton ISD # 581       1,274       21.99%         Minnesota Rural Education Association       1,261       12.69%         Minnesota School Boards Association       1,261       12.69%         Minnesota School Boards Association       2,535       2,535         Edina ISD # 273       25       2,535         Minnesota School Boards Association       6,629       12.69%         West Suburban School District Association       6,629       12.69%         West Suburban School District Association       13,115       100.00%         Minnesota School Boards Association       1,724       12.69%         Minnesota School Boards Association       1,724       12.69%         Minnesota School Boards Association       1,724       12.69%         Minnesota School Boards Association       7,571       12.69%         Elk River ISD # 728       1,123       12.69%         Minnesota School Boards Association       1,123       12.69%         Ely ISD # 696       1,123       12.69%         Minnesota School Boards Association       1,999       12.69%	17,020
Schools For Equity In Education         1,463         42.74%           Bigerton ISD # 581         3,570           Edgerton ISD # 581         1,274         21.99%           Minnesota Rural Education Association         1,261         12.69%           Minnesota School Boards Association         1,261         12.69%           Edina ISD # 273         2,535           Edina ISD # 273         2,535           Minnesota School Boards Association         6,629         12.69%           West Suburban School District Association         13,115         100.00%           West Suburban School District Association         13,115         100.00%           Minnesota School Boards Association         1,724         12.69%           Minnesota School Boards Association         1,724         12.69%           Minnesota School Boards Association         1,724         12.69%           Minnesota School Boards Association         7,571         12.69%           Elk River ISD # 728         1         1           Minnesota School Boards Association         1,123         12.69%           Ely ISD # 696         1,123         12.69%           Minnesota School Boards Association         1,999         12.69%           Minnesota School Boards Association         1,999 </td <td>267</td>	267
Edgerton ISD # 581       1,274       21.99%         Minnesota Rural Education Association       1,261       12.69%         Minnesota School Boards Association       2,535       2,535         Edina ISD # 273       30.00%         Minnesota School Boards Association       6,629       12.69%         West Suburban School Districts       9,394       30.00%         West Suburban School District Association       6,629       12.69%         West Suburban School District Association       13,115       100.00%         29,138       29,138       12.69%         Elgin-Millville ISD # 806       1,724       12.69%         Minnesota School Boards Association       1,724       12.69%         Minnesota School Boards Association       7,571       12.69%         Minnesota School Boards Association       7,571       12.69%         Minnesota School Boards Association       1,123       12.69%         Ells worth ISD # 514       1       1         Minnesota School Boards Association       1,123       12.69%         Minnesota School Boards Association       1,209       1.69%         Minnesota School Boards Association       1,209       2.69%         Minnesota School Boards Association       1,209       2.69%	625
Minnesota Rural Education Association       1,274       21.99%         Minnesota School Boards Association       1,261       12.69%         2,535       Edina ISD # 273       2,535         Edina ISD # 273       9,394       30.00%         Minnesota School Boards Association       6,629       12.69%         West Suburban School District Association       6,629       12.69%         West Suburban School District Association       13,115       100.00%         Bigin-Millville ISD # 806       29,138       29,138         Elgin-Millville ISD # 806       1,724       12.69%         Minnesota School Boards Association       1,724       12.69%         Minnesota School Boards Association       7,571       12.69%         Elk River ISD # 728       7,571       12.69%         Minnesota School Boards Association       1,123       12.69%         Issuer ISD # 514       1,123       12.69%         Minnesota School Boards Association       1,123       12.69%         Ely ISD # 696       1       1,250       24.00%         Minnesota School Boards Association       1,250       24.00%         Association Of Municipalities And Schools       1,250       24.00%	893
Minnesota School Boards Association       1,261       12.69%         2,535       Edina ISD # 273       2,535         Association Of Metropolitan School Districts       9,394       30.00%         Minnesota School Boards Association       6,629       12.69%         West Suburban School District Association       13,115       100.00%         West Suburban School District Association       13,115       100.00%         29,138       Elgin-Millville ISD # 806       29,138         Minnesota School Boards Association       1,724       12.69%         Minnesota School Boards Association       7,571       12.69%         Minnesota School Boards Association       7,571       12.69%         Ellsworth ISD # 514       1,123       12.69%         Minnesota School Boards Association       1,123       12.69%         Ely ISD # 696       1,123       12.69%         Minnesota School Boards Association       1,999       12.69%         Range Association Of Municipalities And Schools       1,250       24.00%         3,249       3,249       3.00%       3.349	
Edina ISD # 273         30.00%           Association Of Metropolitan School Districts         9,394         30.00%           Minnesota School Boards Association         6,629         12.69%           West Suburban School District Association         13,115         100.00%           West Suburban School Boards Association         13,115         100.00%           Belgin-Millville ISD # 806         29,138         12.69%           Minnesota School Boards Association         1,724         12.69%           Minnesota School Boards Association         7,571         12.69%           Minnesota School Boards Association         7,571         12.69%           Ilsworth ISD # 514         1,123         12.69%           Minnesota School Boards Association         1,123         12.69%           Ilsub # 696         1,123         12.69%           Minnesota School Boards Association         1,999         12.69%           Minnesota School Boards Association         1,999         12.69%           Range Association Of Municipalities And Schools         1,250         24.00%	280
Edina ISD # 273         Association Of Metropolitan School Districts       9,394       30.00%         Minnesota School Boards Association       6,629       12.69%         West Suburban School District Association       13,115       100.00%         29,138         Elgin-Millville ISD # 806       29,138         Minnesota School Boards Association       1,724       12.69%         Minnesota School Boards Association       1,724       12.69%         Minnesota School Boards Association       7,571       12.69%         Minnesota School Boards Association       7,571       12.69%         Minnesota School Boards Association       1,123       12.69%         Ellsworth ISD # 514       1,123       12.69%         Minnesota School Boards Association       1,123       12.69%         Ely ISD # 696       1,123       12.69%         Minnesota School Boards Association       1,999       12.69%         Range Association Of Municipalities And Schools       1,250       24.00%         3,249       34.9       34.00%	160
Association Of Metropolitan School Districts       9,394       30.00%         Minnesota School Boards Association       6,629       12.69%         West Suburban School District Association       13,115       100.00% <b>29,138</b> Elgin-Millville ISD # 806       1,724       12.69%         Minnesota School Boards Association       1,724       12.69%         Minnesota School Boards Association       1,724       12.69%         Elk River ISD # 728       7,571       12.69%         Minnesota School Boards Association       7,571       12.69%         Isworth ISD # 514       7,571       12.69%         Minnesota School Boards Association       1,123       12.69%         Ely ISD # 696       1,123       12.69%         Minnesota School Boards Association       1,999       12.69%         Range Association Of Municipalities And Schools       1,250       24.00%	440
Minnesota School Boards Association       6,629       12.69%         West Suburban School District Association       13,115       100.00%         29,138       29,138         Elgin-Millville ISD # 806       1,724       12.69%         Minnesota School Boards Association       1,724       12.69%         Image: Minnesota School Boards Association       1,724       12.69%         Elk River ISD # 728       7,571       12.69%         Minnesota School Boards Association       7,571       12.69%         Image: Minnesota School Boards Association       1,123       12.69%         Minnesota School Boards Association       1,123       12.69%         Image: Minnesota School Boards Association       1,203       1.123         Ely ISD # 696       1,203       1.269%         Minnesota School Boards Association       1,999       12.69%         Minnesota School Boards Association       1,999       12.69%         Minnesota School Boards Association       1,250       24.00%         Minnesota School Boards Association       1,250       24.00%         Minnesota School Boards Association       1,250       24.00%	<b>2</b> 010
West Suburban School District Association       13,115       100.00%         29,138       29,138         Elgin-Millville ISD # 806       1,724       12.69%         Minnesota School Boards Association       1,724       12.69%         Elk River ISD # 728       7,571       12.69%         Minnesota School Boards Association       7,571       12.69%         Ellsworth ISD # 514       7,571       12.69%         Minnesota School Boards Association       1,123       12.69%         Ely ISD # 696       1,123       12.69%         Minnesota School Boards Association       1,999       12.69%         Range Association Of Municipalities And Schools       1,250       24.00%         3,249       3,249       3,249       3,249	2,818 841
29,138Elgin-Millville ISD # 806Minnesota School Boards Association1,72412.69%1,724Elk River ISD # 728Minnesota School Boards Association7,57112.69%7,571Ellsworth ISD # 514Minnesota School Boards Association1,12312.69%1,12312.69%1,123Ely ISD # 696Minnesota School Boards Association1,99912.69%Range Association Of Municipalities And Schools3,249	13,115
Elgin-Millville ISD # 806       1,724       12.69%         Minnesota School Boards Association       1,724       12.69%         Elk River ISD # 728       7,571       12.69%         Minnesota School Boards Association       7,571       12.69%         Ellsworth ISD # 514       7,571       12.69%         Minnesota School Boards Association       1,123       12.69%         Ellsworth ISD # 514       1,123       12.69%         Minnesota School Boards Association       1,123       12.69%         Minnesota School Boards Association       1,203       12.69%         Ange Association Of Municipalities And Schools       1,250       24.00%         3,249       3,249       1	16,774
I,724Elk River ISD # 728Minnesota School Boards Association7,57112.69%7,571Ellsworth ISD # 514Minnesota School Boards Association1,12312.69%1,123Ely ISD # 696Minnesota School Boards Association1,99912.69%Range Association Of Municipalities And Schools3,249	- )
Elk River ISD # 7287,57112.69%Minnesota School Boards Association7,57112.69%Ellsworth ISD # 5141,12312.69%Minnesota School Boards Association1,12312.69%Ely ISD # 6961,20312.69%Minnesota School Boards Association1,99912.69%Range Association Of Municipalities And Schools1,25024.00%3,2493,2493.249	219
Minnesota School Boards Association7,57112.69%7,5717,5717,571Ellsworth ISD # 5141,12312.69%Minnesota School Boards Association1,12312.69%Ely ISD # 6961,2031,209%Minnesota School Boards Association1,99912.69%Ange Association Of Municipalities And Schools1,25024.00%3,2493,249100%	219
7,571Ellsworth ISD # 514Minnesota School Boards Association1,1231,123Ely ISD # 696Minnesota School Boards Association1,99912.69%Range Association Of Municipalities And Schools1,25024.00%3,249	
Ellsworth ISD # 5141,12312.69%Minnesota School Boards Association1,12312.69%Ely ISD # 6961,99912.69%Minnesota School Boards Association1,99912.69%Range Association Of Municipalities And Schools1,25024.00%3,249333	961
Minnesota School Boards Association1,12312.69%1,1231,1231,123Ely ISD # 6961,99912.69%Minnesota School Boards Association1,99912.69%Range Association Of Municipalities And Schools1,25024.00%3,249	961
I,123Ely ISD # 696Minnesota School Boards Association1,99912.69%Range Association Of Municipalities And Schools1,25024.00%3,249	1.40
Ely ISD # 6961,99912.69%Minnesota School Boards Association1,99912.69%Range Association Of Municipalities And Schools1,25024.00%3,249	<u>143</u> 143
Minnesota School Boards Association1,99912.69%Range Association Of Municipalities And Schools1,25024.00%3,2493,2493,249	143
Range Association Of Municipalities And Schools1,25024.00%3,249	254
3,249	300
	554
Range Association Of Municipalities And Schools 350 24.00%	<u>84</u> <b>84</b>
350	84
Esko ISD # 99	
Minnesota School Boards Association2,30512.69%	293
Schools For Equity In Education 1,285 42.74%	549
5,590 3,590	842
Evansville ISD # 208 Minnagata Dural Education Association 1 270 21 00%	270
Minnesota Rural Education Association1,27021.99%Minnesota School Boards Association1,23912.69%	279 157
2,509	437

Name of Entity	Total		
	D	of Dues	<b>Total Dues</b>
Association Name	Dues Paid	Used for Lobbying	Used for Lobbying
Eveleth-Gilbert ISD # 2154		18	
Minnesota School Boards Association	2,759	12.69%	350
Range Association Of Municipalities And Schools	1,500	24.00%	360
	4,259		710
Fairmont Area Schools ISD # 2752			
Minnesota School Boards Association	3,357	12.69%	426
	3,357		426
Fairmont Public Utilities Commission			
Minnesota Environmental Science And Economic Review Board	3,338	1.60%	<u>53</u> 53
	3,338		53
Faribault County			
Association Of Minnesota Counties	6,896	11.45%	790
	6,896		790
Faribault ISD # 656			
Minnesota School Boards Association	4,960	12.69%	629
Schools For Equity In Education	3,707	42.74%	1,584
Faribault SWCD	8,667		2,214
	1 0 6 9	5 400/	106
Mn Association Of Soil And Water Conservation Districts	<u>1,968</u> <b>1,968</b>	5.40%	<u>106</u> <b>106</b>
Farmington ISD # 192	1,900		100
Minnesota School Boards Association	5,185	12.69%	658
Schools For Equity In Education	3,185	42.74%	1,708
Schools I of Equity in Education	9,181	42.7470	2,366
Fergus Falls ISD # 544	,,,,,,,,,,,,,,,,,,,,,,,,,,,,,,,,,,,,,,,		2,000
Minnesota Rural Education Association	2,375	21.99%	522
Minnesota School Boards Association	4,292	12.69%	545
	6,667	12.0370	1,067
Fertile-Beltrami ISD # 599	,		,
Minnesota Rural Education Association	1,568	21.99%	345
Minnesota School Boards Association	1,749	12.69%	222
	3,317		567
Fillmore Central ISD # 2198			
Minnesota Rural Education Association	1,955	21.99%	430
Minnesota School Boards Association	2,045	12.69%	260
	4,000		689
Fillmore County			
Association Of Minnesota Counties	7,777	11.45%	890
	7,777		890
Fillmore SWCD	4		
Mn Association Of Soil And Water Conservation Districts	1,780	5.40%	96
E'shar ISD # (00	1,780		96
Fisher ISD # 600	1 207	21 000/	207
Minnesota Rural Education Association	1,306	21.99%	287

Name of Entity Association Name	Total Dues Paid	Proportion of Dues Used for Lobbying	Total Dues Used for Lobbying
Minnesota School Boards Association	1,277	12.69%	162
Floodwood ISD # 698 Minnesota Rural Education Association	<b>2,583</b> 1,379	21.99%	<b>449</b> 303
Minnesota School Boards Association	1,432	12.69%	182
Foley ISD # 51	2,811		485
Minnesota Rural Education Association	2,375	21.99%	522
Minnesota School Boards Association	<u>3,080</u> <b>5,455</b>	12.69%	<u>391</u> <b>913</b>
Forest Lake ISD # 831 Minnesota School Boards Association	<b>5,455</b> 7,066	12.69%	897
Schools For Equity In Education	6,666	42.74%	2,849
	13,732		3,746
Fosston ISD # 601			
Minnesota Rural Education Association	1,781	21.99%	392
Minnesota School Boards Association	<u>1,884</u> <b>3,665</b>	12.69%	<u>239</u> 631
Frazee-Vergas ISD # 23	3,003		031
Minnesota Rural Education Association	2,373	21.99%	522
Minnesota School Boards Association	2,545	12.69%	323
Freeborn County	4,918		845
Association Of Minnesota Counties	10,144	11.45%	1,161
Freeborn SWCD	10,144		1,161
Mn Association Of Soil And Water Conservation Districts	2,180	5.40%	118
Fridley ISD # 14	2,180		118
Association Of Metropolitan School Districts	7,167	30.00%	2,150
Minnesota School Boards Association	3,847	12.69%	488
Fulda ISD # 505	11,014		2,638
Minnesota Rural Education Association	1,668	21.99%	367
Minnesota School Boards Association	1,755	12.69%	223
G.F.W. ISD # 2365	3,423		590
Minnesota Rural Education Association	2,153	21.99%	473
Minnesota School Boards Association	2,267	12.69%	288
Glenco-Silver Lake ISD # 2859	4,420		761
Minnesota School Boards Association	3,191	12.69%	405
	3,191		405

Name of Entity Association Name	Total Dues Paid	Proportion of Dues Used for Lobbying	Total Dues Used for Lobbying
Glenville-Emmons ISD # 2886		1 0	10
Minnesota Rural Education Association	1,565	21.99%	344
Minnesota School Boards Association	1,603	12.69%	203
	3,168		548
Goodhue County			
Association Of Minnesota Counties	12,979	11.45%	1,486
Minnesota Counties Utility Coalition	6,088	100.00%	6,088
	19,067		7,574
Goodhue ISD # 253			
Minnesota Rural Education Association	1,611	21.99%	354
Minnesota School Boards Association	1,717	12.69%	218
	3,328		572
Goodhue SWCD	<b>a</b> 100	5 400/	110
Mn Association Of Soil And Water Conservation Districts	2,180	5.40%	118
	2,180		118
Goodridge ISD # 561	1 01 4	21.000/	2(7
Minnesota Rural Education Association	1,214	21.99%	267
Minnesota School Boards Association	1,164	12.69%	148
Courseds Hundley East Chain ISD # 252(	2,378		415
Granada-Huntley-East Chain ISD # 2536	1 255	12 (00/	172
Minnesota School Boards Association	<u>1,355</u> <b>1,355</b>	12.69%	<u> </u>
Grand Meadow ISD # 495	1,333		1/2
	1 401	21.000/	200
Minnesota Rural Education Association	1,401 1,394	21.99% 12.69%	308 177
Minnesota School Boards Association	<u>1,394</u> <b>2,795</b>	12.09%	485
Grand Rapids ISD # 318	2,195		403
Minnesota Rural Education Association	2,375	21.99%	522
Minnesota School Boards Association	5,208	12.69%	661
Range Association Of Municipalities And Schools	1,750	24.00%	420
Range Association of Municipanties And Schools	9,333	24.0070	1,603
Grand Rapids Public Utilities Commission	,,,,,,,,,,,,,,,,,,,,,,,,,,,,,,,,,,,,,,,		1,005
Minnesota Environmental Science And Economic Review Board	1,454	1.60%	23
Winnesota Environmental Secret And Economic Review Board	1,454	1.0070	23 23
Grant County	1,737		25
Association Of Minnesota Counties	4,064	11.45%	465
	4,004	11.43/0	403
Grant SWCD	7,007		105
Mn Association Of Soil And Water Conservation Districts	1,780	5.40%	96
	1,780	5.4070	<u> </u>
Great Scott Township	1,700		70
Range Association Of Municipalities And Schools	350	24.00%	<b>Q</b> /I
Kange Association Of Municipalities And Schools	<u> </u>	27.00/0	<u>84</u> <b>84</b>
	330		04

		Proportion	
Name of Entity	Total Dues	of Dues Used for	Total Dues Used for
Association Name	Paid	Lobbying	Lobbying
Greenbush-Middle River ISD # 2683			
Minnesota Rural Education Association	1,555	21.99%	342
Minnesota School Boards Association	1,607	12.69%	204
	3,162		546
Greenway Township			
League Of Minnesota Cities	743	10.05%	75
Range Association Of Municipalities And Schools	400	24.00%	96
	1,143		171
Greenway-Coleraine ISD # 316			
Minnesota School Boards Association	2,792	12.69%	354
	2,792		354
Grey Cloud Island Township			
League Of Minnesota Cities	304	10.05%	<u>31</u> <b>31</b>
	304		31
Grygla-Gatzke ISD # 447	1.005	<b>0</b> 1 000/	265
Minnesota Rural Education Association	1,205	21.99%	265
Minnesota School Boards Association	1,145	12.69%	145
	2,350		410
Hancock ISD # 768	1 201	21.000/	202
Minnesota Rural Education Association	1,281 1,211	21.99% 12.69%	282
Minnesota School Boards Association	2,492	12.09%	<u> </u>
Hastings ISD # 200	2,492		433
Minnesota School Boards Association	5,622	12.69%	713
Schools For Equity In Education	4,587	42.74%	1,961
Schools for Equity in Education	10,209	42.7470	2,674
Hawley ISD # 150	10,207		_,
Minnesota Rural Education Association	2,011	21.99%	442
Minnesota School Boards Association	2,174	12.69%	276
	4,185		718
Hayfield ISD # 203	,		
Minnesota School Boards Association	2,274	12.69%	289
	2,274		289
Hendricks ISD # 402	,		
Minnesota Rural Education Association	1,202	21.99%	264
Minnesota School Boards Association	1,194	12.69%	152
	2,396		416
Hennepin County			
Association Of Minnesota Counties	57,968	11.45%	6,637
North Metro Crossing Coalition	25,000	69.58%	17,396
North Metro Highway 100 Council	18,750	66.90%	12,543
	101,718		36,576

	Total	Proportion	
Name of Entity	Dues	of Dues Used for	Total Dues Used for
Association Name	Paid		
Hennepin SWCD			
Mn Association Of Soil And Water Conservation Districts	2,180	5.40%	118
	2,180		118
Henning ISD # 545			
Minnesota Rural Education Association	1,449	21.99%	319
Minnesota School Boards Association	<u>1,463</u> <b>2,912</b>	12.69%	<u>186</u> <b>504</b>
Herman-Norcross ISD # 264	2,912		304
Minnesota Rural Education Association	1,166	21.99%	256
Minnesota School Boards Association	1,086	12.69%	138
Miniesota Sentor Bourds Association	2,252	12.0770	394
Hermantown ISD # 700	,		
Consortium For Legislation For Lake Superior Schools	2,378	50.30%	1,196
Minnesota School Boards Association	3,258	12.69%	413
Schools For Equity In Education	1,628	42.74%	696
	7,264		2,305
Heron Lake Watershed District	2 000		450
Minnesota Association Of Watershed Districts	2,000	22.60%	452
Heron Lake-Okabena ISD # 330	2,000		452
Minnesota Rural Education Association	1,384	21.99%	304
Minnesota School Boards Association	1,384	12.69%	181
Miniesota Sentor Bourds Association	2,812	12.0770	486
Hibbing ISD # 701	) -		
Minnesota School Boards Association	4,242	12.69%	538
Range Association Of Municipalities And Schools	1,750	24.00%	420
	5,992		958
High Island Watershed District			
Minnesota Association Of Watershed Districts	1,283	22.60%	290
	1,283		290
Hill City ISD # 2	1 410	12 (00/	100
Minnesota School Boards Association	<u>1,419</u> <b>1,419</b>	12.69%	<u>180</u> <b>180</b>
Hills-Beaver Creek ISD # 671	1,419		100
Minnesota Rural Education Association	1,378	21.99%	303
Minnesota School Boards Association	1,334	12.69%	169
	2,712		472
Hinckley-Finalyson ISD # 2165			
Minnesota School Boards Association	2,438	12.69%	309
	2,438		309
Holdingford ISD # 738			
Minnesota Rural Education Association	2,202	21.99%	484
Minnesota School Boards Association	2,370	12.69%	301
	4,572		785

Name of Entity Association NameTotal Dues Dues Vised for LobbyingTotal Dues Used for LobbyingHopkins ISD # 270 Association Of Metropolitan School Districts10,327 33,00%30.00% 3,098 3,098Minnesota School Boards Association7,336 12,69%12,69% 931West Suburban School District Association7,000 100,00%7,000Houston County Association Of Minnesota Counties7,10011,45% 11,029Houston ISD # 294 Minnesota School Boards Association1,56112,69% 198Houston SWCD Minnesota School Boards Association1,56112,69% 198Houston SWCD Minnesota School Boards Association1,7805,40% 96Howard Lake-Waverly-Winsted ISD # 2687 Minnesota School Boards Association2,20612,69% 2,800Schools For Equity In Education2,469916Hubbard County Association Of Soil And Water Conservation Districts7,179822Minnesota School Boards Association2,20612,69% 2,69%280Schools For Equity In Education4,274% 2,134115Minnesota School Boards Association2,1345,40%115Minnesota School Boards Association2,1345,40%116Minnesota School Boards Association2,20612,69% 3,695916Hubbard SwCD7,1798227,179822Minnesota School Boards Association2,1345,40%115Hubbard SwCD7,1711,78012,69% 3,6952,120Minnesota School			Proportion	l
Association Name         Dates         Dides         Dides <thdides< th="">         Dides         Dides</thdides<>	Name of Entity	Total		
Hopkins ISD # 270         Lobbying         Dobbying         Dobbying <thdobbying< th="">         Dobbying         Dobbying</thdobbying<>	•	Dues	Used for	Used for
Association Of Metropolitan School Districts       10,327       30,00%       3,098         Minnesota School Boards Association       7,306       12.69%       931         West Suburban School District Association       7,000       100.00%       7,000         Houston County       24,663       11,029         Association Of Minnesota Counties       7,100       11.45%       813         Houston ISD # 294       7,100       813         Minnesota School Boards Association       1,561       12.69%       198         Houston SWCD       1,561       12.69%       96         Mn Association Of Soil And Water Conservation Districts       1,780       96         Howard Lake-Waverly-Winsted ISD # 2687       1,780       96         Minnesota School Boards Association       2,206       12.69%       280         Schools For Equity In Education       1,489       42.74%       636         Mubbard County       3,695       916         Association Of Soil And Water Conservation Districts       2,134       115         Mubbard Store       7,179       11.45%       822         Mn Association Of Soil And Water Conservation Districts       2,134       115         Mubbard Store Equity In Education       2,895       42,74%	Association Name	Paid	Lobbying	Lobbying
Minnesota School Boards Association         7,336         12,69%         931           West Suburban School District Association         7,000         100.00%         7,000           Houston County         24,663         11,029           Association Of Minnesota Counties         7,100         813           Houston ISD # 294         7,100         813           Minnesota School Boards Association         1,561         12.69%         198           Houston SWCD         1,561         12.69%         96           Monassociation Of Soil And Water Conservation Districts         1,780         96           Howard Lake-Waverly-Winsted ISD # 2687         1         1780         96           Hubbard School Boards Association         2,206         12.69%         280           Schools For Equity In Education         1,489         42.74%         636           Hubbard County         3,695         916         11.45%         822           Minnesota School Boards Association         2,134         5.40%         115           Hubbbard SWCD         7,179         11.45%         822           Minnesota School Boards Association         4,276         12.69%         543           Schools For Equity In Education         2,895         42.74%	Hopkins ISD # 270			
Minnesota School Boards Association         7,336         12,69%         931           West Suburban School District Association         7,000         100.00%         7,000           Houston County         24,663         11,029           Association Of Minnesota Counties         7,100         813           Houston ISD # 294         7,100         813           Minnesota School Boards Association         1,561         12.69%         198           Houston SWCD         1,561         12.69%         96           Monassociation Of Soil And Water Conservation Districts         1,780         96           Howard Lake-Waverly-Winsted ISD # 2687         1         1780         96           Hubbard School Boards Association         2,206         12.69%         280           Schools For Equity In Education         1,489         42.74%         636           Hubbard County         3,695         916         11.45%         822           Minnesota School Boards Association         2,134         5.40%         115           Hubbbard SWCD         7,179         11.45%         822           Minnesota School Boards Association         4,276         12.69%         543           Schools For Equity In Education         2,895         42.74%	•	10,327	30.00%	3,098
Houston County         24,663         11,029           Association Of Minnesota Counties         7,100         11.45%         813           Houston ISD # 294         7,100         813           Minnesota School Boards Association         1,561         12.69%         198           Houston SWCD         1,561         198         198           Houston SWCD         1,561         198         198           Minnesota School Boards Association Districts         1,780         96           Howard Lake-Waverly-Winsted ISD # 2687         1,780         96           Minnesota School Boards Association         2,206         12.69%         280           Schools For Equity In Education         1,489         42,74%         636           Hubbard County         3,695         916         11.45%         822           Hubbard SWCD         7,179         11.45%         822           Hubbbard SWCD         7,179         11.45%         822           Minnesota School Boards Association         2,276         12.69%         543           Schools For Equity In Education         2,895         42,74%         1,337           Intermediate District 287         7,171         1,780           Minnesota School Boards Association<	•			
Houston County         7,100         11.45%         813           Association Of Minnesota Counties         7,100         813           Houston ISD # 294         7,100         813           Minnesota School Boards Association         1,561         12.69%         198           Houston SWCD         1,561         198         198           Howard Lake-Waverly-Winsted ISD # 2687         1,780         96           Minnesota School Boards Association         2,206         12.69%         280           Schools For Equity In Education         1,489         42.74%         636           Schools For Equity In Education         1,489         42.74%         636           Minnesota School Of Minnesota Counties         7,179         11.45%         822           Hubbard County         3,695         916         11.45%         822           Hubbbard SWCD         7,179         11.45%         822           Hubbbard SWCD         7,179         11.45%         822           Hubbbard Suco Of Soil And Water Conservation Districts         2,134         115           Hutchinson ISD # 423         7,179         12.69%         543           Schools For Equity In Education         2,895         42.74%         1.237	West Suburban School District Association	7,000	100.00%	
Association Of Minnesota Counties         7,100         11.45%         813           Houston ISD # 294         7,100         813           Minnesota School Boards Association         1,561         12.69%         198           Houston SWCD         1,561         12.69%         96           Mn Association Of Soil And Water Conservation Districts         1,780         96           Howard Lake-Waverly-Winsted ISD # 2687         1,780         96           Minnesota School Boards Association         2,206         12.69%         280           Schools For Equity In Education         1,489         42.74%         636           Schools For Equity In Education         1,489         42.74%         636           Minnesota School Boards Association         2,134         5.40%         916           Hubbard County         7,179         822         115         115           Minnesota School Boards Association         4,276         12.69%         543           Schools For Equity In Education         2,895         42.74%         1,237           Minnesota School Boards Association         4,276         12.69%         543           Schools For Equity In Education         2,134         5.40%         1,237           Intermediate District 287		24,663		11,029
Houston ISD # 294         7,100         813           Minnesota School Boards Association         1,561         12.69%         198           Houston SWCD         1,561         198           Mn Association Of Soil And Water Conservation Districts         1,780         96           Howard Lake-Waverly-Winsted ISD # 2687         1         96           Minnesota School Boards Association         2,206         12.69%         280           Schools For Equity In Education         1,489         42.74%         636           Schools For Equity In Education         1,489         42.74%         636           Hubbard County         3,695         916         916           Hubbbard SWCD         7,179         11.45%         822           Mn Association Of Minnesota Counties         7,179         11.45%         822           Hubbbard SWCD         7,179         822         115           Minnesota School Boards Association         4,276         12.69%         543           Schools For Equity In Education         2,895         42.74%         123           Minnesota School Boards Association         2,206         12.69%         543           Schools For Equity In Education         2,895         42.74%         1,269%         522 </td <td>Houston County</td> <td></td> <td></td> <td></td>	Houston County			
Houston ISD # 294         I,561         12.69%         198           Minnesota School Boards Association         1,561         12.69%         198           Houston SWCD         1,780         96           Mn Association Of Soil And Water Conservation Districts         1,780         96           Howard Lake-Waverly-Winsted ISD # 2687         11,780         96           Minnesota School Boards Association         2,206         12.69%         280           Schools For Equity In Education         1,489         42.74%         636           Schools For Equity In Education         1,489         42.74%         636           Mubbard County         3,695         916         916           Hubbbard SWCD         7,179         11.45%         822           Mn Association Of Minnesota Counties         7,179         11.45%         822           Mn Association Of Soil And Water Conservation Districts         2,134         5.40%         115           Hubbbard SWCD         115         11.45%         822         115           Minnesota School Boards Association         2,134         5.40%         115           Intermediate District 287         7,171         1,780           Association Of Metropolitan School Districts         7,068	Association Of Minnesota Counties		11.45%	
Minnesota School Boards Association         1,561         12.69%         198           Houston SWCD         1,561         198           Mn Association Of Soil And Water Conservation Districts         1,780         96           Howard Lake-Waverly-Winsted ISD # 2687         1,780         96           Minnesota School Boards Association         2,206         12,69%         280           Schools For Equity In Education         1,489         42.74%         636           Hubbard County         3,695         916           Hubbbard SWCD         7,179         822           Minnesota School Boards Association         2,134         115           Hubbbard SWCD         7,179         822           Minnesota School Boards Association         2,134         115           Hutchinson ISD # 423         115         12.69%         543           Schools For Equity In Education         2,895         42.74%         1,237           Association Of Metropolitan School Districts         7,068         30.00%         2,120           Intermediate District 287         7,068         30.00%         2,120           Minnesota School Boards Association         2,966         12.69%         376           Minnesota Rural Education Association         2,966 </td <td></td> <td>7,100</td> <td></td> <td>813</td>		7,100		813
Houston SWCD         1,561         198           Mn Association Of Soil And Water Conservation Districts         1,780         96           Howard Lake-Waverly-Winsted ISD # 2687         1,780         96           Minnesota School Boards Association         2,206         12.69%         280           Schools For Equity In Education         1,489         42.74%         636           Hubbard County         3,695         916           Hubbard County         7,179         822           Hubbbard SWCD         7,179         822           Hubbbard School Boards Association Of Soil And Water Conservation Districts         2,134         5.40%         115           Hubbbard SWCD         2,134         5.40%         115         115           Minnesota School Boards Association         4,276         12.69%         543           Schools For Equity In Education         2,895         42.74%         1.237           Minnesota School Boards Association         4,276         12.69%         543           Schools For Equity In Education         2,895         42.74%         1.237           Intermediate District 287         7,171         1,780           Association Of Metropolitan School Districts         7,068         30.00%         2,120 <t< td=""><td>Houston ISD # 294</td><td></td><td></td><td></td></t<>	Houston ISD # 294			
Houston SWCD         1,780         5.40%         96           Mn Association Of Soil And Water Conservation Districts         1,780         96           Howard Lake-Waverly-Winsted ISD # 2687         1,780         96           Minnesota School Boards Association         2,206         12.69%         280           Schools For Equity In Education         1,489         42.74%         636           Hubbard County         3,695         916           Hubbbard SWCD         7,179         11.45%         822           Mn Association Of Soil And Water Conservation Districts         2,134         5.40%         115           Hubbbard SWCD         2,134         115         11.5           Minnesota School Boards Association         2,285         42,74%         1.237           Schools For Equity In Education         2,895         42,74%         1.237           Minnesota School Boards Association         2,895         42,74%         1.237           Association Of Metropolitan School Districts         7,068         30.00%         2,120           International Falls ISD # 361         7,068         2,120         1.780           Minnesota Rural Education Association         2,375         21.99%         522           Minnesota School Boards Association	Minnesota School Boards Association		12.69%	
Mn Association Of Soil And Water Conservation Districts         1,780         5.40%         96           Howard Lake-Waverly-Winsted ISD # 2687         1,780         96           Minnesota School Boards Association         2.206         12.69%         280           Schools For Equity In Education         1,489         42.74%         636           Hubbard County         3,695         916           Hubbard SWCD         7,179         11.45%         822           Hubbbard SWCD         7,179         822           Minnesota School Boards Association Of Soil And Water Conservation Districts         2,134         5.40%         115           Hutchinson ISD # 423         115         115         115         115           Minnesota School Boards Association         4.276         12.69%         543           Schools For Equity In Education         2,895         42.74%         1.237           Intermediate District 287         7,171         1,780           Intermediate District 287         7,068         20.00%         2,120           Minnesota Rural Education Association         2,375         21.99%         522           Minnesota Rural Education Association         2,966         12.69%         376           Minnesota School Boards Association		1,561		198
Instruction         1,780         96           Howard Lake-Waverly-Winsted ISD # 2687         2,206         12,69%         280           Minnesota School Boards Association         2,206         12,69%         280           Schools For Equity In Education         1,489         42,74%         636           Hubbard County         3,695         916           Hubbbard SWCD         7,179         11.45%         822           Hubbbard SWCD         2,134         5,40%         115           Minnesota School Boards Association Districts         2,134         115           Hutchinson ISD # 423         2,134         115           Minnesota School Boards Association         4,276         12,69%         543           Schools For Equity In Education         2,895         42,74%         1,237           Minnesota School Boards Association         4,276         12,69%         543           Schools For Equity In Education         2,895         42,74%         1,237           Association Of Metropolitan School Districts         7,068         30,00%         2,120           International Falls ISD # 361         5,341         899         10,068         37,6           Minnesota Rural Education Association         2,375         21,99%				
Howard Lake-Waverly-Winsted ISD # 2687           Minnesota School Boards Association         2.206         12.69%         280           Schools For Equity In Education         1.489         42.74%         636           Hubbard County         3,695         916           Hubbbard SWCD         7,179         11.45%         822           Hubbbard SWCD         7,179         822           Minnesota School Soil And Water Conservation Districts         2,134         115           Hutchinson ISD # 423         2,134         115           Minnesota School Boards Association         4,276         12.69%         543           Schools For Equity In Education         2,895         42.74%         1.237           Association Of Metropolitan School Districts         7,068         30.00%         2,120           International Falls ISD # 361         7,068         30.00%         2,120           International Falls ISD # 361         5,341         899           Inver Grove Heights ISD # 199         5,341         899           Minnesota School Boards Association         4,894         12.69%         621           Schools For Equity In Education         3,664         42.74%         1,566           Schools For Equity In Education         3,664	Mn Association Of Soil And Water Conservation Districts		5.40%	96
Minnesota School Boards Association         2,206         12.69%         280           Schools For Equity In Education         1,489         42.74%         636           Hubbard County         3,695         916           Hubbard County         7,179         11.45%         822           Hubbbard SWCD         7,179         822           Hubbbard SWCD         7,179         822           Hutchinson ISD # 423         2,134         5.40%         115           Hutchinson ISD # 423         2,895         42.74%         1,237           Minnesota School Boards Association         2,895         42.74%         1,237           Minnesota School Boards Association         2,895         42.74%         1,237           Minnesota School Boards Association         2,895         42.74%         1,237           Association Of Metropolitan School Districts         7,068         2,120           Intermediate District 287         7,068         2,120           Minnesota Rural Education Association         2,375         21.99%         522           Minnesota School Boards Association         2,366         12.69%         376           Minnesota School Boards Association         3,664         42.74%         1,566           Schools F		1,780		96
Schools For Equity In Education         1,489         42.74%         636           Hubbard County         3,695         916           Hubbbard County         7,179         11.45%         822           Hubbbard SWCD         7,179         822           Mn Association Of Soil And Water Conservation Districts         2,134         5.40%         115           Hutchinson ISD # 423         2,134         115         115           Hutchinson ISD # 423         7,171         1,780         117           Intermediate District 287         7,171         1,780           International Falls ISD # 361         7,068         2,120           Minnesota Rural Education Association         2,375         21.99%         522           Minnesota School Boards Association         2,375         21.99%         522           Minnesota School Boards Association         2,966         12.69%         621           Schools For Equity In Education         3,664         42.74%         1,566           Schools For Equity In	•			
Hubbard County         3,695         916           Hubbbard County         Association Of Minnesota Counties         7,179         11.45%         822           Hubbbard SWCD         7,179         822         822           Hubbbard SWCD         7,179         822           Min Association Of Soil And Water Conservation Districts         2,134         5.40%         115           Hutchinson ISD # 423         2,134         115         115           Hutchinson ISD # 423         2,895         42.74%         1,237           Schools For Equity In Education         2,895         42.74%         1,237           Intermediate District 287         7,171         1,780           Minnesota Rural Education Association         2,375         21.99%         522           Minnesota Rural Education Association         2,375         21.99%         522           Minnesota School Boards Association         2,966         12.69%         376           Minnesota School Boards Association         4,894         12.69%         621           Minnesota School Boards Association         4,894         12.69%         621           Schools For Equity In Education         3,664         42.74%         1,566           Schools For Equity In Education         3,				
Hubbard County7,17911.45%822Association Of Minnesota Counties7,179822Hubbbard SWCD7,179822Mn Association Of Soil And Water Conservation Districts2,1345.40%1152,1345.40%115Hutchinson ISD # 4232,134115Hutchinson ISD For Equity In Education2,89542.74%1,2377,1711,7801,1711,780Intermediate District 2877,06830.00%2,120Association Of Metropolitan School Districts7,0682,120International Falls ISD # 361111Minnesota School Boards Association2,37521.99%522Minnesota School Boards Association2,96612.69%376Schools For Equity In Education3,66442.74%1,5668,5582,18711.45%1,108	Schools For Equity In Education	(	42.74%	
Association Of Minnesota Counties         7,179         11.45%         822           Hubbbard SWCD         7,179         822           Hubbbard SWCD         2,134         5.40%         115           Mn Association Of Soil And Water Conservation Districts         2,134         5.40%         115           Hutchinson ISD # 423         2,134         115         115           Hutchinson ISD # 423         7,171         1,269%         543           Schools For Equity In Education         2,895         42.74%         1,237           7,171         1,780         116         1,780           Intermediate District 287         7,068         30.00%         2,120           Association Of Metropolitan School Districts         7,068         30.00%         2,120           International Falls ISD # 361         7,068         2,120         12.69%         522           Minnesota Rural Education Association         2,375         21.99%         522         376           Minnesota School Boards Association         2,966         12.69%         376           Minnesota School Boards Association         3,664         42.74%         1,566           Schools For Equity In Education         3,664         42.74%         1,566 <t< td=""><td></td><td>3,695</td><td></td><td>916</td></t<>		3,695		916
Hubbbard SWCD         7,179         822           Mn Association Of Soil And Water Conservation Districts         2,134         5.40%         115           Hutchinson ISD # 423         2,134         115         115           Hutchinson ISD # 423         2,134         115           Minnesota School Boards Association         4,276         12.69%         543           Schools For Equity In Education         2,895         42.74%         1,237           Intermediate District 287         7,171         1,780           Association Of Metropolitan School Districts         7,068         2,120           International Falls ISD # 361         7,068         2,120           Minnesota Rural Education Association         2,375         21.99%         522           Minnesota School Boards Association         2,966         12.69%         376           Schools For Equity In Education         3,664         42.74%         1,566           Isanti County         8,558         2,187         1,108	•	<b>-</b> 1 <b>-</b> 0	11 450/	
Hubbbard SWCD         115           Mn Association Of Soil And Water Conservation Districts         2,134         5.40%         115           Hutchinson ISD # 423         2,134         115           Minnesota School Boards Association         4,276         12.69%         543           Schools For Equity In Education         2,895         42.74%         1,237           7,171         1,780           Intermediate District 287         7,068         30.00%         2,120           Association Of Metropolitan School Districts         7,068         30.00%         2,120           International Falls ISD # 361         7,068         2,120           Minnesota Rural Education Association         2,375         21.99%         522           Minnesota School Boards Association         2,966         12.69%         376           5,341         899         10         899         10           Inver Grove Heights ISD # 199         8,558         2,187         1,566           Schools For Equity In Education         3,664         42.74%         1,566           Schools For Equity In Education         3,664         42.74%         1,566           Schools For Equity In Education         3,664         42.74%         1,566 <td< td=""><td>Association Of Minnesota Counties</td><td></td><td>11.45%</td><td></td></td<>	Association Of Minnesota Counties		11.45%	
Mn Association Of Soil And Water Conservation Districts         2,134         5.40%         115           Hutchinson ISD # 423         2,134         115         115           Hutchinson ISD # 423         2,134         115         115           Minnesota School Boards Association         4,276         12.69%         543           Schools For Equity In Education         2,895         42.74%         1,237           Thermediate District 287         7,171         1,780           International Falls ISD # 361         7,068         30.00%         2,120           International Falls ISD # 361         899         899           Inver Grove Heights ISD # 361         899         899           Inver Grove Heights ISD # 199         5,341         899           Minnesota School Boards Association         4,894         12.69%         621           Schools For Equity In Education         4,894         12.69%         621           Schools For Equity In Education         4,894         12.69%         621           Schools For Equity In Education         3,664         42.74%         1,566           Schools For Equity In Education         3,664         42.74%         1,566           Schools For Equity In Education         9,675         11.45%		/,1/9		822
Lutchinson ISD # 423         115           Minnesota School Boards Association         4,276         12.69%         543           Schools For Equity In Education         2,895         42.74%         1,237           7,171         1,780           Intermediate District 287         7,068         30.00%         2,120           Association Of Metropolitan School Districts         7,068         30.00%         2,120           International Falls ISD # 361         7,068         2,020         376           Minnesota Rural Education Association         2,375         21.99%         522           Minnesota School Boards Association         2,966         12.69%         376           Minnesota School Boards Association         2,966         12.69%         376           Minnesota School Boards Association         2,966         12.69%         621           Schools For Equity In Education         3,664         42.74%         1,566           Schools For Equity In Education         9,675		0 10 4	5 400/	115
Hutchinson ISD # 423         Minnesota School Boards Association       4,276       12.69%       543         Schools For Equity In Education       2,895       42.74%       1,237         7,171       1,780         Intermediate District 287       7,068       30.00%       2,120         Association Of Metropolitan School Districts       7,068       30.00%       2,120         International Falls ISD # 361       7,068       2,120         Minnesota Rural Education Association       2,375       21.99%       522         Minnesota School Boards Association       2,966       12.69%       376         Minnesota School Boards Association       2,966       12.69%       326         Minnesota School Boards Association       2,966       12.69%       621         Schools For Equity In Education       3,664       42.74%       1,566         Schools For Equity In Education       3,664       42.74%       1,566         Isanti County       X       X       X       1,108	Min Association Of Soil And Water Conservation Districts		5.40%	115
Minnesota School Boards Association       4,276       12.69%       543         Schools For Equity In Education       2,895       42.74%       1,237         7,171       1,780         Intermediate District 287       7,068       30.00%       2,120         Association Of Metropolitan School Districts       7,068       30.00%       2,120         International Falls ISD # 361       7,068       2,375       21.99%       522         Minnesota Rural Education Association       2,375       21.99%       522         Minnesota School Boards Association       2,966       12.69%       376         5,341       899         Inver Grove Heights ISD # 199       4,894       12.69%       621         Schools For Equity In Education       3,664       42.74%       1,566         8,558       2,187         Isanti County       4,896       11.45%       1,108	Hutchingon ISD # 422	2,134		115
Schools For Equity In Education         2,895         42.74%         1,237           7,171         1,780           Intermediate District 287           7,068         30.00%         2,120           7,068         30.00%         2,120           International Falls ISD # 361           Minnesota Rural Education Association         2,375         21.99%         522           Minnesota School Boards Association         2,966         12.69%         376           Schools For Equity In Education           Minnesota School Boards Association         4,894         12.69%         621           Schools For Equity In Education         3,664         42.74%         1,566           Schools For Equity In Education           3,664         42.74%         1,566           Schools For Equity In Education           3,664         42.74%           Association Of Minnesota Counties		1 276	12 600/	512
Intermediate District 287         7,171         1,780           Association Of Metropolitan School Districts         7,068         30.00%         2,120           7,068         30.00%         2,120         7,068         2,120           International Falls ISD # 361         7,068         2,375         21.99%         522           Minnesota Rural Education Association         2,375         21.99%         522           Minnesota School Boards Association         2,966         12.69%         376           Schools For Equity In Education         4,894         12.69%         621           Schools For Equity In Education         3,664         42.74%         1,566           8,558         2,187           Isanti County         4         4         4.89%         1.45%				
Intermediate District 287         7,068         30.00%         2,120           Association Of Metropolitan School Districts         7,068         2,120           International Falls ISD # 361         7,068         2,120           Minnesota Rural Education Association         2,375         21.99%         522           Minnesota School Boards Association         2,966         12.69%         376           Inver Grove Heights ISD # 199         5,341         899           Minnesota School Boards Association         4,894         12.69%         621           Schools For Equity In Education         3,664         42.74%         1,566           8,558         2,187         1         1           Isanti County         Association Of Minnesota Counties         9,675         11.45%         1,108	Schools For Equity III Education		42.7470	
Association Of Metropolitan School Districts         7,068         30.00%         2,120           7,068         2,068         2,120           International Falls ISD # 361         2,375         21.99%         522           Minnesota Rural Education Association         2,375         21.99%         522           Minnesota School Boards Association         2,966         12.69%         376           Inver Grove Heights ISD # 199         5,341         899           Minnesota School Boards Association         4,894         12.69%         621           Schools For Equity In Education         3,664         42.74%         1,566           8,558         2,187         1.45%         1,108	Intermediate District 287	7,171		1,700
International Falls ISD # 361       7,068       2,120         Minnesota Rural Education Association       2,375       21.99%       522         Minnesota School Boards Association       2,966       12.69%       376         State       5,341       899         Inver Grove Heights ISD # 199       5,364       42.74%       1,566         Schools For Equity In Education       3,664       42.74%       1,566         Isanti County       8,558       2,187         Association Of Minnesota Counties       9,675       11.45%       1,108		7.068	30.00%	2 120
International Falls ISD # 361         Minnesota Rural Education Association       2,375       21.99%       522         Minnesota School Boards Association       2,966       12.69%       376         S,341       899         Inver Grove Heights ISD # 199         Minnesota School Boards Association       4,894       12.69%       621         Schools For Equity In Education       3,664       42.74%       1,566         Isanti County         Association Of Minnesota Counties       9,675       11.45%       1,108	Association of Metropolitan School Districts		50.0070	
Minnesota Rural Education Association       2,375       21.99%       522         Minnesota School Boards Association       2,966       12.69%       376         5,341       899         Inver Grove Heights ISD # 199           Minnesota School Boards Association       4,894       12.69%       621         Schools For Equity In Education       3,664       42.74%       1,566         Isanti County       8,558       2,187         Association Of Minnesota Counties       9,675       11.45%       1,108	International Falls ISD # 361	7,000		2,120
Minnesota School Boards Association       2,966       12.69%       376         Stanti County       5,341       899         Isanti County       3,664       42.74%       1,566         9,675       11.45%       1,108		2 375	21 99%	522
5,341         899           Inver Grove Heights ISD # 199				
Inver Grove Heights ISD # 199         4,894         12.69%         621           Minnesota School Boards Association         3,664         42.74%         1,566           Schools For Equity In Education         3,664         42.74%         1,566           Isanti County         8,558         2,187           Association Of Minnesota Counties         9,675         11.45%         1,108	Winnesour School Bourds Association		12.0770	
Minnesota School Boards Association       4,894       12.69%       621         Schools For Equity In Education       3,664       42.74%       1,566         8,558       2,187         Isanti County       9,675       11.45%       1,108	Inver Grove Heights ISD # 199	- ,		••••
Schools For Equity In Education         3,664         42.74%         1,566           8,558         2,187           Isanti County         9,675         11.45%         1,108		4 894	12 69%	621
Isanti County         8,558         2,187           Association Of Minnesota Counties         9,675         11.45%         1,108				
Isanti CountyAssociation Of Minnesota Counties9,67511.45%1,108			· · · · · ·	
Association Of Minnesota Counties 9,675 11.45% 1,108	Isanti County	,		~
	-	9,675	<u>11</u> .45%	<u>1,108</u>

Name of Entity Association Name	Total Dues Paid	Proportion of Dues Used for Lobbying	Total Dues Used for Lobbying
Isanti SWCD			18
Mn Association Of Soil And Water Conservation Districts	1,966	5.40%	106
	1,966		106
Isle ISD # 473			
Minnesota School Boards Association	1,638	12.69%	208
	1,638		208
Itasca County	2 400	02 220/	2 000
Arrowhead Counties Association	2,400	83.33%	2,000
Association Of Minnesota Counties Minnesota Counties Utility Coalition	12,557 5,216	11.45% 100.00%	1,438 5,216
Minnesota Counties Othery Coantion Minnesota Rural Counties Caucus	2,000	50.00%	1,000
Winnesota Kurai Counties Caucus	22,173	30.0070	9,654
Itasca SWCD	22,170		,,,,,,,,,,,,,,,,,,,,,,,,,,,,,,,,,,,,,,,
Mn Association Of Soil And Water Conservation Districts	2,180	5.40%	118
	2,180	0.10/0	118
Ivanhoe ISD # 403	)		
Minnesota Rural Education Association	1,311	21.99%	288
Minnesota School Boards Association	1,192	12.69%	151
	2,503		440
Jackson County			
Association Of Minnesota Counties	5,704	11.45%	653
	5,704		653
Jackson County Central ISD # 2895			
Minnesota Rural Education Association	2,375	21.99%	522
Minnesota School Boards Association	2,719	12.69%	345
	5,094		867
Jackson SWCD	1 0 0 0		100
Mn Association Of Soil And Water Conservation Districts	1,890	5.40%	102
	1,890		102
Janesville-Waldorf-Pemberton ISD # 2835	1 5 4 2	10 (00)	22.4
Minnesota School Boards Association	1,762	12.69%	224
L. D' W A what I D' A ' A	1,762		224
Joe River Watershed District	2(2		00
Minnesota Association Of Watershed Districts	<u>363</u> <b>363</b>	22.60%	<u>82</u> 82
Jordan ISD # 717	505		02
Minnesota School Boards Association	2,576	12.69%	227
Willinesota School Doards Association	2,576	12.09/0	<u>327</u> <b>327</b>
Kanabec County	2,570		521
Association Of Minnesota Counties	5,615	11.45%	643
	5,615	11.7.7.0	<u> </u>
Kanabec SWCD	5,015		
Mn Association Of Soil And Water Conservation Districts	500	5.40%	27 27
	200	2.10/0	<u> </u>

		Proportion	
Name of Entity	Total	of Dues	Total Dues
Association Name	Dues Paid	Used for Lobbying	Used for Lobbying
Kanaranzi-Little Rock Watershed District		v c	i c
Minnesota Association Of Watershed Districts	1,297	22.60%	293 <b>293</b>
	1,297		293
Kandiyohi County			
Association Of Minnesota Counties	12,024	11.45%	<u>1,377</u> <b>1,377</b>
	12,024		1,377
Kandiyohi SWCD	2 100	5 400/	110
Mn Association Of Soil And Water Conservation Districts	<u>2,180</u> <b>2,180</b>	5.40%	<u>118</u> <b>118</b>
Kasson-Mantorville ISD # 204	2,100		110
Minnesota Rural Education Association	2,375	21.99%	522
Minnesota School Boards Association	3,050	12.69%	387
	5,425	12.0770	<u> </u>
Kelliher ISD # 36	-) -		
Minnesota Rural Education Association	391	21.99%	86
Minnesota School Boards Association	1,255	12.69%	159
	1,646		245
Kenyon-Wanamingo ISD # 2172			
Minnesota Rural Education Association	2,171	21.99%	477
Minnesota School Boards Association	2,298	12.69%	292
Kerkhoven-Murdock-Sunburg ISD # 775	4,469		769
Minnesota Rural Education Association	1 754	21.99%	386
Minnesota Kurai Education Association Minnesota School Boards Association	1,754 1,820	12.69%	231
Willinesota School Boards Association	3,574	12.0770	<u> </u>
Kimball ISD # 739	0,071		017
Minnesota School Boards Association	2,166	12.69%	275
	2,166	12.0770	275
Kingsland ISD # 2137	,		
Minnesota Rural Education Association	2,104	21.99%	463
Minnesota School Boards Association	2,265	12.69%	287
	4,369		750
Kittson Central ISD # 2171			
Minnesota Rural Education Association	1,523	21.99%	335
Minnesota School Boards Association	1,538	12.69%	195
	3,061		530
Kittson County	2 (77	11 450/	421
Association Of Minnesota Counties Minnesota Rural Counties Caucus	3,677 2,000	11.45% 50.00%	421 1,000
Mininesota Rurai Counties Caucus	<u> </u>	30.0070	1,000
Kittson SWCD			
Mn Association Of Soil And Water Conservation Districts	1,780	5.40%	96
	1,780		96

	Proportion		
	Total	of Dues	<b>Total Dues</b>
Name of Entity	Dues	Used for	Used for
Association Name	Paid	Lobbying	Lobbying
Koochiching County			
Arrowhead Counties Association	2,400	83.33%	2,000
Association Of Minnesota Counties	5,633	11.45%	645
Highway 53 Task Force	2,000	100.00%	2,000
	10,033		4,645
Koochiching SWCD			
Mn Association Of Soil And Water Conservation Districts	1,780	5.40%	96
	1,780		96
La Crescent-Hokah ISD # 300	,		
Minnesota School Boards Association	3,017	12.69%	383
Schools For Equity In Education	1,664	42.74%	711
	4,681	, ., .	1,094
Lac Qui Parle County	-,		_,
Association Of Minnesota Counties	4,301	11.45%	492
Association of Minnesota Countres	4,301	11.1070	492
Lac Qui Parle SWCD	1,001		
Mn Association Of Soil And Water Conservation Districts	1,780	5.40%	96
will Association of Son And Water Conservation Districts	1,780	5.4070	<u> </u>
Lac Qui Parle Valley ISD # 2853	1,700		70
Minnesota Rural Education Association	2 275	21.99%	522
	2,375 2,537	12.69%	322 322
Minnesota School Boards Association	4,912	12.0970	<u> </u>
Lac Qui Parle-Yellow Bank Watershed District	4,912		044
-	2 000		450
Minnesota Association Of Watershed Districts	2,000	22.60%	<u>452</u> <b>452</b>
Lake Benton ISD # 404	2,000		452
	1.000	21.000/	265
Minnesota Rural Education Association	1,206	21.99%	265
Minnesota School Boards Association	1,194	12.69%	152
	2,400		417
Lake City ISD # 813			
Minnesota Rural Education Association	2,375	21.99%	522
Minnesota School Boards Association	2,851	12.69%	362
	5,226		884
Lake County			
Arrowhead Counties Association	2,400	83.33%	2,000
Association Of Minnesota Counties	4,879	11.45%	559
Minnesota Rural Counties Caucus	2,000	50.00%	1,000
	9,279		3,559
Lake Crystal-Wellcome Memorial ISD # 2071			
Minnesota Rural Education Association	2,204	21.99%	485
Minnesota School Boards Association	2,316	12.69%	294
	4,520		779

Name of Entity Association Name	Total Dues	Proportion of Dues Used for	Total Dues Used for
	Paid	Lobbying	Lobbying
Lake Minnetonka Conservation District			100
League Of Minnesota Cities	1,074	10.05%	108
	1,074		108
Lake of the Woods County	2 105	11 450/	256
Association Of Minnesota Counties Minnesota Rural Counties Caucus	3,105 2,000	11.45% 50.00%	356 1,000
Winnesota Kurai Counties Caucus	<u> </u>	30.00%	1,000
Lake of the Woods ISD # 390	5,105		1,550
Minnesota Rural Education Association	1,886	21.99%	415
Minnesota School Boards Association	2,039	12.69%	259
Williesota School Boards Association	3,925	12.0770	673
Lake Park-Audubon ISD # 2889	-,		0.10
Minnesota Rural Education Association	1,795	21.99%	395
Minnesota School Boards Association	1,844	12.69%	234
	3,639		629
Lake Pulaski Improvement Dist.	,		
League Of Minnesota Cities	1,074	10.05%	108
	1,074		108
Lake Superior ISD # 381	,		
Consortium For Legislation For Lake Superior Schools	2,441	50.30%	1,228
Minnesota School Boards Association	3,403	12.69%	432
Range Association Of Municipalities And Schools	1,750	24.00%	420
Schools For Equity In Education	1,767	42.74%	755
	9,361		2,835
Lake SWCD			
Mn Association Of Soil And Water Conservation Districts	1,780	5.40%	96
	1,780		96
Lakeview ISD # 2167			
Minnesota Rural Education Association	1,618	21.99%	356
Minnesota School Boards Association	1,710	12.69%	217
	3,328		573
Lakeville ISD # 194			0.66
Minnesota School Boards Association	7,609	12.69%	966
Schools For Equity In Education	7,903	42.74%	3,378
	15,512		4,343
Lancaster ISD # 356	1 000	<b>21</b> 000/	071
Minnesota Rural Education Association	1,233	21.99%	271
Minnesota School Boards Association	1,176	12.69%	<u>149</u> <b>420</b>
Lanesboro ISD # 229	2,409		420
	1 /10	12 (00/	100
Minnesota School Boards Association	<u>1,419</u> <b>1,419</b>	12.69%	<u>180</u> <b>180</b>
Laporte ISD # 306	1,419		100
	1 2 2 0	21 000/	204
Minnesota Rural Education Association	1,338	21.99%	294

		Proportion	
Name of Entity	Total	of Dues	Total Dues
Association Name	Dues Paid	Used for	Used for
			Lobbying
Minnesota School Boards Association	1,419	12.69%	<u>180</u> <b>474</b>
Le Center ISD # 392	2,757		4/4
Minnesota School Boards Association	1,986	12.69%	252
Winnesota School Doards Association	1,986	12.0770	252
Le Sueur County	_,		
Association Of Minnesota Counties	8,903	11.45%	1,019
	8,903		1,019
Le Sueur SWCD			
Mn Association Of Soil And Water Conservation Districts	2,092	5.40%	113
	2,092		113
Le Sueur-Henderson ISD # 2397			
Minnesota School Boards Association	2,773	12.69%	<u>352</u> <b>352</b>
Lawar Octoon Jan ISD # 400	2,773		352
Leroy-Ostrander ISD # 499 Minnesota Rural Education Association	1 1 20	21 000/	314
Minnesota Kurai Education Association Minnesota School Boards Association	1,428 1,445	21.99% 12.69%	183
Winnesota School Boards Association	2,873	12.0770	<u>497</u>
Lester Prairie ISD # 424	_,		., .
Minnesota School Boards Association	1,651	12.69%	210
Schools For Equity In Education	1,388	42.74%	593
	3,039		803
Lewiston-Altura ISD # 857			
Minnesota Rural Education Association	1,917	21.99%	422
Minnesota School Boards Association	2,061	12.69%	262
Lincoln County	3,978		683
Association Of Minnesota Counties	3,733	11.45%	127
Association Of Minnesota Counties	<u> </u>	11.4370	427
Lincoln Pipestone Water Dist.	0,700		127
League Of Minnesota Cities	1,074	10.05%	108
	1,074	10.0070	108
Lincoln SWCD	,		
Mn Association Of Soil And Water Conservation Districts	1,780	5.40%	96
	1,780		96
Litchfield ISD # 465			
Minnesota School Boards Association	3,380	12.69%	429
Schools For Equity In Education	1,981	42.74%	847
Little Falls ISD # 482	5,361		1,276
Minnesota Rural Education Association	2,375	21.99%	522
Minnesota School Boards Association	4,546	12.69%	577
	6,921		1,099

		Proportion	
Name of Entity	Total Dues	of Dues	Total Dues
Association Name	Paid	Used for Lobbying	Used for Lobbying
Littlefork-Big Falls ISD # 362			
Minnesota School Boards Association	1,338	12.69%	170
	1,338		170
Long Prairie-Grey Eagle ISD # 2753	0.075	21.000/	500
Minnesota Rural Education Association Minnesota School Boards Association	2,375 2,704	21.99% 12.69%	522 343
Miniesota School Boards Association	<u> </u>	12.0970	865
Lower Minnesota River Watershed District	2,012		
Minnesota Association Of Watershed Districts	2,000	22.60%	452
	2,000		452
Luverne-Magnolia ISD # 2184			
Minnesota Rural Education Association	2,375	21.99%	522
Minnesota School Boards Association	<u>2,699</u> <b>5,074</b>	12.69%	<u>343</u> <b>865</b>
Lyle ISD # 497	5,074		005
Minnesota School Boards Association	1,208	12.69%	153
Williesota School Dould's Association	1,208	12.0770	153
Lynd ISD # 415	,		
Minnesota School Boards Association	969	12.69%	123
	969		123
Lyon County			
Association Of Minnesota Counties	8,720	11.45%	998
Lyon SWCD	8,720		998
Mn Association Of Soil And Water Conservation Districts	2,180	5.40%	118
With Association of Son And Water Conservation Districts	2,180	5.4070	118
M.A.C.C.R.A.Y ISD # 2180	)		_
Minnesota School Boards Association	2,231	12.69%	283
	2,231		283
Mabel-Canton ISD # 238			
Minnesota Rural Education Association	1,440	21.99%	317
Minnesota School Boards Association	<u>1,452</u> <b>2,892</b>	12.69%	<u>184</u> <b>501</b>
Madelia ISD # 837	2,072		301
Minnesota School Boards Association	1,712	12.69%	217
	1,712	12.00000	<u>217</u> <b>217</b>
Mahnomen County			
Association Of Minnesota Counties	3,138	11.45%	359
Minnesota Rural Counties Caucus	2,000	50.00%	1,000
Mahaanaa ISD # 422	5,138		1,359
Mahnomen ISD # 432 Minnesota Rural Education Association	1,907	21.99%	419
Minnesota School Boards Association	2,027	12.69%	257
	3,934	14.0770	677
	- ,		

Name of Entity Association Name	Total Dues Paid	Proportion of Dues Used for Lobbying	Total Dues Used for Lobbying
Mahnomen SWCD	1 alu	Lobbying	LUDDying
Mn Association Of Soil And Water Conservation Districts	1,780	5.40%	96
Mil Association of Son And Water Conservation Districts	1,780	5.1070	96
Mahtomedi ISD # 832	)		
Association Of Metropolitan School Districts	7,395	30.00%	2,219
Minnesota School Boards Association	4,245	12.69%	539
	11,640		2,757
Mankato ISD # 77			
Minnesota School Boards Association	6,697	12.69%	850
	6,697		850
Maple Lake ISD # 881	2 0 2 2	<b>0</b> 1 000/	447
Minnesota Rural Education Association	2,033	21.99%	447
Minnesota School Boards Association Schools For Equity In Education	2,172 1,483	12.69% 42.74%	276 634
Schools For Equity III Education	5,688	42.7470	1,357
Maple River ISD # 2135	5,000		1,007
Minnesota Rural Education Association	2,375	21.99%	522
Minnesota School Boards Association	2,589	12.69%	329
	4,964		851
Marshall County			
Association Of Minnesota Counties	4,824	11.45%	552
Minnesota Rural Counties Caucus	2,000	50.00%	1,000
	6,824		1,552
Marshall County Central ISD # 441			• • -
Minnesota Rural Education Association	1,394	21.99%	307
Minnesota School Boards Association	1,420	12.69%	<u>180</u> <b>487</b>
Marshall ISD # 413	2,814		487
	2 275	21.99%	522
Minnesota Rural Education Association Minnesota School Boards Association	2,375 3,655	12.69%	322 464
Winnesota School Doards Association	6,030	12.0770	<u> </u>
Marshall SWCD	0,000		200
Mn Association Of Soil And Water Conservation Districts	1,780	5.40%	96
	1,780	0.1070	96
Marshall-Beltrami SWCD	)		
Mn Association Of Soil And Water Conservation Districts	1,780	5.40%	96
	1,780		96
Martin County			
Association Of Minnesota Counties	8,533	11.45%	977
Minnesota Counties Utility Coalition	1,012	100.00%	1,012
	9,545		1,989
Martin County West ISD # 2448			
Minnesota Rural Education Association	2,120	21.99%	466

Name of Entity	Total	Proportion of Dues	<b>Total Dues</b>
Association Name	Dues Paid	Used for Lobbying	Used for Lobbying
Minnesota School Boards Association	2,271	12.69%	288
	4,391		754
Martin SWCD	• 100		110
Mn Association Of Soil And Water Conservation Districts	<u>2,180</u> <b>2,180</b>	5.40%	<u>118</u> <b>118</b>
Mc Gregor ISD # 4	2,180		118
Consortium For Legislation For Lake Superior Schools	1,151	50.30%	579
Minnesota School Boards Association	1,654	12.69%	210
Schools For Equity In Education	1,164	42.74%	497
	3,969		1,286
Mc Leod County Association Of Minnesota Counties	10,687	11.45%	1,224
Minnesota Rural Counties Caucus	2,000	50.00%	1,224
Winnesota Kurai Countes Caucus	12,687	50.0070	2,224
Mc Leod SWCD			
Mn Association Of Soil And Water Conservation Districts	2,180	5.40%	118
Mc Leod West ISD # 2887	2,180		118
Minnesota Rural Education Association	1,617	21.99%	356
Minnesota School Boards Association	1,659	12.69%	211
McDavitt Township	3,276		566
Range Association Of Municipalities And Schools	350	24.00%	84
Range Association of Municipanties And Schools	350	24.0070	84
Medford ISD # 763			
Minnesota Rural Education Association	1,586	21.99%	349
Minnesota School Boards Association	1,653	12.69%	210
	3,239		559
Meeker County	7.050	11 450/	010
Association Of Minnesota Counties	7,950 <b>7,950</b>	11.45%	<u>910</u> 910
Meeker SWCD	7,750		710
Mn Association Of Soil And Water Conservation Districts	1,875	5.40%	101
	1,875	011070	101
Melrose ISD # 740			
Minnesota School Boards Association	2,886	12.69%	366
Schools For Equity In Education	1,640	42.74%	701
Menahga ISD # 821	4,526		1,067
Minnesota Rural Education Association	1,820	21.99%	400
Minnesota School Boards Association	1,900	12.69%	241
Mesabi East ISD # 2711	3,720		641
Minnesota School Boards Association	2,566	12.69%	326

		Proportion	
Name of Entity	Total	of Dues	<b>Total Dues</b>
Association Name	Dues	Used for	Used for
Association Name	Paid	Lobbying	Lobbying
Range Association Of Municipalities And Schools	1,500	24.00%	360
	4,066		686
Metropolitan Mosquito Control Dist.	1.074	10.050/	100
League Of Minnesota Cities	<u>1,074</u> <b>1,074</b>	10.05%	<u>108</u> <b>108</b>
Metropolitan Radio Board	1,074		100
League Of Minnesota Cities	1,074	10.05%	108
	1,074	10.0070	108
Middle River-Snake River Watershed District	,		
Minnesota Association Of Watershed Districts	2,000	22.60%	452
	2,000		452
Mid-Minnesota Development Cmsn			
League Of Minnesota Cities	1,074	10.05%	108
	1,074		108
Milaca ISD # 912	2 1 1 7	10 (00)	206
Minnesota School Boards Association	3,117	12.69%	<u> </u>
Mille Lacs County	3,117		390
Association Of Minnesota Counties	7,494	11.45%	858
Minnesota Rural Counties Caucus	2,000	50.00%	1,000
	9,494	20.0070	1,858
Mille Lacs SWCD	,		,
Mn Association Of Soil And Water Conservation Districts	1,780	5.40%	<u>96</u> <b>96</b>
	1,780		96
Milroy ISD # 635			
Minnesota Rural Education Association	1,190	21.99%	262
Minnesota School Boards Association	1,015	12.69%	129
Minneapolis ISD # 1S	2,205		390
Association Of Metropolitan School Districts	6,258	30.00%	1,877
Minnesota School Boards Association	9,664	12.69%	1,226
Winnesom School Bourds Absociation	15,922	12.0770	3,104
Minnehaha Creek Watershed District	,		,
Minnesota Association Of Watershed Districts	2,000	22.60%	452
	2,000		452
Minneota ISD # 414			
Minnesota Rural Education Association	1,581	21.99%	348
Minnesota School Boards Association	1,651	12.69%	210
Minnetonka ISD # 276	3,232		557
Association Of Metropolitan School Districts	10,243	30.00%	3,073
Minnesota School Boards Association	6,966	30.00% 12.69%	5,075 884
West Suburban School District Association	16,115	100.00%	16,115
	33,324	- · · *	20,072
	,		<i>,</i>

		Proportion	
Name of Entity	Total	of Dues	<b>Total Dues</b>
Association Name	Dues	Used for	Used for
	Paid	Lobbying	Lobbying
Minnewaska ISD # 2149	0.055	<b>21</b> 000/	500
Minnesota Rural Education Association	2,375	21.99%	522
Minnesota School Boards Association	<u>3,041</u> <b>5,416</b>	12.69%	<u>386</u> <b>908</b>
Montevideo ISD # 129	3,410		900
Minnesota Rural Education Association	2,375	21.99%	522
Minnesota School Boards Association	3,011	12.69%	382
	5,386	12.0770	904
Montgomery-Lonsdale ISD # 394	,		
Minnesota School Boards Association	2,386	12.69%	303
	2,386		303
Monticello ISD # 882			
Minnesota School Boards Association	4,673	12.69%	593
	4,673		593
Moorhead ISD # 152	5 0 2 4	10 (00)	==>
Minnesota School Boards Association	<u>5,934</u> <b>5,934</b>	12.69%	753 753
Moose Lake ISD # 97	5,934		/53
Minnesota School Boards Association	1,984	12.69%	252
Schools For Equity In Education	1,984	42.74%	521
Schools I of Equity in Education	3,204	42.7470	773
Moose Lake-Windemer SSD	-,		
League Of Minnesota Cities	1,074	10.05%	108
	1,074		108
Mora ISD # 332			
Minnesota School Boards Association	3,322	12.69%	422
Schools For Equity In Education	1,943	42.74%	830
	5,265		1,252
Morris ISD # 769	0.177	21.000/	470
Minnesota Rural Education Association	2,177 2,384	21.99% 12.69%	479 303
Minnesota School Boards Association	4,561	12.0970	<u> </u>
Morrison County	4,501		/01
Association Of Minnesota Counties	9,758	11.45%	1,117
	9,758	11.10/0	1,117
Morrison SWCD	,		,
Mn Association Of Soil And Water Conservation Districts	2,061	5.40%	111
	2,061		111
Mounds View ISD # 621			
Association Of Metropolitan School Districts	12,490	30.00%	3,747
Minnesota School Boards Association	8,294	12.69%	1,053
Mountain Iron Dubl ISD # 712	20,784		4,800
Mountain Iron-Buhl ISD # 712 Minnegata School Deards Association	1 776	12 600/	210
Minnesota School Boards Association	1,726	12.69%	219

		Proportion	
	Total	of Dues	<b>Total Dues</b>
Name of Entity	Dues	Used for	Used for
Association Name	Paid	Lobbying	Lobbying
Range Association Of Municipalities And Schools	1,250	24.00%	300
	2,976		519
Mountain Lake ISD # 173			
Minnesota School Boards Association	1,625	12.69%	206
	1,625		206
Mower County			
Association Of Minnesota Counties	11,045	11.45%	1,265
Manage SWCD	11,045		1,265
Mower SWCD	2 1 9 0	5 400/	110
Mn Association Of Soil And Water Conservation Districts	<u>2,180</u> <b>2,180</b>	5.40%	<u>118</u> <b>118</b>
Murray County	2,100		110
Association Of Minnesota Counties	4,993	11.45%	572
Association of Anniesota Countes	4,993	11.1070	572 572
Murray County Central ISD # 2169	,		
Minnesota Rural Education Association	1,975	21.99%	434
Minnesota School Boards Association	2,120	12.69%	269
	4,095		703
Murray SWCD			
Mn Association Of Soil And Water Conservation Districts	1,780	5.40%	<u>96</u> <b>96</b>
	1,780		96
N.R.H.E.G. ISD # 2168	2 2 2 0	10 (00)	200
Minnesota School Boards Association	2,330	12.69%	<u> </u>
Nashwauk Township	2,330		290
League Of Minnesota Cities	598	10.05%	60
League Of Millinesota Cities	<u> </u>	10.0370	<u>60</u> 60
Nashwauk-Keewatin ISD # 319	570		00
Minnesota School Boards Association	1,857	12.69%	236
Range Association Of Municipalities And Schools	1,250	24.00%	300
	3,107		536
Nett Lake ISD # 707			
Minnesota School Boards Association	911	12.69%	116
	911		116
Nevis ISD # 308			
Minnesota School Boards Association	1,645	12.69%	209
	1,645		209
New London-Spicer ISD # 345	2 1 5 0	10 (00/	400
Minnesota School Boards Association	3,150	12.69%	400
Schools For Equity In Education	<u>1,761</u> <b>4,911</b>	42.74%	753 1,152
	4,711		1,132

Name of Entity	Total Dues	Proportion of Dues Used for	Total Dues Used for
Association Name	Paid		Lobbying
New Prague ISD # 721			
Minnesota School Boards Association	3,751	12.69%	476 <b>476</b>
	3,751		476
New Scandia Township			
League Of Minnesota Cities	2,652	10.05%	267
	2,652		267
New Ulm ISD # 88	2 975	12 (00/	402
Minnesota School Boards Association	<u>3,875</u> <b>3,875</b>	12.69%	<u>492</u> <b>492</b>
New York Mills ISD # 553	3,073		472
Minnesota Rural Education Association	1,858	21.99%	409
Minnesota School Boards Association	1,961	12.69%	249
	3,819	12.0370	657
Nicollet County	,		
Association Of Minnesota Counties	9,757	11.45%	1,117
Highway 14 Partnership	1,000	54.80%	548
	10,757		1,665
Nicollet ISD # 507	1 100	• • • • • • • •	210
Minnesota Rural Education Association	1,409	21.99%	310
Minnesota School Boards Association	<u>1,393</u> <b>2,802</b>	12.69%	<u>177</u> <b>487</b>
Nicollett SWCD	2,002		40/
Mn Association Of Soil And Water Conservation Districts	2,180	5.40%	118
Will Association of Son And Water Conservation Districts	2,180	5.4070	118
Nine Mile Creek Watershed District			
Minnesota Association Of Watershed Districts	2,000	22.60%	452
	2,000		452
Nobles County			
Association Of Minnesota Counties	7,590	11.45%	869
	7,590		869
Nobles SWCD			
Mn Association Of Soil And Water Conservation Districts	2,147	5.40%	116
Namman County	2,147		116
Norman County	4 1 2 2	11.45%	472
Association Of Minnesota Counties	<u>4,122</u> <b>4,122</b>	11.4370	472 472
Norman County East ISD # 2215	7,122		472
Minnesota Rural Education Association	1,453	21.99%	320
Minnesota School Boards Association	1,482	12.69%	188
	2,935	-	508
Norman County West ISD # 2527			
Minnesota Rural Education Association	1,423	21.99%	313
Minnesota School Boards Association	1,438	12.69%	182
	2,861		495

Name of Entity Association Name	Total Dues Paid	Proportion of Dues Used for Lobbying	Total Dues Used for Lobbying
Norman SWCD			
Mn Association Of Soil And Water Conservation Districts	1,780	5.40%	96
	1,780		96
North Branch ISD # 138	4 505	10 (00/	<b>500</b>
Minnesota School Boards Association Schools For Equity In Education	4,585 3,214	12.69% 42.74%	582 1,374
Schools for Equity in Education	7,799	42.7470	1,974
North Fork Crow River Watershed District			
League Of Minnesota Cities	1,074	10.05%	108
Minnesota Association Of Watershed Districts	1,440	22.60%	325
	2,514		433
North St. Paul-Maplewood-Oakdale ISD # 622	10 417	20.000/	2 725
Association Of Metropolitan School Districts Minnesota School Boards Association	12,417 8,216	30.00% 12.69%	3,725 1,043
winnesota Senoor Doards Association	20,633	12.0770	4,768
Northfield ISD # 659	- )		)
Minnesota School Boards Association	4,693	12.69%	596
Schools For Equity In Education	3,310	42.74%	1,415
	8,003		2,010
Northland Community ISD # 118 Minnesota Rural Education Association	1 672	21 000/	260
Minnesota Kural Education Association Minnesota School Boards Association	1,673 1,759	21.99% 12.69%	368 223
	3,432	12.0770	<u> </u>
Ogilvie ISD # 333	2		
Minnesota School Boards Association	1,949	12.69%	247
Schools For Equity In Education	1,442	42.74%	616
Okabena-Ocheda Watershed District	3,391		864
Minnesota Association Of Watershed Districts	1,382	22.60%	312
Winnesota Association Of Watershed Districts	1,382	22.0070	<u> </u>
Oklee ISD # 627	1,002		012
Minnesota School Boards Association	1,177	12.69%	149
	1,177		149
Olmsted County			
Association Of Minnesota Counties	21,243	11.45%	2,432
Highway 14 Partnership Matropolitan Inter County Association	500	54.80%	274 10,125
Metropolitan Inter-County Association	<u>30,682</u> <b>52,425</b>	33.00%	<u>10,123</u> <b>12,831</b>
Onamia ISD # 480	02,120		12,001
Minnesota School Boards Association	2,042	12.69%	259
	2,042		259
Orono ISD # 278			
Association Of Metropolitan School Districts	7,001	30.00%	2,100

	Total	Proportion of Dues	Total Dues
Name of Entity	Dues	Used for	Used for
Association Name	Paid		Lobbying
Minnesota School Boards Association	3,824	12.69%	485
	10,825		2,586
Ortonville ISD # 62			
Minnesota Rural Education Association	1,681	21.99%	370
Minnesota School Boards Association	<u>1,805</u> <b>3,486</b>	12.69%	229 <b>599</b>
Osakis ISD # 213	3,400		399
Minnesota School Boards Association	1,788	12.69%	227
Winnesota School Boards Association	1,788	12.0770	227
Osseo ISD # 279	1,700		;
Association Of Metropolitan School Districts	18,355	30.00%	5,507
Minnesota School Boards Association	9,664	12.69%	1,226
Schools For Equity In Education	11,101	42.74%	4,744
	39,120		11,477
Ottertail County			
Association Of Minnesota Counties	14,587	11.45%	1,670
Minnesota Counties Utility Coalition	1,084	100.00%	1,084
Minnesota Rural Counties Caucus	2,000	50.00%	1,000
Ottertail East SWCD	17,671		3,754
Mn Association Of Soil And Water Conservation Districts	2 1 9 0	5.40%	110
Mil Association Of Son And water Conservation Districts	<u>2,180</u> <b>2,180</b>	5.40%	<u>118</u> <b>118</b>
Ottertail West SWCD	2,100		110
Mn Association Of Soil And Water Conservation Districts	2,180	5.40%	118
	2,180	••••	118
Owatonna ISD # 761	,		
Minnesota School Boards Association	5,507	12.69%	699
Schools For Equity In Education	4,482	42.74%	1,916
	9,989		2,614
Park Rapids ISD # 309			
Minnesota School Boards Association	3,237	12.69%	411
	3,237		411
Parkers Prairie ISD # 547	1 7 1 7	01.000/	270
Minnesota Rural Education Association	1,717	21.99%	378
Minnesota School Boards Association	<u>1,785</u> <b>3,502</b>	12.69%	<u>227</u> 604
Paynesville ISD # 741	5,502		004
Minnesota School Boards Association	2,585	12.69%	328
Schools For Equity In Education	1,571	42.74%	671
	4,156		999
Pelican Rapids ISD # 548	<i>^</i>		
Minnesota Rural Education Association	2,375	21.99%	522
Minnesota School Boards Association	2,635	12.69%	334
	5,010		857

Name of Entity Association Name	Total Dues Paid	Proportion of Dues Used for Lobbying	Total Dues Used for Lobbying
Pelican River Watershed District	1 aru	LUDDying	Lobbying
League Of Minnesota Cities	1,074	10.05%	108
Minnesota Association Of Watershed Districts	2,000	22.60%	452
Winnesota Association Of Watershed Districts	3,074	22.0070	560
Pennington County	0,071		500
Association Of Minnesota Counties	4,987	11.45%	571
Minnesota Rural Counties Caucus	2,000	50.00%	1,000
Winnesour Rurur Countres Cuucus	6,987	20.0070	1,571
Pennington SWCD	0,507		1,071
Mn Association Of Soil And Water Conservation Districts	1,780	5.40%	96
With Association of Son And Water Conservation Districts	1,780	5.1070	<u>96</u> <b>96</b>
Pequot Lakes ISD # 186	1,		
Minnesota School Boards Association	2,585	12.69%	328
Miniesota School Boards Association	2,585	12.0770	328
Perham ISD # 549	_,		•=•
Minnesota Rural Education Association	2,375	21.99%	522
Minnesota School Boards Association	3,142	12.69%	399
	5,517	12:00 / 0	921
Pierz ISD # 484	- )-		-
Minnesota Rural Education Association	2,109	21.99%	464
Minnesota School Boards Association	2,238	12.69%	284
	4,347		748
Pillager ISD # 116	,		
Minnesota School Boards Association	1,855	12.69%	235
	1,855		235
Pine City ISD # 578	ŕ		
Minnesota School Boards Association	3,105	12.69%	394
Schools For Equity In Education	1,756	42.74%	750
	4,861		1,144
Pine County			
Arrowhead Counties Association	2,400	83.33%	2,000
Association Of Minnesota Counties	8,361	11.45%	957
	10,761		2,957
Pine Island ISD # 255			
Minnesota Rural Education Association	2,375	21.99%	522
Minnesota School Boards Association	2,550	12.69%	324
	4,925		846
Pine Point ISD # 25			
Minnesota School Boards Association	909	12.69%	115
D' D'	909		115
Pine River-Backus ISD # 2174	2 (20	12 (00/	224
Minnesota School Boards Association	2,630	12.69%	334
Schools For Equity In Education	1,585	42.74%	677
	4,215		1,011

Name of Entity Association Name	Total Dues Paid	Proportion of Dues Used for Lobbying	Total Dues Used for Lobbying
Pine SWCD		Loobying	Loobying
Mn Association Of Soil And Water Conservation Districts	1,963	5.40%	106
	1,963		106
Pipestone County	4 400	11 450/	515
Association Of Minnesota Counties	<u>4,499</u> <b>4,499</b>	11.45%	515 <b>515</b>
Pipestone SWCD	-,->>		515
Mn Association Of Soil And Water Conservation Districts	1,780	5.40%	96
	1,780		<u>96</u> 96
Pipestone-Jasper ISD # 2689			
Minnesota School Boards Association	2,848	12.69%	361
Distantion ICD # 910	2,848		361
Plainview ISD # 810 Minnesota Rural Education Association	684	21.99%	150
Minnesota School Boards Association	2,499	12.69%	317
	3,183	12.0770	468
Plainview-Elgin SSD			
League Of Minnesota Cities	1,074	10.05%	108
	1,074		108
Plummer ISD # 628	1 100	21.000/	2(2
Minnesota Rural Education Association Minnesota School Boards Association	1,190 1,117	21.99% 12.69%	262 142
Winnesota School Boards Association	2,307	12.0970	403
Polk County	_;•••		
Association Of Minnesota Counties	9,948	11.45%	1,139
Minnesota Rural Counties Caucus	2,000	50.00%	1,000
	11,948		2,139
Polk East SWCD	1 0 4 5	5 400/	100
Mn Association Of Soil And Water Conservation Districts	<u>1,845</u> <b>1,845</b>	5.40%	<u> </u>
Polk West SWCD	1,043		100
Mn Association Of Soil And Water Conservation Districts	1,845	5.40%	100
	1,845		100
Pope County			
Association Of Minnesota Counties	4,854	11.45%	556
	4,854		556
Pope SWCD	1 700	5 400/	0(
Mn Association Of Soil And Water Conservation Districts	<u>1,780</u> <b>1,780</b>	5.40%	<u> </u>
Princeton ISD # 477	1,700		70
Minnesota School Boards Association	4,198	12.69%	533
Schools For Equity In Education	2,796	42.74%	1,195
	6,994		1,728

		Proportion	
ame of Entity Association Name	Total Dues Paid	of Dues Used for	Total Dues Used for
	Falu	Lobbying	Lobbying
Prior Lake-Savage ISD # 719			
Minnesota School Boards Association	5,203	12.69%	660
Schools For Equity In Education	4,050	42.74%	1,731
	9,253		2,391
Prior Lake-Spring Park Watershed District	1 0 7 4	10.050/	100
League Of Minnesota Cities	1,074	10.05%	108
Minnesota Association Of Watershed Districts	2,000	22.60%	452
	3,074		560
Proctor ISD # 704			
Consortium For Legislation For Lake Superior Schools	2,439	50.30%	1,227
Minnesota School Boards Association	3,372	12.69%	428
Schools For Equity In Education	1,732	42.74%	740
	7,543		2,395
Ramsey County	41 7 40	11 450/	4 770
Association Of Minnesota Counties	41,740	11.45%	4,779
	41,740		4,779
Ramsey SWCD			
Mn Association Of Soil And Water Conservation Districts	2,180	5.40%	118
	2,180		118
Ramsey-Washington Metro Watershed District			
League Of Minnesota Cities	1,074	10.05%	108
Minnesota Association Of Watershed Districts	2,000	22.60%	452
	3,074		560
Randolph ISD # 195			
Minnesota School Boards Association	1,477	12.69%	187
	1,477		187
Red Lake County			
Association Of Minnesota Counties	2,956	11.45%	338
Minnesota Rural Counties Caucus	2,000	50.00%	1,000
	4,956		1,338
Red Lake Falls ISD # 630			
Minnesota Rural Education Association	1,476	21.99%	325
Minnesota School Boards Association	1,491	12.69%	189
	2,967		514
Red Lake ISD # 38			
Minnesota School Boards Association	2,628	12.69%	333
	2,628		333
Red Lake SWCD			
Mn Association Of Soil And Water Conservation Districts	1,780	5.40%	96
	1,780		96
Red Lake Watershed District	•		
	2 000	22.00/	450
Minnesota Association Of Watershed Districts	2,000	22.60%	452

	Tatal	Proportion	
Name of Entity	Total	of Dues	Total Dues
Association Name	Dues Paid	Used for Lobbying	Used for Lobbying
Red Rock Central ISD # 2884			
Minnesota Rural Education Association	1,655	21.99%	364
Minnesota School Boards Association	1,710	12.69%	217
	3,365		581
Red Wing ISD # 256			
Minnesota School Boards Association	4,458	12.69%	566
	4,458		566
Redwood County	<b>5 0</b> 01	11 450/	0.2.4
Association Of Minnesota Counties	7,281	11.45%	834
	7,281		834
Redwood Falls ISD # 2897	0.075	21.000/	500
Minnesota Rural Education Association	2,375	21.99%	522
Minnesota School Boards Association	<u>2,944</u> <b>5,319</b>	12.69%	<u> </u>
Redwood SWCD	5,519		890
	2.062	5 400/	111
Mn Association Of Soil And Water Conservation Districts	2,062 2,062	5.40%	<u>111</u> <b>111</b>
Renville County	2,002		111
Association Of Minnesota Counties	7 565	11 450/	966
Association Of Minnesota Counties	7,565 7,565	11.45%	<u> </u>
Renville County West ISD # 2890	7,505		000
Minnesota Rural Education Association	1,937	21.99%	426
Minnesota School Boards Association	2,148	12.69%	273
Winnesota School Boards Association	4,085	12.0970	<u> </u>
Renville SWCD	1,005		077
Mn Association Of Soil And Water Conservation Districts	2,180	5.40%	118
Will Association of Son And Water Conservation Districts	2,180	5.4070	118
Rice County	_,100		110
Association Of Minnesota Counties	14,281	11.45%	1,635
Metropolitan Inter-County Association	14,089	33.00%	4,649
	28,370	2210070	6,285
Rice Creek Watershed District	,		,
League Of Minnesota Cities	1,074	10.05%	108
Minnesota Association Of Watershed Districts	2,000	22.60%	452
	3,074		560
Rice Lake Township			
League Of Minnesota Cities	2,962	10.05%	298
	2,962		298
Rice SWCD			
Mn Association Of Soil And Water Conservation Districts	2,180	5.40%	118
	2,180		118
Rich Prairie Water And Sewer Dist.			
League Of Minnesota Cities	1,074	10.05%	108
	1,074		108

	T ( )	Proportion	
Name of Entity	Total	of Dues	Total Dues
Association Name	Dues Paid	Used for Lobbying	Used for Lobbying
Richfield ISD # 280			
Association Of Metropolitan School Districts	8,092	30.00%	2,428
Minnesota School Boards Association	4,964	12.69%	630
	13,056		3,058
Riley-Purgatory-Bluff Creek Watershed Districts			
Minnesota Association Of Watershed Districts	2,000	22.60%	452
Robbinsdale ISD # 281	2,000		452
Association Of Metropolitan School Districts	14,023	30.00%	4,207
Minnesota School Boards Association	8,561	12.69%	1,086
Rochester ISD # 535	22,584		5,293
Minnesota School Boards Association	8,931	12.69%	1,133
Schools For Equity In Education	9,609	42.74%	4,107
Schools I of Equity in Education	18,540	42.7470	5,240
Rock County	10,540		3,240
Association Of Minnesota Counties	4,779	11.45%	547
	4,779		547
Rock SWCD			
Mn Association Of Soil And Water Conservation Districts	1,780	5.40%	<u>96</u> 96
	1,780		96
Rockford ISD # 883			
Minnesota School Boards Association	2,998	12.69%	380
Schools For Equity In Education	1,671	42.74%	714
Deres Courte	4,669		1,094
Roseau County	5 012	11 450/	(77
Association Of Minnesota Counties Minnesota Rural Counties Caucus	5,913 2,000	11.45% 50.00%	677 1,000
Winnesota Kurai Counties Caucus	7,913	30.0070	1,000
Roseau ISD # 682	7,715		1,077
Minnesota Rural Education Association	2,375	21.99%	522
Minnesota School Boards Association	2,822	12.69%	358
Schools For Equity In Education	1,401	42.74%	599
	6,598		1,479
Roseau River Watershed District			
Minnesota Association Of Watershed Districts	1,154	22.60%	261
	1,154		261
Roseau SWCD			
Mn Association Of Soil And Water Conservation Districts	1,780	5.40%	96
Rosemount-Apple Valley-Eagan ISD # 196	1,780		96
Minnesota School Boards Association	9,664	12.69%	1,226
Schools For Equity In Education	12,586	42.74%	5,379

Name of Entity Association Name	Total Dues Paid	Proportion of Dues Used for Lobbying	Total Dues Used for Lobbying
Roseville ISD # 623		i o	v ð
Minnesota School Boards Association	6,495 <b>6,495</b>	12.69%	824 <b>824</b>
Rothsay ISD # 850	0,495		024
Minnesota School Boards Association	1,226	12.69%	156
	1,226		156
Round Lake ISD # 516 Minnesota School Boards Association	1,137	12.69%	144
Milliesota School Boards Association	1,137	12.0970	<u>144</u> 144
Royalton ISD # 485			
Minnesota School Boards Association	1,918	12.69%	243
Duch C:4: ISD # 120	1,918		243
Rush City ISD # 139 Minnesota School Boards Association	2,210	12.69%	280
Williesota School Dourds Association	2,210	12.0770	280
Rushford-Peterson ISD # 239			
Minnesota Rural Education Association	1,762	21.99%	387
Minnesota School Boards Association	<u>1,911</u> <b>3,673</b>	12.69%	<u>243</u> 630
Russell ISD # 418	5,075		050
Minnesota School Boards Association	1,075	12.69%	136
	1,075		136
Ruthton ISD # 584 Minnesota School Boards Association	1,264	12.69%	160
Minicola School Doards Association	1,204	12.0970	160
Sand Hill River Watershed District	,		
Minnesota Association Of Watershed Districts	972	22.60%	220
Sartell-St. Stephen ISD # 748	972		220
Minnesota School Boards Association	3,816	12.69%	484
Schools For Equity In Education	2,394	42.74%	1,023
	6,210		1,508
Sauk Centre ISD # 743 Minnesota School Poords Association	2 5 4 9	12 600/	272
Minnesota School Boards Association	<u>2,548</u> <b>2,548</b>	12.69%	<u> </u>
Sauk Rapids ISD # 47	2,010		010
Minnesota School Boards Association	4,465	12.69%	567
Schools For Equity In Education	3,110	42.74%	1,329
Sauk River Watershed District	7,575		1,896
League Of Minnesota Cities	1,074	10.05%	108
Minnesota Association Of Watershed Districts	2,000	22.60%	452
	3,074		560

	Proportion		
Name of Entity	Total	of Dues	<b>Total Dues</b>
•	Dues	Used for	Used for
Association Name	Paid	Lobbying	Lobbying
Scott County			
Association Of Minnesota Counties	17,633	11.45%	2,019
Metropolitan Inter-County Association	19,749	33.00%	6,517
Minnesota Counties Utility Coalition	990	100.00%	990
	38,372		9,526
Scott SWCD	<b>2</b> 100	5 400/	110
Mn Association Of Soil And Water Conservation Districts	2,180	5.40%	118
C. L. L. TCD // 020	2,180		118
Sebeka ISD # 820	1 ( 40	21.000/	2(2
Minnesota Rural Education Association	1,649	21.99%	363
Minnesota School Boards Association	<u>1,724</u> <b>3,373</b>	12.69%	<u>219</u> 581
Shakopee ISD # 720	3,373		501
Association Of Metropolitan School Districts	7,768	30.00%	2,330
Minnesota School Boards Association	4,809	12.69%	2,330 610
Winnesota School Doards Association	12,577	12.0770	2,941
Sherburne County	12,077		<b>_</b> ,> 11
Association Of Minnesota Counties	15,461	11.45%	1,770
Metropolitan Inter-County Association	14,924	33.00%	4,925
Minnesota Counties Utility Coalition	9,796	100.00%	9,796
· · · ·	40,181		16,491
Sherburne SWCD			
Mn Association Of Soil And Water Conservation Districts	2,180	5.40%	118
	2,180		118
Shorewood Park Sanitary Dist.			
League Of Minnesota Cities	1,074	10.05%	108
	1,074		108
Sibley County			
Association Of Minnesota Counties	6,516	11.45%	746
	6,516		746
Sibley East ISD # 2310			
Minnesota School Boards Association	2,599	12.69%	330
	2,599		330
Sibley SWCD			
Mn Association Of Soil And Water Conservation Districts	1,780	5.40%	96
	1,780		96
Sleepy Eye ISD # 84			
Minnesota School Boards Association	1,802	12.69%	229
	1,802		229
South Koochiching ISD # 363	1.473	<b>0</b> 1 000 (	222
Minnesota Rural Education Association	1,463	21.99%	322
Minnesota School Boards Association	1,486	12.69%	189
	2,949		510

	Total	Proportion of Dues	Total Dues
Name of Entity	Dues	Used for	Used for
Association Name	Paid	Lobbying	Lobbying
South St. Paul ISD # 6S			
Association Of Metropolitan School Districts	7,579	30.00%	2,274
Minnesota School Boards Association	4,586	12.69%	582
Courth True Diver Wetershed District	12,165		2,856
South Two River Watershed District Minnesota Association Of Watershed Districts	774	22.60%	175
Winnesota Association Of Watershed Districts	774	22.0070	175
South Washington County Watershed District			
League Of Minnesota Cities	1,074	10.05%	108
Minnesota Association Of Watershed Districts	2,000	22.60%	452
	3,074		560
South Washington ISD # 833	0 7 4 1	10 (00/	1 100
Minnesota School Boards Association Schools For Equity In Education	8,741 9,277	12.69% 42.74%	1,109 3,965
Schools I of Equity III Education	18,018	42.7470	<u> </u>
Southland ISD # 500	10,010		<i>c</i> ,
Minnesota Rural Education Association	1,779	21.99%	391
Minnesota School Boards Association	1,853	12.69%	235
	3,632		626
Spring Grove ISD # 297	1 4(2	21.000/	222
Minnesota Rural Education Association Minnesota School Boards Association	1,463 1,495	21.99% 12.69%	322 190
Winnesota Senoor Boards / SSociation	2,958	12.0970	511
Spring Lake Park ISD # 16	,		
Association Of Metropolitan School Districts	8,023	30.00%	2,407
Minnesota School Boards Association	4,961	12.69%	630
	12,984		3,036
Springfield ISD # 85 Minnesota Rural Education Association	1,778	21.99%	391
Minnesota School Boards Association	1,778	12.69%	244
Mininesette Denter Deurus Fisseentiten	3,699	12.0770	635
St. Anthony-New Brighton ISD # 282	,		
Association Of Metropolitan School Districts	6,258	30.00%	1,877
Minnesota School Boards Association	2,797	12.69%	355
St. Charles ISD # 858	9,055		2,232
Minnesota Rural Education Association	2,200	21.99%	484
Minnesota School Boards Association	2,200 2,368	12.69%	300
	4,568	12.0770	784
St. Clair ISD # 75	,		
Minnesota Rural Education Association	1,743	21.99%	383
Minnesota School Boards Association	1,824	12.69%	231
	3,567		615

		Proportion	
Name of Entity	Total	of Dues	Total Dues
Association Name	Dues Paid	Used for Lobbying	Used for Lobbying
St. Cloud ISD # 742		18	
Minnesota School Boards Association	8,117	12.69%	1,030
Schools For Equity In Education	8,330	42.74%	3,560
	16,447		4,590
St. Francis ISD # 15			
Minnesota School Boards Association	6,057	12.69%	769
Schools For Equity In Education	5,254	42.74%	2,245
S4 Leaves ISD # 848	11,311		3,014
St. James ISD # 840	2 275	21.000/	500
Minnesota Rural Education Association Minnesota School Boards Association	2,375 2,635	21.99% 12.69%	522 334
Minnesota School Boards Association	<u> </u>	12.09/0	<u> </u>
St. Louis County	-)		
Arrowhead Counties Association	400	0.00%	0
Association Of Minnesota Counties	28,446	11.45%	3,257
Highway 53 Task Force	2,000	100.00%	2,000
Metropolitan Inter-County Association	52,513	33.00%	17,329
St. Louis County ISD # 2142	83,359		22,586
St. Louis County ISD # 2142 Minnesota School Boards Association	2 060	12 600/	504
Range Association Of Municipalities And Schools	3,969 1,750	12.69% 24.00%	504 420
Range Association of Municipanties And Schools	5,719	24.0070	924
St. Louis North SWCD	,		
Mn Association Of Soil And Water Conservation Districts	2,180	5.40%	118
	2,180		118
St. Louis Park ISD # 283			
Association Of Metropolitan School Districts	8,216	30.00%	2,465
Minnesota School Boards Association	5,018	12.69%	637
St. Louis South	13,234		3,102
Mn Association Of Soil And Water Conservation Districts	2,180	5.40%	118
Will Association Of Son And Water Conservation Districts	2,180	5.4070	<u>118</u>
St. Michael-Albertville ISD # 885	2,100		110
Minnesota School Boards Association	3,832	12.69%	486
Schools For Equity In Education	2,410	42.74%	1,030
	6,242		1,516
St. Paul ISD # 625			
Association Of Metropolitan School Districts	6,258	30.00%	1,877
Minnesota School Boards Association	9,664	12.69%	1,226
C4 D-4 ICD # 500	15,922		3,104
St. Peter ISD # 508 Minnesota School Boards Association	2 201	17 600/	<i>A</i> 1 <i>C</i>
Schools For Equity In Education	3,281 1,872	12.69% 42.74%	416 800
	5,153	+2.7+70	1,217

		Proportion	
Name of Entity	Total	of Dues	<b>Total Dues</b>
Association Name	Dues	Used for	Used for
	Paid	Lobbying	Lobbying
Staples-Motley ISD # 2170			
Minnesota Rural Education Association	2,375	21.99%	522
Minnesota School Boards Association	2,942	12.69%	373
	5,317		896
Stearns County	22.125	11 450/	0.500
Association Of Minnesota Counties	22,125	11.45%	2,533
Metropolitan Inter-County Association	34,378	33.00%	11,345
Stearns SWCD	56,503		13,878
Mn Association Of Soil And Water Conservation Districts	2 1 9 0	5.40%	110
Will Association Of Son And Water Conservation Districts	<u>2,180</u> <b>2,180</b>	5.40%	<u>118</u> <b>118</b>
Steel County	2,100		110
Association Of Minnesota Counties	10,280	11.45%	1,177
	10,280	11.7.7.70	1,177
Steele SWCD	10,200		1,1 / /
Mn Association Of Soil And Water Conservation Districts	2,180	5.40%	118
With Association of Son And Water Conservation Districts	2,180	5.1070	118
Stephen-Argyle Central ISD # 2856	_,		
Minnesota Rural Education Association	1,496	21.99%	329
Minnesota School Boards Association	1,532	12.69%	194
	3,028	12:00 / 0	523
Stevens	,		
Mn Association Of Soil And Water Conservation Districts	1,780	5.40%	96
	1,780	0	<u>96</u> <b>96</b>
Stevens County	,		
Association Of Minnesota Counties	4,526	11.45%	518
	4,526		518
Stewartville ISD # 534	,		
Minnesota School Boards Association	3,109	12.69%	395
Schools For Equity In Education	1,770	42.74%	756
	4,879		1,151
Stillwater ISD # 834			
Minnesota School Boards Association	7,558	12.69%	959
Schools For Equity In Education	7,810	42.74%	3,338
	15,368		4,297
Stillwater Township			
League Of Minnesota Cities	1,862	10.05%	187
	1,862		187
Stockton-Rollingstone-Minnesota City Watershed District			
Minnesota Association Of Watershed Districts	613	22.60%	139
	613		139
Swanville ISD # 486			
Minnesota School Boards Association	1,456	12.69%	185
	1,456		185

Name of Entity Association Name	Total Dues Paid	Proportion of Dues Used for Lobbying	Total Dues Used for Lobbying
Swift County		Loobying	Lobbying
Association Of Minnesota Counties	5,035	11.45%	577
	5,035	11.10/0	577
Swift SWCD	- )		
Mn Association Of Soil And Water Conservation Districts	1,780	5.40%	96
	1,780	0.1070	<u>96</u> 96
Thief River Falls ISD # 564	,		
Minnesota Rural Education Association	2,375	21.99%	522
Minnesota School Boards Association	3,490	12.69%	443
Schools For Equity In Education	1,841	42.74%	787
Sencold I of Equity in Education	7,706	12.7170	1,752
Thirty Lakes Watershed District	)		) -
Minnesota Association Of Watershed Districts	1,962	22.60%	443
Willingsom Association of Waterbird Districts	1,962	22.0070	443
Thomson Township	-,- 0-		
League Of Minnesota Cities	3,116	10.05%	313
League of whileson entes	3,116	10.0570	313
Todd County	0,110		010
Association Of Minnesota Counties	7,896	11.45%	904
Association of Minnesota Counties	7,896	11.4370	<u> </u>
Todd SWCD	7,070		204
Mn Association Of Soil And Water Conservation Districts	1,780	5.40%	06
Will Association Of Son And Water Conservation Districts	1,780	5.4070	<u>96</u> <b>96</b>
Tracy ISD # 417	1,700		90
Minnesota Rural Education Association	1 0 2 5	21.000/	404
Minnesota Rural Education Association Minnesota School Boards Association	1,835 2,042	21.99% 12.69%	404 259
Williesola School Boards Association	3,877	12.0970	<u> </u>
Traverse County	5,077		005
•	2 001	11 450/	220
Association Of Minnesota Counties	2,881	11.45%	330
	2,881		330
Traverse SWCD	1 700	5 400/	0.6
Mn Association Of Soil And Water Conservation Districts	1,780	5.40%	96
	1,780		96
Tri-County ISD # 2358			
Minnesota Rural Education Association	1,356	21.99%	298
Minnesota School Boards Association	1,361	12.69%	173
	2,717		471
Triton ISD # 2125	_		
Minnesota Rural Education Association	2,370	21.99%	521
Minnesota School Boards Association	2,484	12.69%	315
	4,854		836
Truman ISD # 458			
	1 4 5 3	10 (00)	105
Minnesota School Boards Association	<u>1,473</u> <b>1,473</b>	12.69%	<u>187</u> <b>187</b>

Name of Entity	Total	Proportion of Dues	<b>Total Dues</b>
Association Name	Dues Paid	Used for Lobbying	Used for Lobbying
Turtle Creek Watershed District			• •
Minnesota Association Of Watershed Districts	500	22.60%	113
	500		113
Two Rivers Watershed District			44.0
Minnesota Association Of Watershed Districts	1,814	22.60%	410
T-der ISD # 400	1,814		410
Tyler ISD # 409 Minnesota School Boards Association	1,238	12.69%	157
Milliesota School Doards Association	1,238	12.09/0	<u> </u>
Ulen-Hitterdal ISD # 914	1,230		157
Minnesota Rural Education Association	1,322	21.99%	291
Minnesota School Boards Association	1,301	12.69%	165
	2,623		456
Underwood ISD # 550			
Minnesota Rural Education Association	1,490	21.99%	328
Minnesota School Boards Association	1,511	12.69%	192
	3,001		519
United South Central ISD # 2134	2 1 4 0	21.000/	471
Minnesota Rural Education Association Minnesota School Boards Association	2,140 2,301	21.99% 12.69%	471 292
Willinesota School Doards Association	4,441	12.0970	763
Upper Minnesota River Watershed District	,,,,,		100
League Of Minnesota Cities	1,074	10.05%	108
Minnesota Association Of Watershed Districts	1,123	22.60%	254
	2,197		362
Upsala ISD # 487			
Minnesota School Boards Association	1,480	12.69%	188
	1,480		188
Valley Branch Watershed District	• • • •		
Minnesota Association Of Watershed Districts	2,000	22.60%	452
Verndale ISD # 818	2,000		452
Minnesota School Boards Association	1 514	12 60%	102
Miniesota School Boards Association	<u>1,514</u> <b>1,514</b>	12.69%	<u>192</u> <b>192</b>
Virginia ISD # 706	1,514		172
Minnesota School Boards Association	3,207	12.69%	407
Range Association Of Municipalities And Schools	1,750	24.00%	420
	4,957		827
Wabasha County			
Association Of Minnesota Counties	7,713	11.45%	883
	7,713		883
Wabasha SWCD		_	
Mn Association Of Soil And Water Conservation Districts	1,811	5.40%	<u>98</u> <b>98</b>
	1,811		98

Wabasha-Kellogi ISD # 811         2.015         12.69%         2           Minnesota School Boards Association         2.015         22           Wabasso ISD # 640         1,570         12.69%         1           Minnesota School Boards Association         1,570         12         69%         1           Waconia ISD # 110         1,570         12         69%         1           Minnesota School Boards Association         3,355         44         4         4         4         4         5         4         5         4         5         5         44         5         5         64         1         5         5         44         5         5         5         44         5         5         64         5         5         64         5         5         64         5         5         5         44         5         5         5         64         5         5         5         64         5	Name of Entity Association Name	Total Dues Paid	Proportion of Dues Used for Lobbying	Total Dues Used for Lobbying
Minnesota School Boards Association         2.015         12.69%         2           Wabasso ISD # 640         1.570         12.69%         11           Minnesota School Boards Association         1.570         12.69%         11           Waconia ISD # 110         1.570         12.69%         11           Minnesota School Boards Association         3.355         12.69%         4           Association Of Minnesota Counties         4.899         11.45%         5           Minnesota Rural Counties Caucus         2.000         50.00%         1.00           Madena SWCD         6.899         1.5         9           Minnesota School Boards Association         2.698         3         9           Minnesota School Boards Association         2.698         3         9           Minnesota School Boards Association         2.698         3         9           Minnesota School Boards Association         2.322         22         22           Water-Hackensack-Akely ISD # 113         2.698         3         3           Minnesota Rural Education Association         1.765         21.99%         2           Minnesota Rural Education Association         2.375         21.99%         2           Minnesota Rural Education Association<	Wabasha-Kellogg ISD # 811		20% ~ JB	Looojing
2,015         22           Wabasso ISD # 640         1,570         12.69%         11           Minnesota School Boards Association         3,355         42           Madena County         2,000         50.00%         1,00           Association Of Minnesota Counties         4,899         11.45%         5           Minnesota Rural Counties Caucus         2,000         50.00%         1,00           Madena SWCD         6,899         1,51         9           Minnesota School Boards Association         2,698         12.69%         3           Minnesota School Boards Association         2,698         12.69%         3           Watker-Hackensack-Akely ISD # 113         3,554         6         2           Warren-Alvarado-Oslo ISD # 2176         3,594         6         3           Minnesota Rural Education Association         1,755         21.99%         3           Minnesota Rural Education Association         2,755         12.69%         3           Minnesota Rural Education Association         2,755		2,015	12.69%	256
Minnesota School Boards Association       1,570       12.69%       11         Waconia ISD # 110       1,570       12.69%       41         Minnesota School Boards Association       3,355       12.69%       44         Waconia ISD # 110       3,355       12.69%       44         Minnesota School Boards Association       3,355       44         Association Of Minnesota Counties       4,899       11.45%       55         Minnesota Rural Counties Caucus       2,000       50.00%       100         Wadena SWCD       6,899       1,780       5         Wadena-Deer Creek ISD # 2155       1,780       5.40%       9         Minnesota School Boards Association       2,698       12.69%       3         Walker-Hackensack-Akeley ISD # 113       2,698       32       22         Waren-Alvarado-Oslo ISD # 2176       2,322       22       22         Warenod ISD # 690       3,594       66       5,133       8         Minnesota Rural Education Association       2,752       21.99%       5,133       8         Wascea County       5,133       8       8       4,24       1,33         Minnesota School Boards Association       3,587       12.69%       3,573       14.69%		2,015		256
Waconia ISD # 110         1,570         19           Minnesota School Boards Association         3,355         12,69%         4           Wadena County         3,355         42           Association Of Minnesota Counties         4,899         11,45%         55           Minnesota Rural Counties Caucus         2,000         50,00%         1,00           Wadena SWCD         6,899         1,56           Manesota School Boards Association Districts         1,780         5           Minnesota School Boards Association         2,698         3           Wadena-Deer Creek ISD # 2155         1,780         5           Minnesota School Boards Association         2,698         3           Walker-Hackensack-Akely ISD # 113         2,698         3           Minnesota School Boards Association         2,322         2           Warren-Alvarado-Oslo ISD # 2176         2,322         2           Minnesota School Boards Association         1,829         12,69%         3           Minnesota School Boards Association         2,354         66           Warroad ISD # 690         3,594         66           Minnesota School Boards Association         2,758         12,69%         3           Waseca ISD # 829         8,424	Wabasso ISD # 640			
Waconia ISD # 110       3,355       12.69%       44         Minnesota School Boards Association       3,355       44         Wadena County       3,355       44         Association Of Minnesota Counties       4,899       11.45%       55         Minnesota Rural Counties Caucus       2,000       50.00%       1,00         Madena SWCD       6,899       1,51         Wadena SwCD       1,780       5         Minnesota School Boards Association       2,698       3         Wadena-Deer Creek ISD # 2155       1,780       5         Minnesota School Boards Association       2,698       3         Walker-Hackensack-Akeley ISD # 113       3       3         Minnesota School Boards Association       2,322       22         Warren-Alvarado-Oslo ISD # 2176       3       3         Minnesota School Boards Association       1,765       21.99%       3         Minnesota Rural Education Association       1,859       2.69%       2         Minnesota School Boards Association       2,375       21.99%       3         Minnesota School Boards Association       2,375       21.99%       3         Minnesota Rural Education Association       2,758       12.69%       3	Minnesota School Boards Association		12.69%	199
Minnesota School Boards Association         3,355         12.69%         44           wadena County         3,355         42           Association Of Minnesota Counties         4,899         11.45%         55           Minnesota Rural Counties Caucus         2,000         50.00%         1,00           Wadena SWCD         6,899         1,50           Mn Association Of Soil And Water Conservation Districts         1,780         5.40%         9           Madena-Deer Creek ISD # 2155         1,780         5.40%         9           Walker-Hackensack-Akeley ISD # 113         2,698         12.69%         3           Walker-Hackensack-Akeley ISD # 113         2,698         32         2           Warren-Alvarado-Oslo ISD # 2176         2,322         22         22           Warren-Alvarado-Oslo ISD # 2176         3,594         66           Minnesota Rural Education Association         1,765         21,99%         3           Minnesota Rural Education Association         2,758         12.69%         3           Warren-Alvarado-Oslo Boards Association         2,758         12.69%         3           Minnesota Rural Education Association         2,758         12.69%         3           Minnesota Rural Education Association         2,758 <td></td> <td>1,570</td> <td></td> <td>199</td>		1,570		199
Wadena County         4,899         11.45%         55           Minnesota Rural Counties Caucus         6,899         1,55           Wadena SWCD         1,780         5,40%         1           Mn Association Of Soil And Water Conservation Districts         1,780         5,40%         1           Wadena-Deer Creek ISD # 2155         1,780         2,698         3           Walker-Hackensack-Akeley ISD # 113         2,698         3         3           Walker-Hackensack-Akeley ISD # 2176         2,322         22         2           Warren-Alvarado-Oslo ISD # 2176         2,322         2         2           Warren Alvarado-Oslo ISD # 2176         3,594         66         3           Minnesota Rural Education Association         1,765         21.99%         2           Minnesota School Boards Association         2,375         21.99%         3           Minnesota Rural Education Association         2,758         12.69%         2           Minnesota Rural Education Association         2,758         12.69%         3           Minnesota Rural Education Association         2,758         12.69%         3           Minnesota Rural Education Association         2,758         12.69%         3           Minnesota School Boards Associ				
Wadena County       4,899       11.45%       55         Minnesota Rural Counties Caucus       2,000       50.00%       1,0         Minnesota Rural Counties Caucus       6,899       1,55         Wadena SWCD       1,780       5,40%       9         Mn Association Of Soil And Water Conservation Districts       1,780       5,40%       9         Wadena-Deer Creek ISD # 2155       1,780       2,698       3         Walker-Hackensack-Akeley ISD # 113       2,698       3         Minnesota School Boards Association       2,322       12,69%       2         Warren-Alvarado-Oslo ISD # 2176       2,322       2       2         Warrend ISD # 600       1,765       21.99%       3         Minnesota Rural Education Association       2,375       21.99%       5         Minnesota School Boards Association       2,375       21.99%       5         Minnesota Rural Education Association       2,758       12.69%       3         Minnesota School Boards Association       2,758       12.69%       3         Minnesota Rural Education Association       2,758       12.69%       3         Minnesota Rural Education Association       2,758       12.69%       3         Minnesota School Boards Association </td <td>Minnesota School Boards Association</td> <td>3,355</td> <td>12.69%</td> <td>426 426</td>	Minnesota School Boards Association	3,355	12.69%	426 426
Association Of Minnesota Counties       4,899       11.45%       55         Minnesota Rural Counties Caucus       2,000       50.00%       1,00         Madena SWCD       6,899       1,56         Mn Association Of Soil And Water Conservation Districts       1,780       5.40%       9         Mn Association Of Soil And Water Conservation Districts       1,780       5.40%       9         Wadena-Deer Creek ISD # 2155       1,780       2,698       3         Walker-Hackensack-Akeley ISD # 113       2,698       3         Minnesota School Boards Association       2,322       22         Warren-Alvarado-Oslo ISD # 2176       2,322       22         Minnesota Rural Education Association       1,765       21.99%       3         Minnesota School Boards Association       1,829       12.69%       2         Minnesota Rural Education Association       1,765       21.99%       3         Minnesota School Boards Association       2,375       21.99%       3         Minnesota Rural Education Association       2,375       21.99%       3         Minnesota Rural Education Association       2,375       11.45%       8         Minnesota School Boards Association       2,375       1.99%       5       3		3,355		426
Minnesota Rural Counties Caucus         2,000         50.00%         1,0           Wadena SWCD         6,899         1,56           Min Association Of Soil And Water Conservation Districts         1,780         5.40%         9           Wadena-Deer Creek ISD # 2155         1,780         5.40%         9           Minnesota School Boards Association         2,698         3-         3-           Walker-Hackensack-Akeley ISD # 113         2,698         3-         3-           Minnesota School Boards Association         2,322         22         22           Warren-Alvarado-Oslo ISD # 2176         2,322         22         22           Warren-Alvarado-Oslo ISD # 2176		4 900	11 450/	5(1
6,8991,50Wadena SWCD1,780Mn Association Of Soil And Water Conservation Districts1,780Madena-Deer Creek ISD # 21551,780Minnesota School Boards Association2,6982,69834Walker-Hackensack-Akeley ISD # 1132,698Minnesota School Boards Association2,322Warren-Alvarado-Oslo ISD # 21762,322Warren-Alvarado-Oslo ISD # 21762,29%Minnesota Rural Education Association1,765Minnesota Rural Education Association1,259%Minnesota Rural Education Association2,375Minnesota School Boards Association3,587Minnesota School Board				561
Wadena SWCD1,7805.40%9Mn Association Of Soil And Water Conservation Districts1,7805.40%9Wadena-Deer Creek ISD # 21551,7802,6983Walker-Hackensack-Akeley ISD # 1132,69834Minnesota School Boards Association2,32212.69%22Waren-Alvarado-Oslo ISD # 21762,3222922Warren-Alvarado-Oslo ISD # 21761,76521.99%33Minnesota Rural Education Association1,76521.99%33Minnesota School Boards Association1,82912.69%2Warroad ISD # 6903,5946666Warroad ISD # 690351338Wascea County5,1338Minnesota School Boards Association2,37521.99%55Minnesota School Boards Association2,75812.69%3Wascea County3,58712.69%4Minnesota School Boards Association3,58712.69%4Minnesota School Boards Association3,58712.69%4Minnesota School Boards Association3,58712.69%4Minnesota School Boards Association3,58712.69%4Minnesota School Boards Association3,587	Minnesota Kurai Counties Caucus		30.0076	1,000
Mn Association Of Soil And Water Conservation Districts       1,780       5.40%         Wadena-Deer Creek ISD # 2155       1,780       5         Minnesota School Boards Association       2,698       12.69%       3         Walker-Hackensack-Akeley ISD # 113       2,698       3       3         Walker-Hackensack-Akeley ISD # 113       2,322       22       22         Warren-Alvarado-Oslo ISD # 2176       2,322       22         Warren-Alvarado-Oslo ISD # 2176       1,765       21.99%       3         Minnesota School Boards Association       1,765       21.99%       3         Minnesota Rural Education Association       1,829       12.69%       2         Minnesota School Boards Association       2,375       21.99%       3         Minnesota Rural Education Association       2,375       21.99%       3         Minnesota Rural Education Association       2,758       12.69%       3         Minnesota School Boards Association       2,758       12.69%       3         Minnesota School Boards Association       2,758       12.69%       3         Minnesota School Boards Association       2,758       12.69%       3         Waseca SUD       3,587       1,424       11.45%       8 <td< td=""><td>Wadena SWCD</td><td>0,077</td><td></td><td>1,501</td></td<>	Wadena SWCD	0,077		1,501
Wadena-Deer Creek ISD # 2155         1,780         9           Minnesota School Boards Association         2,698         12.69%         3           Walker-Hackensack-Akeley ISD # 113         2,698         3         3           Minnesota School Boards Association         2,322         29         2           Warren-Alvarado-Oslo ISD # 2176         2,322         29         2           Warren-Alvarado-Oslo ISD # 2176         1,765         21.99%         3           Minnesota School Boards Association         1,829         12.69%         2           Warroad ISD # 690         3,594         66           Warroad ISD # 690         2         3         3           Minnesota Rural Education Association         2,375         21.99%         3           Minnesota Rural Education Association         2,375         21.99%         3           Minnesota Counties         7,424         11.45%         8           Highway 14 Partnership         1,000         54.80%         5           Waseca ISD # 829         8,424         1,39           Minnesota School Boards Association         3,587         12.69%         4           Schools For Equity In Education         2,144         42.74%         9           School		1 780	5 40%	96
Wadena-Deer Creek ISD # 2155       2,698       12,69%       34         Minnesota School Boards Association       2,698       12,69%       34         Walker-Hackensack-Akeley ISD # 113       2,322       12,69%       24         Minnesota School Boards Association       2,322       12,69%       24         Warren-Alvarado-Oslo ISD # 2176       2,322       29         Warren-Alvarado-Oslo ISD # 2176       1,765       21,99%       35         Minnesota Rural Education Association       1,765       21,99%       35         Minnesota School Boards Association       1,829       12,69%       2         Warroad ISD # 690       3,594       66         Warroad ISD # 690       5,133       8         Minnesota Rural Education Association       2,375       21,99%       35         Minnesota School Boards Association       2,758       12,69%       35         Minnesota School Boards Association       2,758       12,69%       35         Waseca County       5,133       8       8         Missociation Of Minnesota Counties       7,424       11,45%       8         Highway 14 Partnership       1,000       54,80%       57         Minnesota School Boards Association       3,587       12,69%			0.1070	96
2,698         34           Walker-Hackensack-Akeley ISD # 113	Wadena-Deer Creek ISD # 2155	,		
Walker-Hackensack-Akeley ISD # 113       2,322       12.69%       2/         Minnesota School Boards Association       2,322       29         Warren-Alvarado-Oslo ISD # 2176       2,322       29         Minnesota Rural Education Association       1,765       21.99%       33         Minnesota School Boards Association       1,829       12.69%       2/         Warrend ISD # 690       3,594       62         Minnesota Rural Education Association       2,375       21.99%       55         Minnesota School Boards Association       2,758       12.69%       3         Minnesota Rural Education Association       2,758       12.69%       3         Minnesota School Boards Association       2,758       12.69%       3         Minnesota School Boards Association       2,758       12.69%       3         Waseca County       3       8         Waseca ISD # 829       8,424       1,39         Minnesota School Boards Association       3,587       12.69%       4         Schools For Equity In Education       2,144       42.74%       9         Maseca SWCD       5,731       1,37         Mn Association Of Soil And Water Conservation Districts       1,888       5.40%       14	Minnesota School Boards Association	2,698	12.69%	342
Minnesota School Boards Association         2,322         12.69%         22           Warren-Alvarado-Oslo ISD # 2176         2,322         29           Minnesota Rural Education Association         1,765         21.99%         33           Minnesota School Boards Association         1,829         12.69%         22           Warroad ISD # 690         3,594         66           Warroad ISD # 690         2,775         21.99%         35           Minnesota School Boards Association         2,375         21.99%         55           Minnesota School Boards Association         2,375         21.99%         55           Minnesota School Boards Association         2,778         12.69%         3           Minnesota School Boards Association         2,778         12.69%         3           Minnesota School Boards Association         2,758         12.69%         3           Waseca County         8         4         1,359         8           Waseca ISD # 829         3,587         12.69%         4           Minnesota School Boards Association         3,587         12.69%         4           Schools For Equity In Education         2,144         42.74%         9           Mn Association Of Soil And Water Conservation Districts				342
Warren-Alvarado-Oslo ISD # 2176         2,322         29           Minnesota Rural Education Association         1,765         21.99%         33           Minnesota School Boards Association         1,829         12.69%         22           Warroad ISD # 690         3,594         62           Minnesota Rural Education Association         2,375         21.99%         55           Minnesota School Boards Association         2,758         12.69%         33           Warroad ISD # 690         5,133         8'           Minnesota School Boards Association         2,758         12.69%         33           Minnesota School Boards Association         2,758         12.69%         33           Waseca County         5,133         8'           Association Of Minnesota Counties         7,424         11.45%         8           Highway 14 Partnership         1,000         54.80%         54           Minnesota School Boards Association         3,587         12.69%         4           Schools For Equity In Education         3,587         12.69%         4           Minnesota School Boards Association         3,587         12.69%         4           Schools For Equity In Education         3,587         12.69%         4	Walker-Hackensack-Akeley ISD # 113			
Warren-Alvarado-Oslo ISD # 2176       1,765       21.99%       33         Minnesota Rural Education Association       1,829       12.69%       22         Minnesota School Boards Association       1,829       12.69%       22         Minnesota Rural Education Association       2,375       21.99%       55         Minnesota Rural Education Association       2,375       21.99%       55         Minnesota School Boards Association       2,758       12.69%       35         Waseca County       5,133       8°         Waseca County       1,000       54.80%       5-         Highway 14 Partnership       1,000       54.80%       5-         Minnesota School Boards Association       3,587       12.69%       4         Schools For Equity In Education       3,587       12.69%       4         Minnesota School Boards Association       3,587       12.69%       4         Minnesota School Boards Association       3,587       12.69%       4         Schools For Equity In Education       2,144       42.74%       9         Min Association Of Soil And Water Conservation Districts       1,888       5.40%       10         Maskington County       1,888       5.40%       10	Minnesota School Boards Association	2,322	12.69%	295
Minnesota Rural Education Association       1,765       21.99%       33         Minnesota School Boards Association       1,829       12.69%       22         3,594       60         Warroad ISD # 690       2       60         Minnesota Rural Education Association       2,375       21.99%       55         Minnesota School Boards Association       2,758       12.69%       33         Waseca County       5,133       8'         Minnesota Counties       7,424       11.45%       8:         Highway 14 Partnership       1,000       54.80%       55         Waseca ISD # 829       8,424       1,39         Minnesota School Boards Association       3,587       12.69%       4:         Schools For Equity In Education       2,144       42.74%       9         Maseca SWCD       5,731       1,37         Mn Association Of Soil And Water Conservation Districts       1,888       5.40%       16         Washington County       1,888       10		2,322		295
Minnesota School Boards Association       1,829       12.69%       22         3,594       60         Warroad ISD # 690       50         Minnesota Rural Education Association       2,375       21.99%       55         Minnesota School Boards Association       2,758       12.69%       35         Waseca County       5,133       8'         Waseca County       7,424       11.45%       85         Highway 14 Partnership       1,000       54.80%       55         Waseca ISD # 829       8,424       1,39         Minnesota School Boards Association       3,587       12.69%       44         Schools For Equity In Education       2,144       42.74%       9         Maseca SWCD       5,731       1,37         Mn Association Of Soil And Water Conservation Districts       1,888       5.40%       10         Washington County       1       1       1       1				
Warroad ISD # 690         62           Minnesota Rural Education Association         2,375         21.99%         55           Minnesota School Boards Association         2,758         12.69%         33           Waseca County         5,133         87           Association Of Minnesota Counties         7,424         11.45%         85           Highway 14 Partnership         1,000         54.80%         54           Waseca ISD # 829         8,424         1,39           Minnesota School Boards Association         3,587         12.69%         44           Schools For Equity In Education         2,144         42.74%         9           Maseca SWCD         5,731         1,37           Massociation Of Soil And Water Conservation Districts         1,888         5.40%         10           Mashington County         1         1         1         1				388
Warroad ISD # 690       2,375       21.99%       55         Minnesota Rural Education Association       2,758       12.69%       33         Minnesota School Boards Association       2,758       12.69%       33         Waseca County       5,133       87         Association Of Minnesota Counties       7,424       11.45%       85         Highway 14 Partnership       1,000       54.80%       54         Waseca ISD # 829       8,424       1,39         Minnesota School Boards Association       3,587       12.69%       4.         Schools For Equity In Education       2,144       42.74%       9         Mn Association Of Soil And Water Conservation Districts       1,888       5.40%       10         Mashington County       1       1,888       10	Minnesota School Boards Association	1,829	12.69%	232 620
Minnesota Rural Education Association       2,375       21.99%       57         Minnesota School Boards Association       2,758       12.69%       37         Waseca County       5,133       87         Association Of Minnesota Counties       7,424       11.45%       88         Highway 14 Partnership       1,000       54.80%       55         Waseca ISD # 829       8,424       1,35         Minnesota School Boards Association       3,587       12.69%       44         Schools For Equity In Education       2,144       42.74%       9         Maseca SWCD       5,731       1,37         Ma Association Of Soil And Water Conservation Districts       1,888       5.40%       10         Mashington County       10       1,888       10	Warroad ISD # 600	3,394		020
Minnesota School Boards Association       2,758       12.69%       3         State       5,133       87         Waseca County       5,133       87         Association Of Minnesota Counties       7,424       11.45%       88         Highway 14 Partnership       1,000       54.80%       55         Waseca ISD # 829       8,424       1,33         Waseca ISD # 829       2,144       42.74%       9         Schools For Equity In Education       3,587       12.69%       44         Waseca SWCD       5,731       1,37         Waseca SWCD       1       1,888       5.40%       10         Massociation Of Soil And Water Conservation Districts       1,888       5.40%       10         Washington County       10       10       10       10		2 375	21 00%	522
Waseca County       5,133       8'         Association Of Minnesota Counties       7,424       11.45%       8:         Highway 14 Partnership       1,000       54.80%       5-         Waseca ISD # 829       8,424       1,39         Minnesota School Boards Association       3,587       12.69%       4:         Schools For Equity In Education       2,144       42.74%       9         5,731       1,3'         Waseca SWCD       5.40%       14         Mn Association Of Soil And Water Conservation Districts       1,888       5.40%       14         Washington County       14       1.888       16				350
Waseca County       7,424       11.45%       83         Association Of Minnesota Counties       7,424       11.45%       83         Highway 14 Partnership       1,000       54.80%       54         Waseca ISD # 829       8,424       1,39         Minnesota School Boards Association       3,587       12.69%       43         Schools For Equity In Education       2,144       42.74%       9         Maseca SWCD       5,731       1,37         Mn Association Of Soil And Water Conservation Districts       1,888       5.40%       14         Washington County       1       1       1			12.0770	872
Highway 14 Partnership       1,000       54.80%       55.731       1,35%       57.731       1,35%       57.731       1,35%       54.80%       16%       54.80%       54.80%       16%       54.80%       16%       54.80%       16%       54.80%       16%       16%       54.80%       16%       <	Waseca County	,		
Highway 14 Partnership       1,000       54.80%       56.80%       56.80%       56.80% <t< td=""><td>•</td><td>7,424</td><td>11.45%</td><td>850</td></t<>	•	7,424	11.45%	850
Waseca ISD # 829       3,587       12.69%       4         Minnesota School Boards Association       3,587       12.69%       4         Schools For Equity In Education       2,144       42.74%       9         5,731       1,37         Waseca SWCD       5,731       1,37         Mn Association Of Soil And Water Conservation Districts       1,888       5.40%       10         Washington County       1       1       1	Highway 14 Partnership	1,000	54.80%	548
Minnesota School Boards Association       3,587       12.69%       43         Schools For Equity In Education       2,144       42.74%       9         2,144       42.74%       9       9         Schools SWCD       5,731       1,37         Mn Association Of Soil And Water Conservation Districts       1,888       5.40%       10         Washington County       1       1       1		8,424		1,398
Schools For Equity In Education2,14442.74%95,7311,37Waseca SWCD1Mn Association Of Soil And Water Conservation Districts1,8885.40%101,8881,88810Washington County111				
Waseca SWCD5,7311,37Mn Association Of Soil And Water Conservation Districts1,8885.40%101,8881,88810Washington County11				455
Waseca SWCDMn Association Of Soil And Water Conservation Districts1,8885.40%101,88810Washington County	Schools For Equity In Education		42.74%	916
Mn Association Of Soil And Water Conservation Districts1,8885.40%101,8881010Washington County10		5,/31		1,372
1,88810Washington County1		1 000	5 400/	100
Washington County	win Association Of Son And water Conservation Districts		3.40%	<u>102</u> <b>102</b>
· ·	Washington County	1,000		102
	Association Of Minnesota Counties	29,471	11.45%	3,374
				16,288

		Proportion	
Name of Entity	Total	of Dues	<b>Total Dues</b>
Association Name	Dues	Used for	Used for
	Paid	Lobbying	Lobbying
Minnesota Counties Utility Coalition	3,827	100.00%	3,827
	82,657		23,490
Washington SWCD			
Mn Association Of Soil And Water Conservation Districts	2,180	5.40%	118
Weterten Mener ICD # 111	2,180		118
Watertown-Mayer ISD # 111 Minnasota School Boards Association	2611	12 600/	226
Minnesota School Boards Association	<u>2,644</u> <b>2,644</b>	12.69%	<u> </u>
Waterville-Elysian-Morristown ISD # 2143	2,011		550
Minnesota School Boards Association	2,349	12.69%	298
	2,349	12.0770	298
Watonwan County	,		
Association Of Minnesota Counties	5,137	11.45%	588
	5,137		588
Watonwan SWCD			
Mn Association Of Soil And Water Conservation Districts	1,780	5.40%	96
	1,780		96
Waubun-Ogema-White Earth ISD # 435	1 (00	21.000/	2(0
Minnesota Rural Education Association Minnesota School Boards Association	1,680 1,805	21.99% 12.69%	369 229
Willinesota School Boards Association	3,485	12.0970	<u> </u>
Wayzata ISD # 284	0,100		070
Association Of Metropolitan School Districts	10,812	30.00%	3,244
Minnesota School Boards Association	7,633	12.69%	969
West Suburban School District Association	12,058	100.00%	12,058
	30,503		16,270
West Central Area ISD # 2342	<b>a</b> 100	<b>21</b> 000/	
Minnesota Rural Education Association	2,100	21.99%	462
Minnesota School Boards Association	<u>2,224</u> <b>4,324</b>	12.69%	<u>282</u> 744
West St. Paul-Mendota Heights ISD # 197	7,527		/
Minnesota School Boards Association	5,466	12.69%	694
	5,466	12.0970	<u> </u>
Westbrook-Walnut Grove ISD # 2898	-)		
Minnesota Rural Education Association	1,263	21.99%	278
Minnesota School Boards Association	1,522	12.69%	193
	2,785		471
Western Lake Superior SSD		10.0-0.	
League Of Minnesota Cities	1,074	10.05%	108
Westerka ISD # 277	1,074		108
Westonka ISD # 277 Minnesota School Boards Association	2 607	17 600/	150
Minnesota School Boards Association	<u>3,607</u> <b>3,607</b>	12.69%	<u>458</u> <b>458</b>
	5,007		430

Name of Entity Association Name	Total Dues Paid	Proportion of Dues Used for Lobbying	Total Dues Used for Lobbying
Wheaton ISD # 803			1 0
Minnesota Rural Education Association	1,599	21.99%	352
Minnesota School Boards Association	1,624	12.69%	206
	3,223		558
White Bear Lake Conservation District			
League Of Minnesota Cities	1,074	10.05%	108
	1,074		108
White Bear Lake ISD # 624	7 700	10 (00)	001
Minnesota School Boards Association	7,728	12.69%	981
Schools For Equity In Education	7,983 15,711	42.74%	<u>3,412</u> <b>4,392</b>
White Bear Township	13,711		4,372
League Of Minnesota Cities	7,016	10.05%	705
League of Winnesota Cities	7,016	10.0370	705
White Township	7,010		705
League Of Minnesota Cities	1,219	10.05%	123
Range Association Of Municipalities And Schools	400	24.00%	96
	1,619		219
Wild Rice Watershed District	,		
Minnesota Association Of Watershed Districts	2,000	22.60%	452
	2,000		<u>452</u> <b>452</b>
Wilkin County			
Association Of Minnesota Counties	4,550	11.45%	521
	4,550		521
Wilkin SWCD			
Mn Association Of Soil And Water Conservation Districts	1,780	5.40%	96
	1,780		96
Willmar ISD # 347			
Minnesota School Boards Association	5,227	12.69%	663
Schools For Equity In Education	4,091 9,318	42.74%	1,748
Willow River ISD # 577	9,518		2,412
	1 552	12.69%	197
Minnesota School Boards Association	<u>1,553</u> <b>1,553</b>	12.09%	<u> </u>
Windom ISD # 177	1,555		177
Minnesota Rural Education Association	2,240	21.99%	493
Minnesota School Boards Association	2,240	12.69%	308
	4,665	12.0770	800
Win-E-Mac ISD # 2609	,		
Minnesota Rural Education Association	1,477	21.99%	325
Minnesota School Boards Association	1,559	12.69%	198
	3,036		523
Winona County			
Association Of Minnesota Counties	13,253	11.45%	1,517

		Proportion	
Name of Entity	Total	of Dues	<b>Total Dues</b>
Name of Entity	Dues	Used for	Used for
Association Name	Paid	Lobbying	Lobbying
Metropolitan Inter-County Association	13,029	33.00%	4,300
	26,282		5,817
Winona ISD # 861			
Minnesota Rural Education Association	2,375	21.99%	522
Minnesota School Boards Association	5,267	12.69%	668
	7,642		1,191
Winona SWCD			
Mn Association Of Soil And Water Conservation Districts	2,180	5.40%	118
	2,180		118
Worthington ISD # 518			
Minnesota Rural Education Association	2,375	21.99%	522
Minnesota School Boards Association	3,737	12.69%	474
	6,112		996
Wrenshall ISD # 100	1 450	10 (00)	104
Minnesota School Boards Association	1,453	12.69%	184
Schools For Equity In Education	1,127	42.74%	482
Winisht County	2,580		666
Wright County Association Of Minnesota Counties	10.020	11 450/	2.064
Minnesota Counties Utility Coalition	18,030 5,234	11.45% 100.00%	2,064 5,234
Whilesota Counties Othity Coantion	23,264	100.0070	7,299
Wright SWCD	25,204		1,277
Mn Association Of Soil And Water Conservation Districts	2,180	5.40%	118
Will Association Of Son And Water Conservation Districts	2,180	5.4070	118
Yellow Medicine County	2,100		110
Association Of Minnesota Counties	5,155	11.45%	590
Association of Minnesota Counties	5,155	11.4370	<u> </u>
Yellow Medicine East ISD # 2190	0,100		070
Minnesota Rural Education Association	2,375	21.99%	522
Minnesota School Boards Association	2,597	12.69%	330
	4,972		852
Yellow Medicine River Watershed District	,		
Minnesota Association Of Watershed Districts	1,794	22.60%	405
	1,794		405
Yellow Medicine SWCD	,		
Mn Association Of Soil And Water Conservation Districts	1,780	5.40%	96
	1,780		96
Zumbrota-Mazeppa ISD # 2805			
Minnesota Rural Education Association	2,375	21.99%	522

	Total	Proportion	Total Dues
Name of Entity Association Name	Dues Paid	Used for	Used for Lobbying
Minnesota School Boards Association	2,584	12.69%	328
	4,959		850
<b>Total for All Entities</b>	7,850,956	_	1,840,174

### Table 5Lobbying Expenditures by Associations of Local Governments

Association Name	Total Dues Paid	Total Association Revenues	Total Lobbying Expense	Proportion of Dues Spent on Lobbying	Total Dues Spent on Lobbying
Arrowhead Counties Association	17,200	17,550	14,000	81.40%	14,000
Association of Metropolitan Municipalities	407,635	434,112	119,845	29.40%	119,845
Association of Metropolitan School Districts	245,000	247,000	73,500	30.00%	73,500
Association of Minnesota Counties	908,742	2,563,120	104,051	11.45%	104,051
Coalition of Greater Minnesota Cities	826,380	826,380	252,046	30.50%	252,046
Coalition of Utility Cities	115,999	115,999	43,778	37.74%	43,778
Consortium for Legislation for Lake Superior Schools	16,035	16,035	8,066	50.30%	8,066
Highway 14 Partnership	26,515	47,165	14,530	54.80%	14,530
Highway 53 Task Force	8,000	12,000	12,000	100.00%	8,000
League of Minnesota Cities	1,914,885	4,416,979	443,714	10.05%	192,446
Metropolitan Inter-County Association	422,131	447,645	139,303	33.00%	139,303
Minnesota Association of Small Cities	113,434	113,434	113,434	100.00%	113,434
Minnesota Association of Watershed Districts	66,469	109,085	24,671	22.60%	15,022
Minnesota Counties Utility Coalition	36,000	36,000	36,000	100.00%	36,000
Minnesota Environmental Science and Economic Review Board	115,278	119,278	1,845	1.60%	1,844
Minnesota Rural Counties Caucus	40,000	40,000	20,000	50.00%	20,000
Minnesota Rural Education Association	267,413	337,454	58,854	21.99%	58,804
Minnesota School Boards Association	999,552	2,517,290	319,365	12.69%	126,843
MN Association of Soil and Water Conservation Districts	174,776	452,500	24,480	5.40%	9,438
Municipal Legislative Commission	139,907	142,722	83,944	60.00%	83,944
North Metro Crossing Coalition	131,500	134,149	91,500	69.58%	91,500
North Metro Highway 10 Corridor Coalition	27,499	27,583	16,200	58.91%	16,200
North Metro Highway 100 Council	36,250	36,341	24,250	66.90%	24,250
North Metro I35W Corridor Coalition	92,999	505,809	5,516	5.93%	5,516
North Metro Mayors Association	278,877	363,108	46,070	16.52%	46,070
Range Association of Municipalities and Schools	39,700	147,851	30,000	24.00%	9,528
Schools for Equity in Education	243,413	245,079	104,035	42.74%	104,035
Suburban Transit Association	77,964	78,554	46,778	60.00%	46,778
West Suburban School District Association	61,403	61,403	61,403	100.00%	61,403
Total	7,850,956	14,611,625	2,333,179		1,840,174

#### Scope and Methodology of Report

This report on the lobbying expenditures of Minnesota counties, cities, school districts and metropolitan agencies is prepared in accordance with Minnesota Statutes §6.76. The statute requires that:

"(a)On or before January 31 of each year, all counties, cities, school districts, metropolitan agencies, regional railroad authorities, and the metropolitan council shall report to the state auditor, on forms prescribed by the auditor, their estimated expenditures paid for the previous calendar year to a lobbyist as defined in section 10A.01, subdivision 11, except payments to associations of local governments that are reported under paragraph (b), and to any staff person not registered as a lobbyist, over 25 percent of whose time is spent during the legislative session on legislative matters.

(b) Associations of local governments subject to this section shall report annually, on or before January 31, to the state auditor and the association's members the proportionate amount of each member's dues spent for lobbying purposes."

Many state policies, and appropriation and tax laws established by the Minnesota Legislature and state administrative agencies have a direct impact on Minnesota's local governments. Therefore, it is appropriate that local governments work with the legislature and administrative agencies in the development of these laws and administrative processes. *This report is not intended to question the appropriate role of local governments in the state's legislative and administrative processes. Instead, it is intended to inform Minnesota citizens and policy makers of the amount spent by their local governments to lobby the legislature.* 

The Office of the State Auditor (OSA) has collected and published this data for lobbying expenditures made by local governments since 1989. This is the fifth year that associations whose membership includes local governments were required to report their lobbying expenditures to the OSA. Because of the inclusion of local government associations, the data presented in this report are not comparable with reports prior to the 1997 report. This report summarizes local government lobbying expenditures during calendar year 2001.

In January of 2002, a lobbying reporting form was mailed to all local governments required to report information on their lobbying activities in accordance with Minnesota Statutes §6.76. The OSA also mailed a separate reporting form to local government associations. The list of local government associations was developed by reviewing a list of all associations that were registered with the Campaign Finance and Public Disclosure Board (formerly known as the Ethical Practices Board). The lobbying expenditures are the amounts reported by local governments and local government associations. The Office of the State Auditor did not attempt to verify the accuracy of those amounts.

This page left blank intentionally

#### Appendix A

Office of the State Auditor 2001 Local Government Lobbying Expenditure Reporting Form This page left blank intentionally

### Office of the State Auditor Local Government Lobbying Reporting Form



Office of the State Auditor Suite 400, 525 Park Street St. Paul, Minnesota 55103 Phone: (651) 297-3678 Fax: (651) 282-2391 E-mail: gid@osa.state.mn.us Web site: www.osa.state.mn.us

#### Name of Entity \_\_\_\_\_ For the Year Ended December 31, 2001

Please complete this form per Minn. Stat. Sec. 6.76 and return it by February 15, 2002.

_	Name	Title	Phone #	E-mail Address**
Primary Financial Officer*:				
Form Preparer*:				
Other**:				
Other**:				

\* Please supply all the information requested on these lines. If the Primary Financial Officer is the Form Preparer, only complete the Primary Financial Officer Line.

\*\* If you or any one else would like to be notified by e-mail when the 2001 Local Government Lobbying Report is posted on the State Auditor's web site, please clearly print or type the e-mail address(es) under the E-mail Address column above.

#### 2001 Local Government Lobbying Expenditures Reporting Form

#### **Contract Lobbyists Retained by the Political Subdivision (DO NOT include association dues)**

Name of Contract Lobbyist (Firm Name)	Address	Total Cost of Contract and Expense Reimbursements

#### **Employee Lobbying**

Please list all employees who spend over 25 percent of their time during the legislative session on legislative matters

 ·	 

I hereby certify to the best of my knowledge the information provided on this form is accurate and complete.

Name of the senior elected or appointed official (please type or print):


Signature of the senior elected or appointed official:

150

#### Appendix B

Office of the State Auditor 2001 Lobbying Cost Reporting Form for Associations of Local Governments This page left blank intentionally

### Office of the State Auditor 2001 Lobbying Cost Reporting Form for Associations of Local Governments



Office of the State Auditor Suite 400, 525 Park Street St. Paul, Minnesota 55103 Phone: (651) 297-3678 Fax: (651) 282-2391 E-mail: gid@osa.state.mn.us Web site: www.osa.state.mn.us

#### Name of Entity \_\_\_\_\_ For the Year Ended December 31, 2001

Please complete this form per Minn. Stat. Sec. 6.76 and return it by February 15, 2002.

_	Name	Title	Phone #	E-mail Address**
Primary Financial Officer*:				
Form Preparer*:				
Other**:				
Other**:_				

\* Please supply all the information requested on these lines. If the Primary Financial Officer is the Form Preparer, only complete the Primary Financial Officer Line.

\*\* If you or any one else would like to be notified by e-mail when the 2001 Local Government Lobbying Report is posted on the State Auditor's web site, please clearly print or type the e-mail address(es) under the E-mail Address column above.

#### Office of the State Auditor 2001 Lobbying Cost Reporting Form for Associations of Local Governments

Name of Association:	
Person Completing Form:	Phone Number: ( )
Address :	Fax Number: ( )
	E-Mail:
City, Zip Code	-
Total dues paid by all association members:	_(Please round to the nearest dollar)
Total revenues of association (including dues):	(Please round to the nearest dollar)
Total amount association spent on lobbying:	_(Please round to the nearest dollar)
Proportion (percentage) of each member's dues spent on lobbying:	%

Please list all association members, their respective dues, and the proportion of dues used for lobbying: (*Please feel free to attach your own worksheet with the following information.*)

	Total Dues Paid	Proportion (Percentage) of Dues	Actual Amount Spent on Lobbying
Member Name	(Please Round)	Spent on Lobbying	(Please Round)
(Continue on back of form if necessary)			

I hereby certify to the best of my knowledge the information provided on this form is accurate and complete.

Signature of association president or other head official:

Print Name: \_\_\_\_\_\_

#### RECENT REPORTS FROM THE OFFICE OF THE STATE AUDITOR GOVERNMENT INFORMATION DIVISION

#### **ANNUAL REPORTS:**

i

i

i

- ! An Analysis of Minnesota's Municipal Liquor Store Operations in 2000 This annual report details the sales and profits of Minnesota's municipally-owned and operated liquor stores. April 2002
- ! Revenues, Expenditures and Debt of Minnesota Cities Over 2,500 in Population December 31, 2000 This annual report lists the sources and amounts of revenues, expenditures and outstanding debt for Minnesota cities over 2,500 in population during the most recent year. It also examines enterprise operations and the fund balances for the general and special revenue funds. May 2002
- ! Revenues, Expenditures and Debt of Minnesota Cities Under 2,500 in Population December 31, 2000 This annual report lists the sources and amounts of revenues, expenditures and outstanding debt for Minnesota cities under 2,500 in population during the most recent year. It also examines enterprise operations. July 2002.
  - 2001 Local Government Lobbying Expenditures This annual report lists what local governments spend to lobby the Legislature and agencies of the state administration. October 2002
- ! 2002 Budget Data for Minnesota Counties Together With 2001 Revised Budgets This annual report analyzes the unaudited revenues and expenditures budgeted for 2002 by county. It includes comparisons with 2001 budget data. September 2002.
- ! 2002 Budget Data Together With 2001 Revised Budget Data Cities Over 2,500 in Population This annual report analyzes the unaudited revenues and expenditures budgeted for 2002 by cities over 2,500 in population. It includes comparisons with 2001 budget data. August 2002
- ! 2000 Budget Data Together With 1999 Revised Budget Data Cities Under 2,500 in Population This annual report analyzes the unaudited revenues and expenditures budgeted for 2000 by cities under 2,500 in population. It includes comparisons with 1999 budget data. October 2000
- Revenues, Expenditures and Debt of the Towns in Minnesota December 31, 2000
   This annual report lists the sources and amounts of revenues, expenditures and outstanding debt for Minnesota towns for the most recent fiscal year. April 2002
  - Revenues, Expenditures and Debt of Minnesota Counties December 31, 2000
     This annual report lists the sources and audited amounts of revenues, expenditures and debt for Minnesota counties during the most recent fiscal year. It includes analysis of counties' enterprise operations and the fund balances for the general and special revenue funds. September 2002
  - Legal Costs Survey July 1999 through June 2000 This annual report details the expenditure of public funds for legal services incurred to defend all counties, cities of the first, second, and third class, and school districts with enrollment exceeding 100 students, from lawsuits and amounts paid in voluntary settlements or judgements in any lawsuit. December 2001
- 2001 Criminal Forfeitures in the State of Minnesota
   This annual report describes the amount of property and cash seized by law enforcement agents in 2001 criminal forfeitures and what happens to the forfeited items. September 2002
- ! Ranking of 2000 Per Capita Expenditures of Cities Over 2,500 in Population This annual report compares the per capita expenditures and debt of cities over 2,500 in population. May 2002
- ! Ranking of 2000 Per Capita Expenditures and Long-Term Debt Counties for the Year Ending December 31, 2000 This annual report ranks counties on the 10 current expenditure categories, total capital outlay and total debt service expenditures by both dollar amount and per capita dollar amount. It also ranks counties on outstanding long-term debt by both dollar amount and per capita dollar amount. September 2002

If you are interested in one of these recent reports, they are available on our web site at www.osa.state.mn.us. You can also call our office at (651) 297-3688 or email us at gid@osa.state.mn.us to request a copy of the report.