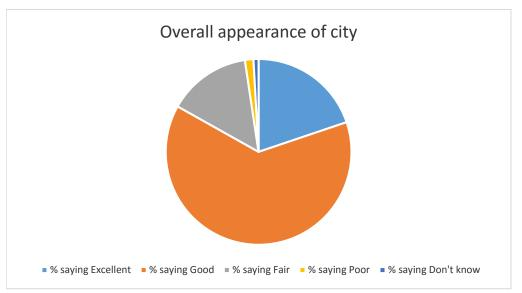
RESOLUTION NO. 34- 2016

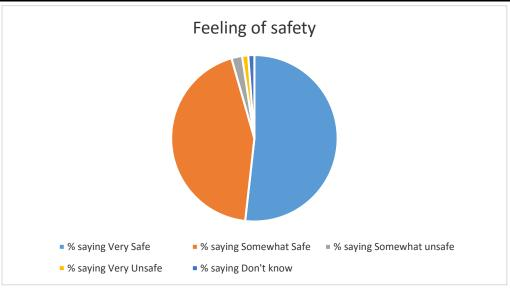
Councilmem	ber <u>Lynch</u> introduced the following resolution and moved for its
adoption:	
WHEREAS	, Benefits to the City of Sartell for participation in the Minnesota Council on Local
	Results and Innovation's comprehensive performance measurement program are
	outlined in MS 6.91 and include eligibility for a reimbursement as set by State statute; and
WHEREAS	, Any city/county participating in the comprehensive performance measurement
	program is also exempt from levy limits for taxes, if levy limits are in effect; and
WHEREAS	The City Council of Sartell has adopted and implemented at least 10 of the
	performance measures, as developed by the Council on Local Results and Innovation, and a system to use this information to help plan, budget, manage and
	evaluate programs and processes for optimal future outcomes; and
NOW THE	REFORE LET IT BE RESOLVED THAT, The City Council of Sartell will continue to report the results of the performance measures to its citizenry by the
	end of the year through posting on the city's website, and/or through a public
	hearing at which the budget and levy will be discussed and public input allowed.
DE LE ELLO	FILED DESCOLVED. The City Council of Contail will only in the Alex Office of the
	THER RESOLVED, The City Council of Sartell will submit to the Office of the the actual results of the performance measures adopted by the city/county.
	The second control of the perfections of the conjugate of
TPI C :	
	g resolution was duly seconded by Councilmember Hennes being taken thereon, the following members voted in favor thereof: Mayor Nicoll
Council me	mbers Braig-Lindstrom, Hennes, Lynch , the
following me	mbers voted against: None; the following members abstained:
None	; the following members were absent: Council member Peterson
WHE	REUPON, said resolution was declared duly passed and adopted this 13 th day of
June, 2016.	
	Swell au hist
	MAYOR MAYOR
Ma.	
-// Vary	Herovanne
CITY ADDI	NISYKATUK

SEAL

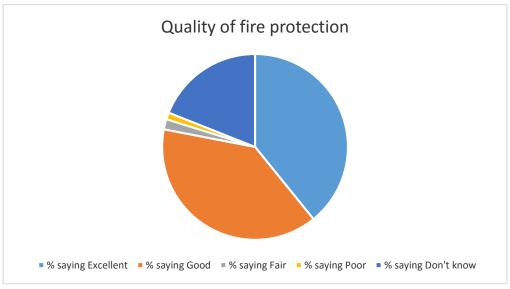
How would you rate the overall appearance of	
the city?	
# saying Excellent	67
# saying Good	214
# saying Fair	49
# saying Poor	5
# saying Don't know	3
Total Responses	338
% saying Excellent	20%
% saying Good	63%
% saying Fair	14%
% saying Poor	1%
% saying Don't know	1%



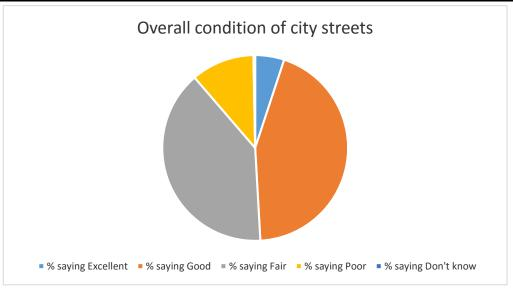
	How would you describe your overall feeling of safety in the city?
# saying Very Safe	175
# saying Somewhat Safe	148
# saying Somewhat unsafe	7
# saying Very Unsafe	4
# saying Don't know	4
Total Responses	338
O/ applied Name Cafe	F20/
% saying Very Safe	52%
% saying Somewhat Safe	44%
% saying Somewhat unsafe	2%
% saying Very Unsafe	1%
% saying Don't know	1%



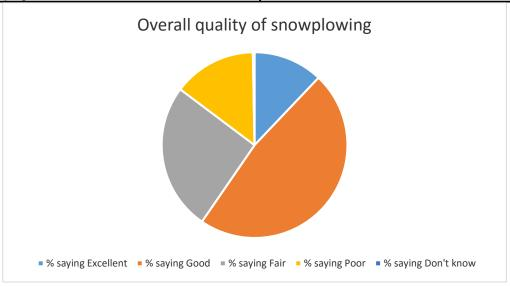
	How would you rate the overall quality of fire protection services in the city?
# saying Excellent	132
# saying Good	131
# saying Fair	6
# saying Poor	4
# saying Don't know	64
Total Responses	337
% saying Excellent	39%
% saying Good	39%
% saying Fair	2%
% saying Poor	1%
% saying Don't know	19%



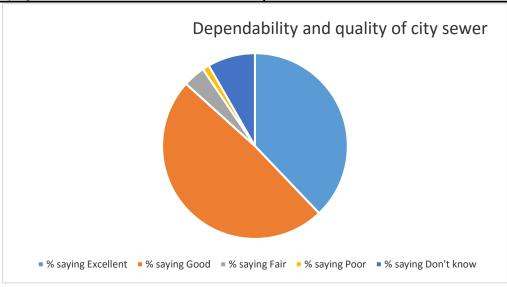
	How would you rate the overall condition of city streets?
# saying Excellent	17
# saying Good	148
# saying Fair	133
# saying Poor	37
# saying Don't know	1
Total Responses	336
% saying Excellent	5%
% saying Good	44%
% saying Fair	40%
% saying Poor	11%
% saying Don't know	0%



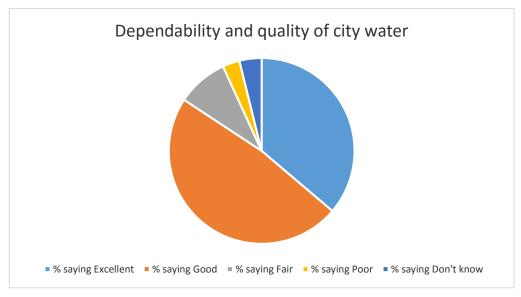
	How would you rate the overall quality of snowplowing on city streets?
# saying Excellent	41
# saying Good	161
# saying Fair	87
# saying Poor	49
# saying Don't know	1
Total Responses	339
% saying Excellent	12%
% saying Good	47%
% saying Fair	26%
% saying Poor	14%
% saying Don't know	0%



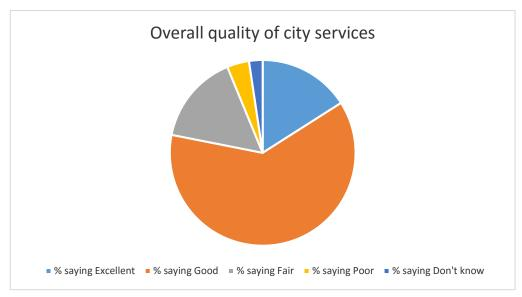
	How would you rate the dependability and overall quality of city sanitary sewer service?
# saying Excellent	128
# saying Good	165
# saying Fair	13
# saying Poor	4
# saying Don't know	28
Total Responses	338
% saying Excellent	38%
% saying Good	49%
% saying Fair	4%
% saying Poor	1%
% saying Don't know	8%



	How would you rate the dependability and overall quality of the city water supply?
# saying Excellent	122
# saying Good	162
# saying Fair	30
# saying Poor	10
# saying Don't know	13
Total Responses	337
0/ '	9994
% saying Excellent	36%
% saying Good	48%
% saying Fair	9%
% saying Poor	3%
% saying Don't know	4%

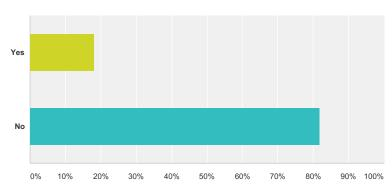


	How would you rate the overall quality of services provided by the city?
# saying Excellent	54
# saying Good	210
# saying Fair	53
# saying Poor	13
# saying Don't know	8
Total Responses	338
0/ '	400/
% saying Excellent	16%
% saying Good	62%
% saying Fair	16%
% saying Poor	4%
% saying Don't know	2%



Q1 Do you live within Neighborhood 4 as seen in the map below (You do not have to live within Neighborhood 4 to take the survey)?

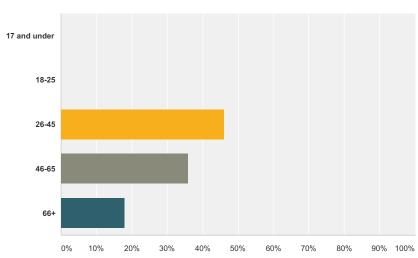




Answer Choices	Responses
Yes	18.18% 14
No	81.82% 63
Total	77

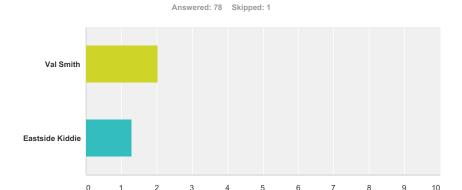
Q2 What age group are you in?

Answered: 78 Skipped: 1



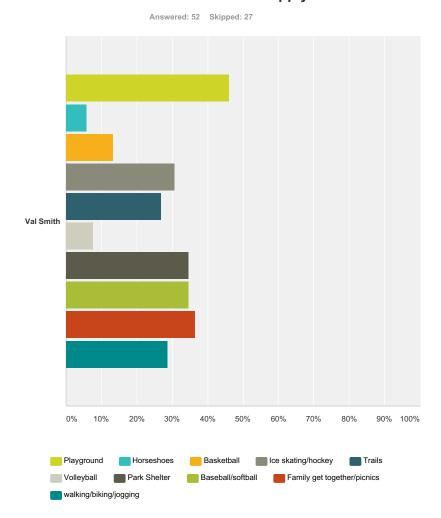
Answer Choices	Responses	
17 and under	0.00%	0
18-25	0.00%	0
26-45	46.15%	36
46-65	35.90%	28
66+	17.95%	14
Total		78

Q3 How often do you visit the following parks?



	Never	Few times during the year	Once a month	More than once a month	Weekly	Total	Weighted Average
Val Smith	33.33% 26	53.85% 42	1.28% 1	0.00% 0	11.54% 9	78	2.03
Eastside Kiddie	76.71% 56	20.55% 15	1.37% 1	0.00% O	1.37%	73	1.29

Q4 What are some reasons that bring you to Val Smith park and which amenities do you use? Please mark all that apply.



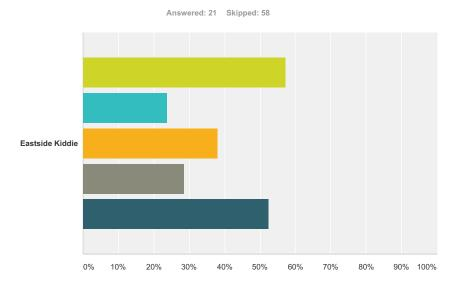
Playground

Walking/biking/jogging

Basketball

Val	46.15%	5.77%	13.46%	30.77%	26.92%	7.69%	34.62%	34.62%	36.54%	28.85%	
Smith	24	3	7	16	14	4	18	18	19	15	52

Q5 What are some reasons that bring you to Eastside Kiddie park and which amenities do you use? Please mark all that apply.

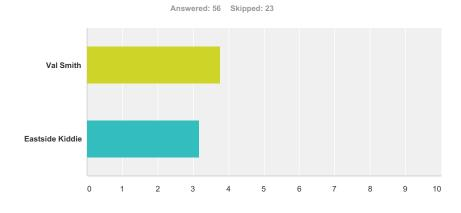


	Playground	Basketball	Open space	Family get together/picnics	Walking/biking/jogging	Total Respondents
Eastside Kiddie	57.14%	23.81%	38.10%	28.57%	52.38%	
	12	5	8	6	11	21

Open space

Family get together/picnics

Q6 Please rate your happiness with the amenities offered at each park (1 being very unhappy and 5 being very happy)

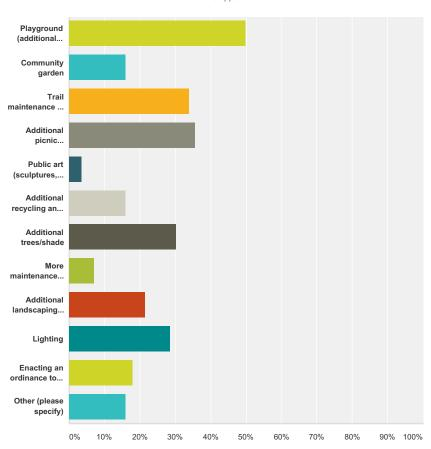


	1	2	3	4	5	Total	Weighted Average
Val Smith	1.79%	10.71%	25.00%	35.71%	26.79%		
	1	6	14	20	15	56	3.75
Eastside Kiddie	10.53%	7.89%	47.37%	21.05%	13.16%		
	4	3	18	8	5	38	3.18

Q7 What are the top three priorities for Val

Smith park?

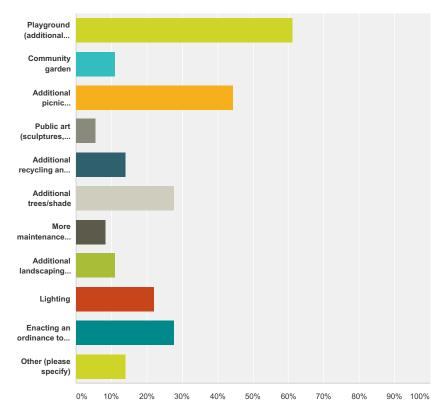
Answered: 56 Skipped: 23



swer Choices	Responses	Responses	
Playground (additional equipment, upgrade current equipment)	50.00%	28	
Community garden	16.07%	9	
Trail maintenance or additional trail connections	33.93%	19	
Additional picnic tables/benches	35.71%	20	
Public art (sculptures, paintings)	3.57%	2	
Additional recycling and trash receptacles	16.07%	g	
Additional trees/shade	30.36%	17	
More maintenance (weed cutting, tree trimming, garbage removal)	7.14%	4	
Additional landscaping (shrubs, gardens, other plantings)	21.43%	12	
Lighting	28.57%	16	
Enacting an ordinance to be smoke free	17.86%	10	
Other (please specify)	16.07%	9	
tal Respondents: 56			

Q8 What are the top three priorities for Eastside Kiddie park?

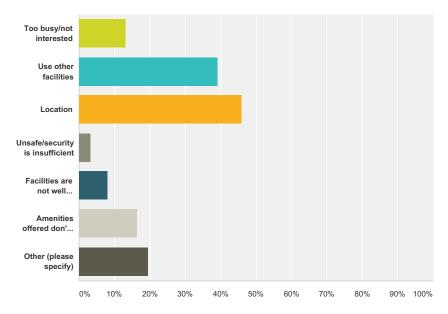
Answered: 36 Skipped: 43



swer Choices	Responses	Responses	
Playground (additional equipment, upgrade current equipment)	61.11%	2	
Community garden	11.11%		
Additional picnic tables/benches	44.44%	1	
Public art (sculptures, paintings)	5.56%		
Additional recycling and trash receptacles	13.89%		
Additional trees/shade	27.78%		
More maintenance (weed cutting, tree trimming, garbage removal)	8.33%		
Additional landscaping (shrubs, gardens, other plantings)	11.11%		
Lighting	22.22%		
Enacting an ordinance to be smoke free	27.78%		
Other (please specify)	13.89%		
tal Respondents: 36			

Q9 What are some reasons that keep you from visiting Val Smith and Eastside Kiddie Park? Please mark all that apply.

Answered: 61 Skipped: 18



swer Choices	Responses	Responses	
Too busy/not interested	13.11%		
Use other facilities	39.34%	24	
Location	45.90%	2	
Unsafe/security is insufficient	3.28%		
Facilities are not well maintained	8.20%		
Amenities offered don't match needs	16.39%	1	
Other (please specify)	19.67%	1	
al Respondents: 61			

Q10 Please share any final ideas on how Val Smith and Eastside Kiddie can be improved and enjoyed by more people of all demographics, ages, and abilities.

Answered: 24 Skipped: 55

City of Sartell - 2015 Report - Supplemental City ISO Rating - 4 Taxable Market Value Increased From Pay 2015 to Pay 2016 by 5.03%