## State of Minnesota



Julie Blaha State Auditor

# Arrowhead Regional Corrections Duluth, Minnesota

Year Ended December 31, 2019

#### **Description of the Office of the State Auditor**

The mission of the Office of the State Auditor is to oversee local government finances for Minnesota taxpayers by helping to ensure financial integrity and accountability in local governmental financial activities.

Through financial, compliance, and special audits, the State Auditor oversees and ensures that local government funds are used for the purposes intended by law and that local governments hold themselves to the highest standards of financial accountability.

The State Auditor performs approximately 100 financial and compliance audits per year and has oversight responsibilities for over 3,300 local units of government throughout the state. The office currently maintains five divisions:

Audit Practice – conducts financial and legal compliance audits of local governments;

**Government Information** – collects and analyzes financial information for cities, towns, counties, and special districts;

**Legal/Special Investigations** – provides legal analysis and counsel to the Office and responds to outside inquiries about Minnesota local government law; as well as investigates allegations of misfeasance, malfeasance, and nonfeasance in local government;

**Pension** – monitors investment, financial, and actuarial reporting for Minnesota's local public pension funds; and

**Tax Increment Financing** – promotes compliance and accountability in local governments' use of tax increment financing through financial and compliance audits.

The State Auditor serves on the State Executive Council, State Board of Investment, Land Exchange Board, Public Employees Retirement Association Board, Minnesota Housing Finance Agency, and the Rural Finance Authority Board.

Office of the State Auditor 525 Park Street, Suite 500 Saint Paul, Minnesota 55103 (651) 296-2551 state.auditor@osa.state.mn.us www.auditor.state.mn.us

This document can be made available in alternative formats upon request. Call 651-296-2551 [voice] or 1-800-627-3529 [relay service] for assistance; or visit the Office of the State Auditor's web site: www.auditor.state.mn.us.

# Arrowhead Regional Corrections Duluth, Minnesota

Year Ended December 31, 2019



Audit Practice Division
Office of the State Auditor
State of Minnesota



#### TABLE OF CONTENTS

Introductory Section Organization Organization Organization  Financial Section Independent Auditor's Report Management's Discussion and Analysis Basic Financial Statements Government-Wide Financial Statements Statement of Net Position Statement of Activities 1 Statement of Activities 2 13 Fund Financial Statements Governmental Fund Balance Sheet - General Fund Balance Sheet to the Government-Wide Statement of Net Position—Governmental Activities Activities Statement of Revenues, Expenditures, and Changes in Fund Balance - General Fund Reconciliation of the Statement of Revenues, Expenditures, and Changes in Fund Balance - General Fund Reconciliation of the Statement of Revenues, Expenditures, and Changes in Fund Balance - General Fund Reconciliation of the Statement of Revenues, Expenditures, and Changes in Fund Balance of the General Fund to the Government-Wide Statement of Activities—Governmental Activities Required Supplementary Information Budgetary Comparison Schedule – General Fund Activities Required Supplementary Information Budgetary Comparison Schedule – General Fund Schedule of Changes in Total OPEB Liability and Related Ratios – Other Postemployment Benefits PERA General Employees Retirement Plan Schedule of Proportionate Share of Net Pension Liability A-3 Schedule of Proportionate Share of Net Pension Liability A-4 Stream A-5 Schedule of Proportionate Share of Net Pension Liability A-5 Schedule of Contributions Notes to the Required Supplementary Information Statement Plan Schedule of Contributions Notes to the Required Supplementary Information		Exhibit	Page
Financial Section  Independent Auditor's Report  Independent Auditor's Report  Independent Auditor's Report  Basic Financial Statements Government-Wide Financial Statements Statement of Net Position  Statement of Activities  Independent Fund  Statement of Activities  Independent Fund  Balance Sheet – General Fund  Balance Sheet – General Fund Balance Sheet to the Government-Wide Statement of Net Position—Governmental  Activities  Statement of Revenues, Expenditures, and Changes in Fund  Balance – General Fund  Balance – General Fund  Balance – General Fund  Reconciliation of the Statement of Revenues, Expenditures, and Changes in Fund  Balance – General Fund  Reconciliation of the Statement of Revenues, Expenditures, and Changes in Fund Balance of the General Fund to the Government-Wide Statement of Activities—Governmental  Activities  Required Supplementary Information  Budgetary Comparison Schedule – General Fund  Required Supplementary Information  Budgetary Comparison Schedule – General Fund  Schedule of Changes in Total OPEB Liability and Related  Ratios – Other Postemployment Benefits  PERA General Employees Retirement Plan  Schedule of Contributions  PERA Public Employees Local Government Correctional Service  Retirement Plan  Schedule of Proportionate Share of Net Pension Liability  A-5  Schedule of Proportionate Share of Net Pension Liability  A-6  Schedule of Contributions  A-6  S3	Introductory Section		
Independent Auditor's Report  Management's Discussion and Analysis  Basic Financial Statements  Government-Wide Financial Statements  Statement of Net Position  Statement of Activities  Fund Financial Statements  Governmental Fund  Balance Sheet – General Fund Balance Sheet to the Government-Wide Statement of Net Position—Governmental  Activities  Activities  Statement of Revenues, Expenditures, and Changes in Fund  Balance – General Fund  Balance – General Fund Balance of the General Fund balance of the Government-Wide Statement of Revenues, Expenditures, and Changes in Fund  Balance – General Fund  Balance – General Fund to the Governmental Fund balance of the General Fund to the Government-Wide Statement of Revenues, Expenditures, and Changes in Fund Balance of the General Fund to the Government-Wide Statement of Activities—Governmental  Activities  Required Supplementary Information  Budgetary Comparison Schedule – General Fund  Required Supplementary Information  Budgetary Comparison Schedule – General Fund  Ratios – Other Postemployment Benefits  PERA General Employees Retirement Plan  Schedule of Changes in Total OPEB Liability and Related  Ratios – Other Postemployment Benefits  A-2 49  PERA General Employees Retirement Plan  Schedule of Contributions  A-4 51  PERA Public Employees Local Government Correctional Service  Retirement Plan  Schedule of Proportionate Share of Net Pension Liability  A-5 52  Schedule of Contributions  A-6 53			1
Independent Auditor's Report  Management's Discussion and Analysis  Basic Financial Statements  Government-Wide Financial Statements  Statement of Net Position  Statement of Activities  Fund Financial Statements  Governmental Fund  Balance Sheet – General Fund Balance Sheet to the Government-Wide Statement of Net Position—Governmental  Activities  Activities  Statement of Revenues, Expenditures, and Changes in Fund  Balance – General Fund  Balance – General Fund Balance of the General Fund balance of the Government-Wide Statement of Revenues, Expenditures, and Changes in Fund  Balance – General Fund  Balance – General Fund to the Governmental Fund balance of the General Fund to the Government-Wide Statement of Revenues, Expenditures, and Changes in Fund Balance of the General Fund to the Government-Wide Statement of Activities—Governmental  Activities  Required Supplementary Information  Budgetary Comparison Schedule – General Fund  Required Supplementary Information  Budgetary Comparison Schedule – General Fund  Ratios – Other Postemployment Benefits  PERA General Employees Retirement Plan  Schedule of Changes in Total OPEB Liability and Related  Ratios – Other Postemployment Benefits  A-2 49  PERA General Employees Retirement Plan  Schedule of Contributions  A-4 51  PERA Public Employees Local Government Correctional Service  Retirement Plan  Schedule of Proportionate Share of Net Pension Liability  A-5 52  Schedule of Contributions  A-6 53			
Management's Discussion and Analysis  Basic Financial Statements Government-Wide Financial Statements  Statement of Net Position 1 1 12 Statement of Net Position 2 13 Fund Financial Statements Governmental Fund 2 13  Fund Financial Statements Governmental Fund 3 14  Reconciliation of the General Fund Balance Sheet to the Government-Wide Statement of Net Position—Governmental Activities 4 15  Statement of Revenues, Expenditures, and Changes in Fund Balance – General Fund 8 5 16  Reconciliation of the Statement of Revenues, Expenditures, and Changes in Fund Balance of the General Fund to the Government-Wide Statement of Revenues, Expenditures, and Changes in Fund Balance of the General Fund to the Government-Wide Statement of Activities—Governmental Activities 6 17  Notes to the Financial Statements 18  Required Supplementary Information Budgetary Comparison Schedule – General Fund Activities A-1  Schedule of Changes in Total OPEB Liability and Related Ratios – Other Postemployment Benefits A-2 49 PERA General Employees Retirement Plan Schedule of Proportionate Share of Net Pension Liability A-3 50 Schedule of Contributions A-4 51 PERA Public Employees Local Government Correctional Service Retirement Plan Schedule of Proportionate Share of Net Pension Liability A-5 52 Schedule of Contributions A-6 53			2
Basic Financial Statements Government-Wide Financial Statements Statement of Net Position 1 1 2 Statement of Activities 2 13 Fund Financial Statements Governmental Fund Balance Sheet – General Fund Balance Sheet to the Government-Wide Statement of Net Position—Governmental Activities 4 15 Statement of Revenues, Expenditures, and Changes in Fund Balance – General Fund 5 16 Reconciliation of the Statement of Revenues, Expenditures, and Changes in Fund Balance – General Fund 5 16 Reconciliation of the Statement of Revenues, Expenditures, and Changes in Fund Balance of the General Fund to the Government-Wide Statement of Activities—Governmental Activities 6 17 Notes to the Financial Statements 18  Required Supplementary Information Budgetary Comparison Schedule – General Fund A-1 47 Schedule of Changes in Total OPEB Liability and Related Ratios – Other Postemployment Benefits A-2 49 PERA General Employees Retirement Plan Schedule of Contributions A-4 51 PERA Public Employees Local Government Correctional Service Retirement Plan Schedule of Proportionate Share of Net Pension Liability A-5 52 Schedule of Contributions A-6 53	<u>.</u>		
Statement of Net Position 1 1 12 Statement of Activities 2 13 Fund Financial Statements Governmental Fund Balance Sheet - General Fund Balance Sheet to the Government-Wide Statement of Net Position—Governmental Activities 4 15 Statement of Revenues, Expenditures, and Changes in Fund Balance - General Fund 5 16 Reconciliation of the Statement of Revenues, Expenditures, and Changes in Fund Balance - General Fund 5 16 Reconciliation of the Statement of Revenues, Expenditures, and Changes in Fund Balance of the General Fund to the Government-Wide Statement of Revenues, Expenditures, and Changes in Fund Balance of the General Fund to the Government-Wide Statement of Activities—Governmental Activities 6 17 Notes to the Financial Statements 18  Required Supplementary Information Budgetary Comparison Schedule - General Fund A-1 47 Schedule of Changes in Total OPEB Liability and Related Ratios - Other Postemployment Benefits A-2 49 PERA General Employees Retirement Plan Schedule of Proportionate Share of Net Pension Liability A-3 50 Schedule of Contributions A-4 51 PERA Public Employees Local Government Correctional Service Retirement Plan Schedule of Proportionate Share of Net Pension Liability A-5 52 Schedule of Proportionate Share of Net Pension Liability A-5 52 Schedule of Contributions A-6 53	•		4
Statement of Net Position 1 12 Statement of Activities 2 13 Fund Financial Statements Governmental Fund Balance Sheet – General Fund Balance Sheet to the Government-Wide Statement of Net Position—Governmental Activities 4 15 Statement of Revenues, Expenditures, and Changes in Fund Balance – General Fund 5 16 Reconciliation of the Statement of Revenues, Expenditures, and Changes in Fund Balance of the General Fund to the Government-Wide Statement of Activities—Governmental Activities 6 17 Notes to the Financial Statements 6 17 Notes to the Financial Statements 7 18  Required Supplementary Information Budgetary Comparison Schedule – General Fund A-1 47 Schedule of Changes in Total OPEB Liability and Related Ratios – Other Postemployment Benefits A-2 49 PERA General Employees Retirement Plan Schedule of Proportionate Share of Net Pension Liability A-3 50 Schedule of Contributions A-4 51 PERA Public Employees Local Government Correctional Service Retirement Plan Schedule of Proportionate Share of Net Pension Liability A-5 52 Schedule of Contributions A-6 53			
Statement of Activities 2 13 Fund Financial Statements Governmental Fund Balance Sheet – General Fund 3 14 Reconciliation of the General Fund Balance Sheet to the Government-Wide Statement of Net Position—Governmental Activities 4 15 Statement of Revenues, Expenditures, and Changes in Fund Balance – General Fund 5 16 Reconciliation of the Statement of Revenues, Expenditures, and Changes in Fund Balance of the General Fund to the Government-Wide Statement of Activities—Governmental Activities 6 17 Notes to the Financial Statements 6 17 Notes to the Financial Statements 7 18  Required Supplementary Information Budgetary Comparison Schedule – General Fund A-1 47 Schedule of Changes in Total OPEB Liability and Related Ratios – Other Postemployment Benefits A-2 49 PERA General Employees Retirement Plan Schedule of Proportionate Share of Net Pension Liability A-3 50 Schedule of Contributions A-4 51 PERA Public Employees Local Government Correctional Service Retirement Plan Schedule of Proportionate Share of Net Pension Liability A-5 52 Schedule of Contributions A-6 53			
Fund Financial Statements Governmental Fund  Balance Sheet – General Fund Reconciliation of the General Fund Balance Sheet to the Government-Wide Statement of Net Position—Governmental Activities 4 15 Statement of Revenues, Expenditures, and Changes in Fund Balance – General Fund Reconciliation of the Statement of Revenues, Expenditures, and Changes in Fund Balance of the General Fund to the Government-Wide Statement of Activities—Governmental Activities 6 17 Notes to the Financial Statements  Required Supplementary Information Budgetary Comparison Schedule – General Fund Ratios – Other Postemployment Benefits A-2 49 PERA General Employees Retirement Plan Schedule of Proportionate Share of Net Pension Liability A-3 50 Schedule of Contributions A-4 51 PERA Public Employees Local Government Correctional Service Retirement Plan Schedule of Proportionate Share of Net Pension Liability A-5 52 Schedule of Contributions A-6 53			
Governmental Fund  Balance Sheet – General Fund Balance Sheet to the Government-Wide Statement of Net Position—Governmental Activities 4 15 Statement of Revenues, Expenditures, and Changes in Fund Balance – General Fund Balance of Revenues, Expenditures, and Changes in Fund Reconciliation of the Statement of Revenues, Expenditures, and Changes in Fund Balance of the General Fund to the Government-Wide Statement of Activities—Governmental Activities 6 17 Notes to the Financial Statements 18  Required Supplementary Information Budgetary Comparison Schedule – General Fund A-1 47 Schedule of Changes in Total OPEB Liability and Related Ratios – Other Postemployment Benefits A-2 49 PERA General Employees Retirement Plan Schedule of Proportionate Share of Net Pension Liability A-3 50 Schedule of Contributions A-4 51 PERA Public Employees Local Government Correctional Service Retirement Plan Schedule of Proportionate Share of Net Pension Liability A-5 52 Schedule of Contributions A-6 53		2	13
Balance Sheet – General Fund Reconciliation of the General Fund Balance Sheet to the Government-Wide Statement of Net Position—Governmental Activities Activities Activities Activities Activities Balance – General Fund Balance of the Statement of Revenues, Expenditures, and Changes in Fund Balance of the General Fund to the Government-Wide Statement of Activities—Governmental Activities Activities Budgetary Comparison Schedule – General Fund Budgetary Comparison Schedule – General Fund Ratios – Other Postemployment Benefits A-2 PERA General Employees Retirement Plan Schedule of Proportionate Share of Net Pension Liability A-3 Schedule of Contributions A-4 Stephale Deportionate Share of Net Pension Liability A-3 Schedule of Proportionate Share of Net Pension Liability A-5 Schedule of Proportionate Share of Net Pension Liability A-5 Schedule of Proportionate Share of Net Pension Liability A-5 Schedule of Proportionate Share of Net Pension Liability A-5 Schedule of Proportionate Share of Net Pension Liability A-5 Schedule of Proportionate Share of Net Pension Liability A-5 Schedule of Proportionate Share of Net Pension Liability A-5 Schedule of Contributions A-6 S3			
Reconciliation of the General Fund Balance Sheet to the Government-Wide Statement of Net Position—Governmental Activities 4 15 Statement of Revenues, Expenditures, and Changes in Fund Balance – General Fund 5 16 Reconciliation of the Statement of Revenues, Expenditures, and Changes in Fund Balance of the General Fund to the Government-Wide Statement of Activities—Governmental Activities 6 17 Notes to the Financial Statements 18  Required Supplementary Information Budgetary Comparison Schedule – General Fund A-1 47 Schedule of Changes in Total OPEB Liability and Related Ratios – Other Postemployment Benefits A-2 49 PERA General Employees Retirement Plan Schedule of Proportionate Share of Net Pension Liability A-3 50 Schedule of Contributions A-4 51 PERA Public Employees Local Government Correctional Service Retirement Plan Schedule of Proportionate Share of Net Pension Liability A-5 52 Schedule of Contributions A-6 53			
Government-Wide Statement of Net Position—Governmental Activities 4 15  Statement of Revenues, Expenditures, and Changes in Fund Balance – General Fund 5 16  Reconciliation of the Statement of Revenues, Expenditures, and Changes in Fund Balance of the General Fund to the Government-Wide Statement of Activities—Governmental Activities 6 17  Notes to the Financial Statements 18  Required Supplementary Information Budgetary Comparison Schedule – General Fund A-1 47  Schedule of Changes in Total OPEB Liability and Related Ratios – Other Postemployment Benefits A-2 49  PERA General Employees Retirement Plan Schedule of Proportionate Share of Net Pension Liability A-3 50  Schedule of Contributions A-4 51  PERA Public Employees Local Government Correctional Service Retirement Plan Schedule of Proportionate Share of Net Pension Liability A-5 52 Schedule of Contributions A-6 53		3	14
Activities 4 15  Statement of Revenues, Expenditures, and Changes in Fund Balance – General Fund 5 16  Reconciliation of the Statement of Revenues, Expenditures, and Changes in Fund Balance of the General Fund to the Government-Wide Statement of Activities—Governmental Activities 6 17  Notes to the Financial Statements 18  Required Supplementary Information Budgetary Comparison Schedule – General Fund A-1 47  Schedule of Changes in Total OPEB Liability and Related Ratios – Other Postemployment Benefits A-2 49  PERA General Employees Retirement Plan Schedule of Proportionate Share of Net Pension Liability A-3 50  Schedule of Contributions A-4 51  PERA Public Employees Local Government Correctional Service Retirement Plan Schedule of Proportionate Share of Net Pension Liability A-5 52  Schedule of Contributions A-6 53			
Statement of Revenues, Expenditures, and Changes in Fund Balance – General Fund Belance – General Fund Belance – General Fund Belance – General Fund Belance of the Statement of Revenues, Expenditures, and Changes in Fund Balance of the General Fund to the Government-Wide Statement of Activities—Governmental Activities Belance – General Fund Belance – General Statements Budgetary Comparison Schedule – General Fund Belance – General F	Government-Wide Statement of Net Position—Governmental		
Balance – General Fund Reconciliation of the Statement of Revenues, Expenditures, and Changes in Fund Balance of the General Fund to the Government-Wide Statement of Activities—Governmental Activities 6 17 Notes to the Financial Statements  Required Supplementary Information Budgetary Comparison Schedule – General Fund Activity and Related Ratios – Other Postemployment Benefits A-2 PERA General Employees Retirement Plan Schedule of Proportionate Share of Net Pension Liability A-3 Schedule of Contributions A-4 Step PERA Public Employees Local Government Correctional Service Retirement Plan Schedule of Proportionate Share of Net Pension Liability A-5 Schedule of Contributions A-6 S3 Schedule of Contributions A-6 S3	Activities	4	15
Reconciliation of the Statement of Revenues, Expenditures, and Changes in Fund Balance of the General Fund to the Government-Wide Statement of Activities—Governmental Activities 6 17 Notes to the Financial Statements 18  Required Supplementary Information Budgetary Comparison Schedule – General Fund A-1 47 Schedule of Changes in Total OPEB Liability and Related Ratios – Other Postemployment Benefits A-2 49 PERA General Employees Retirement Plan Schedule of Proportionate Share of Net Pension Liability A-3 50 Schedule of Contributions A-4 51 PERA Public Employees Local Government Correctional Service Retirement Plan Schedule of Proportionate Share of Net Pension Liability A-5 52 Schedule of Contributions A-6 53	Statement of Revenues, Expenditures, and Changes in Fund		
and Changes in Fund Balance of the General Fund to the Government-Wide Statement of Activities—Governmental Activities 6 17 Notes to the Financial Statements 18  Required Supplementary Information Budgetary Comparison Schedule – General Fund A-1 47 Schedule of Changes in Total OPEB Liability and Related Ratios – Other Postemployment Benefits A-2 49 PERA General Employees Retirement Plan Schedule of Proportionate Share of Net Pension Liability A-3 50 Schedule of Contributions A-4 51 PERA Public Employees Local Government Correctional Service Retirement Plan Schedule of Proportionate Share of Net Pension Liability A-5 52 Schedule of Contributions A-6 53	Balance – General Fund	5	16
Government-Wide Statement of Activities—Governmental Activities 6 17 Notes to the Financial Statements 18  Required Supplementary Information Budgetary Comparison Schedule – General Fund A-1 47 Schedule of Changes in Total OPEB Liability and Related Ratios – Other Postemployment Benefits A-2 49 PERA General Employees Retirement Plan Schedule of Proportionate Share of Net Pension Liability A-3 50 Schedule of Contributions A-4 51 PERA Public Employees Local Government Correctional Service Retirement Plan Schedule of Proportionate Share of Net Pension Liability A-5 52 Schedule of Contributions A-6 53	Reconciliation of the Statement of Revenues, Expenditures,		
Activities Notes to the Financial Statements  Required Supplementary Information Budgetary Comparison Schedule – General Fund Schedule of Changes in Total OPEB Liability and Related Ratios – Other Postemployment Benefits A-2 PERA General Employees Retirement Plan Schedule of Proportionate Share of Net Pension Liability A-3 Schedule of Contributions A-4 PERA Public Employees Local Government Correctional Service Retirement Plan Schedule of Proportionate Share of Net Pension Liability A-5 Schedule of Proportionate Share of Net Pension Liability A-5 Schedule of Contributions A-6 S3	and Changes in Fund Balance of the General Fund to the		
Notes to the Financial Statements  Required Supplementary Information  Budgetary Comparison Schedule – General Fund Schedule of Changes in Total OPEB Liability and Related Ratios – Other Postemployment Benefits A-2  PERA General Employees Retirement Plan Schedule of Proportionate Share of Net Pension Liability A-3  Schedule of Contributions A-4  PERA Public Employees Local Government Correctional Service Retirement Plan Schedule of Proportionate Share of Net Pension Liability A-5  Schedule of Contributions A-6  Schedule of Contributions A-6  Schedule of Contributions	Government-Wide Statement of Activities—Governmental		
Required Supplementary Information  Budgetary Comparison Schedule – General Fund A-1 47 Schedule of Changes in Total OPEB Liability and Related Ratios – Other Postemployment Benefits A-2 49 PERA General Employees Retirement Plan Schedule of Proportionate Share of Net Pension Liability A-3 50 Schedule of Contributions A-4 51 PERA Public Employees Local Government Correctional Service Retirement Plan Schedule of Proportionate Share of Net Pension Liability A-5 52 Schedule of Contributions A-6 53	Activities	6	17
Budgetary Comparison Schedule – General Fund Schedule of Changes in Total OPEB Liability and Related Ratios – Other Postemployment Benefits A-2 PERA General Employees Retirement Plan Schedule of Proportionate Share of Net Pension Liability A-3 Schedule of Contributions A-4  PERA Public Employees Local Government Correctional Service Retirement Plan Schedule of Proportionate Share of Net Pension Liability A-5 Schedule of Contributions A-6  S2 Schedule of Contributions A-6  S3	Notes to the Financial Statements		18
Budgetary Comparison Schedule – General Fund Schedule of Changes in Total OPEB Liability and Related Ratios – Other Postemployment Benefits A-2 PERA General Employees Retirement Plan Schedule of Proportionate Share of Net Pension Liability A-3 Schedule of Contributions A-4  PERA Public Employees Local Government Correctional Service Retirement Plan Schedule of Proportionate Share of Net Pension Liability A-5 Schedule of Contributions A-6  Schedule of Contributions A-6  A-7  A-8  A-8  A-8  A-8  A-9  A-9  A-9  A-9	Required Supplementary Information		
Schedule of Changes in Total OPEB Liability and Related Ratios – Other Postemployment Benefits A-2 PERA General Employees Retirement Plan Schedule of Proportionate Share of Net Pension Liability A-3 Schedule of Contributions A-4 51 PERA Public Employees Local Government Correctional Service Retirement Plan Schedule of Proportionate Share of Net Pension Liability A-5 Schedule of Contributions A-6 53		A-1	47
Ratios – Other Postemployment Benefits  PERA General Employees Retirement Plan Schedule of Proportionate Share of Net Pension Liability A-3 Schedule of Contributions A-4  PERA Public Employees Local Government Correctional Service Retirement Plan Schedule of Proportionate Share of Net Pension Liability A-5 Schedule of Contributions A-6  53	· · ·	11 1	.,
PERA General Employees Retirement Plan Schedule of Proportionate Share of Net Pension Liability A-3 Schedule of Contributions A-4 51 PERA Public Employees Local Government Correctional Service Retirement Plan Schedule of Proportionate Share of Net Pension Liability A-5 Schedule of Contributions A-6 53	· · · · · · · · · · · · · · · · · · ·	A-2	49
Schedule of Proportionate Share of Net Pension Liability A-3 50 Schedule of Contributions A-4 51 PERA Public Employees Local Government Correctional Service Retirement Plan Schedule of Proportionate Share of Net Pension Liability A-5 52 Schedule of Contributions A-6 53		11 2	17
Schedule of Contributions A-4 51 PERA Public Employees Local Government Correctional Service Retirement Plan Schedule of Proportionate Share of Net Pension Liability A-5 52 Schedule of Contributions A-6 53		A-3	50
PERA Public Employees Local Government Correctional Service Retirement Plan Schedule of Proportionate Share of Net Pension Liability A-5 52 Schedule of Contributions A-6 53	<u> </u>		
Retirement Plan Schedule of Proportionate Share of Net Pension Liability A-5 Schedule of Contributions A-6 53		71 4	31
Schedule of Proportionate Share of Net Pension LiabilityA-552Schedule of ContributionsA-653	1 7		
Schedule of Contributions A-6 53		Δ_5	52
		71 0	

#### TABLE OF CONTENTS

	Exhibit	Page
Financial Section (Continued)		
Supplementary Information Schedule of Intergovernmental Revenue	B-1	61
Management and Compliance Section Independent Auditor's Report on Minnesota Legal Compliance		62



#### ORGANIZATION DECEMBER 31, 2019

			Term Expires
Elected			
Commissioners			
Chair	Frank Jewell	St. Louis County	January 2023
Vice Chair	Beth Olson	St. Louis County	January 2021
<b>Board Member</b>	Richard Brenner	Carlton County	January 2021
<b>Board Member</b>	Robert Deschampe	Cook County	January 2023
<b>Board Member</b>	Wade Pavleck	<b>Koochiching County</b>	January 2023
<b>Board Member</b>	<b>Derrick Goutermont</b>	Lake County	January 2021
Board Member	Rick Hogenson	Lake County	January 2021
<b>Board Member</b>	Keith Nelson	St. Louis County	January 2023
Appointed			
<b>Executive Director</b>	Kay Arola		Indefinite







# STATE OF MINNESOTA OFFICE OF THE STATE AUDITOR

SUITE 500 525 PARK STREET SAINT PAUL, MN 55103-2139

(651) 296-2551 (Voice) (651) 296-4755 (Fax) state.auditor@state.mn.us (E-mail) 1-800-627-3529 (Relay Service)

#### INDEPENDENT AUDITOR'S REPORT

Board of Commissioners Arrowhead Regional Corrections Duluth, Minnesota

#### **Report on the Financial Statements**

We have audited the accompanying financial statements of the governmental activities and the General Fund of Arrowhead Regional Corrections as of and for the year ended December 31, 2019, and the related notes to the financial statements, which collectively comprise Arrowhead Regional Corrections' basic financial statements, as listed in the table of contents.

#### Management's Responsibility for the Financial Statements

Management is responsible for the preparation and fair presentation of these financial statements in accordance with accounting principles generally accepted in the United States of America; this includes the design, implementation, and maintenance of internal control relevant to the preparation and fair presentation of financial statements that are free from material misstatement, whether due to fraud or error.

#### Auditor's Responsibility

Our responsibility is to express opinions on these financial statements based on our audit. We conducted our audit in accordance with auditing standards generally accepted in the United States of America. Those standards require that we plan and perform the audit to obtain reasonable assurance about whether the financial statements are free from material misstatement.

An audit involves performing procedures to obtain audit evidence about the amounts and disclosures in the financial statements. The procedures selected depend on the auditor's judgment, including the assessment of the risks of material misstatement of the financial statements, whether due to fraud or error. In making those risk assessments, the auditor considers internal control relevant to Arrowhead Regional Corrections' preparation and fair presentation of the financial statements in order to design audit procedures that are appropriate in the circumstances, but not for the purpose of expressing an opinion on the effectiveness of Arrowhead Regional Corrections' internal control. Accordingly, we express no such opinion. An audit also includes evaluating the appropriateness of accounting policies used and the reasonableness of significant accounting estimates made by management, as well as evaluating the overall presentation of the financial statements.

We believe that the audit evidence we have obtained is sufficient and appropriate to provide a basis for our audit opinions.

#### **Opinions**

In our opinion, the financial statements referred to above present fairly, in all material respects, the respective financial position of the governmental activities and the General Fund of Arrowhead Regional Corrections as of December 31, 2019, and the respective changes in financial position thereof for the year then ended in accordance with accounting principles generally accepted in the United States of America.

#### **Other Matters**

#### Required Supplementary Information

Accounting principles generally accepted in the United States of America require that the Management's Discussion and Analysis and Required Supplementary Information as listed in the table of contents be presented to supplement the basic financial statements. Such information, although not part of the basic financial statements, is required by the Governmental Accounting Standards Board (GASB), who considers it to be an essential part of financial reporting for placing the basic financial statements in an appropriate operational, economic, or historical context. We have applied certain limited procedures to the required supplementary information in accordance with auditing standards generally accepted in the United States of America, which consisted of inquiries of management about the methods of preparing the information and comparing the information for consistency with management's responses to our inquiries, the basic financial statements, and other knowledge we obtained during our audit of the basic financial statements. We do not express an opinion or provide any assurance on the information because the limited procedures do not provide us with sufficient evidence to express an opinion or provide any assurance.

#### Supplementary Information

Our audit was conducted for the purpose of forming opinions on the financial statements that collectively comprise Arrowhead Regional Corrections' basic financial statements. The Supplementary Information as listed in the table of contents is presented for purposes of additional analysis and is not a required part of the basic financial statements. The Supplementary Information is the responsibility of management and was derived from and relates directly to the underlying accounting and other records used to prepare the basic financial statements. Such information has been subjected to the auditing procedures applied in the audit of the basic financial statements and certain additional procedures, including comparing and reconciling such information directly to the underlying accounting and other records used to prepare the basic financial statements or to the basic financial statements themselves, and other additional procedures in accordance with auditing standards generally accepted in the United States of America. In our opinion, the Supplementary Information is fairly stated, in all material respects, in relation to the basic financial statements as a whole.

/s/Julie Blaha

/s/Greg Hierlinger

JULIE BLAHA STATE AUDITOR GREG HIERLINGER, CPA DEPUTY STATE AUDITOR

July 29, 2020





#### MANAGEMENT'S DISCUSSION AND ANALYSIS DECEMBER 31, 2019 (Unaudited)

Our Management's Discussion and Analysis (MD&A) of Arrowhead Regional Corrections' financial performance provides an overview of the financial activities for the fiscal year ended December 31, 2019. Please read it in conjunction with the accompanying basic financial statements.

#### FINANCIAL HIGHLIGHTS

Total net position for Arrowhead Regional Corrections increased \$0.6 million to \$5.3 million.

Total fund balance for the Arrowhead Regional Corrections' General Fund was \$6.2 million at the end of 2019, an increase of \$0.4 million from 2018.

A large portion of fund balance, 41 percent, was assigned by Arrowhead Regional Corrections for the purchase and/or repair of capital equipment and improvements.

Arrowhead Regional Corrections' General Fund reported \$0.5 million of revenues in excess of expenditures.

#### **OVERVIEW OF THE FINANCIAL STATEMENTS**

This MD&A is intended to serve as an introduction to Arrowhead Regional Corrections' basic financial statements. The basic financial statements comprise three components: (1) government-wide financial statements, (2) fund financial statements, and (3) notes to the financial statements. This report contains other supporting schedules in addition to the basic financial statements.

Government-wide financial statements: The Statement of Net Position and the Statement of Activities report information about Arrowhead Regional Corrections as a whole and about its activities. These statements include all assets, deferred outflows of resources, liabilities, and deferred inflows of resources using the full accrual basis of accounting, which is similar to the accounting used by most private-sector companies. All current year revenues and expenses are taken into account regardless of when cash is received or paid.

These two statements report Arrowhead Regional Corrections' net position and changes to it. Arrowhead Regional Corrections' net position—the difference between assets plus deferred outflows of resources and liabilities plus deferred inflows of resources—is one way to measure Arrowhead Regional Corrections' financial health, or financial position. Over time, increases or decreases in Arrowhead Regional Corrections' net position are one indicator of whether its financial health is improving or deteriorating. You will need to consider other non-financial factors, such as the condition of buildings and structures, to assess the overall health of Arrowhead Regional Corrections. The government-wide financial statements can be found on pages 12 and 13.

**Fund financial statements:** These statements provide detailed information about the General Fund. Arrowhead Regional Corrections' General Fund is considered a governmental fund.

All of Arrowhead Regional Corrections' services are reported in the General Fund, which focuses on how money flows into and out of the fund, and any balance left at year-end is available for spending. This fund is reported using the modified accrual method of accounting, which measures cash and all other financial assets that can be readily converted to cash. The General Fund statements provide a detailed short-term view of Arrowhead Regional Corrections' operations and the basic services it provides. General Fund information helps determine whether there are more or fewer financial resources that can be spent in the near future to finance Arrowhead Regional Corrections' programs. We describe the relationship (or differences) between governmental activities (reported in the Statement of Net Position and the Statement of Activities) and the General Fund in a reconciliation following each of the fund financial statements. The basic financial statements for the General Fund can be found on pages 14 through 17.

**Notes to the financial statements:** The notes provide additional information essential to a full understanding of the data provided in the government-wide and fund financial statements. The notes can be found on pages 18 through 46.

**Supporting schedules:** The budgetary comparison schedule, other required supplementary information, notes to the required supplementary information, and schedule of intergovernmental revenue are provided on pages 47 through 61.

#### **Government-Wide Financial Analysis**

Net position over time may be a useful indicator of a government's financial position. In the case of Arrowhead Regional Corrections, assets and deferred outflows exceeded liabilities and deferred inflows by \$5.3 million.

By far, the largest portion of Arrowhead Regional Corrections' net position is the investment in capital assets. Because Arrowhead Regional Corrections uses these capital assets to provide services to participants, they are not available for future spending.

Table 1 Net Position (in Millions)

	Governmental Activities				
	 2019				
Assets					
Current and other assets	\$ 7.6	\$	6.7		
Capital assets	 15.8		16.4		
Total Assets	\$ 23.4	\$	23.1		
Deferred pension outflows	\$ 0.9	\$	3.5		
Liabilities					
Other liabilities	\$ 1.0	\$	0.8		
Long-term liabilities outstanding	 13.1		13.9		
Total Liabilities	\$ 14.1	\$	14.7		
Deferred Inflows of Resources					
Deferred OPEB inflows	\$ 0.1	\$	0.1		
Deferred pension inflows	 4.8		7.1		
Total Deferred Inflows of Resources	\$ 4.9	\$	7.2		
Net Position					
Investment in capital assets	\$ 15.9	\$	16.5		
Unrestricted	 (10.6)		(11.8)		
Total Net Position	\$ 5.3	\$	4.7		

The following analysis focuses on Arrowhead Regional Corrections' net position (Table 1).

#### **Governmental Activities**

In 2019, the total net position of Arrowhead Regional Corrections increased by \$0.6 million to \$5.3 million. Arrowhead Regional Corrections continues to report positive balances in net position because total assets and deferred outflows exceed total liabilities and deferred inflows.

Current and other assets increased by \$0.9 million in 2019 to \$7.6 million. Cash and investments increased by \$0.8 million and due from other governments increased by \$0.1 million in 2019.

Total liabilities decreased to \$14.1 million. Other liabilities, which consist of accounts payable, salaries payable, due to other governments, and unearned revenue, increased \$0.2 million. Long-term liabilities consist of net pension liability, net other postemployment benefits liability, and compensated absences. Long-term liabilities decreased by \$0.8 million almost entirely due to a decrease in Arrowhead Regional Corrections' due in more than one year (vested & vesting) liability.

(Unaudited)

A detailed analysis of capital assets is presented in Table 3 under the heading Capital Assets at Year-End.

Table 2 Changes in Net Position (in Millions)

	Governmental Activities			
		2019		2018
Revenues				
Program revenues				
Capital grants and contributions	\$	0.1	\$	-
Fees, charges, fines, and other		0.9		1.0
Operating grants and contributions		1.1		1.2
General revenues				
Community Corrections Act subsidy		6.0		6.0
Grants and contributions not restricted to specific programs		19.2		18.9
Miscellaneous and other		0.3		0.3
Total Revenues	\$	27.6	\$	27.4
Expenses				
Program expenses				
Administration	\$	2.9	\$	3.1
Court and field services		12.2		12.1
Northeast Regional Corrections Center (NERCC)		7.1		6.6
Arrowhead Juvenile Center (AJC)		4.8		4.2
Total Expenses	\$	27.0	\$	26.0
Increase (Decrease) in Net Position	\$	0.6	\$	1.4
Net Position, January 1		4.7		3.3
Net Position, December 31	\$	5.3	\$	4.7

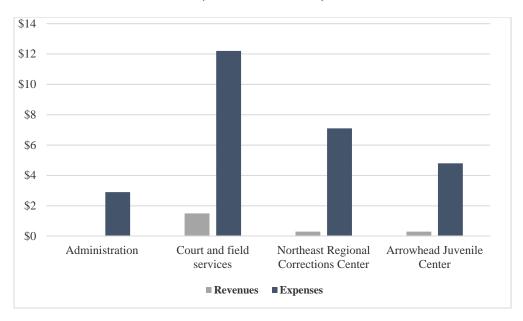
The following analysis focuses on Arrowhead Regional Corrections' changes in net position (Table 2).

#### **Governmental Activities**

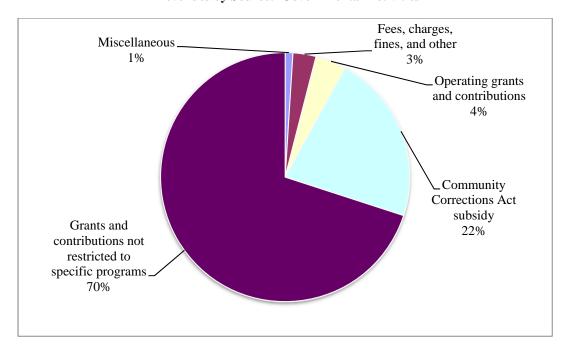
Revenues collected in 2019 by Arrowhead Regional Corrections totaled \$27.6 million, or \$0.2 million more than 2018. Member county contributions (general revenues) were \$19.2 million in 2019, \$18.9 million in 2018, \$17.7 million in 2017, \$15.9 million in 2016, \$16.4 million in 2015, \$15.3 million in 2014, \$14.8 million in 2013, \$13.7 million in 2012, \$12.0 million in 2011, and \$11.9 million in 2010.

Total expenses for 2019 were \$1.0 million more than 2018. Administration services' total expenses decreased by \$0.2 million. Court and field services' total expenses increased by \$0.1 million from 2018. NERCC's total expenses increased by \$0.5 million from 2018, while AJC's total expenses increased by \$0.6 million.

Program Revenues and Expenses: Governmental Activities (Amounts in Millions)



**Revenues by Source: Governmental Activities** 



#### **Financial Analysis of the General Fund**

As noted earlier, Arrowhead Regional Corrections uses fund accounting to ensure and demonstrate compliance with finance-related legal requirements.

**General Fund.** The focus of Arrowhead Regional Corrections' General Fund is to provide information on near-term inflows, outflows, and balances of spendable resources. Such information is useful in assessing Arrowhead Regional Corrections' financing requirements. In particular, unassigned fund balance may serve as a useful measure of Arrowhead Regional Corrections' net resources available for spending at the end of the fiscal year.

In 2019, the fund balance of Arrowhead Regional Corrections' General Fund increased by \$0.4 million to \$6.2 million. Due to a \$0.2 million decrease in capital outlay expenditures, a \$1.0 million increase in personnel services expenditures, a \$0.2 million decrease in operating services expenditures, a \$0.2 million decrease in intergovernmental revenues, and a \$0.1 million decrease in miscellaneous revenues, shares paid by the member counties increased by \$0.3 million from 2018.

Expenditures for personnel services accounted for approximately 77 percent of Arrowhead Regional Corrections' total expenditures in 2019. Intergovernmental revenues (monies received from member counties and federal, state, and local grants) accounted for 95 percent of Arrowhead Regional Corrections' total revenues for the year.

#### **General Fund Budgetary Highlights**

Budgets can be amended during the year by the Arrowhead Regional Corrections Board. Budget revisions are reviewed by administration and submitted to the Board for approval.

The five member counties' total contributions had an increase of \$0.3 million in 2019.

Actual expenditures ended the year \$1.2 million under final budget. Expenditure budgets for personnel (\$0.1 million), operating (\$0.8 million), and capital outlay (\$0.3 million) accounted for the unspent budget, of which \$0.7 million was due to outstanding encumbrances at year-end.

Total revenues for 2019 were \$0.5 million less than the final budget. Intergovernmental revenues came in \$0.5 million below the budget projections.

#### CAPITAL ASSETS AND DEBT ADMINISTRATION

#### **Capital Assets**

At year-end, Arrowhead Regional Corrections showed total capital assets of \$15.8 million. These amounts represent a broad range of capital assets, including land, buildings, machinery, vehicles, furniture, and equipment. Detail is presented in Table 3.

(Unaudited)

Table 3
Capital Assets at Year-End
(Net of Depreciation, in Millions)

		Governmental Activities				
	2	2019	2	2018		
Construction in progress	\$	0.1	\$	0.1		
Land		0.5		0.5		
Buildings		14.4		14.9		
Machinery, vehicles, furniture, and equipment		0.8		0.9		
Totals	\$	15.8	\$	16.4		

Total capital assets decreased by \$0.6 million in 2019 mainly due to the recognition of depreciation expense. Some of the depreciation expense was offset by purchases during the year, which included passenger vehicles, building and farm equipment, and system/structural improvements.

Additional information on Arrowhead Regional Corrections' capital assets can be found in the notes to the financial statements.

#### **Debt Administration**

At year-end, Arrowhead Regional Corrections did not have any bonded debt.

#### ECONOMIC FACTORS AND NEXT YEAR'S BUDGETS AND RATES

The Arrowhead Regional Corrections Board set the 2020 budget at \$27.8 million, an increase of 0.9 percent from the 2019 budget. The main funding for this increased budget came from the county shares.

The average unemployment rate for the five member counties was 4.7 percent for 2019, while the average unemployment rate was 3.7 percent for the United States and 3.2 percent for the State of Minnesota.

The 2020 budget was passed on August 16, 2019, at a meeting of the Arrowhead Regional Corrections Board of Commissioners.

## CONTACTING ARROWHEAD REGIONAL CORRECTIONS' FINANCIAL MANAGEMENT

This financial report is designed to provide our citizens, taxpayers, customers, investors, and creditors with a general overview of finances and to show Arrowhead Regional Corrections' accountability for the money it receives. If you have a question about this report or need information, contact the Arrowhead Regional Corrections Office at: 100 North 5th Avenue West, Duluth, Minnesota 55802-1202.









EXHIBIT 1

#### STATEMENT OF NET POSITION GOVERNMENTAL ACTIVITIES DECEMBER 31, 2019

**Assets** 

Long-term liabilities

Due in more than one year

Net pension liability

**Net Position** 

**Deferred Inflows of Resources** 

Other postemployment benefits liability

Cash and investments	\$	6,817,131
Petty cash and change funds		4,980
Accounts receivable		61,094
Accrued interest receivable		13,830
Due from other governments		532,986
Inventories		126,724
Capital assets		
Non-depreciable		663,076
Depreciable – net of accumulated depreciation		15,168,695
Total Assets	<u>\$</u>	23,388,516
<u>Deferred Outflows of Resources</u>		
Deferred other postemployment benefits outflows	\$	106,193
Deferred pension outflows	Ψ	837,224
Botonea ponoion outrions		037,22
<b>Total Deferred Outflows of Resources</b>	\$	943,417
<u>Liabilities</u>		
Accounts payable	\$	348,169
Salaries payable		499,218
Due to other governments		123,419
Unearned revenue – grants		154

### Total Liabilities \$ 14,079,334

Deferred other postemployment benefits inflows	\$ 33,862
Deferred pension inflows	 4,947,527
T (1D 6 17 T 0 0 D	4 004 200

Total Deferred Inflows of Resources	\$ 4,981,389

Total Net Position	\$ 5,271,210
Investment in capital assets Unrestricted	\$ 15,831,771 (10,560,561)
<del></del>	

The notes to the financial statements are an integral part of this statement.

4,406,072

1,261,335

7,440,967

EXHIBIT 2

### STATEMENT OF ACTIVITIES FOR THE YEAR ENDED DECEMBER 31, 2019

				Program Revenues					N	let (Expense)
	Expenses			es, Charges, Fines, and Other	G	Operating Frants and Intributions	Gı	Capital rants and ntributions		Revenue and Change in Net Position
Functions/Programs										
Governmental activities										
Administration	\$	2,942,243	\$	-	\$	-	\$	-	\$	(2,942,243)
Court and field services Northeast Regional Corrections		12,169,283		693,885		834,000		-		(10,641,398)
Center		7,122,273		71,517		128,293		61,567		(6,860,896)
Arrowhead Juvenile Center		4,741,490		187,574		112,769				(4,441,147)
<b>Total Governmental</b>										
Activities	\$	26,975,289	\$	952,976	\$	1,075,062	\$	61,567	\$	(24,885,684)
	C G U	neral Revenue ommunity Corr rants and contri nrestricted inve	ections bution	s not restricted	l to spe	ecific program	s		\$	5,947,759 19,240,917 104,181 211,748
		Fotal general r	evenu	es					\$	25,504,605
	C	hange in net p	osition						\$	618,921
	Ne	t Position – Be	ginnin	g						4,652,289
	Ne	t Position – En	ding						\$	5,271,210









EXHIBIT 3

#### BALANCE SHEET GENERAL FUND DECEMBER 31, 2019

#### **Assets**

Cash and investments Petty cash and change funds Accounts receivable Accrued interest receivable Due from other governments Inventories	\$	6,817,131 4,980 61,094 13,830 532,986 126,724
Total Assets	\$	7,556,745
<u>Liabilities, Deferred Inflows of Resources,</u> <u>and Fund Balance</u>		
Liabilities		
Accounts payable	\$	348,169
Salaries payable		499,218
Due to other governments		123,419
Unearned revenue – grants		154
Total Liabilities	\$	970,960
Deferred Inflows of Resources		
Unavailable revenue – grants	\$	369,716
Fund Balance		
Nonspendable		
Inventories	\$	126,724
Assigned to		
Administration		54,489
Court and field services		168,734
Northeast Regional Corrections Center		149,592
Arrowhead Juvenile Center		54,702
Capital equipment		195,893
Capital improvements and emergency repairs		2,324,230
Health and welfare		6,051
Unassigned		3,135,654
Total Fund Balance	\$	6,216,069
Total Liabilities, Deferred Inflows of Resources, and Fund Balance	<u>\$</u>	7,556,745

EXHIBIT 4

# RECONCILIATION OF THE GENERAL FUND BALANCE SHEET TO THE GOVERNMENT-WIDE STATEMENT OF NET POSITION—GOVERNMENTAL ACTIVITIES DECEMBER 31, 2019

Fund balance – total governmental funds (Exhibit 3)		\$ 6,216,069
Amounts reported for governmental activities in the statement of net position are different because:		
Capital assets, net of accumulated depreciation, used in governmental activities are not financial resources and, therefore, are not reported in the governmental fund.		15,831,771
Other long-term assets are not available to pay for current period expenditures and, therefore, are reported as deferred inflows of resources in the governmental fund.		369,716
Deferred outflows of resources are not available resources and, therefore, are not reported in the General Fund.		
Deferred other postemployment benefits outflows Deferred pension outflows	\$ 106,193 837,224	943,417
Long-term liabilities, including bonds payable, are not due and payable in the current period and, therefore, are not reported in the General Fund.		
Compensated absences Other postemployments benefits liability Net pension liability	\$ (4,406,072) (1,261,335) (7,440,967)	(13,108,374)
Deferred inflows of resources are created as a result of various differences related to other postemployment benefits and pensions that are not recognized in the General Fund.		
Deferred other postemployment benefits inflows Deferred pension inflows	\$ (33,862) (4,947,527)	(4,981,389)
Net Position of Governmental Activities (Exhibit 1)		\$ 5,271,210

EXHIBIT 5

## STATEMENT OF REVENUES, EXPENDITURES, AND CHANGES IN FUND BALANCE GENERAL FUND FOR THE YEAR ENDED DECEMBER 31, 2019

Revenues		
Intergovernmental	\$	26,081,814
Charges for services		953,863
Investment earnings		104,181
Miscellaneous		215,483
Total Revenues	<u>\$</u>	27,355,341
Expenditures		
Current		
Administration	\$	3,109,786
Court and field services		12,302,118
Northeast Regional Corrections Center		6,523,730
Arrowhead Juvenile Center		4,600,929
Capital outlay		366,447
Total Expenditures	<u></u> \$	26,903,010
Net Change in Fund Balance	\$	452,331
Fund Balance – January 1		5,765,393
Increase (decrease) in inventories		(1,655)
Fund Balance – December 31	_\$	6,216,069

EXHIBIT 6

# RECONCILIATION OF THE STATEMENT OF REVENUES, EXPENDITURES, AND CHANGES IN FUND BALANCE OF THE GENERAL FUND TO THE GOVERNMENT-WIDE STATEMENT OF ACTIVITIES—GOVERNMENTAL ACTIVITIES FOR THE YEAR ENDED DECEMBER 31, 2019

Net change in fund balance – total governmental funds (Exhibit 5)		\$ 452,331
Amounts reported for governmental activities in the statement of activities are different because:		
In the funds, under the modified accrual basis, revenues not available for expenditure are deferred. In the statement of activities, those revenues are recognized when earned. The adjustment between the fund statements and the statement of activities is the increase or decrease in revenues deferred as unavailable.		
Unavailable revenue – December 31	\$ 369,716	
Unavailable revenue – January 1	 (123,069)	246,647
Governmental funds report capital outlay as expenditures. However, in the statement of activities, the cost of those assets is allocated over their estimated useful lives and reported as depreciation expense. Also in the statement of activities, only the gain or loss on the disposal of capital assets is reported; whereas, in the governmental funds, the proceeds from the disposal increase financial resources. Therefore, the change in net position differs from the change in fund balance by the net book value of the assets disposed.		
Expenditures for general capital assets	\$ 366,447	
Net book value of assets sold	(3,735)	
Current year depreciation	 (963,874)	(601,162)
Some expenses reported in the statement of activities do not require the use of current financial resources and, therefore, are not reported as expenditures in governmental funds.		
Change in compensated absences	\$ 637,857	
Change in inventories	(1,655)	
Change in other postemployment benefits	(125,820)	
Change in net pension obligation	311,321	
Change in deferred other postemployment benefits outflows	106,193	
Change in deferred pension outflows	(2,672,575)	
Change in deferred other postemployment benefits inflows	6,539	
Change in deferred pension inflows	 2,259,245	 521,105
Change in Net Position of Governmental Activities (Exhibit 2)		\$ 618,921

#### NOTES TO THE FINANCIAL STATEMENTS FOR THE YEAR ENDED DECEMBER 31, 2019

#### 1. <u>Summary of Significant Accounting Policies</u>

Arrowhead Regional Corrections' financial statements are prepared in accordance with accounting principles generally accepted in the United States of America (GAAP) for the year ended December 31, 2019. The Governmental Accounting Standards Board (GASB) is responsible for establishing GAAP for state and local governments through its pronouncements (statements and interpretations). The more significant accounting policies established in GAAP and used by Arrowhead Regional Corrections are discussed below.

#### A. Financial Reporting Entity

Arrowhead Regional Corrections provides correctional services to the five counties of northeastern Minnesota's Arrowhead region. Arrowhead Regional Corrections was established pursuant to the Community Corrections Act, Minn. Stat. §§ 401.01-.16, and a joint powers agreement, effective January 1, 1993, between Carlton, Cook, Koochiching, Lake, and St. Louis Counties, pursuant to Minn. Stat. § 471.59.

As required by accounting principles generally accepted in the United States of America, these financial statements present Arrowhead Regional Corrections (primary government). Arrowhead Regional Corrections is governed by an eight-member Board. One member is appointed from the Board of Commissioners of each participating county, except for St. Louis County, which has three members from its Board of County Commissioners. In addition, the right to have an additional member is annually rotated among Carlton, Cook, Koochiching, and Lake Counties. Except for the rotating Board member position, all Board members serve two-year terms. The Board is organized with a chair and vice chair elected at the annual meeting in January of each year.

St. Louis County reports the financial transactions of Arrowhead Regional Corrections as an agency fund on its annual financial statements.

#### Jointly-Governed Organizations

Arrowhead Regional Corrections participates in jointly-governed organizations described in Note 3.F.

#### 1. Summary of Significant Accounting Policies (Continued)

#### B. Basic Financial Statements

#### 1. Government-Wide Statements

The government-wide financial statements (the statement of net position and the statement of activities) display information about the primary government. These statements include the financial activities of Arrowhead Regional Corrections. Eliminations have been made to minimize the double counting of internal activities.

The government-wide statement of net position is reported on a full accrual, economic resource basis, which recognizes long-term assets and receivables as well as long-term debt and obligations. Arrowhead Regional Corrections' net position is reported in three parts: (1) investment in capital assets, (2) restricted net position, and (3) unrestricted net position. Arrowhead Regional Corrections first utilizes restricted resources to finance qualifying activities.

The statement of activities demonstrates the degree to which the direct expenses of each function of Arrowhead Regional Corrections' governmental activities are offset by program revenues. Direct expenses are those clearly identifiable with a specific function or activity. Program revenues include: (1) fees and charges paid by the recipients of goods, services, or privileges provided by a given function or activity; and (2) grants and contributions restricted to meeting the operational or capital requirements of a particular function or activity. Revenues not classified as program revenues are presented as general revenues. Arrowhead Regional Corrections does not allocate indirect expenses to functions within the financial statements.

#### 2. Fund Financial Statements

The fund financial statements provide information about Arrowhead Regional Corrections' General Fund. The General Fund is Arrowhead Regional Corrections' primary operating fund. It accounts for all financial resources of the general government.

#### 1. <u>Summary of Significant Accounting Policies</u> (Continued)

#### C. Measurement Focus and Basis of Accounting

The government-wide financial statements are reported using the economic resources measurement focus and the full accrual basis of accounting. Revenues are recorded when earned, and expenses are recorded when a liability is incurred, regardless of the timing of related cash flows. Grants and similar items are recognized as revenue as soon as all eligibility requirements imposed by the provider have been met.

Governmental fund financial statements are reported using the current financial resources measurement focus and the modified accrual basis of accounting. Revenues are recognized as soon as they are both measurable and available. Arrowhead Regional Corrections considers all revenues as available if collected within 60 days after the end of the current period. Interest is considered to be susceptible to accrual. Expenditures are recorded when the related fund liability is incurred, except for principal and interest on long-term debt, compensated absences, and claims and judgments, which are recognized as expenditures to the extent that they have matured. Proceeds of long-term debt and acquisitions under capital leases are reported as other financing sources.

#### D. Assets, Liabilities, Deferred Outflows/Inflows of Resources, and Net Position or Equity

#### 1. Cash and Investments

Arrowhead Regional Corrections' available cash balances are invested by St. Louis County in accordance with Minnesota statutes. Additional disclosures defining cash and investments can be found in the St. Louis County Comprehensive Annual Financial Report.

#### 2. Inventories

All inventories are valued at cost using the first in/first out method. Inventories in governmental funds are recorded as expenditures when purchased rather than when consumed. Inventories at the government-wide level are reported as expenses when consumed

#### 3. Receivables

No allowance for uncollectible accounts receivable has been provided because such amounts are not expected to be material. Arrowhead Regional Corrections has no accounts receivable scheduled to be collected beyond one year.

#### 1. Summary of Significant Accounting Policies

### D. <u>Assets, Liabilities, Deferred Outflows/Inflows of Resources, and Net Position or Equity</u> (Continued)

#### 4. Capital Assets

Capital assets, which include property, plant, and equipment, are reported in the governmental activities column in the government-wide financial statements. Capital assets are defined by Arrowhead Regional Corrections as assets with an initial individual cost of more than \$5,000 and an estimated useful life in excess of two years. Such assets are recorded at historical cost or estimated historical cost if purchased or constructed.

Donated capital assets are recorded at acquisition value. The costs of normal maintenance and repairs that do not add to the value of the asset or materially extend assets' lives are not capitalized.

Property, plant, and equipment of Arrowhead Regional Corrections are depreciated using the straight-line method over the following estimated useful lives:

Assets	<u>Years</u>
Buildings	30
Building improvements	15
Furniture, equipment, and vehicles	3 - 12

#### 5. Compensated Absences

The liability for compensated absences reported in the financial statements consists of unpaid, accumulated annual vacation and sick leave balances. The liability has been calculated using the vesting method, in which leave amounts for both employees who are currently eligible to receive termination payments and other employees who are expected to become eligible in the future to receive such payments upon termination are included. Compensated absences are accrued when incurred in the government-wide financial statements. A liability for these amounts is reported in the governmental funds only if they have matured, for example, as a result of employee resignations and retirements.

#### 1. Summary of Significant Accounting Policies

### D. <u>Assets, Liabilities, Deferred Outflows/Inflows of Resources, and Net Position or Equity</u> (Continued)

#### 6. Unearned Revenue

Governmental funds and the government-wide financial statements report unearned revenue in connection with resources that have been received but not yet earned.

#### 7. Long-Term Obligations

In the government-wide financial statements, long-term debt and other long-term obligations are reported as liabilities in the governmental activities statement of net position.

#### 8. Pension Plan

For purposes of measuring the net pension liability, deferred outflows/inflows of resources, and pension expense, information about the fiduciary net position of the Public Employees Retirement Association (PERA) and additions to/deductions from PERA's fiduciary net position have been determined on the same basis as they are reported by PERA, except that PERA's fiscal year-end is June 30. For this purpose, plan contributions are recognized as of employer payroll paid dates and benefit payments and refunds are recognized when due and payable in accordance with the benefit terms. Plan investments are reported at fair value.

#### 9. Deferred Outflows/Inflows of Resources

In addition to assets, the statement of financial position reports a separate section for deferred outflows of resources. This separate financial statement element, deferred outflows of resources, represents consumption of net position that applies to a future period(s) and will not be recognized as an outflow of resources (expenditure/expense) until then. Arrowhead Regional Corrections reports deferred outflows of resources only under the full accrual basis of accounting associated with pension plans and other postemployment benefits (OPEB) and, accordingly, are reported only in the statement of net position.

#### 1. Summary of Significant Accounting Policies

#### D. Assets, Liabilities, Deferred Outflows/Inflows of Resources, and Net Position or Equity

#### 9. Deferred Outflows/Inflows of Resources (Continued)

In addition to liabilities, the statement of financial position reports a separate section for deferred inflows of resources. This separate financial statement element, deferred inflows of resources, represents an acquisition of net position that applies to a future period(s) and so will not be recognized as an inflow of resources (revenue) until that time. Arrowhead Regional Corrections has three types of deferred inflows. The governmental fund reports unavailable revenue which arises only under the modified accrual basis of accounting that qualifies for reporting in this category and is reported only in the governmental fund balance sheet. These amounts are deferred and recognized as an inflow of resources in the period that the amounts became available. Arrowhead Regional Corrections also reports deferred inflows of resources with pension and OPEB. These inflows arise only under the full accrual basis of accounting and, accordingly, are reported only in the statement of net position.

#### 10. Classification of Net Position

Net position in the government-wide statement of net position is classified in the following categories:

<u>Investment in capital assets</u> – the amount of net position representing capital assets, net of accumulated depreciation.

<u>Restricted net position</u> – the amount of net position for which external restrictions have been imposed by creditors, grantors, contributors, or laws or regulations of other governments and restrictions imposed by law through constitutional provisions or enabling legislation.

<u>Unrestricted net position</u> – the amount of net position that does not meet the definition of restricted or investment in capital assets.

#### 1. Summary of Significant Accounting Policies

### D. <u>Assets, Liabilities, Deferred Outflows/Inflows of Resources, and Net Position or Equity</u> (Continued)

#### 11. Classification of Fund Balance

Fund balance is divided into five classifications based primarily on the extent to which Arrowhead Regional Corrections is bound to observe constraints imposed upon the use of the resources in the fund. The classifications are as follows:

Nonspendable – amounts that cannot be spent because they are not in spendable form, or are legally or contractually required to be maintained intact. The "not in spendable form" criterion includes items that are not expected to be converted to cash.

<u>Restricted</u> – amounts for which constraints have been placed on the use of resources either externally imposed by creditors (such as through debt covenants), grantors, contributors, or laws or regulations of other governments or imposed by law through constitutional provisions or enabling legislation.

<u>Committed</u> – amounts that can be used only for the specific purposes imposed by formal action (resolution) of the Board of Commissioners. Those committed amounts cannot be used for any other purpose unless the Board removes or changes the specified use by taking the same type of action (resolution) it employed to previously commit these amounts.

<u>Assigned</u> – amounts Arrowhead Regional Corrections intends to use for specific purposes that do not meet the criteria to be classified as restricted or committed. In the General Fund, assigned amounts represent intended uses established by the Board of Commissioners or the Executive Director who has been delegated that authority by Board resolution.

<u>Unassigned</u> – unassigned fund balance is the residual classification for the General Fund and includes all spendable amounts not contained in the other fund balance classifications.

#### 1. Summary of Significant Accounting Policies

#### D. Assets, Liabilities, Deferred Outflows/Inflows of Resources, and Net Position or Equity

#### 11. Classification of Fund Balance (Continued)

Arrowhead Regional Corrections applies restricted resources first when expenditures are incurred for purposes for which either restricted or unrestricted (committed, assigned, and unassigned) amounts are available. Similarly, within unrestricted fund balance, committed amounts are reduced first followed by assigned, and then unassigned amounts when expenditures are incurred for purposes for which amounts in any of the unrestricted fund balance classifications could be used.

#### 12. Use of Estimates

The preparation of financial statements in conformity with accounting principles generally accepted in the United States of America requires management to make estimates and assumptions that affect the reported amounts of assets, deferred outflows of resources, liabilities, and deferred inflows of resources; and disclosure of contingent assets and liabilities at the date of the financial statements and the reported amounts of revenues and expenses during the reporting period. Actual results could differ from those estimates.

#### 2. Detailed Notes on All Funds

#### A. Assets

#### 1. Deposits and Investments

Arrowhead Regional Corrections is authorized by Minn. Stat. §§ 118A.02 and 118A.04 to deposit its cash and to invest in certificates of deposit in financial institutions designated by the St. Louis County Board of Commissioners and the Arrowhead Regional Corrections Board. Minnesota statutes require that all Arrowhead Regional Corrections' deposits be covered by insurance, surety bond, or collateral. Arrowhead Regional Corrections may invest in the types of securities authorized by Minn. Stat. §§ 118A.04-.05.

#### 2. Detailed Notes on All Funds

#### A. Assets

#### 1. <u>Deposits and Investments</u> (Continued)

Arrowhead Regional Corrections deposits all its cash with its fiscal agent, St. Louis County. Additional disclosures are included in the St. Louis County Comprehensive Annual Financial Report.

Arrowhead Regional Corrections invests funds in St. Louis County's investment pool; at year-end, \$4,671,033 is invested in the pool. The fair value of the investment is the fair value per share of the underlying portfolio. Arrowhead Regional Corrections invests in this pool for the purpose of joint investment with the County in order to enhance investment earnings. There are no redemption limitations.

In addition, Arrowhead Regional Corrections invests in the MAGIC Term Series pool through St. Louis County, which is not pooled with other St. Louis County funds, for the purpose of the joint investment of Arrowhead Regional Corrections' money with those of other counties to enhance the investment earnings accruing to each member.

MAGIC is a local government investment pool which is quoted at a net asset value (NAV). Shares of MAGIC Term Series are purchased to mature upon pre-determined maturity dates selected by the County at the time of purchase. Should the County, on Arrowhead Regional Corrections' behalf, need to redeem shares in a MAGIC Term Series prematurely, they must provide notice at least seven days prior to the premature redemption date. The value of a premature redemption is equal to the original price for such share, plus dividends thereon, at the projected yield, less such share's allocation of any losses incurred by the series, less a premature redemption penalty, if any.

#### 2. <u>Detailed Notes on All Funds</u>

#### A. Assets (Continued)

#### 2. Capital Assets

Capital asset activity for the year ended December 31, 2019, was as follows:

	Beginning Balance		Ir	ncrease	D	ecrease	 Ending Balance
Capital assets not depreciated Land Construction in progress	\$ 476,5 131,9			276,555	\$	221,968	\$ 476,534 186,542
Total capital assets not depreciated	\$ 608,4	89 \$		276,555	\$	221,968	\$ 663,076
Capital assets depreciated Buildings Machinery, vehicles, furniture, and equipment	\$ 20,905,7 2,093,5			239,743	\$	- 120,667	\$ 21,145,467 2,045,030
Total capital assets depreciated	\$ 22,999,3	04 \$		311,860	\$	120,667	\$ 23,190,497
Less: accumulated depreciation for Buildings Machinery, vehicles, furniture, and equipment	\$ 6,009,6 1,165,1		1	751,459 212,415	\$	116,932	\$ 6,761,157 1,260,645
Total accumulated depreciation	\$ 7,174,8	60 \$		963,874	\$	116,932	\$ 8,021,802
Total capital assets depreciated, net	\$ 15,824,4	44 \$		(652,014)	\$	3,735	\$ 15,168,695
Total Capital Assets, Net	\$ 16,432,9	33 \$		(375,459)	\$	225,703	\$ 15,831,771

Depreciation expense was charged to functions/programs of Arrowhead Regional Corrections as follows:

Administration	\$ 5,715
Court and field services	62,115
Northeast Regional Corrections Center	649,423
Arrowhead Juvenile Center	246,621
Total Depreciation Expense	\$ 963,874

#### 2. <u>Detailed Notes on All Funds</u> (Continued)

#### B. Liabilities

#### 1. Operating Leases

Arrowhead Regional Corrections leases office space and office equipment under non-cancelable operating leases. Total costs for such leases were \$541,588 for the year ended December 31, 2019. The future minimum lease payments for these leases are as follows:

Year Ending December 31	Amount
2020	\$ 31,874
2021	27,001
2022	24,875
2023	8,407
2024	2,472
Total	\$ 94,629

#### 2. Changes in Long-Term Liabilities

Long-term liability activity for the year ended December 31, 2019, was as follows:

#### Governmental Activities

	Beginning			Ending	Due Within
	Balance	Additions	Reductions	Balance	One Year
Compensated absences	\$ 5,043,929	\$ 1,222,180	\$ 1,860,037	\$ 4,406,072	\$ -

#### 3. Other Employee Benefits

Under Arrowhead Regional Corrections' personnel policies and union contracts, its employees are granted vacation and sick leave in varying amounts based upon length of service. Vacation leave accrual varies from 2.0 to 9.0 hours per biweekly pay period. Sick leave accrual is from 2.0 to 5.5 hours per biweekly pay period.

#### 2. <u>Detailed Notes on All Funds</u>

#### B. Liabilities

#### 3. Other Employee Benefits (Continued)

For employees who have been employed by Arrowhead Regional Corrections for at least five years and meet certain other requirements, the cash equivalent of their accrued sick leave and vacation will be placed into the employee's account with the Post-Retirement Health Care Savings Plan upon retirement.

The vested sick leave and unvested sick leave likely to become vested (vesting sick leave) are estimated using the vesting method prescribed by GASB Statement 16. Both vested and vesting amounts are recognized in the government-wide statements as liabilities, but not in the governmental fund.

#### C. Other Postemployment Benefits (OPEB)

#### Plan Description and Funding Policy

Arrowhead Regional Corrections administers an OPEB plan, a single-employer defined benefit health care plan, to eligible retirees and their dependents.

Arrowhead Regional Corrections provides health insurance benefits for eligible retired employees and their spouses as required by Minn. Stat. § 471.61, subd. 2b. Retirees are required to pay 100 percent of the total premium cost. Since the premium is determined on the entire active and retiree population, the retirees are receiving an implicit rate subsidy.

Benefit and eligibility provisions are established through negotiations between St. Louis County, Arrowhead Regional Corrections, and the various unions representing each entity's employees. Benefits and eligibility provisions are renegotiated each bargaining period.

No assets have been accumulated in a trust that meets the criteria in paragraph four of GASB 75. The OPEB plan does not issue a stand-alone financial report.

#### 2. <u>Detailed Notes on All Funds</u>

#### C. Other Postemployment Benefits (OPEB)

#### <u>Plan Description and Funding Policy</u> (Continued)

As of the January 1, 2018, actuarial valuation, the following employees were covered by the benefit terms:

Inactive employees or beneficiaries currently receiving benefit	
payments	18
Active plan participants	225
Total	243

#### Total OPEB Liability

Arrowhead Regional Corrections' total OPEB liability was \$1,261,335, which was measured as of December 31, 2019, and was determined by an actuarial valuation as of January 1, 2018.

The total OPEB liability in the fiscal year-end December 31, 2019, reporting date was determined using the following actuarial assumptions and other inputs, applied to all periods included in the measurement, unless otherwise specified:

Actuarial Cost Method Entry Age Normal Percent of Pay

Inflation 2.50 percent

Salary increases
3.25 percent, average wage inflation plus merit/productivity increases
Health care cost trend
6.60 percent, decreasing to an ultimate rate of 4.00 percent over 56 years

The current year discount rate is 2.74 percent. For the current valuation, the discount rate was based on the estimated yield of the 20-year Bond Buyer G.O. Index as of the end of December 2019.

Mortality rates are based on RP-2014 Employee and Healthy Annuitant mortality tables for males and females without collar or amount adjustments with generational mortality improvements using Scale MP-2018.

The actuarial assumptions are currently based on a combination of historical information and the most recent actuarial valuation for PERA as of July 1, 2019.

#### 2. <u>Detailed Notes on All Funds</u>

#### C. Other Postemployment Benefits (OPEB) (Continued)

#### Changes in the Total OPEB Liability

	T	otal OPEB Liability
Balance at December 31, 2018	\$	1,135,515
Changes for the year		
Service cost	\$	63,768
Interest		48,097
Differences between expected and actual experience		874
Changes in assumptions		97,558
Change in proportion and differences between employer		
contributions and proportionate share		26,250
Benefit payments		(110,727)
Net change	_\$	125,820
Balance at December 31, 2019	\$	1,261,335

#### **OPEB Liability Sensitivity**

The following presents the total OPEB liability of Arrowhead Regional Corrections, calculated using the discount rate previously disclosed, as well as what Arrowhead Regional Corrections' total OPEB liability would be if it were calculated using a discount rate that is one percentage point lower or one percentage point higher than the current discount rate:

	Discount Rate	otal OPEB Liability
1% Decrease	1.74%	\$ 1,336,731
Current	2.74	1,261,335
1% Increase	3.74	1,188,238

The following presents the total OPEB liability of Arrowhead Regional Corrections, calculated using the health care cost trend previously disclosed, as well as what Arrowhead Regional Corrections' total OPEB liability would be if it were calculated using health care cost trend rates that are one percentage point lower or one percentage point higher than the current health care cost trend rate:

#### 2. Detailed Notes on All Funds

#### C. Other Postemployment Benefits (OPEB)

OPEB Liability Sensitivity (Continued)

		T	otal OPEB
	Health Care Trend Rate		Liability
1% Decrease	5.60% Decreasing to 3.00%	\$	1,122,281
Current	6.60% Decreasing to 4.00%		1,261,335
1% Increase	7.60% Decreasing to 5.00%		1,425,417

### OPEB Expense and Deferred Outflows of Resources and Deferred Inflows of Resources Related to OPEB

For the year ended December 31, 2019, Arrowhead Regional Corrections recognized OPEB expense of \$123,815. Arrowhead Regional Corrections reported deferred outflows of resources and deferred inflows of resources related to OPEB from the following sources:

	Deferred Outflows of Resources		In	Deferred flows of esources
Differences between expected and actual economic experience Changes in actuarial assumptions	\$	760 83,278	\$	754 33,108
Change in proportion and differences between employer contributions and proportionate share		22,155		
Total	\$	106,193	\$	33,862

Amounts reported as deferred inflows and outflows of resources related to OPEB will be recognized in OPEB expense as follows:

	OPEB		
Year Ended	Expense		
December 31	Amount		
2020	\$	7,855	
2021		7,855	
2022		7,855	
2023		7,855	

#### 2. Detailed Notes on All Funds

#### C. Other Postemployment Benefits (OPEB)

OPEB Expense and Deferred Outflows of Resources and Deferred Inflows of Resources Related to OPEB (Continued)

	(	OPEB	
Year Ended	Expense		
December 31	Amount		
2024	\$	12,385	
Thereafter		6.371	

#### Changes in Actuarial Assumptions

The following change in actuarial assumptions occurred in 2019:

• The discount rate used changed from 4.10 percent to 2.74 percent.

#### D. <u>Defined Benefit Pension Plans</u>

#### 1. Plan Description

All full-time and certain part-time employees of Arrowhead Regional Corrections are covered by defined benefit pension plans administered by the Public Employees Retirement Association of Minnesota (PERA). PERA administers the General Employees Retirement Plan (the General Employees Plan) and the Public Employees Local Government Correctional Service Retirement Plan (the Correctional Plan), which are cost-sharing, multiple-employer retirement plans. These plans are established and administered in accordance with Minn. Stat. chs. 353 and 356. PERA's defined benefit pension plans are tax qualified plans under Section 401(a) of the Internal Revenue Code.

#### 2. Detailed Notes on All Funds

#### D. Defined Benefit Pension Plans

#### 1. Plan Description (Continued)

The General Employees Plan (accounted for in the General Employees Fund) has multiple benefit structures with members belonging to the Coordinated Plan, the Basic Plan, or the Minneapolis Employees Retirement Fund. Coordinated Plan members are covered by Social Security, and Basic Plan and Minneapolis Employees Retirement Fund members are not. The Basic Plan was closed to new members in 1967. The Minneapolis Employees Retirement Fund was closed to new members during 1978 and merged into the General Employees Plan in 2015. All new members must participate in the Coordinated Plan, for which benefits vest after five years of credited service. No employees of Arrowhead Regional Corrections belong to either the Basic Plan or the Minneapolis Employees Retirement Fund.

Local government employees of a county-administered facility who are responsible for the direct security, custody, and control of the county correctional facility and its inmates are covered by the Correctional Plan (accounted for in the Correctional Fund). For members hired after June 30, 2010, benefits vest on a prorated basis starting with 50 percent after five years and increasing ten percent for each year of service until fully vested after ten years.

#### 2. Benefits Provided

PERA provides retirement benefits as well as disability benefits to members and benefits to survivors upon death of eligible members. Benefit provisions are established by state statute and can be modified only by the state legislature. Benefit increases are provided to benefit recipients each January.

Beginning January 1, 2019, General Employees Plan benefit recipients will receive a post-retirement increase equal to 50 percent of the cost of living adjustment announced by the Social Security Administration, with a minimum increase of at least 1.00 percent and maximum of 1.50 percent. Recipients that have been receiving the annuity or benefit for at least a full year as of the June 30 before the effective date of the increase will receive the full increase. For recipients receiving the annuity or benefit for at least one month but less than a full year as of the June 30 before the effective date of the increase will receive a reduced prorated

#### 2. Detailed Notes on All Funds

#### D. Defined Benefit Pension Plans

#### 2. <u>Benefits Provided</u> (Continued)

increase. For members retiring on January 1, 2024, or later, the increase will be delayed until normal retirement age (age 65 if hired prior to July 1, 1989, or age 66 for individuals hired on or after July 1, 1989). Members retiring under the Rule of 90 are exempt from the delay to normal retirement.

Beginning January 1, 2019, Correctional Plan benefit recipients will receive a post-retirement increase equal to 100 percent of the cost of living adjustment announced by the Social Security Administration, with a minimum increase of at least 1.00 percent and maximum of 2.50 percent. If the Correctional Plan's funding status declines to 85 percent or below for two consecutive years or 80 percent for one year, the maximum will be lowered from 2.50 percent to 1.50 percent. Recipients that have been receiving the annuity or benefit for at least a full year as of the June 30 before the effective date of the increase will receive the full increase. For recipients receiving the annuity or benefit for at least one month but less than a full year as of the June 30 before the effective date of the increase will receive a reduced prorated increase.

The benefit provisions stated in the following paragraph of this section are current provisions and apply to active plan participants. Vested, terminated employees who are entitled to benefits, but are not yet receiving them, are bound by the provisions in effect at the time they last terminated their public service.

Benefits are based on a member's highest average salary for any 60 consecutive months of allowable service, age, and years of credit at termination of service. In the General Employees Plan, two methods are used to compute benefits for Coordinated Plan members. Members hired prior to July 1, 1989, receive the higher of a step-rate benefit accrual formula (Method 1) or a level accrual formula (Method 2). Under Method 1, the annuity accrual rate for a Coordinated Plan member is 1.20 percent of average salary for each of the first ten years of service and 1.70 percent of average salary for each remaining year. Under Method 2, the annuity accrual rate is 1.70 percent for Coordinated Plan members for each year of service. Only Method 2 is used for members hired after June 30, 1989. For Correctional Plan members, the annuity accrual rate is 1.90 percent of average salary for each year of service.

#### 2. Detailed Notes on All Funds

#### D. Defined Benefit Pension Plans

#### 2. Benefits Provided (Continued)

For General Employees Plan members hired prior to July 1, 1989, a full annuity is available when age plus years of service equal 90, and normal retirement age is 65. For members hired on or after July 1, 1989, normal retirement age is the age for unreduced Social Security benefits capped at 66. For Correctional Plan members, normal retirement age is 55, and for members who were hired prior to July 1, 1989, a full annuity is available when age plus years of service equal 90. Disability benefits are available for vested members and are based on years of service and average high-five salary.

#### 3. Contributions

Pension benefits are funded from member and employer contributions and income from the investment of fund assets. Rates for employer and employee contributions are set by Minn. Stat. ch. 353. These statutes are established and amended by the state legislature. General Employees Plan members were required to contribute 6.50 percent of their annual covered salary in 2019. Correctional Plan members were required to contribute 5.83 percent of their annual covered salary in 2019.

In 2019, Arrowhead Regional Corrections was required to contribute the following percentages of annual covered salary:

General Employees Plan – Coordinated Plan members	7.50%
Correctional Plan	8.75

The employee and employer contribution rates did not change from the previous year.

Arrowhead Regional Corrections' contributions for the year ended December 31, 2019, to the pension plans were:

General Employees Plan	\$ 692,252
Correctional Plan	406,634

The contributions are equal to the statutorily required contributions as set by state statute.

#### 2. Detailed Notes on All Funds

#### D. Defined Benefit Pension Plans (Continued)

#### 4. Pension Costs

#### General Employees Plan

At December 31, 2019, Arrowhead Regional Corrections reported a liability of \$7,137,650 for its proportionate share of the General Employees Plan's net pension liability. The net pension liability was measured as of June 30, 2019, and the total pension liability used to calculate the net pension liability was determined by an actuarial valuation as of that date. Arrowhead Regional Corrections' proportion of the net pension liability was based on Arrowhead Regional Corrections' contributions received by PERA during the measurement period for employer payroll paid dates from July 1, 2018, through June 30, 2019, relative to the total employer contributions received from all of PERA's participating employers. At June 30, 2019, Arrowhead Regional Corrections' proportion was 0.1291 percent. It was 0.1331 percent measured as of June 30, 2018. Arrowhead Regional Corrections recognized pension expense of \$701,423 for its proportionate share of the General Employees Plan's pension expense.

Arrowhead Regional Corrections also recognized \$16,613 as revenue, which results in a reduction of the net pension liability, for its proportionate share of the State of Minnesota's contribution to the General Employees Plan, which qualifies as a special funding situation. Legislation requires the State of Minnesota to contribute \$16 million to the General Employees Plan annually.

Arrowhead Regional Corrections' proportionate share of the net pension liability	\$ 7,137,650
State of Minnesota's proportionate share of the net pension liability associated with Arrowhead Regional Corrections	221,824
Total	\$ 7,359,474

#### 2. <u>Detailed Notes on All Funds</u>

#### D. <u>Defined Benefit Pension Plans</u>

#### 4. Pension Costs

General Employees Plan (Continued)

Arrowhead Regional Corrections reported its proportionate share of the General Employees Plan's deferred outflows of resources and deferred inflows of resources related to pensions from the following sources:

	Deferred Outflows of Resources		Deferred Inflows of Resources	
Differences between expected and actual economic experience	\$	197,810	\$	_
Changes in actuarial assumptions	Ψ	-	Ψ	561,024
Difference between projected and actual				
investment earnings		-		723,485
Changes in proportion		55,070		391,809
Contributions paid to PERA subsequent to				
the measurement date		348,327		=
Total	\$	601,207	\$	1,676,318

The \$348,327 reported as deferred outflows of resources related to pensions resulting from contributions subsequent to the measurement date will be recognized as a reduction of the net pension liability in the year ended December 31, 2020. Other amounts reported as deferred outflows and inflows of resources related to pensions will be recognized in pension expense as follows:

	Pension		
Year Ended	Expense		
December 31	 Amount		
2020	\$ (490,491)		
2021	(739,330)		
2022	(205,119)		
2023	11,502		

#### 2. <u>Detailed Notes on All Funds</u>

#### D. Defined Benefit Pension Plans

#### 4. Pension Costs (Continued)

#### Correctional Plan

At December 31, 2019, Arrowhead Regional Corrections reported a liability of \$303,317 for its proportionate share of the Correctional Plan's net pension liability. The net pension liability was measured as of June 30, 2019, and the total pension liability used to calculate the net pension liability was determined by an actuarial valuation as of that date. Arrowhead Regional Corrections' proportion of the net pension liability was based on Arrowhead Regional Corrections' contributions received by PERA during the measurement period for employer payroll paid dates from July 1, 2018, through June 30, 2019, relative to the total employer contributions received from all of PERA's participating employers. At June 30, 2019, Arrowhead Regional Corrections' proportion was 2.1908 percent. It was 2.2402 percent measured as of June 30, 2018. Arrowhead Regional Corrections recognized pension expense of \$543,809 for its proportionate share of the Correctional Plan's pension expense.

Arrowhead Regional Corrections reported its proportionate share of the Correctional Plan's deferred outflows of resources and deferred inflows of resources related to pensions from the following sources:

	Deferred Outflows of Resources		Deferred Inflows of Resources	
Differences between expected and actual				
economic experience	\$	11,150	\$	49,589
Changes in actuarial assumptions		-		2,692,926
Difference between projected and actual				
investment earnings		_		390,297
Changes in proportion		23,794		138,397
Contributions paid to PERA subsequent to				
the measurement date		201,073		-
	- <del>-</del>			
Total	\$	236,017	\$	3,271,209

#### 2. Detailed Notes on All Funds

#### D. Defined Benefit Pension Plans

#### 4. Pension Costs

#### Correctional Plan (Continued)

The \$201,073 reported as deferred outflows of resources related to pensions resulting from contributions subsequent to the measurement date will be recognized as a reduction of the net pension liability in the year ended December 31, 2020. Other amounts reported as deferred outflows and inflows of resources related to pensions will be recognized in pension expense as follows:

	Pension	
Year Ended	Expense	
December 31	Amount	
2020	\$ (1,656,026)	
2021	(1,470,143)	
2022	(113,036)	
2023	2,940	

#### Total Pension Expense

The total pension expense for all plans recognized by Arrowhead Regional Corrections for the year ended December 31, 2019, was \$1,245,232.

#### 5. Actuarial Assumptions

The total pension liability in the June 30, 2019, actuarial valuation was determined using the individual entry-age normal actuarial cost method and the following additional actuarial assumptions:

Inflation	2.50 percent per year
Active member payroll growth	3.25 percent per year
Investment rate of return	7.50 percent

#### 2. Detailed Notes on All Funds

#### D. Defined Benefit Pension Plans

#### 5. <u>Actuarial Assumptions</u> (Continued)

Salary increases were based on a service-related table. Mortality rates for active members, retirees, survivors, and disabilitants for all plans were based on RP-2014 tables for males or females, as appropriate, with slight adjustments. Cost of living benefit increases for retirees are assumed to be 1.25 percent for the General Employees Plan and 2.00 percent for the Correctional Plan.

Actuarial assumptions used in the June 30, 2019, valuation were based on the results of actuarial experience studies. The experience study for the General Employees Plan was dated June 30, 2015. The experience study for the Correctional Plan was dated February 2012. The mortality assumption for the Correctional Plan is based on the Police and Fire Plan experience study. Inflation and investment assumptions for all plans were reviewed in the experience study report for the General Employees Plan dated June 27, 2019.

The long-term expected rate of return on pension plan investments is 7.50 percent. The State Board of Investment, which manages the investments of PERA, prepares an analysis of the reasonableness of the long-term expected rate of return on a regular basis using a building block method in which best estimate ranges of expected future rates of return are developed for each major asset class. These ranges are combined to produce an expected long-term rate of return by weighting the expected future rates of return by the target asset allocation percentages. The target allocation and best estimates of geometric real rates of return for each major asset class are summarized in the following table:

Asset Class	Target Allocation	Long-Term Expected Real Rate of Return
	07.700	<b>7</b> 100/
Domestic equity	35.50%	5.10%
International equity	17.50	5.30
Fixed income	20.00	0.75
Private markets	25.00	5.90
Cash equivalents	2.00	0.00

#### 2. <u>Detailed Notes on All Funds</u>

#### D. Defined Benefit Pension Plans (Continued)

#### 6. <u>Discount Rate</u>

The discount rate used to measure the total pension liability was 7.50 percent in 2019, which remained consistent with 2018. The projection of cash flows used to determine the discount rate assumed that employee and employer contributions will be made at the rate specified in statute. Based on that assumption, the fiduciary net positions of the General Employees Plan and the Correctional Plan were projected to be available to make all projected future benefit payments of current active and inactive employees. Therefore, the long-term expected rate of return on pension plan investments was applied to all periods of projected benefit payments to determine the total pension liability.

#### 7. Changes in Actuarial Assumptions and Plan Provisions

The following changes in actuarial assumptions occurred in 2019:

#### General Employees Plan

• The mortality projection scale was changed from MP-2017 to MP-2018.

#### Correctional Plan

• The mortality projection scale was changed from MP-2017 to MP-2018.

#### 8. <u>Pension Liability Sensitivity</u>

The following presents Arrowhead Regional Corrections' proportionate share of the net pension liability calculated using the discount rate previously disclosed, as well as what Arrowhead Regional Corrections' proportionate share of the net pension liability would be if it were calculated using a discount rate one percentage point lower or one percentage point higher than the current discount rate:

#### 2. Detailed Notes on All Funds

#### D. Defined Benefit Pension Plans

#### 8. <u>Pension Liability Sensitivity</u> (Continued)

		Proportionate Share of the				
	General I	General Employees Plan		Correctional Plan		al Plan
	Discount	N	Net Pension	Discount	N	Net Pension
	Rate		Liability	Rate		Liability
1% Decrease	6.50%	\$	11,733,912	6.50%	\$	3,232,723
Current	7.50		7,137,650	7.50		303,317
1% Increase	8.50		3,342,522	8.50		(2,040,686)

#### 9. Pension Plan Fiduciary Net Position

Detailed information about the pension plan's fiduciary net position is available in a separately issued PERA financial report that includes financial statements and required supplementary information. That report may be obtained on the internet at www.mnpera.org; by writing to PERA at 60 Empire Drive, Suite 200, St. Paul, Minnesota 55103-2088; or by calling 651-296-7460 or 1-800-652-9026.

#### 3. Summary of Significant Contingencies and Other Items

#### A. Risk Management

Arrowhead Regional Corrections is exposed to various risks of loss related to torts; theft of, damage to, or destruction of assets; errors or omissions; injuries to employees; or natural disasters. Risk management is handled through a combination of purchased commercial insurance and participation in the St. Louis County risk pool. Arrowhead Regional Corrections did not have a loss exceeding the limits of insurance coverage for any of the past three years. There were no significant reductions in insurance from the prior year.

#### 3. Summary of Significant Contingencies and Other Items

#### A. Risk Management (Continued)

St. Louis County handles its risk pool through internal service funds. Additional disclosures, as required by GASB Statement No. 10, *Accounting and Reporting for Risk Financing and Related Insurance Issues*, are disclosed on an entity-wide basis in the St. Louis County Comprehensive Annual Financial Report.

#### B. Contingent Liabilities

Amounts received or receivable from grant agencies are subject to audit and adjustment by grantor agencies, principally the federal government. Any disallowed claims, including amounts already collected, may constitute a liability of the applicable funds. The amount, if any, of the expenditures that may be disallowed by the grantor cannot be determined at this time, although Arrowhead Regional Corrections expects such amounts, if any, to be immaterial.

#### C. Claims and Litigation

Arrowhead Regional Corrections, in connection with the normal conduct of its affairs, is involved in various claims, judgments, and litigation. The St. Louis County Attorney estimates that the potential claims against Arrowhead Regional Corrections that would not be covered by insurance will not have a material adverse effect on the financial condition of Arrowhead Regional Corrections.

#### D. Participation

The budget of Arrowhead Regional Corrections is financed through state grants and contributions from the participating counties. County contributions are shared in the following proportion:

	Percent (%)
Carlton County	10.01
Cook County	1.82
Koochiching County	3.20
Lake County	3.50
St. Louis County	81.47
Total	100.00

#### 3. Summary of Significant Contingencies and Other Items

#### D. Participation (Continued)

Member contributions towards operations for the current year totaled \$19,288,337, or 74 percent, of the total intergovernmental revenue received.

Of the various state grants available to Arrowhead Regional Corrections, the most significant is the grant authorized under the Community Corrections Act. Grant proceeds for 2019 totaled \$5,947,759, or 23 percent, of total intergovernmental revenue.

#### E. Trust Fund

Not shown on Arrowhead Regional Corrections' balance sheet as of December 31, 2019, are funds held in trust for residents or for their benefit. The account balance at December 31, 2019, is as follows:

Northeast Regional Corrections Center Residents' Trust Fund

\$ 20,564

#### F. Jointly-Governed Organizations

Arrowhead Regional Corrections, in conjunction with other governmental entities and various private organizations, formed the jointly-governed organizations listed below:

- Duluth Family Service Collaborative
- Koochiching County Family Services Collaborative
- North St. Louis County Family Services Collaborative
- North Shore Collaborative
- Northern St. Louis County Drug Court
- St. Louis County Drug Court
- Carlton County Drug Court

The Collaboratives were established to create opportunities to enhance family strengths and support through service coordination and access to informal communication. Arrowhead Regional Corrections has no operational or financial control over the Collaboratives. During the year, Arrowhead Regional Corrections had expenditures of \$500 related to the North Shore Collaborative.

#### 3. Summary of Significant Contingencies and Other Items

#### F. Jointly-Governed Organizations (Continued)

Drug Courts are collaborations between the courts, probation, law enforcement, treatment providers, and community partners that work to reduce recidivism of offenders who are chemically dependent. In lieu of incarceration, specialty courts use a treatment-based approach coupled with intensive supervision and judicial oversight to help chemically-dependent offenders maintain sobriety. The offenders enter the specialty courts for at least a year, during which time they are expected to complete treatment and remain accountable to probation through providing random urinalysis tests and complying with random home visits. Arrowhead Regional Corrections provides probation services for the Drug Courts.

#### Sentencing to Service

Arrowhead Regional Corrections, in conjunction with other local governments, participates in the State of Minnesota's Sentencing to Service (STS) program. STS is a project of the State Department of Administration's Strive Toward Excellence in Performance (STEP) program. STEP's goal is a statewide effort to make positive improvements in public services. It gives the courts an alternative to jail or fines for the nonviolent offenders who can work on a variety of community or state projects. Private funding, funds from various foundations and initiative funds, as well as the Minnesota Departments of Corrections and Natural Resources, provide the funds needed to operate the STS program. Although Arrowhead Regional Corrections has no operational or financial control over the STS program, Arrowhead Regional Corrections budgets for a percentage of this program. STS crews supervised by Department of Corrections' staff provide community work services at work sites in both Carlton and St. Louis Counties.







EXHIBIT A-1

#### BUDGETARY COMPARISON SCHEDULE GENERAL FUND FOR THE YEAR ENDED DECEMBER 31, 2019

	<b>Budgeted Amounts</b>			Actual		Variance with		
	Original		Final		Amounts		Final Budget	
Revenues								
Intergovernmental	\$	28,719,473	\$	26,542,592	\$	26,081,814	\$	(460,778)
Charges for services		1,111,901		1,094,783		953,863		(140,920)
Investment earnings		50,000		50,000		104,181		54,181
Miscellaneous		193,500		193,500		215,483		21,983
<b>Total Revenues</b>	\$	30,074,874	\$	27,880,875	\$	27,355,341	\$	(525,534)
Expenditures								
Current								
Administration								
Administrative support services	\$	2,461,452	\$	2,429,264	\$	2,489,298	\$	(60,034)
Research and evaluation		324,446		324,446		237,515		86,931
Staff development		148,470		148,470		142,568		5,902
Arrowhead Council of Churches		27,000		27,000		27,000		-
Women offenders program		215,103		220,103		213,405		6,698
Total administration	\$	3,176,471	\$	3,149,283	\$	3,109,786	\$	39,497
Court and field services								
Probation	\$	11,712,473	\$	11,526,734	\$	11,145,257	\$	381,477
Intensive supervision program		759,037		532,573		528,915		3,658
Short-term consequences		249,675		249,675		249,961		(286)
Sentencing to service		272,633		272,633		242,263		30,370
Correctional fees		137,501		137,501		135,722		1,779
Total court and field services	\$	13,131,319	\$	12,719,116	\$	12,302,118	\$	416,998
Northeast Regional Corrections Center								
Administration	\$	6,662,134	\$	6,612,760	\$	6,108,157	\$	504,603
Special education		231,399		231,399		228,758		2,641
Basic education		185,174		185,174		186,813		(1,639)
Vocational education		2		2		2		-
Total Northeast Regional Corrections								
Center	\$	7,078,709	\$	7,029,335	\$	6,523,730	\$	505,605
Arrowhead Juvenile Center								
Administration	\$	4,521,536	\$	4,515,161	\$	4,600,929	\$	(85,768)

EXHIBIT A-1 (Continued)

#### BUDGETARY COMPARISON SCHEDULE GENERAL FUND FOR THE YEAR ENDED DECEMBER 31, 2019

	<b>Budgeted Amounts</b>			Actual		Variance with			
		Original		Final		Amounts		Final Budget	
Expenditures (Continued)									
Capital outlay									
Economic development									
Court and field services	\$	84,000	\$	84,000	\$	-	\$	84,000	
Northeast Regional Corrections Center		2,115,488		466,812		282,258		184,554	
Arrowhead Juvenile Center		79,300		84,226		84,189		37	
Total capital outlay	\$	2,278,788	\$	635,038	\$	366,447	\$	268,591	
Total Expenditures	\$	30,186,823	\$	28,047,933	\$	26,903,010	\$	1,144,923	
Net Change in Fund Balance	\$	(111,949)	\$	(167,058)	\$	452,331	\$	619,389	
Fund Balance – January 1		5,765,393		5,765,393		5,765,393		-	
Increase (decrease) in inventories						(1,655)		(1,655)	
Fund Balance – December 31	\$	5,653,444	\$	5,598,335	\$	6,216,069	\$	617,734	

EXHIBIT A-2

# SCHEDULE OF CHANGES IN TOTAL OPEB LIABILITY AND RELATED RATIOS OTHER POSTEMPLOYMENT BENEFITS DECEMBER 31, 2019

	 2019	2018
Total OPEB Liability		
Service cost	\$ 63,768	\$ 67,574
Interest	48,097	41,593
Differences between expected and actual experience	874	(1,066)
Changes of assumption or other inputs	97,558	(46,802)
Changes in proportion and differences between employer contributions		
and proportionate share	26,250	-
Benefit payments	 (110,727)	 (133,486)
Net change in total OPEB liability	\$ 125,820	\$ (72,187)
Total OPEB Liability – Beginning	 1,135,515	1,207,702
Total OPEB Liability – Ending	\$ 1,261,335	\$ 1,135,515
Covered-employee payroll	\$ 13,518,566	\$ 13,314,818
Total OPEB liability (asset) as a percentage of covered-employee payroll	9.33%	8.53%

This schedule is intended to show information for ten years. Additional years will be displayed as they become available.

EXHIBIT A-3

# SCHEDULE OF PROPORTIONATE SHARE OF NET PENSION LIABILITY PERA GENERAL EMPLOYEES RETIREMENT PLAN DECEMBER 31, 2019

Measurement Date	Employer's Proportion of the Net Pension Liability (Asset)	Pr S	Employer's roportionate hare of the let Pension Liability (Asset)	Sh No 1 A A	State's opertionate hare of the et Pension Liability ssociated with rrowhead Regional orrections (b)	Pr S N L	Employer's coportionate hare of the let Pension iability and the State's Related hare of the let Pension Liability (Asset) (a + b)	 Covered Payroll (c)	Employer's Proportionate Share of the Net Pension Liability (Asset) as a Percentage of Covered Payroll (a/c)	Plan Fiduciary Net Position as a Percentage of the Total Pension Liability
2019	0.1291 %	\$	7,137,650	\$	221,824	\$	7,359,474	\$ 9,136,333	78.12 %	80.23 %
2018 2017	0.1331 0.1398		7,383,842 8,924,740		242,263 112,207		7,626,105 9.036,947	8,967,200	82.34 99.11	79.53 75.90
2017	0.1359		8,924,740 11,034,406		112,207		9,036,947	9,005,067 8,463,387	130.38	73.90 68.91
2015	0.1339		7.317.717		N/A		7.317.717	8.298.257	88.18	78.19
2013	0.1412		1,511,111		1 1/ 1/1		1,511,111	0,290,237	00.10	73.19

This schedule is intended to show information for ten years. Additional years will be displayed as they become available.

The measurement date for each year is June 30.

N/A - Not Applicable

EXHIBIT A-4

# SCHEDULE OF CONTRIBUTIONS PERA GENERAL EMPLOYEES RETIREMENT PLAN DECEMBER 31, 2019

Year Ending	]	tatutorily Required ntributions (a)	Actual Contributions in Relation to Statutorily Required Contributions (b)		Contribution (Deficiency) Excess (b - a)		Covered Payroll (c)		Actual Contributions as a Percentage of Covered Payroll (b/c)
2019	\$	692,252	\$	692,252	\$	-	\$	9,230,027	7.50 %
2018		679,254		679,254		-		9,056,720	7.50
2017		661,122		661,122		-		8,814,960	7.50
2016		639,937		639,937		-		8,532,493	7.50
2015		656,183		656,183		-		8,749,107	7.50

This schedule is intended to show information for ten years. Additional years will be displayed as they become available. Arrowhead Regional Corrections' year-end is December 31.

EXHIBIT A-5

# SCHEDULE OF PROPORTIONATE SHARE OF NET PENSION LIABILITY PERA PUBLIC EMPLOYEES LOCAL GOVERNMENT CORRECTIONAL SERVICE RETIREMENT PLAN DECEMBER 31, 2019

Measurement Date	Employer's Proportion of the Net Pension Liability (Asset)	Pi S	Employer's Proportionate Share of the Net Pension Liability (Asset) (a)		Covered Payroll (b)	Employer's Proportionate Share of the Net Pension Liability (Asset) as a Percentage of Covered Payroll (a/b)	Plan Fiduciary Net Position as a Percentage of the Total Pension Liability	
2019 2018 2017 2016 2015	2.1908 % 2.2402 2.3300 2.2800 2.2200	\$	303,317 368,446 6,640,523 8,329,159 343,212	\$	4,673,023 4,556,949 4,651,543 4,247,280 3,986,802	6.49 % 8.09 142.76 196.11 8.61	98.17 % 97.64 67.89 58.16 96.95	

This schedule is intended to show information for ten years. Additional years will be displayed as they become available. The measurement date for each year is June 30.

EXHIBIT A-6

# SCHEDULE OF CONTRIBUTIONS PERA PUBLIC EMPLOYEES LOCAL GOVERNMENT CORRECTIONAL SERVICE RETIREMENT PLAN DECEMBER 31, 2019

Year Ending	1	Contributin Relation Statutorily Statutorily Required Required		Actual contributions a Relation to Statutorily Required contributions	on to orily Contribution red (Deficiency) attions Excess			Covered Payroll (c)	Actual Contributions as a Percentage of Covered Payroll (b/c)
2019	\$	406,634	\$	406,634	\$	-	\$	4,647,246	8.75 %
2018		403,995		403,995		-		4,617,086	8.75
2017		395,650		395,650		-		4,521,714	8.75
2016		385,572		385,572		-		4,406,537	8.75
2015		377,145		377,145		-		4,310,229	8.75

This schedule is intended to show information for ten years. Additional years will be displayed as they become available. Arrowhead Regional Corrections' year-end is December 31.



### NOTES TO THE REQUIRED SUPPLEMENTARY INFORMATION FOR THE YEAR ENDED DECEMBER 31, 2019

#### 1. Budgetary Data

The Board of Commissioners of Arrowhead Regional Corrections adopts annual revenue and expenditure budgets for the General Fund on a basis consistent with generally accepted accounting principles. The budget is subject to approval by member counties and the State of Minnesota.

On or before mid-June of each year, all divisions submit requests for appropriations to the Executive Director so that a budget can be prepared. Before September 15, the proposed budget is presented to the Board for review and approval.

The appropriated budget is prepared by each division of Arrowhead Regional Corrections. Department heads may make transfers of appropriations within a department. Transfers of appropriations between departments require Board approval. The legal level of budgetary control (the level at which expenditures may not legally exceed the budget) is at the divisional level.

Encumbrance accounting, under which commitments for the expenditure of monies are recorded in order to reserve that portion of the applicable appropriation, is employed as an extension of formal budgetary integration in the General Fund. Encumbrances (purchase orders and contracts) outstanding at year-end are reported as assignments of fund balances and provide authority for the carryover of appropriations to the subsequent year in order to complete these transactions.

There were funds of \$692,914 encumbered at the end of December 31, 2019. Of that amount, \$163,462 was encumbered for clinical preventive services, \$136,000 was encumbered for the project to replace the heating system for the front office at Northeast Regional Corrections Center, \$109,996 was encumbered for replacement of vehicles, \$82,072 was encumbered for the purchase of information technology equipment, \$38,235 was encumbered for ancillary services of the Ignition Interlock Device Program, and \$27,533 was encumbered for integrated asset management services.

#### 2. Other Postemployment Benefits Funded Status

In 2018, Arrowhead Regional Corrections implemented Governmental Accounting Standards Board (GASB) Statement No. 75, Accounting and Financial Reporting for Postemployment Benefits Other Than Pensions. See Note 2.C. in the notes to the financial statements for additional information regarding Arrowhead Regional Corrections' other postemployment benefits.

#### 3. Employer Contributions to Other Postemployment Benefits

Assets have not been accumulated in a trust that meets the criteria in paragraph four of GASB Statement 75 to pay related benefits.

The following change in actuarial assumptions occurred in 2019:

• The discount rate was updated to 2.74 percent (from 4.10 percent).

The following changes in actuarial assumptions occurred in 2018:

- The discount rate was updated to 4.10 percent (from 3.44 percent).
- Inflation was updated to 2.50 percent (from 2.75 percent).
- The salary increase assumption was updated to reflect the reduction in inflation.
- The medical trend rate assumption was updated to reflect the reduction in inflation.
- The mortality assumption was updated from the assumption used in the January 1, 2018, actuarial report to reflect mortality improvements using Scale MP-2018, the most recently published mortality improvement scale available as of the measurement date.

4. <u>Defined Benefit Pension Plans – Changes in Significant Plan Provisions, Actuarial Methods, and Assumptions</u>

The following changes were reflected in the valuation performed on behalf of the Public Employees Retirement Association for the year ended June 30:

#### General Employees Retirement Plan

#### 2019

• The mortality projection scale was changed from MP-2017 to MP-2018.

#### 2018

- The mortality projection scale was changed from MP-2015 to MP-2017.
- The assumed benefit increase rate was changed from 1.00 percent per year through 2044 and 2.50 percent per year thereafter, to 1.25 percent per year.
- The augmentation adjustment in early retirement factors is eliminated over a five-year period starting July 1, 2019, resulting in actuarial equivalence after June 30, 2024.
- Interest credited on member contributions decreased from 4.00 percent to 3.00 percent, beginning July 1, 2018.
- Deferred augmentation was changed to 0.00 percent, effective January 1, 2019. Augmentation that has already accrued for deferred members will still apply.
- Contribution stabilizer provisions were repealed.
- Post-retirement benefit increases were changed from 1.00 percent per year with a provision to increase to 2.50 percent upon attainment of 90 percent funding to 50 percent of the Social Security cost of living adjustment, not less than 1.00 percent and not more than 1.50 percent, beginning January 1, 2019.
- For retirements on or after January 1, 2024, the first benefit increase is delayed until the retiree reaches normal retirement age; does not apply to the Rule of 90 retirees, disability benefit recipients, or survivors.

4. <u>Defined Benefit Pension Plans – Changes in Significant Plan Provisions, Actuarial Methods, and Assumptions</u>

#### General Employees Retirement Plan

#### <u>2018</u> (Continued)

 Actuarial equivalent factors were updated to reflect revised mortality and interest assumptions.

#### 2017

- The Combined Service Annuity (CSA) loads were changed from 0.80 percent for active members and 60 percent for vested and non-vested deferred members (30 percent for deferred Minneapolis Employees Retirement Fund members). The revised CSA loads are now 0.00 percent for active member liability, 15 percent for vested deferred member liability, and 3.00 percent for non-vested deferred member liability.
- The assumed post-retirement benefit increase rate was changed from 1.00 percent per year for all years to 1.00 percent per year through 2044 and 2.50 percent per year thereafter.
- Minneapolis Employees Retirement Fund plan provisions change the employer supplemental contribution to \$21 million in calendar years 2017 and 2018 and returns to \$31 million through calendar year 2031. The state's required contribution is \$16 million in PERA's fiscal years 2018 and 2019 and returns to \$6 million annually through calendar year 2031.

#### 2016

- The assumed post-retirement benefit increase rate was changed from 1.00 percent per year through 2035 and 2.50 percent per year thereafter, to 1.00 percent for all future years.
- The assumed investment rate was changed from 7.90 percent to 7.50 percent. The single discount rate was also changed from 7.90 percent to 7.50 percent.

4. <u>Defined Benefit Pension Plans – Changes in Significant Plan Provisions, Actuarial Methods, and Assumptions</u>

#### General Employees Retirement Plan

#### <u>2016</u> (Continued)

• Other assumptions were changed pursuant to the experience study dated June 30, 2015. The assumed payroll growth and inflation were decreased by 0.25 percent. Payroll growth was reduced from 3.50 percent to 3.25 percent. Inflation was reduced from 2.75 percent to 2.50 percent.

#### Public Employees Local Governmental Correctional Service Retirement Plan

#### 2019

• The mortality projection scale was changed from MP-2017 to MP-2018.

#### 2018

- The single discount rate was changed from 5.96 percent per annum to 7.50 percent per annum.
- The mortality projection scale was changed from MP-2016 to MP-2017.
- The assumed post-retirement benefit increase was changed from 2.50 percent per year to 2.00 percent per year.
- The augmentation adjustment in early retirement factors is eliminated over a five-year period starting July 1, 2019, resulting in actuarial equivalence after June 30, 2024.
- Interest credited on member contributions decreased from 4.00 percent to 3.00 percent, beginning July 1, 2018.
- Deferred augmentation was changed to 0.00 percent, effective January 1, 2019. Augmentation that has already accrued for deferred members will still apply.

4. <u>Defined Benefit Pension Plans – Changes in Significant Plan Provisions, Actuarial Methods, and Assumptions</u>

Public Employees Local Governmental Correctional Service Retirement Plan

#### <u>2018</u> (Continued)

- Post-retirement benefit increases were changed from 2.50 percent per year with a provision to reduce to 1.00 percent if the funding status declines to a certain level, to 100 percent of the Social Security cost of living adjustment, not less than 1.00 percent and not more than 2.50 percent, beginning January 1, 2019. If the funding status declines to 85 percent for two consecutive years, or 80 percent for one year, the maximum increase will be lowered to 1.50 percent.
- Actuarial equivalent factors were updated to reflect revised mortality and interest assumptions.

#### 2017

- The base mortality table for healthy annuitants was changed from the RP-2000 fully generational table to the RP-2014 fully generational table (with a base year of 2006), with male rates adjusted by a factor of 0.96. The mortality improvement scale was changed from Scale AA to Scale MP-2016 and is applied to healthy and disabled members. The base mortality table for disabled annuitants was changed from the RP-2000 disabled mortality table to the RP-2014 disabled annuitant mortality table (with future mortality improvement according to Scale MP-2016).
- The CSA load was 30 percent for vested and non-vested, deferred members. The CSA has been changed to 35 percent for vested members and 1.00 percent for non-vested members.
- The single discount rate was changed from 5.31 percent per annum to 5.96 percent per annum.

#### 2016

• The assumed investment rate was changed from 7.90 percent to 7.50 percent. The single discount rate was changed from 7.90 percent to 5.31 percent.

4. <u>Defined Benefit Pension Plans – Changes in Significant Plan Provisions, Actuarial Methods, and Assumptions</u>

Public Employees Local Governmental Correctional Service Retirement Plan

2016 (Continued)

• The assumed payroll growth and inflation were decreased by 0.25 percent. Payroll growth was reduced from 3.50 percent to 3.25 percent. Inflation was reduced from 2.75 percent to 2.50 percent.








EXHIBIT B-1

### SCHEDULE OF INTERGOVERNMENTAL REVENUE FOR THE YEAR ENDED DECEMBER 31, 2019

Shared Revenue		
State		
PERA rate reimbursement	\$	69,396
<b>Membership Contributions</b>		
Shared operations		
Carlton County	\$	1,931,674
Cook County		351,538
Koochiching County		617,585
Lake County		674,240
St. Louis County		15,713,300
Total shared operations	\$	19,288,337
Grants		
State		
Minnesota Department of		
Corrections	\$	6,489,727
Education		68,763
Total state grants	\$	6,558,490
Federal		
Department of		
Agriculture	\$	51,858
Transportation		88,909
Education		6,474
Total federal grants	\$	147,241
Other		
Local	\$	18,350
Total state, federal, and other grants	\$	6,724,081
Total Intergovernmental Revenue	<u>\$</u>	26,081,814







# STATE OF MINNESOTA OFFICE OF THE STATE AUDITOR

SUITE 500 525 PARK STREET SAINT PAUL, MN 55103-2139

(651) 296-2551 (Voice) (651) 296-4755 (Fax) state.auditor@state.mn.us (E-mail) 1-800-627-3529 (Relay Service)

### INDEPENDENT AUDITOR'S REPORT ON MINNESOTA LEGAL COMPLIANCE

Board of Commissioners Arrowhead Regional Corrections Duluth, Minnesota

We have audited, in accordance with auditing standards generally accepted in the United States of America, the accompanying financial statements of the governmental activities and the General Fund of Arrowhead Regional Corrections as of and for the year ended December 31, 2019, and the related notes to the financial statements, which collectively comprise Arrowhead Regional Corrections' basic financial statements and have issued our report thereon dated July 29, 2020.

In connection with our audit, nothing came to our attention that caused us to believe that Arrowhead Regional Corrections failed to comply with the provisions of the contracting and bidding, deposits and investments, conflicts of interest, claims and disbursements, and miscellaneous provisions sections of the *Minnesota Legal Compliance Audit Guide for Other Political Subdivisions*, promulgated by the State Auditor pursuant to Minn. Stat. § 6.65, insofar as they relate to accounting matters. However, our audit was not directed primarily toward obtaining knowledge of such noncompliance. Accordingly, had we performed additional procedures, other matters may have come to our attention regarding Arrowhead Regional Corrections' noncompliance with the above referenced provisions, insofar as they relate to accounting matters.

This report is intended solely for the information and use of the Board of Commissioners and management of Arrowhead Regional Corrections and the State Auditor, and is not intended to be, and should not be, used by anyone other than those specified parties.

/s/Julie Blaha

/s/Greg Hierlinger

JULIE BLAHA STATE AUDITOR GREG HIERLINGER, CPA DEPUTY STATE AUDITOR

July 29, 2020