STATE OF MINNESOTA

Office of the State Auditor



Julie Blaha State Auditor

REPORT OF THE STATE AUDITOR
ON FEDERALLY ASSISTED PROGRAMS
OF SUBRECIPIENTS OF
THE STATE OF MINNESOTA
FOR THE YEAR ENDED JUNE 30, 2018

Description of the Office of the State Auditor

The mission of the Office of the State Auditor is to oversee local government finances for Minnesota taxpayers by helping to ensure financial integrity and accountability in local governmental financial activities.

Through financial, compliance, and special audits, the State Auditor oversees and ensures that local government funds are used for the purposes intended by law and that local governments hold themselves to the highest standards of financial accountability.

The State Auditor performs approximately 150 financial and compliance audits per year and has oversight responsibilities for over 3,300 local units of government throughout the state. The office currently maintains five divisions:

Audit Practice - conducts financial and legal compliance audits of local governments;

Government Information - collects and analyzes financial information for cities, towns, counties, and special districts;

Legal/Special Investigations - provides legal analysis and counsel to the Office and responds to outside inquiries about Minnesota local government law; as well as investigates allegations of misfeasance, malfeasance, and nonfeasance in local government;

Pension - monitors investment, financial, and actuarial reporting for approximately 600 public pension funds; and

Tax Increment Financing - promotes compliance and accountability in local governments' use of tax increment financing through financial and compliance audits.

The State Auditor serves on the State Executive Council, State Board of Investment, Land Exchange Board, Public Employees Retirement Association Board, Minnesota Housing Finance Agency, and the Rural Finance Authority Board.


Office of the State Auditor 525 Park Street, Suite 500 Saint Paul, Minnesota 55103 (651) 296-2551 state.auditor@osa.state.mn.us www.auditor.state.mn.us

This document can be made available in alternative formats upon request. Call 651-296-2551 [voice] or 1-800-627-3529 [relay service] for assistance; or visit the Office of the State Auditor's web site: www.auditor.state.mn.us.

FEDERALLY ASSISTED PROGRAMS OF SUBRECIPIENTS OF THE STATE OF MINNESOTA FOR THE YEAR ENDED JUNE 30, 2018



Single Audit Division
Office of the State Auditor
State of Minnesota



State of Minnesota Office of the State Auditor Statewide Single Audit Table of Contents For the Year Ended June 30, 2018

	Page
Introduction	i
Exhibit 1 Questioned Costs	1
E 13.42	
Exhibit 2 Expenditures of Federal Awards Passed through the State by CFDA Number	3
Exhibit 3	
Expenditures of Federal Awards Passed Through the State by Subrecipient Entity	10
Exhibit 4	
Expenditures of Federal Awards Passed Through the State by Administering Agency	25
Summary Detail	26
Minnesota State Departments/Agencies/Boards	
Department of Agriculture	27
Department of Agriculture Department of Commerce	28
Department of Corrections	31
Department of Economic Security	31
Department of Education	31
Department of Engloyment and Economic Development	80
Department of Health	86
Department of Human Services	102
Department of Military Affairs	140
Department of Minnesota Management & Budget	141
Department of Natural Resources	141
Department of Public Safety	146
Department of Revenue	162
Department of Transportation	162
Emergency Medical Services Board	172
Governor's Office	172
Judicial	172
MNsure	173
Office of the Secretary of State	173
Pollution Control Agency	173
State Arts Board	174
Trial Courts	174

State of Minnesota Office of the State Auditor Statewide Single Audit Table of Contents For the Year Ended June 30, 2018

(Continued)

	Page
Exhibit 5	
Summary of Nonfederal Crosscutting Findings	175
Cities	176
Counties	178
Nonprofit Agencies	186
Other Governmental Agencies	189
Regional Development Commissions	190
Schools and Related Agencies	190
Tribal Governments	203
Exhibit 6	
Summary of Federal Crosscutting Findings	204
Cities	205
Nonprofit Agencies	205
Schools and Related Agencies	205



STATE OF MINNESOTA OFFICE OF THE STATE AUDITOR

SUITE 500 525 PARK STREET SAINT PAUL, MN 55103-2139

(651) 296-2551 (Voice) (651) 296-4755 (Fax) state.auditor@state.mn.us (E-mail) 1-800-627-3529 (Relay Service)

February 15, 2019

Mr. Myron Frans, Commissioner Minnesota Management & Budget 400 Centennial Office Building 658 Cedar Street Saint Paul, Minnesota 55155

Mr. James R. Nobles, Legislative Auditor Office of the Legislative Auditor Centennial Office Building, First Floor 658 Cedar Street Saint Paul, Minnesota 55155

The Honorable Daniel R. Levinson, Inspector General Office of Inspector General U.S. Department of Health and Human Services 330 Independence Avenue S.W. Washington, DC 20201

The Office of the State Auditor has completed its report on Federally Assisted Programs of Subrecipients of the State of Minnesota for the year ended June 30, 2018.

General

The State of Minnesota, as a recipient of federal funds, is responsible for assuring that its subrecipients of federal funds have audits in accordance with Title 2 U.S. Code of Federal Regulations Part 200, Uniform Administrative Requirements, Cost Principles, and Audit Requirements for Federal Awards (Uniform Guidance).

This report on "Federally Assisted Programs of Subrecipients of the State of Minnesota" for the fiscal year ended June 30, 2018, is prepared to demonstrate the State of Minnesota's compliance with the requirement for audit of federal funds granted to its subrecipients.

This report represents a compilation of financial and compliance information pertaining to federal grants. The data has been obtained from a combination of audited financial statements of subrecipients submitted to this office and information from the Federal Audit Clearinghouse. Subrecipients covered in this report include cities, counties, nonprofit agencies, regional development commissions, school districts and related agencies, tribal governments, and other local units of government in Minnesota.

Memorandum of Understanding

In April 1983, a Memorandum of Understanding (Memorandum) was signed that documented the arrangement for conducting a single audit of federal funds awarded directly to the State of Minnesota and expended either by the State or an authorized subrecipient. This Memorandum remains in effect for the current-year single audit report of the State of Minnesota.

The Memorandum outlines the broad issues agreed to, as well as the specific responsibilities of each party. The parties participating in the Memorandum and their duties are:

- <u>Minnesota Management & Budget</u> serves as the lead state agency, representing all Minnesota state agencies receiving federal funds, and coordinates single audit requirements.
- The Minnesota Office of the Legislative Auditor performs the statewide single audit and prepares the audit report at the state level.
- The <u>U.S. Department of Health and Human Services* Office of the Inspector General</u> serves as the lead cognizant audit agency, representing all federal agencies awarding funds to the State of Minnesota, and serves as liaison with the other parties participating in the Memorandum and federal agencies.
- The Minnesota Office of the State Auditor monitors subrecipient audits by reviewing audit reports for timeliness and compliance with federal reporting standards. Subrecipient audit reports are considered acceptable when they include the reporting elements required by Government Auditing Standards, issued by the Comptroller General of the United States; by the American Institute of Certified Public Accountants; and by Title 2 U.S. Code of Federal Regulations Part 200, Uniform Administrative Requirements, Cost Principles, and Audit Requirements for Federal Awards (Uniform Guidance). The Office of the State Auditor prepares this summary report, which includes expenditures of federal awards by subrecipients, along with their auditor's questioned costs and noncompliance and/or internal control findings.

^{*}When the Memorandum was signed, the U.S. Department of Agriculture was the cognizant agency for the State of Minnesota; currently, the cognizant agency is the U.S. Department of Health and Human Services.

Review of Subrecipient Audit Reports

For the fiscal year ended June 30, 2018, 464 entities were determined to have expended federal funds received from the State of Minnesota and expended a total amount of federal funds to require them to submit audited financial statements. Not all subrecipients submitted audited financial statements in time to be included in this report.

NT_4

Audits expected and audits received, by type, are:

	Total	Received	Failed to Report	Not Received in Time for Publication
Cities	44	44	-	-
Counties	76	72	4	-
Nonprofit Agencies	128	121	1	6
Other Governmental Agencies	25	24	-	1
Regional Development Commissions	5	5	-	-
Schools and Related Agencies	178	174	4	=
Tribal Governments	8	2	5	1
Totals	464	442	14	8
Percent	100%	95.3%	3.0%	1.7%

Significant Items

To be included in this report, financial statements must have been received by February 7, 2019. Uniform Guidance require nonfederal entities to file their single audit reports within nine months of year-end; therefore, governmental or nonprofit entities with fiscal years ending May 8, 2018, or earlier should have filed their financial statements in time for this report. In addition, the State requires school districts to file their financial statements by December 31. Fourteen entities failed to report in compliance with these requirements. An additional eight reports were not received in time for this publication, reflecting the fact that entities (other than schools) with fiscal years ending between May 9 and July 1, 2018, may have reporting deadlines extending beyond the publication date of this report.

Contents of This Report

This report contains six exhibits. The exhibits contain information included in audited financial statements of subrecipients having fiscal year-ends between July 1, 2017, and June 30, 2018. The resolution of federal questioned costs, noncompliance, and crosscutting findings is the responsibility of the State administering agency.

The exhibits are:

Exhibit 1 Questioned Costs

Exhibit 1 is a summary of questioned costs by state administrative agency. For each questioned cost, the exhibit lists the subrecipient entity, the Catalog of Federal Domestic Assistance (CFDA) number, and the reason for and the amount of the questioned costs.

Exhibit 2 Expenditures of Federal Awards by CFDA Number

Exhibit 2 is a summary of expenditures of federal awards by CFDA number passed through the State.

Exhibit 3 Expenditures of Federal Awards by Subrecipient Entity

Exhibit 3 is a summary of expenditures of federal awards passed through the State by subrecipient entity. Also shown are those entities that were to file a single audit report and did not. The exhibit identifies whether the entity's audit report is acceptable; that is, if the audit report contains all reporting elements required by applicable auditing standards.

Exhibit 4 Expenditures of Federal Awards by Administering Agency

Exhibit 4 is a summary of expenditures of federal awards passed through the State by the administrative agency and a breakdown of those agencies by the subrecipient entities and CFDA numbers. Also identified are federal or nonfederal crosscutting findings or grant noncompliance (refer to Exhibits 5 and 6 for detailed crosscutting findings). The exhibit also identifies if the entity's audit report is acceptable.

Exhibit 5 Summary of Nonfederal Crosscutting Findings

Exhibit 5 is a summary of nonfederal crosscutting findings by entity. Nonfederal crosscutting findings are non-monetary and do not pertain to federal programs.

Exhibit 6 Summary of Federal Crosscutting Findings

Exhibit 6 is a summary of federal crosscutting findings by entity. Federal crosscutting findings are non-monetary and do not pertain to a specific federal program.

For detail regarding information in these exhibits, the audit report should be reviewed or the subrecipient should be contacted.

Report Distribution

This report will be posted on the Office of the State Auditor's website (www.auditor.state.mn.us) and will be distributed to:

- U.S. Department of Health and Human Services, the cognizant agency for the State of Minnesota;
- Minnesota Management & Budget;
- Office of the Legislative Auditor; and
- any other agencies that request a copy.

Statistical Information

The following table shows the number of subrecipients submitting single audits that were included in our reports for each of the ten years ended June 30:

Total
442
441
380
445
458
477
498
596
627
452

The following table summarizes the federal grant revenue included in this report for the last ten years: (Dollars in millions)

Year	Amount	
2018	\$ 1,613	
2017	1,561	
2016	1,489	
2015	1,464	
2014	1,473	
2013	1,537	
2012	1,679	
2011	2,139	
2010	2,476	
2009	1,569	

The following is a tabulation of the questioned costs for the last ten years:

June 30	Amount	
·		
2018	\$ 1,452,965	
2017	891,555	
2016	263,025	
2015	269,112	
2014	428,749	
2013	88,352	
2012	882,149	
2011	414,066	
2010	430,960	
2009	767,712	

Acknowledgment

The preparation of this report on Federally Assisted Programs of Subrecipients of the State of Minnesota for the year ended June 30, 2018, was accomplished through the effort of the Single Audit Division and the cooperation of various federal, state, and local agencies. I hereby acknowledge those local entities that submitted their annual reports in a timely manner.

Sincerely,

/s/Julie Blaha

Julie Blaha State Auditor




EXHIBIT 1

QUESTIONED COSTS

The following exhibit is a summary of the questioned costs by administering agency. Summarized for each questioned cost is the subrecipient entity, CFDA number, reason for the questioned cost, and the amount of the questioned cost. The resolution of questioned costs is the responsibility of the administering state agency.





Exhibit 1

State of Minnesota Office of the State Auditor Statewide Single Audit Questioned Costs For the Year Ended June 30, 2018

Administering Agency	CFDA		Dollar
Name of Entity	Number	Reason	Amount
MN - DEPARTMENT OF COMMERCE			
CAP OF SUBURBAN HENNEPIN	93.568	Grant Compliance	7,094
MN - DEPARTMENT OF EDUCATION			
ISD 0272 EDEN PRAIRIE	84.027	Grant Compliance	11,551
ISD 0622 N ST PAUL-MAPLEWOOD-OA	84.027	Grant Compliance	1,415
ISD 0535 ROCHESTER	84.027	Grant Compliance	210
ISD 0728 ELK RIVER	84.010	Grant Compliance	4,858
LAKES COUNTRY SERVICE COOPERAT	84.010	Grant Compliance	998
SW & WEST CENTRAL SERVICE COOP	84.010	Grant Compliance	28,676
ISD 0281 ROBBINSDALE	84.010	Grant Compliance	460,939
			508,647
MN - DEPARTMENT OF EMPLOYMENT AND ECO	NOMIC DEV	ELOPMENT	
HENNEPIN COUNTY	17.278	Grant Compliance	568,021
MN - DEPARTMENT OF HEALTH			
SOUTHERN PRAIRIE COMMUNITY CA	93.624	Grant Compliance	136,000
MN - DEPARTMENT OF HUMAN SERVICES			
WASHINGTON COUNTY	10.561	Grant Compliance	1,976
POLK COUNTY	93.778	Grant Compliance	31,009
CAP OF SUBURBAN HENNEPIN	93.569	Grant Compliance	100,755
SOUTHERN PRAIRIE COMMUNITY CA	93.624	Grant Compliance	95,760
			229,500
MN - DEPARTMENT OF TRANSPORTATION			
CEDAR VALLEY SERVICES, INC.	20.509	Grant Compliance	3,703
Total Questioned Costs			1,452,965






EXHIBIT 2

EXPENDITURES OF FEDERAL AWARDS PASSED THROUGH THE STATE BY CFDA NUMBER

The following exhibit is a summary of expenditures of federal awards passed through the State by CFDA number.




Exhibit 2

State of Minnesota Office of the State Auditor Statewide Single Audit

Summary of Expenditures of Federal Awards Passed Through the State by CFDA Number For the Year Ended June 30, 2018

CFDA Number	Total
10.000	8,037
10.093	124,100
10.170	409,424
10.550	69,619
10.551	15,540
10.553	42,299,564
10.555	153,479,624
10.556	87,430
10.557	25,264,379
10.558	25,416,424
10.559	7,224,146
10.561	57,213,224
10.565	9,842,404
10.568	1,368,481
10.569	9,364,602
10.572	24,004
10.576	4,930
10.578	13,938
10.579	161,051
10.580	624,904
10.582	2,439,693
10.664	249,984
10.665	6,367,526
10.675	224,227
10.678	61,450
10.680	15,744
11.300	20,161
11.419	106,445
11.549	6,458
12.401	12,005
12.404	1,484,956
14.228	6,133,406
14.231	1,409,715
14.235	179,216
14.257	80,972
15.608	222,869
15.634	10,154
15.655	4,943
15.662	46,213
16.017	36,831

Exhibit 2 (Continued)

Summary of Expenditures of Federal Awards Passed Through the State by CFDA Number For the Year Ended June 30, 2018

CFDA Number	Total
16.523	108,347
16.529	155,435
16.540	184,866
16.543	2,029
16.575	11,917,454
16.582	267,101
16.585	46,644
16.588	447,262
16.593	18,687
16.606	112,000
16.607	21,744
16.710	70,000
16.736	152,668
16.738	1,096,283
16.742	43,479
17.207	683,572
17.235	1,285,025
17.258	5,986,937
17.259	6,403,916
17.267	237,888
17.268	23,082
17.277	1,459,368
17.278	3,885,979
20.000	354,123
20.106	44,336,796
20.205	129,526,825
20.215	38,514
20.219	626,070
20.319	239,295
20.320	109,033
20.500	537,667
20.505	4,926,915
20.509	10,057,515
20.513	634,535
20.526	1,788,676
20.600	945,804
20.608	2,371,054
20.609	38,310
20.616	719,332
20.703	59,395

Exhibit 2 (Continued)

Summary of Expenditures of Federal Awards Passed Through the State by CFDA Number For the Year Ended June 30, 2018

CFDA Number	Total
21.009	23,530
45.002	110,000
45.310	1,476,206
59.037	623,995
66.000	15,519
66.034	660
66.419	1,480
66.458	122,314
66.460	441,326
66.468	673,917
66.469	222,314
66.472	27,529
66.605	77,096
81.000	48,765
81.041	6,653,821
81.042	7,771,448
81.119	55,347
84.002	3,776,361
84.007	8,600,432
84.010	131,894,853
84.011	1,488,305
84.013	776,739
84.027	148,321,348
84.048	4,103,143
84.060	159,748
84.126	527,738
84.169	40,205
84.173	6,201,008
84.181	6,118,544
84.186	14,877
84.196	577,983
84.282	591,955
84.287	8,700,816
84.323	779,650
84.326	219,121
84.358	232,414
84.365	7,932,512
84.366	511,425
84.367	21,156,559
84.368	414,043

Exhibit 2 (Continued)

Summary of Expenditures of Federal Awards Passed Through the State by CFDA Number For the Year Ended June 30, 2018

CFDA Number	Total
84.372	205,017
84.374	252,682
84.377	5,986,062
84.411	96,589
84.412	415,200
84.424	158,891
84.938	2,104
90.401	2,254
93.000	164,847
93.043	355,021
93.044	7,173,077
93.045	7,940,611
93.048	142,807
93.051	154,970
93.052	2,081,151
93.053	1,745,504
93.069	4,284,280
93.070	25,506
93.071	334,587
93.079	11,914
93.090	249,507
93.092	123,249
93.103	112,290
93.104	34,033
93.110	130,042
93.116	20,000
93.127	96,868
93.136	183,896
93.150	751,548
93.184	34,726
93.217	498,702
93.225	224,310
93.235	338,842
93.236	14,825
93.241	98,945
93.243	134,528
93.251	66,172
93.268	489,272
93.276	215,456
93.283	401,154

Exhibit 2 (Continued)

Summary of Expenditures of Federal Awards Passed Through the State by CFDA Number For the Year Ended June 30, 2018

CFDA Number	Total
93.301	132,929
93.314	35,520
93.323	93,539
93.324	445,588
93.369	1,101,867
93.393	4,485
93.432	274,068
93.500	85,575
93.505	3,083,881
93.511	37,640
93.525	970,127
93.536	14,389
93.539	181,879
93.556	3,567,240
93.558	86,263,071
93.563	95,821,243
93.565	229
93.566	1,767,982
93.568	57,885,468
93.569	9,264,268
93.570	442,674
93.575	18,746,792
93.584	223,229
93.588	121,479
93.590	1,782,611
93.596	262,465
93.597	46,763
93.599	568,724
93.600	2,414,642
93.624	2,625,635
93.627	813,301
93.640	3,830
93.645	1,200,894
93.658	48,198,581
93.659	2,367,734
93.667	29,941,996
93.669	11,966
93.671	151,815
93.674	1,765,543
93.719	238,000

Exhibit 2 (Continued)

Summary of Expenditures of Federal Awards Passed Through the State by CFDA Number For the Year Ended June 30, 2018

CFDA Number	Total
93.733	14,850
93.753	30,000
93.757	2,990,949
93.761	73,489
93.763	338,764
93.767	23,728
93.778	205,478,522
93.779	18,999
93.788	483,430
93.791	349,461
93.800	41,073
93.810	18,280
93.817	963,381
93.829	33,971
93.870	3,363,208
93.875	589
93.889	1,705,374
93.898	278,165
93.917	2,819,215
93.919	3,925
93.940	689,320
93.953	442,596
93.958	1,649,171
93.959	6,331,897
93.977	47,977
93.991	65,915
93.994	5,516,949
94.006	216,379
96.001	1,848
97.012	527,879
97.024	2,800
97.036	3,247,256
97.039	544,639
97.042	3,012,148
97.047	173,639
97.067	6,396,506
97.075	501,783_
	1,612,642,640





EXHIBIT 3

EXPENDITURES OF FEDERAL AWARDS PASSED THROUGH THE STATE BY SUBRECIPIENT ENTITY

The following exhibit is a summary of expenditures of federal awards passed through the State to subrecipient entities by type of entity—cities, counties, nonprofit agencies, other governmental agencies, regional development commissions, schools and related agencies, and tribal governments. The exhibit shows whether the entity's audit report is in accordance with the reporting elements required by generally accepted governmental auditing standards and the Uniform Guidance. Also presented are entities which were to file an audit but did not.



Entity Type	Name of Entity	Total	Audit Report Acceptable
CITIES			
CITY OF BLOO	DMINGTON	11,403,379	Yes
CITY OF BRAI	NERD	1,680,299	Yes
CITY OF BROO	DKLYN PARK	118,459	Yes
CITY OF BURN	NSVILLE	23,197	Yes
CITY OF COLU	UMBIA HEIGHTS	833,000	Yes
CITY OF CROO	DKSTON	1,242,924	Yes
CITY OF DETE	OIT LAKES	2,341,541	Yes
CITY OF DULU	JTH	3,521,165	Yes
CITY OF EAST	GRAND FORKS	24,101	Yes
CITY OF ELY		1,658,517	Yes
CITY OF FAIR	MONT	656,253	Yes
CITY OF FRID	LEY	1,131,704	Yes
CITY OF GRO	VE CITY	600,000	Yes
CITY OF HECT	TOR	193,051	Yes
CITY OF HIBB	ING	101,689	Yes
CITY OF KELL	IHER	297,720	Yes
CITY OF MAN	KATO	1,838,219	Yes
CITY OF MAP	LE GROVE	30,253	Yes
CITY OF MINN	IEAPOLIS	17,663,434	Yes
CITY OF MOO	RHEAD	1,026,084	Yes
CITY OF MOR	A	1,139,795	Yes
CITY OF MOR	RIS	2,665,193	Yes
CITY OF OSAF	XIS .	270,069	Yes
CITY OF PARK	CRAPIDS	1,548,663	Yes
CITY OF PLYN	10UTH	104,763	Yes
CITY OF RAM	SEY	282,905	Yes
CITY OF RED	WING	981,454	Yes
CITY OF REDV	WOOD FALLS	1,234,670	Yes
CITY OF RICH	FIELD	361,269	Yes
CITY OF ROCI	HESTER	9,248,109	Yes
CITY OF SART	ELL	1,650,748	Yes
CITY OF SAUL	CENTRE	1,754,257	Yes
CITY OF SHER	BURN	293	Yes
CITY OF SOUT	TH ST PAUL	211,123	Yes
CITY OF ST A	NTHONY [HENNEPIN]	780,714	Yes

Exhibit 3 (Continued)

State of Minnesota Office of the State Auditor Statewide Single Audit

Entity Type Name of Entity	Total	Audit Report Acceptable
CITIES (continued)		
CITY OF ST CLOUD	1,180,901	Yes
CITY OF ST LOUIS PARK	1,438,400	Yes
CITY OF ST PAUL	2,028,405	Yes
CITY OF ST PETER	885,234	Yes
CITY OF TRACY	467,816	Yes
CITY OF WADENA	453,916	Yes
CITY OF WATERVILLE	22,728	Yes
CITY OF WINONA	1,025,170	Yes
CITY OF WORTHINGTON	762,275	Yes
TOTAL	76,883,859	
COUNTIES		
AITKIN COUNTY	1,719,460	Yes
ANOKA COUNTY	40,013,827	Yes
BECKER COUNTY	4,319,845	Yes
BELTRAMI COUNTY	9,551,808	Yes
BENTON COUNTY	3,678,607	Yes
BIG STONE COUNTY	1,002,400	Yes
BLUE EARTH COUNTY	7,891,396	Yes
BROWN COUNTY	2,702,436	Yes
CARLTON COUNTY	4,622,037	Yes
CARVER COUNTY	7,159,385	Yes
CASS COUNTY	6,138,718	Yes
CHIPPEWA COUNTY	1,383,498	Yes
CHISAGO COUNTY	4,543,302	Yes
CLAY COUNTY	6,074,814	Yes
CLEARWATER COUNTY	909,625	Yes
COOK COUNTY	3,409,316	Yes
CROW WING COUNTY	6,635,977	Yes
DAKOTA COUNTY	44,111,958	Yes
DODGE COUNTY	1,651,941	Yes
DOUGLAS COUNTY	3,021,763	Yes
FILLMORE COUNTY	3,927,155	Yes
FREEBORN COUNTY	7,202,016	Yes
GOODHUE COUNTY	4,259,846	Yes
GRANT COUNTY	812,684	Yes
HENNEPIN COUNTY	178,064,906	Yes

Exhibit 3 (Continued)

State of Minnesota Office of the State Auditor Statewide Single Audit

Entity Type Name of Entity	Total	Report Acceptable
COUNTIES (continued) HOUSTON COUNTY	1.751.117	Yes
HUBBARD COUNTY Report not filed within single audit deadline.	1,751,117	105
ISANTI COUNTY	4 2 4 4 0 1 2	Yes
ITASCA COUNTY	4,244,013 5,658,379	Yes
JACKSON COUNTY		Yes
KANABEC COUNTY	1,773,894 2,410,896	Yes
KANDIYOHI COUNTY	5,489,348	Yes
KITTSON COUNTY Report not filed within single audit deadline.	3,409,340	1 05
KOOCHICHING COUNTY Report not filed within single audit deadline.		
LAKE COUNTY	5,317,954	Yes
LE SUEUR COUNTY	2,483,582	Yes
MAHNOMEN COUNTY	1,050,008	Yes
MARSHALL COUNTY	1,335,881	Yes
MCLEOD COUNTY	2,845,939	Yes
MEEKER COUNTY	1,772,208	Yes
MILLE LACS COUNTY	2,947,759	Yes
MORRISON COUNTY	3,620,506	Yes
MOWER COUNTY	4,233,791	Yes
NICOLLET COUNTY	3,225,296	Yes
NOBLES COUNTY	1,813,519	Yes
NORMAN COUNTY	1,173,591	Yes
OLMSTED COUNTY	20,513,908	Yes
OTTER TAIL COUNTY	6,643,647	Yes
PENNINGTON COUNTY Report not filed within single audit deadline.	,,,,,,,,,,	
PINE COUNTY	3,807,104	Yes
PIPESTONE COUNTY	2,408,453	Yes
POLK COUNTY	4,399,783	Yes
POPE COUNTY	1,042,395	Yes
RAMSEY COUNTY	81,950,067	Yes
RENVILLE COUNTY	1,661,986	Yes
RICE COUNTY	4,724,513	Yes
ROSEAU COUNTY	1,391,047	Yes
SCOTT COUNTY	10,489,565	Yes
SHERBURNE COUNTY	6,514,541	Yes
SIBLEY COUNTY	2,212,570	Yes
ST LOUIS COUNTY	35,689,703	Yes

Exhibit 3 (Continued)

State of Minnesota Office of the State Auditor Statewide Single Audit

Entity Type Name of Entity	Total	Audit Report Acceptable
COUNTIES (continued)		
STEARNS COUNTY	14,113,799	Yes
STEELE COUNTY	798,039	Yes
STEVENS COUNTY	1,151,272	Yes
SWIFT COUNTY	3,779,992	Yes
TODD COUNTY	2,564,009	Yes
TRAVERSE COUNTY	1,377,988	Yes
WABASHA COUNTY	2,003,216	Yes
WADENA COUNTY	1,841,677	Yes
WASECA COUNTY	2,137,268	Yes
WASHINGTON COUNTY	14,000,925	Yes
WATONWAN COUNTY	1,895,256	Yes
WILKIN COUNTY	1,321,156	Yes
WINONA COUNTY	3,942,170	Yes
WRIGHT COUNTY	8,679,300	Yes
YELLOW MEDICINE COUNTY	1,159,370	Yes
TOTAL	652,171,120	
NONPROFIT AGENCIES		
360 COMMUNITIES	1,102,708	Yes
ADULTS & CHILDRENS ALLIANCE INC	2,915,165	Yes
ALEXANDRA HOUSE	1,027,027	Yes
ALLINA HEALTH SYSTEM	85,831	Yes
AMHERST H. WILDER FOUNDATION	555,285	Yes
ANOKA COUNTY COMM ACTION PROG INC	3,286,630	Yes
ARROWHEAD ECON OPPORTUNITY AGCY	7,575,030	Yes
AVIVO AND SUBSIDIARY FKA RESOURCE, INC.	1,247,268	Yes
BI-COUNTY COMM ACTION COUNCIL	1,396,349	Yes
BRIGHTER DAY RESIDENCE, INC.	1,538,380	Yes
CAP OF SUBURBAN HENNEPIN	13,745,726	Yes
CAP RAMSEY & WASHINGTON COUNTIES	16,780,970	Yes
CASA DE ESPERANZA	393,540	Yes
CATHOLIC CHARITIES OF THE ARCHDIOCESE	526,253	Yes
CATHOLIC CHARITIES ST CLOUD	418,214	Yes
CEDAR VALLEY SERVICES, INC.	921,131	Yes
Center City Housing Corp.	154,032	Yes
CENTRACARE HLTH SYS/ST CLOUD HOSPITAL	1,843,904	Yes
CENTRAL MN COUNCIL ON AGING	3,073,461	Yes

State of Minnesota Office of the State Auditor Statewide Single Audit

Entity Type Name of Entity	Total	Audit Report Acceptable
NONPROFIT AGENCIES (continued)		
CENTRAL MN JOBS AND TRAINING	2,360,011	Yes
CENTRAL MN LEGAL SERVICES	46,763	Yes
CHANNEL ONE INC	388,522	Yes
CHILD CARE AND NUTRITION INC	5,636,875	Yes
CHILD CARE AWARE OF MINNESOTA	2,563,231	Yes
CHILD CARE CHOICES INC. DBA MILESTONES	7,200,140	Yes
CHILD CARE RESOURCE AND REFERRAL, INC.	1,524,024	Yes
CHILDREN'S DEFENSE FUND	1,065,418	Yes
CHILDREN'S HEALTH CARE	237,180	Yes
COMMITTEE AGAINST DOMESTIC ABUSE, INC.	810,997	Yes
COMMUNITY HEALTH SERVICES, INC.	383,185	Yes
COMUNIDADES LATINAS UIDAS EN SERVICIO, INC.	1,055,832	Yes
CONCORDIA COLLEGE - MOORHEAD	22,018	Yes
CONCORDIA UNIVERSITY	1,527,290	Yes
CORNERSTONE ADVOCACY SERVICE	1,474,203	Yes
DULUTH AREA FAMILY YMCA	598,446	Yes
DULUTH COMM ACTION PROG INC	320,956	Yes
EAST SIDE NEIGHBORHOOD SERVICES, INC	543,502	Yes
EMERGE COMMUNITY DEVELOPMENT	134,598	Yes
ESSENTIA HEALTH	101,578	Yes
EVERGREEN YOUTH & FAMILY SERVICE, INC.	482,218	Yes
FAIRVIEW HEALTH SERVICES	641,099	Yes
FAMILY PARTNERSHIP	770,396	Yes
GOODWILL INDUSTRIES/EASTER SEALS	215,428	Yes
HEALTH PARTNERS INSTITUTE	491,766	Yes
HIRED	498,455	Yes
HMONG AMERICAN PARTNERSHIP	893,156	Yes
HUNGER SOLUTIONS MINNESOTA	1,059,319	Yes
INDIAN HEALTH BOARD OF MINNEAPOLIS, INC	75,001	Yes
INDIGENOUS PEOPLES TASK FORCE	216,296	Yes
INTER-COUNTY COMMUNITY COUNCIL	1,036,806	Yes
INTERNATIONAL INSTITUTE-MINNESOTA	374,144	Yes
JUSTUS HEALTH (FKA MINNESOTA AIDS PROJECT)	276,509	Yes
KINDER CARE LEARNING Report not received in tin	ne for this publication.	
KOOTASCA COMM ACTION INC	1,457,790	Yes
LAKES & PINES COMM ACT COUNCIL	892,729	Yes

State of Minnesota Office of the State Auditor Statewide Single Audit

Entity Type Name of Entity	,	Total	Audit Report Acceptable
NONPROFIT AGENCIES (continued)	-		
LAKES & PRAIRIES COMM ACT PRTNRSHP		1,531,969	Yes
LATINO ECONOMIC DEVELOPMENT CENTER		10,486	Yes
LEECH LAKE TRIBAL COLLEGE, INC.		12,527	Yes
LUTHERAN SOCIAL SERVICE OF MN		3,473,813	Yes
MAHUBE-OTWA COMMUNITY ACTION PRTNSHE		2,842,115	Yes
MAK COMMUNITY ENRICHMENT SERVICES	Report not received in time for this publication.		
MAYO CLINIC		692,361	Yes
MENDING THE SACRED HOOP		64,262	Yes
METRO AREA AGENCY ON AGING		9,553,118	Yes
METRO CENTER FOR INDEPENDENT LIVING		2,414,298	Yes
MID-MINNESOTA LEGAL ASSISTANCE INC		616,667	Yes
MINNESOTA COUNCIL OF CHURCHES		465,752	Yes
MN COALITION AGAINST SEXUAL ASSAULT		601,391	Yes
MN RIVER AREA AGENCY ON AGING		3,506,812	Yes
MN RURAL WATER ASSOCIATION		673,917	Yes
MN VALLEY ACTION COUNCIL INC		6,262,891	Yes
MPLS AMERICAN INDIAN CENTER, INC		226,112	Yes
MPLS MEDICAL RESEARCH FOUNDATION		183,297	Yes
NATIONAL RURAL HEALTH RESOURCE CTR		101,393	Yes
NEIGHBORHOOD HEALTHSOURCE		226,339	Yes
NEW HORIZON CHILD CARE	Report not received in time for this publication.		
NEXUS		473,607	Yes
NOBLES COOP ELECTRIC	Report not received in time for this publication.		
NORTH COUNTY FOOD BANK, INC		1,172,858	Yes
NORTHWEST COMMUNITY ACTION INC		1,865,663	Yes
PACER CENTER, INC		949,530	Yes
PARENTS IN COMMUNITY ACTION INC		1,291,774	Yes
PARTNERS IN NUTRITION		814,141	Yes
PERSPECTIVES INC		304,706	Yes
PHEASANTS FOREVER, INC		72,176	Yes
PRAIRIE FIVE COMM ACT CNL		1,830,556	Yes
PROJECT FOR PRIDE IN LIVING		181,526	Yes
PROVIDERS CHOICE INC	Report not filed within single audit deadline.		
RURAL MN CEP INC		3,614,412	Yes
SAFE AVENUES	Report not received in time for this publication.		
SALVATION ARMY		70,594	Yes

State of Minnesota Office of the State Auditor Statewide Single Audit

Entity Type Name of Entity	Total	Audit Report Acceptable
NONPROFIT AGENCIES (continued)		
SCOTT CARVER DAKOTA CAP AGENCY INC	6,775,228	Yes
SE MN AREA AGENCY ON AGING	2,293,121	Yes
SE MN CTR FOR INDEPENDENT LIVING	337,463	Yes
SECOND HARVEST HEARTLAND	16,521,298	Yes
SECOND HARVEST NORTH CENTRAL FOOD BANK	925,768	Yes
SECOND HARVEST NORTHERN LAKES FOOD BANK	622,639	Yes
SEMCAC INC	4,639,062	Yes
SOMEPLACE SAFE	936,272	Yes
SOUTH METRO HUMAN SERVICES D/B/A RADIAS H	220,693	Yes
SOUTH MN REG LEGAL SERVICES INC	246,817	Yes
SOUTHERN MINNESOTA INITIATIVE FOUNDATION	216,379	Yes
SOUTHWEST MN OPPORTUNITY COUNCIL	1,706,237	Yes
ST CATHERINE UNIVERSITY	18,677	Yes
ST OLAF COLLEGE	4,871	Yes
ST STEPHEN'S HUMAN SERVICES	204,786	Yes
STARBASE MINNESOTA INC	1,484,956	Yes
SUSTAINABLE RESOURCES CENTER	2,640,578	Yes
SW MN PIC Report not received in time for this publication.		
THE LINK	165,832	Yes
THE REGISTRY	822,708	Yes
THE WAYSIDE HOUSE INC	791,320	Yes
THINK SMALL	3,325,167	Yes
THREE RIVERS COMMUNITY ACTION, INC	2,508,540	Yes
TRI-COUNTY ACTION PROGRAM, INC	6,379,616	Yes
TRI-COUNTY COMMUNITY ACTION, INC.	1,040,386	Yes
TRI-VALLEY OPPORTUNITY COUNCIL INC	4,525,383	Yes
TUBMAN	2,247,978	Yes
TWIN CITY TREE TRUST	72,935	Yes
UNITED COMMUNITY ACTION PARTNERSHIP	4,699,610	Yes
VOLUNTEERS OF AMERICA SERVING MINNESOTA	167,278	Yes
WEST CENTRAL INITIATIVE	10,409	Yes
WEST CENTRAL MN COMMUNITIES ACTION	1,936,982	Yes
WEST SIDE COMMUNITY HEALTH SERVICES	359,594	Yes
WORKFORCE DEVELOPMENT, INC.	1,277,780	Yes
WRIGHT COUNTY COMMUNITY ACTION	1,034,259	Yes
YMCA OF THE GREATER TWIN CITIES	1,230,473	Yes

State of Minnesota Office of the State Auditor Statewide Single Audit

Entity Type Name of Entity	Total	Audit Report Acceptable
NONPROFIT AGENCIES (continued)		
YOUTHPRISE	479,346	Yes
TOTAL	214,934,289	
OTHER GOVERNMENTAL AGENCIES		Yes
BEMIDJI REGIONAL AIRPORT	1,591,288	
CARLTON COOK LAKE ST LOUIS CO HL BD	3,155,255	Yes
DAKOTA CO COMMUNITY DEVELPMT AGCY Report not received in time for this publication.		37
DES MOINES VALLEY HEALTH & HUMAN SERVICE	2,780,064	Yes
DULUTH AIRPORT AUTHORITY	16,986,633	Yes
HORIZON PUBLIC HEALTH	1,586,587	Yes
HUMAN SERV OF FARIBAULT & MARTIN CO	4,028,097	Yes
INTERNATIONAL FALLS-KOOCHICHING COUNTY A	4,042,661	Yes
KANDIYOHI-RENVILLE COMMUNITY HEALTH BOA	921,126	Yes
MEEKER-MCLEOD-SIBLEY CHS	876,960	Yes
MINNESOTA PRAIRIE COUNTY ALLIANCE	6,388,118	Yes
MN - OFFICE OF HIGHER EDUCATION	205,017	Yes
NE MN OFFICE OF JOB TRAINING	1,751,527	Yes
PACT FOR FAMILIES COLLABORATIVE	894,961	Yes
PARTNERSHIP 4 HEALTH COMMUNITY HEALTH BO	2,292,109	Yes
POLK NORMAN MAHNOMEN CHB	1,061,235	Yes
REDWOOD FALLS HOUSING AND REDEVELOPMEN	585,000	Yes
SE MN MULTI COUNTY HRA	532,401	Yes
SOUTHERN PRAIRIE COMMUNITY CARE	1,362,982	Yes
SOUTHWEST HEALTH & HUMAN SERVICES	6,960,401	Yes
ST PAUL PORT AUTHORITY	6,429,307	Yes
STEARNS-BENTON EMPLOYMENT TRNG CNCL	1,093,969	Yes
STEVENS COUNTY ECONOMIC IMPROVEMENT CO	472,946	Yes
THREE RIVERS PARK DISTRICT	7,276,520	Yes
UNIVERSITY OF MINNESOTA	18,403,396	Yes
TOTAL	91,678,560	
REGIONAL DEVELOPMENT COMMISSIONS		
ARROWHEAD REG DEVELOP COMM	2,689,278	Yes
METROPOLITAN COUNCIL	5,721,868	Yes
NW REGIONAL DEVELOPMENT COMMISSION	2,658,939	Yes
SW REG DEVELOP COMM	258,872	Yes
UPPER MN VALLEY REG DEVELOP COMM	34,733	Yes
TOTAL	11,363,690	

State of Minnesota Office of the State Auditor Statewide Single Audit

Entity Type	Name of Entity	Total	Audit Report Acceptable
SCHOOLS AN	D RELATED AGENCIES		•
	CESAR CHAVEZ CHARTER SCHOOL	798,419	Yes
AREA SPEC	ED COOP - E. GRAND FORKS	1,231,261	Yes
ATHLOS AC	ADEMY ST. CLOUD CHARTER SCHOOL	839,536	Yes
ATHLOS LE	ADERSHIP ACADEMY	832,566	Yes
BEMIDJI RE	GIONAL INTERDISTRICT COUNCIL	1,940,027	Yes
BENTON-ST	EARNS EDUCATION DISTRICT	2,234,683	Yes
COMMUNIT	Y SCHOOL OF EXCELLENCE	1,513,611	Yes
DULUTH PU	JBLIC SCHOOLS ACADEMY	876,198	Yes
FERGUS FA	LLS AREA SPEC ED COOP	1,520,771	Yes
FRESHWAT	ER EDUCATION DISTRICT	2,165,943	Yes
GOODHUE (COUNTY EDUCATION DISTRICT	1,969,655	Yes
HIAWATHA	ACADEMIES	1,927,211	Yes
HIAWATHA	VALLEY EDUCATION DISTRICT	2,286,274	Yes
HIGHER GR	OUND ACADEMY	1,132,324	Yes
HMONG CO	LLEGE PREP ACADEMY	2,495,835	Yes
ISD 0001 AI	TKIN	716,288	Yes
ISD 0004 MC	CGREGOR	613,298	Yes
ISD 0011 AN	OKA-HENNEPIN	24,244,054	Yes
ISD 0012 CE	NTENNIAL	2,922,740	Yes
ISD 0013 CO	LUMBIA HEIGHTS	3,662,463	Yes
ISD 0014 FR	IDLEY	2,726,821	Yes
ISD 0015 ST	FRANCIS	2,254,468	Yes
ISD 0016 SP	RING LAKE PARK	3,284,255	Yes
ISD 0022 DE	TROIT LAKES	2,041,116	Yes
ISD 0023 FR	AZEE - VERGAS	972,211	Yes
ISD 0031 BE	MIDJI	4,947,813	Yes
ISD 0036 KE	LLIHER	316,022	Yes
ISD 0038 RE	D LAKE	2,798,420	Yes
ISD 0047 SA	UK RAPIDS-RICE	1,720,357	Yes
ISD 0051 FO	LEY	730,822	Yes
ISD 0077 MA	NKATO	6,260,028	Yes
ISD 0088 NE	W ULM	808,297	Yes
ISD 0094 CL	OQUET	2,075,192	Yes
ISD 0110 WA	ACONIA	1,290,925	Yes
ISD 0111 WA	ATERTOWN - MAYER	766,501	Yes

State of Minnesota Office of the State Auditor Statewide Single Audit

Entity Type Name of Entity	Total	Audit Report Acceptable
SCHOOLS AND RELATED AGENCIES (continued)		
ISD 0112 EASTERN CARVER CO (CHASKA)	4,178,734	Yes
ISD 0113 WALKER-HACKENSACK-AKELEY	1,012,435	Yes
ISD 0115 CASS LAKE - BENA	2,226,883	Yes
ISD 0129 MONTEVIDEO	845,249	Yes
ISD 0138 NORTH BRANCH	929,181	Yes
ISD 0152 MOORHEAD	5,581,295	Yes
ISD 0162 BAGLEY	767,446	Yes
ISD 0177 WINDOM	717,441	Yes
ISD 0181 BRAINERD	3,635,153	Yes
ISD 0182 CROSBY - IRONTON	701,586	Yes
ISD 0191 BURNSVILLE-EAGAN-SAVAGE	7,767,947	Yes
ISD 0192 FARMINGTON	2,689,414	Yes
ISD 0194 LAKEVILLE Failed to report i	n compliance with Minnesota statutes.	
ISD 0196 ROSEMOUNT-APPLE VALLEY-EAGAN	13,537,723	Yes
ISD 0197 W ST PAUL-MNDTA HGTS-EAGAN	3,769,698	Yes
ISD 0199 INVER GROVE HEIGHTS	2,575,066	Yes
ISD 0200 HASTINGS	2,280,122	Yes
ISD 0206 ALEXANDRIA	2,621,758	Yes
ISD 0241 ALBERT LEA	2,816,816	Yes
ISD 0256 RED WING	1,207,493	Yes
ISD 0270 HOPKINS	4,842,144	Yes
ISD 0271 BLOOMINGTON	7,143,670	Yes
ISD 0272 EDEN PRAIRIE	4,214,654	Yes
ISD 0273 EDINA	2,450,169	Yes
ISD 0276 MINNETONKA	2,866,210	Yes
ISD 0277 WESTONKA	1,143,778	Yes
ISD 0278 ORONO	851,148	Yes
ISD 0279 OSSEO AREA	17,039,067	Yes
ISD 0280 RICHFIELD	4,309,868	Yes
ISD 0281 ROBBINSDALE	11,024,949	Yes
ISD 0282 ST ANTHONY-NEW BRIGHTON	914,109	Yes
ISD 0283 ST LOUIS PARK	2,850,997	Yes
ISD 0284 WAYZATA	4,192,268	Yes
ISD 0286 BROOKLYN CENTER	2,960,277	Yes
ISD 0309 PARK RAPIDS	1,269,547	Yes
ISD 0316 GREENWAY (COLERAINE)	814,193	Yes

State of Minnesota Office of the State Auditor Statewide Single Audit

Entity Type Name of Entity	Total	Audit Report Acceptable
SCHOOLS AND RELATED AGENCIES (continued)		
ISD 0317 DEER RIVER	821,041	Yes
ISD 0318 GRAND RAPIDS	4,297,239	Yes
ISD 0332 MORA	1,063,402	Yes
ISD 0347 WILLMAR	4,003,885	Yes
ISD 0361 INTERNATIONAL FALLS	1,060,749	Yes
ISD 0381 LAKE SUPERIOR (TWO HARBORS)	975,335	Yes
ISD 0413 MARSHALL	1,974,823	Yes
ISD 0423 HUTCHINSON	1,534,374	Yes
ISD 0432 MAHNOMEN	866,848	Yes
ISD 0435 WAUBUN	744,965	Yes
ISD 0465 LITCHFIELD	721,793	Yes
ISD 0466 DASSEL-COKATO	774,449	Yes
ISD 0477 PRINCETON	1,460,775	Yes
ISD 0480 ONAMIA Failed to report in compliance	with Minnesota statutes.	
ISD 0482 LITTLE FALLS	2,419,804	Yes
ISD 0492 AUSTIN	5,948,357	Yes
ISD 0508 ST PETER	1,040,570	Yes
ISD 0518 WORTHINGTON	3,042,258	Yes
ISD 0534 STEWARTVILLE	764,763	Yes
ISD 0535 ROCHESTER	12,893,394	Yes
ISD 0544 FERGUS FALLS	1,067,833	Yes
ISD 0549 PERHAM - DENT	723,832	Yes
ISD 0564 THIEF RIVER FALLS	1,385,817	Yes
ISD 0578 PINE CITY	883,118	Yes
ISD 0593 CROOKSTON	1,067,701	Yes
ISD 0621 MOUNDS VIEW	6,629,966	Yes
ISD 0622 N ST PAUL-MAPLEWOOD-OAKDALE	9,295,340	Yes
ISD 0623 ROSEVILLE Failed to report in compliance	with Minnesota statutes.	
ISD 0624 WHITE BEAR LAKE	4,674,438	Yes
ISD 0625 ST PAUL	65,138,427	Yes
ISD 0656 FARIBAULT	4,003,846	Yes
ISD 0659 NORTHFIELD	2,232,842	Yes
ISD 0690 WARROAD	736,349	Yes
ISD 0700 HERMANTOWN	1,112,909	Yes
ISD 0701 HIBBING	1,806,743	Yes
ISD 0704 PROCTOR	873,542	Yes

State of Minnesota Office of the State Auditor Statewide Single Audit

Entity Type Name of Entity	Total	Audit Report Acceptable
SCHOOLS AND RELATED AGENCIES (continued)		-
ISD 0706 VIRGINIA	923,685	Yes
ISD 0707 NETT LAKE	62,676	Yes
ISD 0709 DULUTH	9,062,581	Yes
ISD 0717 JORDAN	955,469	Yes
ISD 0719 PRIOR LAKE - SAVAGE	2,665,709	Yes
ISD 0720 SHAKOPEE	4,372,621	Yes
ISD 0721 NEW PRAGUE	1,479,456	Yes
ISD 0727 BIG LAKE	907,824	Yes
ISD 0728 ELK RIVER	5,169,970	Yes
ISD 0742 ST CLOUD	10,991,414	Yes
ISD 0748 SARTELL - ST STEPHEN	849,233	Yes
ISD 0750 ROCORI AREA SCHOOLS	950,503	Yes
ISD 0761 OWATONNA	4,205,611	Yes
ISD 0829 WASECA	1,365,959	Yes
ISD 0831 FOREST LAKE	3,282,741	Yes
ISD 0832 MAHTOMEDI	935,284	Yes
ISD 0833 SO WASHINGTON COUNTY	7,368,101	Yes
ISD 0834 STILLWATER	3,006,498	Yes
ISD 0840 ST JAMES	857,481	Yes
ISD 0861 WINONA	2,548,277	Yes
ISD 0877 BUFFALO-HANOVER-MONTROSE	2,648,578	Yes
ISD 0882 MONTICELLO	1,251,544	Yes
ISD 0885 ST MICHAEL-ALBERTVILLE	940,782	Yes
ISD 0911 CAMBRIDGE-ISANTI	1,692,975	Yes
ISD 0912 MILACA	1,098,033	Yes
ISD 2142 ST LOUIS COUNTY	1,143,258	Yes
ISD 2144 CHISAGO LAKES (LINDSTROM)	946,175	Yes
ISD 2149 MINNEWASKA AREA	877,465	Yes
ISD 2155 WADENA-DEER CREEK	937,419	Yes
ISD 2164 DILWORTH-GLYNDON-FELTON	869,557	Yes
ISD 2165 HINCKLEY-FINLAYSON	654,607	Yes
ISD 2170 STAPLES - MOTLEY	927,186	Yes
ISD 2174 PINE RIVER - BACKUS	501,209	Yes
ISD 2689 PIPESTONE AREA	786,390	Yes
ISD 2711 MESABI EAST (AURORA)	599,314	Yes
ISD 2752 FAIRMONT AREA SCHOOLS	1,145,549	Yes

Entity Type Name of Entity	Total	Audit Report Acceptable
SCHOOLS AND RELATED AGENCIES (continued)		
ISD 2753 LONG PRAIRIE-GREY EAGLE	1,224,090	Yes
ISD 2859 GLENCOE-SILVER LAKE	819,177	Yes
ISD 2860 BLUE EARTH AREA SCHOOLS	755,752	Yes
ISD 2897 REDWOOD FALLS	1,014,394	Yes
ISD 2905 TRI-CITY UNITED	1,341,777	Yes
ITASCA AREA SCHOOLS COLLABORATIVE	1,099,829	Yes
LAKES COUNTRY SERVICE COOPERATIVE	1,197,053	Yes
MEEKER-WRIGHT SPECIAL ED COOP	2,257,601	Yes
METRO EDUCATIONAL SERVICE COOP	3,094,592	Yes
MIDWEST SPECIAL ED COOP	753,651	Yes
MINNESOTA MATH AND SCIENCE ACADEMY	766,203	Yes
MN TRANSITIONS CHARTER SCHOOL	2,249,294	Yes
MN VALLEY EDUCATION DISTRICT	1,381,100	Yes
NAYTAHWAUSH COMMUNITY SCHOOL	166,711	Yes
NEW MILLENNIUM ACADEMY	1,007,363	Yes
NOBLE ACADEMY	1,089,327	Yes
NORTHLAND LEARNING CTR, VIRGINIA	2,686,045	Yes
NORTHWEST SERVICE COOPERATIVE	1,048,440	Yes
PAUL BUNYAN EDUCATION COOP	2,615,859	Yes
PRAIRIE SEEDS ACADEMY	910,678	Yes
RESOURCE TRAINING AND SOLUTIONS	1,199,633	Yes
RIVER BEND EDUCATION DISTRICT	1,716,217	Yes
RUM RIVER SPECIAL EDUCATION COOP	2,971,179	Yes
RUNESTONE AREA EDUCATION DISTRICT Failed to report in compliance with Minnesota statut	es.	
SHERBURNE/NORTHERN WRIGHT SPEC ED COOP	2,857,516	Yes
SOJOURNER TRUTH ACADEMY	850,318	Yes
SOUTHEAST SERVICE COOPERATIVE	1,178,185	Yes
SOUTHERN PLAINS ED COOP	1,244,872	Yes
SSD 1 MINNEAPOLIS	60,735,510	Yes
SSD 6 SOUTH ST PAUL	2,642,636	Yes
ST CROIX RIVER EDUCATION DISTRICT	1,774,240	Yes
SW & WEST CENTRAL SERVICE COOP	10,002,742	Yes
TWIN CITIES INTERNATIONAL ELEMENTARY	929,688	Yes
West Central Education District	1,156,278	Yes
ZUMBRO EDUCATION DISTRICT	2,349,563	Yes
TOTAL	563,775,067	

Exhibit 3 (Continued)

Entity Type Name of Entity		Total	Audit Report Acceptable
TRIBAL GOVERNMENTS			
BOIS FORTE BAND OF CHIPPEWA	Report on the financial statements not available or inapp	ropriate.	No
GOVT DEPT OF THE FOND DU LAC BAND OF L	AKE	1,400,385	Yes
GRAND PORTAGE RESERVATION TRIBAL COU	JNCIL	435,670	Yes
LEECH LAKE BAND OF OJIBWE	Report not received in time for this publication.		
MILLE LACS BAND OF CHIPPEWA INDIANS	Report on the financial statements not available or inapp	ropriate.	No
MINNESOTA CHIPPEWA TRIBE	Report not filed within single audit deadline.		
RED LAKE BAND OF CHIPPEWA INDIANS	Report not filed within single audit deadline.		
WHITE EARTH RESERVATION	Report on the financial statements not available or inapp	ropriate.	No
TOTAL		1,836,055	
		1,612,642,640	

Federal Awards by Administering Agency





EXHIBIT 4

EXPENDITURES OF FEDERAL AWARDS PASSED THROUGH THE STATE BY ADMINISTERING STATE AGENCY

The following exhibit starts with a summary of expenditures of federal awards passed through the State by administering agency, followed by a detailed breakdown for each administering state agency by subrecipient entities and CFDA numbers. The detailed breakdown identifies whether the entity's audit report is in accordance with the reporting elements required by generally accepted governmental auditing standards the Uniform Guidance. The detailed breakdown also indicates whether the entity's audit report identifies any crosscutting findings or grant noncompliance. Exhibits 5 and 6 report the type of crosscutting findings. The resolution of crosscutting findings and grant noncompliance is the responsibility of administering state agency.



Administering Agency	Total
MN - DEPARTMENT OF AGRICULTURE	557,486
MN - DEPARTMENT OF COMMERCE	72,208,906
MN - DEPARTMENT OF CORRECTIONS	890,286
MN - DEPARTMENT OF ECONOMIC SECURITY	358,977
MN - DEPARTMENT OF EDUCATION	596,022,864
MN - DEPARTMENT OF EMPLOYMENT AND ECONOMIC DEVELOPM	29,457,858
MN - DEPARTMENT OF HEALTH	74,855,260
MN - DEPARTMENT OF HUMAN SERVICES	595,444,086
MN - DEPARTMENT OF MILITARY AFFAIRS	1,498,661
MN - DEPARTMENT OF MN MANAGEMENT & BUDGET	6,367,526
MN - DEPARTMENT OF NATURAL RESOURCES	2,486,000
MN - DEPARTMENT OF PUBLIC SAFETY	31,366,459
MN - DEPARTMENT OF REVENUE	23,530
MN - DEPARTMENT OF TRANSPORTATION	192,298,438
MN - EMERGENCY MEDICAL SERVICES BOARD	96,868
MN - GOVERNOR'S OFFICE	59,035
MN - JUDICIAL	6,537,804
MN - MNSURE	1,062,412
MN - OFFICE OF THE SECRETARY OF STATE	2,254
MN - POLLUTION CONTROL AGENCY	535,421
MN - STATE ARTS BOARD	110,000
MN - TRIAL COURTS	402,509
Grand Total	1,612,642,640

Exhibit 4 (Continued)

Administering Agency	tering Agency Audit		Crosscutting Findings		Grant noncompliance	
Entity CFDA Number	Total	Report Acceptable	Non- federal	Federal	and/or internal control finding	
MN - DEPARTMENT OF AGRICULTURE						
ANOKA COUNTY		Yes	Yes			
CFDA 10.572	2,168					
BLUE EARTH COUNTY		Yes	Yes			
CFDA 10.572	600					
CHISAGO COUNTY		Yes	Yes			
CFDA 10.572	359					
DAKOTA COUNTY		Yes	Yes			
CFDA 10.572	2,490					
FREEBORN COUNTY		Yes	Yes			
CFDA 10.572	502					
HENNEPIN COUNTY		Yes	Yes			
CFDA 10.572	7,158					
LATINO ECONOMIC DEVELOPMENT		Yes	Yes	Yes		
CFDA 10.170	10,486					
OLMSTED COUNTY		Yes				
CFDA 10.572	1,757					
OTTER TAIL COUNTY		Yes	Yes			
CFDA 10.572	500					
RAMSEY COUNTY		Yes	Yes			
CFDA 10.572	5,771					
RICE COUNTY		Yes	Yes			
CFDA 10.572	500					
SECOND HARVEST HEARTLAND		Yes				
CFDA 10.576	4,930					

Exhibit 4 (Continued)

Administering Agency		Audit Report Acceptable	Crosscutting Findings		Grant noncompliance	
Entity CFDA Number	Total		Non- federal	Federal	and/or internal control finding	
UNIVERSITY OF MINNESOTA		Yes				
CFDA 10.170	398,938					
CFDA 93.103	112,290					
CFDA 10.000	8,037					
	519,265					
WASHINGTON COUNTY		Yes	Yes			
CFDA 10.572	1,000					
MN - DEPARTMENT OF COMMERCE						
ANOKA COUNTY COMM ACTION PR	OG INC	Yes				
CFDA 93.568	2,324,274					
ARROWHEAD ECON OPPORTUNITY	AGCY	Yes				
CFDA 81.042	724,797	1 00				
CFDA 93.568	2,391,328					
	3,116,125					
DI COLDITY COMMA CTION COLDIC		37				
BI-COUNTY COMM ACTION COUNCE		Yes				
CFDA 81.042	264,861					
CFDA 93.568	769,019					
	1,033,880					
CAP OF SUBURBAN HENNEPIN		Yes	Yes		Yes	
CFDA 93.568	12,083,022					
CAP RAMSEY & WASHINGTON COU	NTIES	Yes				
CFDA 81.042	1,086,954					
CFDA 93.568	13,656,976					
	14,743,930					
GOVT DEPT OF THE FOND DU LAC E	BAND OF	Yes				
CFDA 81.042	966	1 05				
INTER-COUNTY COMMUNITY COUN	ICII	Yes				
CFDA 81.042	131,297	1 68				
CFDA 93.568	277,045					
CI DI 1 75.500	408,342					
MOOTAGGA GOADA ACTIONADA		37				
KOOTASCA COMM ACTION INC	100.002	Yes				
CFDA 81.042	189,993					
CFDA 93.568	1,014,253					
	1,204,246					

Exhibit 4 (Continued)

Administering Agency		Audit	Crosscutting Findings		Grant
Entity CFDA Number	Total	Report Acceptable	Non- federal	Federal	noncompliance and/or internal control finding
LAWES A DRIVE COLOR LOT COLDICA		T.7	• •		
LAKES & PINES COMM ACT COUNCIL		Yes	Yes		
CFDA 81.042	495,016				
LUTHERAN SOCIAL SERVICE OF MN		Yes			
CFDA 93.568	440,835				
MATHER OTHER COMMINERY ACTIO	NI DDT	N/	37		
MAHUBE-OTWA COMMUNITY ACTIO		Yes	Yes		
CFDA 81.042	660,752				
CFDA 93.568	1,267,852				
CFDA 93.569	229,584				
	2,158,188				
MN VALLEY ACTION COUNCIL INC		Yes			
CFDA 81.042	368,244				
CFDA 93.568	4,983,251				
	5,351,495				
NORTHWEST COMMUNITY ACTION I	NC	Yes			
CFDA 81.042	110,974	1 65			
CFDA 93.568	1,445,876				
01211 70000	1,556,850				
PRAIRIE FIVE COMM ACT CNL		Yes			
CFDA 81.042	57,810	1 05			
CFDA 91.042 CFDA 93.568	292,784				
CFDA 93.308	350,594				
	330,374				
RENVILLE COUNTY		Yes	Yes		
CFDA 93.568	49,215				
SCOTT CARVER DAKOTA CAP AGENO	CY INC	Yes	Yes		
CFDA 93.568	3,458,836				
SEMCAC INC		Yes			
CFDA 81.042	419,267				
CFDA 93.568	1,261,307				
	1,680,574				
SOUTHWEST MN OPPORTUNITY COU	NCIL	Yes			
CFDA 81.042	123,907				
CFDA 93.568	340,450				
	464,357				
:					

Exhibit 4 (Continued)

Administering Agency		Audit Report Acceptable	Crosscutting Findings		Grant noncompliance
Entity CFDA Number	<u>Total</u>		Non- federal	Federal	and/or internal control finding
ST PAUL PORT AUTHORITY		Yes			
CFDA 81.041	6,378,678				
SUSTAINABLE RESOURCES CENTER		Yes			
CFDA 81.042 CFDA 93.568	1,404,906 1,235,672 2,640,578				
SW REG DEVELOP COMM		Yes			
CFDA 81.041	258,872				
THREE RIVERS COMMUNITY ACTION		Yes	Yes		
CFDA 81.042 CFDA 93.568	174,155 851,460 1,025,615				
TODD COUNTY		Yes	Yes		
CFDA 93.568	218,586				
TRI-COUNTY ACTION PROGRAM, INC	C	Yes			
CFDA 81.042 CFDA 93.568	413,217 5,085,839 5,499,056				
TRI-COUNTY COMMUNITY ACTION,	INC.	Yes	Yes		
CFDA 81.042	283,294				
TRI-VALLEY OPPORTUNITY COUNCI	L INC	Yes			
CFDA 93.568	1,241,880				
UNITED COMMUNITY ACTION PART	NERSHI	Yes	Yes		
CFDA 81.041	16,271				
CFDA 81.042	379,865				
CFDA 93.568	1,117,769 1,513,905				
UNIVERSITY OF MINNESOTA		Yes			
CFDA 81.119 CFDA 81.000	55,347 48,765 104,112				
WEST CENTRAL MN COMMUNITIES A	ACTION	Yes			
CFDA 81.042	337,073				

Exhibit 4 (Continued)

Administering Agency		Audit	Crosscutting Findings		Grant noncompliance
Entity CFDA Number	Total	Report Acceptable	Non- federal	Federal	and/or internal
CFDA 93.568	1,334,574				
	1,671,647				
WRIGHT COUNTY COMMUNITY AC	TION	Yes			
CFDA 81.042	144,100				
CFDA 93.568	307,838				
	451,938				
MN - DEPARTMENT OF CORRECTIONS					
360 COMMUNITIES		Yes			
CFDA 16.575	767,836				
CFDA 93.671	67,000				
	834,836				
AVIVO AND SUBSIDIARY FKA RESO	DURCE I	Yes			
CFDA 16.738	55,450	105			
MN - DEPARTMENT OF ECONOMIC SEC	CURITY				
SECOND HARVEST NORTH CENTRA		Yes	Yes		
CFDA 10.569	323,653				
CFDA 10.568	35,324				
	358,977				
MN - DEPARTMENT OF EDUCATION					
ACADEMIA CESAR CHAVEZ CHART	TER SCH	Yes	Yes		Yes
CFDA 10.553	79,965				
CFDA 10.555	239,573				
CFDA 10.558	29,136				
CFDA 10.582	21,158				
CFDA 84.010	175,902				
CFDA 84.027	99,016				
CFDA 84.173	3,545				
CFDA 84.287	83,770				
CFDA 84.365	30,908				
CFDA 84.367	35,446				
	798,419				
ADULTS & CHILDRENS ALLIANCE I	INC	Yes			
CFDA 10.558	2,915,165				
AITKIN COUNTY		Yes	Yes		

Exhibit 4 (Continued)

Administering Agency		Audit	Crosscutting Findings		Grant noncompliance	
Entity CFDA Number	Total	Report Acceptable	Non- federal	Federal	and/or internal control finding	
ALEXANDRA HOUSE		Yes				
CFDA 10.558	30,718					
AMHERST H. WILDER FOUNDATION	Ī	Yes	Yes			
CFDA 10.558	63,825					
CFDA 84.287	4,813					
CFDA 84.412	15					
	68,653					
ANOKA COUNTY		Yes	Yes			
CFDA 10.553	68,140					
CFDA 10.555	102,418					
	170,558					
ANOKA COUNTY COMM ACTION PR	OG INC	Yes				
CFDA 10.558	332,286					
AREA SPEC ED COOP - E. GRAND FO	RKS	Yes	Yes			
CFDA 84.027	1,182,569					
CFDA 84.173	20,167					
CFDA 84.181	28,525					
	1,231,261					
ARROWHEAD ECON OPPORTUNITY	AGCY	Yes				
CFDA 10.558	142,858					
CFDA 84.002	69,190					
	212,048					
ATHLOS ACADEMY ST. CLOUD CHA	RTER S	Yes	Yes		Yes	
CFDA 10.553	86,225					
CFDA 10.555	192,058					
CFDA 84.282	260,997					
CFDA 84.010	165,376					
CFDA 84.027	132,982					
CFDA 84.365	489					
CFDA 84.367	1,409 839,536					
	839,330					
ATHLOS LEADERSHIP ACADEMY		Yes				
CFDA 10.553	132,941					
CFDA 84.010	329,651					
CFDA 84.010 CFDA 84.367	269,985					
CFDA 84.367 CFDA 84.365	10,378 13,203					
CI DA 07.303	13,203					

Exhibit 4 (Continued)

Administering Agency	ng Agency Audit			cutting lings	Grant noncompliance
Entity CFDA Number	Total	Report Acceptable	Non- federal	Federal	and/or internal control finding
CFDA 84.027	76,408 832,566				
BEMIDJI REGIONAL INTERDISTRICT	COUNC	Yes	Yes	Yes	Yes
CFDA 84.027 CFDA 84.173 CFDA 84.181	1,680,992 142,069 116,966 1,940,027				
BENTON-STEARNS EDUCATION DIST	RICT	Yes	Yes		
CFDA 84.027 CFDA 84.173 CFDA 84.181 CFDA 10.553 CFDA 10.555	2,038,330 106,933 62,093 7,133 20,194 2,234,683				
BI-COUNTY COMM ACTION COUNCIL		Yes			
CFDA 10.558	97,592				
BLUE EARTH COUNTY		Yes	Yes		
CFDA 84.027	2,000				
CAP RAMSEY & WASHINGTON COUN	ITIES	Yes			
CFDA 10.558	594,614				
CARVER COUNTY		Yes	Yes		
CFDA 10.558	9,144				
CATHOLIC CHARITIES OF THE ARCH	DIOCE	Yes	Yes		
CFDA 10.555 CFDA 10.558	33,697 174,747 208,444				
CATHOLIC CHARITIES ST CLOUD		Yes			
CFDA 10.550 CFDA 10.553 CFDA 10.555 CFDA 10.569	10,908 13,819 36,040 357,447 418,214				

Exhibit 4 (Continued)

Administering Agency		Audit	Crosscutting Findings		Grant noncompliance
Entity CFDA Number		Report Acceptable	Non- federal	Federal	and/or internal control finding
CHILD CARE AND NUTRITION INC		Yes	Yes	Yes	
CFDA 10.558	5,636,875				
CHILD CARE CHOICES INC. DBA MII	LESTON	Yes	Yes		
CFDA 10.558	7,020,320				
CHILD CARE RESOURCE AND REFER	RRAL, IN	Yes			
CFDA 10.558	189,725				
CHILDREN'S DEFENSE FUND		Yes			
CFDA 84.287	1,065,418				
CITY OF BRAINERD		Yes			
CFDA 84.126	580				
CITY OF REDWOOD FALLS		Yes			
CFDA 45.310	3,121				
CITY OF RICHFIELD		Yes			
CFDA 10.559	4,663				
CLAY COUNTY		Yes	Yes		
CFDA 10.553	27,680				
CFDA 10.555	48,569 76,249				
COMMUNITY SCHOOL OF EXCELLED	NCE	Yes			
CFDA 10.553	244,098				
CFDA 10.555	657,517				
CFDA 84.027	180,505				
CFDA 84.010	340,096				
CFDA 84.367	54,438				
CFDA 84.365	36,957 1,513,611				
COMUNIDADES LATINAS UIDAS EN		Yes			
CFDA 84.002	27,016				

Exhibit 4 (Continued)

Administering Agency		Audit		cutting lings	Grant noncompliance	
Entity CFDA Number	Total	Report Acceptable	Non- federal	Federal	and/or internal control finding	
CONCORDIA COLLEGE - MOORHEA	D	Yes				
CFDA 10.556	22,018					
DAKOTA COUNTY		Yes	Yes			
CFDA 10.553	13,402					
CFDA 10.555	20,349					
	33,751					
DULUTH AREA FAMILY YMCA		Yes				
CFDA 10.558	7,665	1 68				
CFDA 84.287	590,781					
C1 D11 01.207	598,446					
		37				
DULUTH PUBLIC SCHOOLS ACADEM		Yes				
CFDA 84.010	236,722					
CFDA 84.367	39,916					
CFDA 84.027	233,555					
CFDA 84.173	2,215					
CFDA 10.553	65,971					
CFDA 10.555	270,507					
CFDA 10.558	27,214					
CFDA 10.579	98					
	876,198					
EAST SIDE NEIGHBORHOOD SERVIO	CES, INC	Yes				
CFDA 10.558	20,899					
CFDA 84.010	19,495					
CFDA 84.287	503,108					
	543,502					
EVERGREEN YOUTH & FAMILY SER	RVICE, IN	Yes				
CFDA 10.555	10,485					
FAIRVIEW HEALTH SERVICES		Yes				
CFDA 10.558	14,075					
FAMILY PARTNERSHIP		Yes				
CFDA 10.558	95,352					
FERGUS FALLS AREA SPEC ED COO	P	Yes	Yes			
CFDA 84.027	1,443,753					
CFDA 84.173	58,252					
CFDA 84.181	17,689					
	,					

Exhibit 4 (Continued)

Administering Agency		Audit	Crosscutting Findings		Grant noncompliance	
Entity CFDA Number		Report Acceptable	Non- federal	Federal	and/or internal control finding	
CFDA 93.778	1,077 1,520,771					
FRESHWATER EDUCATION DISTRICT		Yes	Yes			
CFDA 84.027	1,783,848					
CFDA 84.173	89,577					
CFDA 84.048	234,408					
CFDA 84.181	58,110					
_	2,165,943					
GOODHUE COUNTY EDUCATION DIST	ΓRICT	Yes				
CFDA 84.027	1,420,238					
CFDA 84.173	333,795					
CFDA 84.181	36,135					
CFDA 84.048	162,987					
CFDA 84.365	16,500					
-	1,969,655					
GOVT DEPT OF THE FOND DU LAC BA	ND OF	Yes				
CFDA 10.555	119,651	1 65				
CFDA 10.558	153,225					
CFDA 93.568	72,156					
-	345,032					
= GRAND PORTAGE RESERVATION TRI	RAI C	Yes	Yes			
CFDA 10.558	7,326	1 03	1 03			
CFDA 10.559	9,993					
-	17,319					
HENNEDIN COLINTY		V	V			
HENNEPIN COUNTY CFDA 10.553	50,247	Yes	Yes			
CFDA 10.555	30,247 86,664					
CFDA 10.555 CFDA 84.181	1,933					
CIDA 04.101	138,844					
= HAWATHA ACADEMICO		37	3.7		37	
HIAWATHA ACADEMIES	205 506	Yes	Yes		Yes	
CFDA 10.553 CFDA 10.555	285,596					
	633,681					
CFDA 10.559	1,606					
CFDA 10.558	3,816					
CFDA 10.582 CFDA 84.010	21,576 410,891					
CFDA 84.010 CFDA 84.367	70,534					
CFDA 84.367 CFDA 84.365	99,192					
CFDA 84.303 CFDA 84.027	269,361					
CFDA 04.021	209,301					

Exhibit 4 (Continued)

Administering Agency		Audit		cutting lings	Grant noncompliance
Entity CFDA Number	Total	Report Acceptable	Non- federal	Federal	and/or internal control finding
CFDA 84.282	130,958 1,927,211				
HIAWATHA VALLEY EDUCATION DI	ISTRICT	Yes	Yes		
CFDA 84.027	2,202,949				
CFDA 84.173	43,454				
CFDA 84.181	39,871				
	2,286,274				
HIGHER GROUND ACADEMY		Yes	Yes		
CFDA 10.555	388,628				
CFDA 10.553	224,669				
CFDA 84.010	366,937				
CFDA 84.027	106,027				
CFDA 84.367	46,063				
	1,132,324				
HMONG AMERICAN PARTNERSHIP		Yes			
CFDA 84.002	20,949				
HMONG COLLEGE PREP ACADEMY		Yes			
CFDA 10.553	442,069	1 20			
CFDA 10.555	979,563				
CFDA 10.558	34,576				
CFDA 10.582	62,003				
CFDA 84.010	505,033				
CFDA 84.367	72,286				
CFDA 84.365	56,787				
CFDA 84.027	343,518				
	2,495,835				
ISD 0001 AITKIN		Yes			
CFDA 10.553	85,350				
CFDA 10.555	301,692				
CFDA 10.556	356				
CFDA 10.559	13,055				
CFDA 84.010	210,030				
CFDA 84.367	51,622				
	662,105				
ISD 0004 MCGREGOR		Yes			
CFDA 10.553	66,268				
CFDA 10.550	18,789				
CFDA 10.555	12,732				
CFDA 10.555	159,957				

Exhibit 4 (Continued)

Administering Agency		Audit	Crosscutting Findings		Grant noncompliance	
Entity CFDA Number Total	Total	Report Acceptable	Non- federal	Federal	and/or internal control finding	
CFDA 84.010	206,252					
CFDA 84.173	4,039					
CFDA 84.027	112,471					
CFDA 84.181	1,848					
CFDA 84.048	1,010					
CFDA 84.367	20,772					
CFDA 84.424	7,134					
CFDA 93.778	2,026					
	613,298					
ISD 0011 ANOKA-HENNEPIN		Yes				
CFDA 84.027	7,125,057					
CFDA 84.173	267,713					
CFDA 84.181	330,043					
CFDA 84.010	4,587,061					
CFDA 84.048	353,160					
CFDA 84.196	70,000					
CFDA 84.365	417,569					
CFDA 84.367	883,353					
CFDA 84.002	264,658					
CFDA 10.553	1,782,202					
CFDA 10.555	7,880,418					
CFDA 10.559	282,820					
	24,244,054					
ISD 0012 CENTENNIAL		Yes				
CFDA 10.553	107,294					
CFDA 10.555	802,737					
CFDA 10.556	2,327					
CFDA 84.027	1,271,559					
CFDA 84.173	40,242					
CFDA 84.181	24,090					
CFDA 84.010	597,259					
CFDA 84.367	62,535					
CFDA 84.365	14,697					
	2,922,740					
ISD 0013 COLUMBIA HEIGHTS		Yes	Yes			
CFDA 10.553	397,096	1 03	1 03			
CFDA 10.555	1,316,307					
CFDA 10.559	41,989					
CFDA 10.539 CFDA 10.582	61,815					
CFDA 10.382 CFDA 84.010	927,693					
CFDA 84.010 CFDA 84.287	213,604					
CFDA 84.367	131,703					

Exhibit 4 (Continued)

Administering Agency		Audit	Crosscutting Findings		Grant noncompliance	
Entity CFDA Number	Total	Report Acceptable	Non- federal	Federal	and/or internal control finding	
CFDA 84.365	111,786					
CFDA 84.181	25,055					
CFDA 84.027	410,043					
CFDA 84.173	25,372					
	3,662,463					
ISD 0014 FRIDLEY		Yes	Yes			
CFDA 10.553	390,756					
CFDA 10.555	1,060,499					
CFDA 10.559	33,256					
CFDA 10.582	31,142					
CFDA 84.010	454,803					
CFDA 84.367	92,751					
CFDA 84.365	52,926					
CFDA 84.027	571,087					
CFDA 84.173	13,656					
CFDA 84.181	8,030					
CFDA 84.048	17,915					
	2,726,821					
ISD 0015 ST FRANCIS		Yes	Yes			
CFDA 84.027	791,090					
CFDA 84.173	27,623					
CFDA 84.181	29,414					
CFDA 84.010	377,512					
CFDA 84.367	118,950					
CFDA 10.553	134,660					
CFDA 10.555	773,860					
CFDA 10.556	1,359					
	2,254,468					
ISD 0016 SPRING LAKE PARK		Yes				
CFDA 10.553	240,629					
CFDA 10.555	1,182,038					
CFDA 10.559	59,629					
CFDA 84.027	1,002,126					
CFDA 84.173	18,537					
CFDA 84.367	122,777					
CFDA 84.365	75,247					
CFDA 84.010	547,439					
CFDA 84.181	35,833					
	3,284,255					
ISD 0022 DETROIT LAKES		Yes	Yes			
CFDA 10.553	138,500					

Exhibit 4 (Continued)

Administering Agency	Total	Audit Report Acceptable	Crosscutting Findings		Grant noncompliance
Entity CFDA Number			Non- federal	Federal	and/or internal control finding
CFDA 10.555	677,427				
CFDA 84.010	555,848				
CFDA 84.027	403,226				
CFDA 84.173	43,423				
CFDA 84.027	109,497				
CFDA 84.002	5,520				
CFDA 84.181	19,744				
CFDA 84.367	87,931				
	2,041,116				
ISD 0023 FRAZEE - VERGAS		Yes	Yes		
CFDA 10.555	225,649				
CFDA 10.553	64,434				
CFDA 84.027	293,109				
CFDA 84.173	19,086				
CFDA 84.010	243,030				
CFDA 84.367	49,146				
CFDA 84.181	4,818				
CFDA 84.060	11,961				
CFDA 93.778	60,978				
	972,211				
ISD 0031 BEMIDJI		Yes			
CFDA 10.555	1,491,278				
CFDA 10.553	464,494				
CFDA 10.559	124,694				
CFDA 10.582	32,290				
CFDA 10.558	51,461				
CFDA 84.367	241,273				
CFDA 84.010	1,295,729				
CFDA 84.013	185,002				
CFDA 84.181	44,300				
CFDA 84.196	40,005				
CFDA 84.287	96,610				
CFDA 84.027	843,751				
CFDA 84.173	36,926				
	4,947,813				
ISD 0036 KELLIHER		Yes	Yes		
CFDA 84.367	6,377				
CFDA 84.010	107,005				
CFDA 84.173	4,231				
CFDA 10.558	2,791				
CFDA 10.579	20,000				
CFDA 10.582	9,631				

Exhibit 4 (Continued)

Administering Agency	Total	Audit Report Acceptable	Crosscutting Findings		Grant noncompliance
Entity CFDA Number			Non- federal	Federal	and/or internal control finding
CFDA 10.553	47,241				
CFDA 10.555	113,132				
CFDA 10.559	5,614				
	316,022				
ISD 0038 RED LAKE		Yes	Yes		
CFDA 84.010	1,054,194				
CFDA 84.367	101,238				
CFDA 84.358	18,044				
CFDA 84.027	416,295				
CFDA 84.173	18,924				
CFDA 84.181	12,873				
CFDA 10.558	13,477				
CFDA 10.582	56,730				
CFDA 10.553	325,827				
CFDA 10.555	746,788				
CFDA 10.559	34,030				
CIBIT 10.53)	2,798,420				
ISD 0047 SAUK RAPIDS-RICE		Yes	Yes		
CFDA 10.553	246,320	1 68	1 68		
CFDA 10.555	939,981				
CFDA 10.333 CFDA 84.010	439,240				
CFDA 84.010 CFDA 84.367	94,816				
CFDA 64.30/	1,720,357				
ISD 0051 FOLEY		Yes	Yes		
CFDA 10.553	63,204				
CFDA 10.555	410,823				
CFDA 10.559	43,154				
CFDA 10.556	1,530				
CFDA 84.010	153,076				
	671,787				
ISD 0077 MANKATO		Yes	Yes		Yes
CFDA 10.555	1,885,037				
CFDA 10.553	373,117				
CFDA 10.556	7,609				
CFDA 10.559	286,243				
CFDA 84.002	202,577				
CFDA 84.010	1,552,025				
CFDA 84.027	1,556,142				
CFDA 84.173	55,362				
CFDA 84.181	67,629				
CFDA 84.365	54,683				

Exhibit 4 (Continued)

Administering Agency	Entity Report	Audit	Crosscutting Findings		Grant noncompliance
•		Report Acceptable	Non- federal	Federal	and/or internal control finding
CFDA 84.367	219,604 6,260,028				
ISD 0088 NEW ULM		Yes	Yes		
CFDA 10.555	403,201				
CFDA 10.553	82,827				
CFDA 10.582	159				
CFDA 84.010	273,404				
CFDA 84.367	48,706				
	808,297				
ISD 0094 CLOQUET		Yes			
CFDA 10.553	110,050	1 00			
CFDA 10.555	554,708				
CFDA 10.559	15,206				
CFDA 84.010	473,464				
CFDA 84.027	442,809				
CFDA 84.173	19,115				
CFDA 84.181	18,469				
CFDA 84.367	73,998				
	1,707,819				
ISD 0110 WACONIA		Yes	Yes		
CFDA 10.555	454,508	1 05	1 05		
CFDA 10.553	68,901				
CFDA 10.556	2,042				
CFDA 84.010	92,530				
CFDA 84.181	18,616				
CFDA 84.367	44,135				
CFDA 84.027	595,605				
CFDA 84.173	14,588				
61211 6111/3	1,290,925				
ISD 0111 WATERTOWN - MAYER		Yes	Yes		
CFDA 10.555	220,039	1 03	1 05		
CFDA 10.553	29,454				
CFDA 84.010	134,982				
CFDA 84.367	35,124				
CFDA 84.173	8,732				
CFDA 84.027	309,182				
CFDA 84.181	28,988				
CIDA 07.101	766,501				
ISD 0112 EASTERN CARVER CO (CHA		Yes			
CFDA 10.555	1,433,415	1 68			
CFDA 10.553	223,846				
CI DA 10.333	223,070				

Exhibit 4 (Continued)

Administering Agency			Audit Report Acceptable	Crosscutting Findings		Grant noncompliance
Entity CFDA Number	Total	Non- federal		Federal	and/or internal control finding	
CFDA 10	0.559	38,084				
CFDA 84	4.010	428,496				
CFDA 84	1.027	1,757,634				
CFDA 84	4.173	32,283				
CFDA 84	4.181	48,346				
CFDA 84	1.367	143,295				
CFDA 84	1.365	73,335				
		4,178,734				
ISD 0113 WA	ALKER-HACKENSACK-AI	KELEY	Yes	Yes		
CFDA 10		64,182				
CFDA 10		182,372				
CFDA 84		482,367				
CFDA 84	1.027	200,612				
CFDA 84		13,631				
CFDA 84	1.181	3,299				
CFDA 84	1.367	53,812				
CFDA 84		12,160				
		1,012,435				
ISD 0115 CA	SS LAKE - BENA		Yes	Yes		
CFDA 10).553	227,012				
CFDA 10		561,682				
CFDA 10).559	5,040				
CFDA 10	0.558	50,856				
CFDA 10	0.582	31,526				
CFDA 10).579	20,000				
CFDA 45	5.310	5,001				
CFDA 84	1.002	7,523				
CFDA 84	4.010	471,065				
CFDA 84	1.377	755,315				
CFDA 84	1.358	17,469				
CFDA 84	1.367	58,955				
CFDA 84	1.424	15,439				
		2,226,883				
ISD 0129 MC	ONTEVIDEO		Yes	Yes		
CFDA 10		377,999				
CFDA 10		146,976				
CFDA 10		40,946				
CFDA 84	4.010	191,565				
CFDA 10		47,584				
		40,179				
CFDA 84	T.30/	70,177				

Exhibit 4 (Continued)

Administering Agency		Audit	Crosscutting Findings		Grant noncompliance
Entity CFDA Number	Total	Report Acceptable	Non- federal	Federal	and/or internal control finding
ISD 0138 NORTH BRANCH		Yes	Yes		
CFDA 10.553	79,279				
CFDA 10.555	500,147				
CFDA 84.048	9,694				
CFDA 84.367	68,299				
CFDA 84.010	271,762				
	929,181				
ISD 0152 MOORHEAD		Yes	Yes		Yes
CFDA 10.553	564,112				
CFDA 10.555	1,245,222				
CFDA 10.559	88,236				
CFDA 84.002	20,262				
CFDA 84.010	1,099,669				
CFDA 84.027	1,644,193				
CFDA 84.173	66,805				
CFDA 84.181	115,098				
CFDA 84.365	57,800				
CFDA 84.367	214,529				
CFDA 93.566	7,529				
CFDA 93.778	457,840				
	5,581,295				
ISD 0162 BAGLEY		Yes	Yes		
CFDA 84.367	50,607				
CFDA 84.010	334,844				
CFDA 84.027	531				
CFDA 84.358	18,763				
CFDA 10.556	292				
CFDA 10.559	8,460				
CFDA 10.553	66,473				
CFDA 10.555	287,476				
	767,446				
ISD 0177 WINDOM		Yes			
CFDA 10.553	90,464				
CFDA 10.555	279,264				
CFDA 10.559	23,496				
CFDA 10.565	43,766				
CFDA 84.010	206,822				
CFDA 84.048	1,632				
CFDA 84.358	7,004				
CFDA 84.365	27,874				

Exhibit 4 (Continued)

Administering Agency		Audit	Crosscutting Findings		Grant noncompliance
Entity CFDA Number	Total	Report Acceptable	Non- federal	Federal	and/or internal control finding
CFDA 84.367	37,119 717,441				
ISD 0181 BRAINERD		Yes	Yes		
CFDA 10.553	398,509				
CFDA 10.555	1,527,761				
CFDA 10.559	79,994				
CFDA 84.002	5,982				
CFDA 84.367	257,787				
CFDA 84.424	12,209				
CFDA 84.060	16,027				
CFDA 84.048	31,170				
CFDA 84.010	1,305,714				
	3,635,153				
ISD 0182 CROSBY - IRONTON		Yes	Yes		
CFDA 10.550	39,922				
CFDA 10.553	72,043				
CFDA 10.555	216,513				
CFDA 84.010	319,919				
CFDA 84.367	53,189				
_	701,586				
ISD 0191 BURNSVILLE-EAGAN-SAVAG	Е	Yes	Yes		Yes
CFDA 10.553	898,086				
CFDA 10.555	2,588,003				
CFDA 10.559	206,573				
CFDA 10.582	71,418				
CFDA 84.367	148,104				
CFDA 84.010	1,545,532				
CFDA 84.365	184,234				
CFDA 84.002	31,516				
CFDA 84.027	1,958,771				
CFDA 84.173	58,504				
CFDA 84.181	77,206				
_	7,767,947				
ISD 0192 FARMINGTON		Yes	Yes		
CFDA 10.553	98,274				
CFDA 10.555	883,017				
CFDA 84.010	366,806				
CFDA 84.367	108,966				
CFDA 84.365	18,890				
CFDA 84.002	6,097				
CFDA 84.027	1,148,584				

Exhibit 4 (Continued)

Administering Agency		Audit Report Acceptable	Crosscutting Findings		Grant noncompliance
Entity CFDA Number Total	Total		Non- federal	Federal	and/or internal control finding
CFDA 84.173	26,660				
CFDA 84.181	32,120 2,689,414				
ISD 0196 ROSEMOUNT-APPLE VALLE	EY-EAG	Yes	Yes		
CFDA 10.555	4,110,028				
CFDA 10.553	779,352				
CFDA 10.559	87,778				
CFDA 84.002	55,010				
CFDA 84.010	2,145,782				
CFDA 84.048	254,819				
CFDA 84.027	5,073,042				
CFDA 84.173	196,871				
CFDA 84.181	136,731				
CFDA 84.186	14,877				
CFDA 84.367	475,323				
CFDA 84.365	195,982				
CFDA 84.424	12,128				
0.12.1	13,537,723				
ISD 0197 W ST PAUL-MNDTA HGTS-E	AGAN	Yes	Yes		
CFDA 84.027	1,177,547				
CFDA 84.173	39,578				
CFDA 84.010	686,867				
CFDA 84.365	57,384				
CFDA 84.367	98,394				
CFDA 84.181	41,803				
CFDA 10.555	1,243,062				
CFDA 10.556	246				
CFDA 10.559	94,213				
CFDA 10.553	330,604				
	3,769,698				
ISD 0199 INVER GROVE HEIGHTS		Yes	Yes		
CFDA 84.027	785,556				
CFDA 84.173	26,014				
CFDA 84.365	41,249				
CFDA 84.367	148,582				
CFDA 84.181	18,469				
CFDA 84.010	463,464				
CFDA 10.553	185,500				
CFDA 10.555	957 556				
	857,556				

Exhibit 4 (Continued)

Administering Agency		Audit	Crosscutting Findings		Grant noncompliance
Entity CFDA Number	Total	Report Acceptable	Non- federal	Federal	and/or internal control finding
CFDA 10.559	47,274				
	2,575,066				
ISD 0200 HASTINGS		Yes			
CFDA 10.553	109,065				
CFDA 10.555	700,888				
CFDA 84.027	902,863				
CFDA 84.173	37,999				
CFDA 84.181	24,993				
CFDA 84.010	385,035				
CFDA 84.367	110,710				
CFDA 84.002	$\frac{8,569}{2,280,122}$				
ISD 0206 ALEXANDRIA		Yes	Yes		
CFDA 10.558	191,850				
CFDA 10.553	114,792				
CFDA 10.555	737,167				
CFDA 10.556	1,952				
CFDA 10.559	41				
CFDA 84.010	397,931				
CFDA 84.367	103,633				
CFDA 84.181	16,223				
CFDA 84.002	8,551				
CFDA 84.027	864,265				
CFDA 84.173	20,305				
CFDA 93.778	165,048				
	2,621,758				
ISD 0241 ALBERT LEA		Yes			
CFDA 84.027	755,968				
CFDA 84.173	34,779				
CFDA 84.010	689,119				
CFDA 84.181	20,980				
CFDA 84.365	36,233				
CFDA 84.367	73,864				
CFDA 10.553	236,851				
CFDA 10.555	949,472				
CFDA 10.556	10.504				
CFDA 10.559	19,504 2,816,816				
ISD 0256 RED WING		Yes			
CFDA 84.002	51,561				
CFDA 84.010	335,525				

Exhibit 4 (Continued)

Administering Agency		Audit	Crosscutting Findings		Grant noncompliance	
Entity CFDA Number	Total	Report Acceptable	Non- federal	Federal	and/or internal control finding	
CFDA 84.367	68,955					
CFDA 10.553	136,772					
CFDA 10.555	552,633					
CFDA 10.559	62,047					
	1,207,493					
ISD 0270 HOPKINS		Yes	Yes			
CFDA 10.555	1,377,365					
CFDA 10.553	328,141					
CFDA 10.556	681					
CFDA 10.559	121,653					
CFDA 10.582	15,244					
CFDA 84.010	963,171					
CFDA 84.027	1,551,815					
CFDA 84.367	204,221					
CFDA 84.365	65,218					
CFDA 84.173	60,670					
CFDA 84.181	36,135					
CFDA 84.323	1,575					
CFDA 84.002	105,785					
CFDA 84.424	10,470					
	4,842,144					
ISD 0271 BLOOMINGTON		Yes				
CFDA 10.553	621,125					
CFDA 10.559	83,052					
CFDA 10.555	2,309,220					
CFDA 84.010	1,591,657					
CFDA 84.367	338,593					
CFDA 84.365	149,963					
CFDA 84.027	1,699,223					
CFDA 84.173	62,494					
CFDA 84.181	50,241					
CFDA 84.002	225,017					
CFDA 84.196	13,085					
	7,143,670					
ISD 0272 EDEN PRAIRIE		Yes	Yes		Yes	
CFDA 10.555	1,232,047					
CFDA 10.553	161,378					
CFDA 84.027	1,627,454					
CFDA 84.173	52,653					
CFDA 84.181	53,221					
CFDA 84.010	775,625					
CFDA 84.367	214,299					

Exhibit 4 (Continued)

Administering Agency		Audit	Crosscutting Findings		Grant noncompliance	
Entity CFDA Number	Total	Report Acceptable	Non- federal	Federal	and/or internal control finding	
CFDA 84.365	97,977					
	4,214,654					
ISD 0273 EDINA		Yes	Yes			
CFDA 10.553	65,669					
CFDA 10.555	564,046					
CFDA 84.027	1,447,306					
CFDA 84.173	49,205					
CFDA 84.181	36,135					
CFDA 84.010	142,565					
CFDA 84.367	102,271					
CFDA 84.365	42,972					
	2,450,169					
ISD 0276 MINNETONKA		Yes	Yes			
CFDA 10.555	926,615					
CFDA 84.010	161,430					
CFDA 84.027	1,583,765					
CFDA 84.173	35,308					
CFDA 84.367	104,136					
CFDA 84.365	24,442					
CFDA 84.181	30,514					
	2,866,210					
ISD 0277 WESTONKA		Yes	Yes			
CFDA 10.555	311,661					
CFDA 10.553	30,940					
CFDA 10.559	34,158					
CFDA 84.010	185,554					
CFDA 84.027	499,705					
CFDA 84.173	24,391					
CFDA 84.367	57,369					
	1,143,778					
ISD 0278 ORONO		Yes	Yes			
CFDA 10.553	2,491					
CFDA 10.555	253,978					
CFDA 84.027	462,527					
CFDA 84.173	17,402					
CFDA 84.181	4,907					
CFDA 84.010	72,955					
CFDA 84.367	36,888					
	851,148					
ISD 0279 OSSEO AREA		Yes	Yes		Yes	
CFDA 10.553	1,386,738					

Exhibit 4 (Continued)

Administering Agency		Audit	Crosscutting Findings		Grant noncompliance	
Entity CFDA Number	Total	Report Acceptable	Non- federal	Federal	and/or internal control finding	
CFDA 10.555	5,317,174					
CFDA 10.556	4,342					
CFDA 10.559	145,038					
CFDA 10.558	16,882					
CFDA 10.582	52,859					
CFDA 84.027	4,288,692					
CFDA 84.173	117,887					
CFDA 84.002	89,779					
CFDA 84.010	3,940,254					
CFDA 84.181	139,721					
CFDA 84.196	60,000					
CFDA 84.287	385,078					
CFDA 84.323	153,419					
CFDA 84.365	281,448					
CFDA 84.367	596,225					
CFDA 84.424	7,599					
CFDA 45.310	55,932					
	17,039,067					
ISD 0280 RICHFIELD		Yes	Yes			
CFDA 10.553	529,693	105	1 03			
CFDA 10.555	1,438,487					
CFDA 10.559	76,755					
CFDA 10.582	29,989					
CFDA 84.010	1,017,761					
CFDA 84.027	870,296					
CFDA 84.173	31,691					
CFDA 84.173 CFDA 84.181	33,131					
CFDA 84.181 CFDA 84.365	151,497					
CFDA 84.367	126,568					
CFDA 93.079						
CFDA 95.079	4,000					
ISD 0281 ROBBINSDALE		Yes	Yes			
CFDA 84.027	2,448,724					
CFDA 84.173	62,279					
CFDA 84.181	151,864					
CFDA 84.010	2,327,978					
CFDA 84.365	145,909					
CFDA 84.367	349,442					
CFDA 84.002	232,905					
CFDA 10.553	1,161,255					
CFDA 10.555	3,612,216					
	J,U1=,=10					

Exhibit 4 (Continued)

Administering Agency		Audit	Crosscutting Findings		Grant noncompliance	
Entity CFDA Number	Total	Report Acceptable	Non- federal	Federal	and/or internal control finding	
CFDA 10.582	194,922					
CFDA 45.310	62,825 11,024,949					
ISD 0282 ST ANTHONY-NEW BRIGH	TON	Yes	Yes			
CFDA 84.027	284,303					
CFDA 84.173	14,249					
CFDA 84.010	124,229					
CFDA 84.367	34,990					
CFDA 84.365	20,103					
CFDA 84.411	96,589					
CFDA 10.558	19,532					
CFDA 10.553	39,933					
CFDA 10.555	280,181					
C1D/1 10.555	914,109					
100 000 000 000 000 000 000 000 000 000						
ISD 0283 ST LOUIS PARK	220.165	Yes	Yes		Yes	
CFDA 10.553	220,165					
CFDA 10.555	853,836					
CFDA 10.559	51,174					
CFDA 84.027	1,000,068					
CFDA 84.173	36,752					
CFDA 84.010	489,083					
CFDA 84.181	25,730					
CFDA 84.367	126,813					
CFDA 84.365	<u>47,376</u> <u>2,850,997</u>					
ISD 0284 WAYZATA		Yes			Yes	
CFDA 10.553	85,661					
CFDA 10.555	972,648					
CFDA 84.027	1,728,750					
CFDA 84.173	51,583					
CFDA 84.010	643,036					
CFDA 84.048	458,592					
CFDA 84.181	26,373					
CFDA 84.365	35,558					
CFDA 84.367	190,067					
CI DIT 04.307	4,192,268					
ISD 0286 BROOKLYN CENTER		Yes	Yes			
CFDA 10.553	282,602	105	103			
CFDA 10.555	923,635					
CFDA 10.555 CFDA 10.559	51,908					
CFDA 10.582	41,795					

Exhibit 4 (Continued)

Administering Agency		Audit	Crosscutting Findings		Grant noncompliance	
Entity CFDA Number	Total	Report Acceptable	Non- federal	Federal	and/or internal control finding	
CFDA 10.558	37,651					
CFDA 84.027	444,653					
CFDA 84.173	5,979					
CFDA 84.181	8,030					
CFDA 84.010	578,953					
CFDA 84.365	52,534					
CFDA 84.367	75,303					
CFDA 84.287	454,234					
CFDA 93.079	3,000					
	2,960,277					
ISD 0309 PARK RAPIDS		Yes	Yes		Yes	
CFDA 10.555	426,308					
CFDA 10.553	97,998					
CFDA 10.559	37,769					
CFDA 10.582	17,117					
CFDA 84.010	296,640					
CFDA 84.181	6,863					
CFDA 84.367	54,048					
CFDA 84.027	313,238					
CFDA 84.173	19,566					
	1,269,547					
ISD 0316 GREENWAY (COLERAINE)		Yes	Yes			
CFDA 10.553	82,870					
CFDA 10.555	295,737					
CFDA 10.558	19,056					
CFDA 84.010	285,093					
CFDA 84.367	51,437					
	734,193					
ISD 0317 DEER RIVER		Yes	Yes			
CFDA 10.555	337,932					
CFDA 10.553	125,284					
CFDA 10.559	11,406					
CFDA 10.582	26,996					
CFDA 84.010	261,356					
CFDA 84.358	15,799					
CFDA 84.367	35,844					
CFDA 84.181	6,424					
	821,041					
ISD 0318 GRAND RAPIDS		Yes	Yes			
CFDA 10.553	192,897					
CFDA 10.555	836,133					

Exhibit 4 (Continued)

Administering Agency		Audit	Crosscutting Findings		Grant noncompliance	
Entity CFDA Number	Total	Report Acceptable	Non- federal	Federal	and/or internal control finding	
CFDA 10.559	63,881					
CFDA 10.558	26,847					
CFDA 10.664	3,549					
CFDA 84.010	1,053,204					
CFDA 84.367	148,495					
CFDA 84.027	931,971					
CFDA 84.181	32,984					
CFDA 84.126	165					
CFDA 84.287	155,238					
CFDA 84.173	29,795					
	3,475,159					
ISD 0332 MORA		Yes				
CFDA 10.553	65,041					
CFDA 10.555	354,558					
CFDA 84.181	3,845					
CFDA 84.010	329,357					
CFDA 84.027	174,732					
CFDA 84.173	2,640					
CFDA 84.048	12,767					
CFDA 84.367	59,260					
CFDA 93.778	61,202					
	1,063,402					
ISD 0347 WILLMAR		Yes	Yes			
CFDA 10.555	1,518,463					
CFDA 10.556	1,322					
CFDA 10.553	602,855					
CFDA 10.559	45,516					
CFDA 10.582	111,669					
CFDA 10.558	31,997					
CFDA 84.010	1,265,448					
CFDA 84.002	41,986					
CFDA 84.011	64,338					
CFDA 84.367	169,666					
CFDA 84.365	150,625					
	4,003,885					
ISD 0361 INTERNATIONAL FAL	LLS	Yes	Yes		Yes	
CFDA 10.553	60,045					
CFDA 10.555	249,098					
CFDA 84.367	48,803					
CFDA 84.048	6,231					
CFDA 84.060	21,051					
CFDA 84.027	205,485					

Exhibit 4 (Continued)

Administering Agency		Audit	Crosscutting Findings		Grant noncompliance	
Entity CFDA Number	Total	Report Acceptable	Non- federal	Federal	and/or internal control finding	
CFDA 84.010	293,575					
	884,288					
ISD 0381 LAKE SUPERIOR (TWO	HARBORS)	Yes	Yes			
CFDA 10.553	32,483					
CFDA 10.555	190,593					
CFDA 84.010	219,870					
CFDA 84.367	70,995					
CFDA 84.027	336,735					
CFDA 84.173	20,089					
CFDA 84.181	10,629					
	881,394					
ISD 0413 MARSHALL		Yes	Yes			
	225 275	ies	res			
CFDA 84.010	325,375					
CFDA 84.010	428,152					
CFDA 84.367	87,819					
CFDA 84.365	19,751					
CFDA 84.002	125,591					
CFDA 10.555	730,992					
CFDA 10.553	224,599					
CFDA 10.559	32,544					
	1,974,823					
ISD 0423 HUTCHINSON		Yes	Yes			
CFDA 10.555	549,036					
CFDA 10.559	25,125					
CFDA 10.553	89,683					
CFDA 10.556	236					
CFDA 84.010	284,191					
CFDA 84.367	69,631					
CFDA 84.365	20,810					
CFDA 84.027	467,198					
CFDA 84.173	14,011					
CFDA 84.173	14,453					
CIDA 04.101	1,534,374					
ISD 0432 MAHNOMEN		Yes	Yes			
CFDA 84.367	56,562					
CFDA 84.010	458,800					
CFDA 84.358	10,587					
CFDA 84.027	4,444					
CFDA 84.173	3,028					
CFDA 10.553	76,145					
CFDA 10.555	237,442					

Exhibit 4 (Continued)

Administering Agency		Audit	Crosscutting Findings		Grant noncompliance	
Entity CFDA Number	Total	Report Acceptable	Non- federal	Federal	and/or internal control finding	
CFDA 10.582	19,840					
	866,848					
ISD 0435 WAUBUN		Yes	Yes			
CFDA 10.555	261,966					
CFDA 10.553	91,533					
CFDA 10.559	20,962					
CFDA 84.010	309,094					
CFDA 84.367	61,410 744,965					
ISD 0465 LITCHFIELD		Yes	Yes			
CFDA 10.555	341,941					
CFDA 10.559	29,230					
CFDA 10.553	62,824					
CFDA 10.556	433					
CFDA 84.010	244,028					
CFDA 84.367	43,337					
	721,793					
ISD 0466 DASSEL-COKATO		Yes	Yes			
CFDA 10.555	366,235					
CFDA 10.556	961					
CFDA 10.553	87,097					
CFDA 10.559	19,103					
CFDA 84.010	255,057					
CFDA 84.367	45,996					
	774,449					
ISD 0477 PRINCETON		Yes				
CFDA 10.559	53,869					
CFDA 10.553	120,503					
CFDA 10.555	702,807					
CFDA 84.010	1,417					
CFDA 84.010	327,705					
CFDA 84.367	80,188					
CFDA 84.027 CFDA 84.424	68,617					
CFDA 84.424 CFDA 84.323	4,917 18,900					
CFDA 84.323 CFDA 84.181	21,721					
CFDA 84.181 CFDA 45.310	42,434					
CFDA 45.510 CFDA 10.579	17,697					
CIDA 10.377	1,460,775					
ISD 0482 LITTLE FALLS		Yes	Yes			
CFDA 10.553	313,752					

Exhibit 4 (Continued)

Administering Agency		Audit	Crosscutting Findings		Grant noncompliance	
Entity CFDA Number	Total	Report Acceptable	Non- federal	Federal	and/or internal control finding	
CFDA 10.555	610,331					
CFDA 84.027	763,728					
CFDA 84.173	33,390					
CFDA 84.010	490,918					
CFDA 84.367	80,451					
CFDA 84.181	16,862					
	2,309,432					
ISD 0492 AUSTIN		Yes				
CFDA 10.553	557,505					
CFDA 10.555	1,621,881					
CFDA 10.559	150,079					
CFDA 84.010	1,036,609					
CFDA 84.013	206,537					
CFDA 84.027	1,405,089					
CFDA 84.048	107,263					
CFDA 84.173	32,646					
CFDA 84.181	34,529					
CFDA 84.358	323					
CFDA 84.365	103,883					
CFDA 84.367	198,935					
CFDA 84.377	490,974					
CFDA 84.938	2,104					
	5,948,357					
ISD 0508 ST PETER		Yes	Yes			
CFDA 10.553	115,815					
CFDA 10.555	448,639					
CFDA 10.556	1,499					
CFDA 10.559	33,510					
CFDA 10.565	63,980					
CFDA 84.010	262,777					
CFDA 84.013	43,003					
CFDA 84.365	18,247					
CFDA 84.367	53,100					
	1,040,570					
ISD 0518 WORTHINGTON		Yes	Yes	Yes		
CFDA 10.555	1,282,540					
CFDA 10.553	417,927					
CFDA 10.556	694					
CFDA 10.559	93,966					
CFDA 10.582	73,617					
CFDA 84.002	35,342					
CFDA 84.365	93,437					

Exhibit 4 (Continued)

Administering Agency		Audit		cutting lings	Grant noncompliance	
Entity CFDA Number	Total	Report Acceptable	Non- federal	Federal	and/or internal control finding	
CFDA 84.367	90,064					
CFDA 84.027	462,003					
CFDA 84.173	4,144					
CFDA 84.010	469,224 3,022,958					
ISD 0534 STEWARTVILLE		Yes				
CFDA 84.010	257,563					
CFDA 84.367	45,797					
CFDA 84.027	147,922					
CFDA 10.553	40,955					
CFDA 10.555	272,526					
	764,763					
ISD 0535 ROCHESTER		Yes				
CFDA 10.553	928,474					
CFDA 10.555	3,591,010					
CFDA 10.559	263,567					
CFDA 10.558	40,027					
CFDA 10.582	92,332					
CFDA 84.027	3,328,991					
CFDA 84.173	71,044					
CFDA 84.002	123,234					
CFDA 84.010	2,729,512					
CFDA 84.011	175,482					
CFDA 84.048	184,775					
CFDA 84.060	17,895					
CFDA 84.181	99,184					
CFDA 84.196	47,770					
CFDA 84.287	462,811					
CFDA 84.365	233,118					
CFDA 84.367	504,168 12,893,394					
ISD 0544 FERGUS FALLS		Yes	Yes			
CFDA 10.559	2,365					
CFDA 10.553	103,143					
CFDA 10.555	491,397					
CFDA 84.002	4,895					
CFDA 84.010	348,606					
CFDA 84.367	79,435					
CFDA 84.424	8,903					
CFDA 93.778	29,089					
	1,067,833					

Exhibit 4 (Continued)

Administering Agency		Audit		cutting dings	Grant noncompliance
Entity CFDA Number	Total	Report Acceptable	Non- federal	Federal	and/or internal control finding
ISD 0549 PERHAM - DENT		Yes	Yes		
CFDA 84.367	33,244	1 00	1 45		
CFDA 84.010	163,886				
CFDA 10.553	124,913				
CFDA 10.555	351,719				
CFDA 10.556	237				
CFDA 10.559	49,833				
	723,832				
ISD 0564 THIEF RIVER FALLS		Yes	Yes		
CFDA 84.367	46,897				
CFDA 84.010	282,267				
CFDA 84.181	7,645				
CFDA 84.027	423,074				
CFDA 84.173	16,987				
CFDA 10.553	112,986				
CFDA 10.555	415,043				
CFDA 10.559	55,918				
CFDA 10.579	25,000				
	1,385,817				
ISD 0578 PINE CITY		Yes	Yes		
CFDA 10.553	69,355				
CFDA 10.555	351,923				
CFDA 84.010	371,080				
CFDA 84.367	58,882				
CFDA 84.358	17,815				
CFDA 84.173	13,563				
CFDA 84.048	500				
	883,118				
ISD 0593 CROOKSTON		Yes	Yes		
CFDA 10.555	106,984				
CFDA 10.553	104,371				
CFDA 10.579	24,766				
CFDA 10.555	216,383				
CFDA 10.559	15,034				
CFDA 84.010	243,607				
CFDA 84.367	48,491				
CFDA 84.365	10,159				
CFDA 84.181	5,621				
CFDA 84.027	288,261				
CFDA 84.173	4,024				
	1,067,701				

Exhibit 4 (Continued)

Administering Agency				cutting lings	Grant noncompliance	
Entity CFDA Number	Total	Report Acceptable	Non- federal	Federal	and/or internal control finding	
ISD 0621 MOUNDS VIEW		Yes				
CFDA 10.553	438,507					
CFDA 10.555	2,233,677					
CFDA 10.556	123					
CFDA 84.027	2,060,762					
CFDA 84.173	58,348					
CFDA 84.181	34,495					
CFDA 84.010	1,479,102					
CFDA 84.367	264,539					
CFDA 84.365	60,413					
	6,629,966					
ISD 0622 N ST PAUL-MAPLEWOOD		Yes	Yes			
CFDA 10.553	870,278					
CFDA 10.555	3,295,259					
CFDA 10.556	2,388					
CFDA 10.558	157,682					
CFDA 84.027	2,033,374					
CFDA 84.173	82,837					
CFDA 84.181	64,636					
CFDA 84.010	1,968,284					
CFDA 84.196	40,263					
CFDA 84.365 CFDA 84.367	156,624 365,502					
CFDA 84.307 CFDA 84.002	258,213					
CFDA 84.002	9,295,340					
ICD OCCA WHITE DEAD LAVE	9,293,340	3 7			**	
ISD 0624 WHITE BEAR LAKE CFDA 10.553	291,713	Yes			Yes	
CFDA 10.555 CFDA 10.555	1,618,242					
CFDA 10.555 CFDA 10.556	746					
CFDA 10.559	58,112					
CFDA 10.559 CFDA 10.558	11,797					
CFDA 10.538 CFDA 10.582	23,837					
CFDA 10.382 CFDA 84.027	1,579,263					
CFDA 84.027 CFDA 84.173	23,719					
CFDA 84.173 CFDA 84.010	795,056					
CFDA 84.181	78,230					
CFDA 84.367	163,864					
CFDA 84.365	29,859					
C1 D11 04.303	4,674,438					
ISD 0625 ST PAUL		Yes	Yes			
CFDA 84.027	8,362,207					
CFDA 84.173	373,299					

Exhibit 4 (Continued)

Administering Agency		Audit	Crosscutting Findings		Grant noncompliance	
Entity		Report	Non-		and/or interna	
CFDA Number	Total	Acceptable	federal	Federal	control finding	
CFDA 84.181	251,938					
CFDA 84.181 CFDA 84.323	123,623					
CFDA 84.323 CFDA 84.010	21,573,621					
CFDA 84.010 CFDA 84.196	83,463					
CFDA 84.190 CFDA 84.287	1,581,415					
CFDA 84.287 CFDA 84.365	1,789,113					
CFDA 84.303 CFDA 84.377	1,845,315					
CFDA 84.377 CFDA 84.048	636,229					
CFDA 84.048 CFDA 84.002	800,853					
CFDA 84.002 CFDA 84.424	42,092					
CFDA 84.424 CFDA 84.367	2,498,202					
CFDA 64.307 CFDA 10.553	6,432,515					
CFDA 10.555 CFDA 10.555	15,817,353					
CFDA 10.555 CFDA 10.559	1,067,861					
CFDA 10.559 CFDA 10.558	1,217,047					
CFDA 10.538 CFDA 10.582	468,209					
CFDA 10.382 CFDA 45.310	39,072					
CFDA 43.510 CFDA 93.959	135,000					
CFDA 93.939	65,138,427					
ISD 0656 FARIBAULT		Yes	Yes		Yes	
CFDA 10.555	1,170,262					
CFDA 10.553	401,688					
CFDA 10.559	55,713					
CFDA 10.556	1,898					
CFDA 10.558	24,812					
CFDA 10.582	70,332					
CFDA 84.027	930,528					
CFDA 84.173	12,374					
CFDA 84.010	919,017					
CFDA 84.367	139,727					
CFDA 84.365	128,112					
CFDA 84.181	34,039					
CFDA 84.287	115,344					
	4,003,846					
ISD 0659 NORTHFIELD	- 40.055	Yes				
CFDA 10.555	718,909					
CFDA 10.553	111,358					
CFDA 10.559	22,617					
CFDA 84.010	322,746					
CFDA 84.367	111,792					
CFDA 84.365	33,819					
CFDA 84.424	4,311					

Exhibit 4 (Continued)

Administering Agency		Audit	Crosscutting Findings		Grant noncompliance	
Entity CFDA Number	Total	Report Acceptable	Non- federal	Federal	and/or internal control finding	
CFDA 84.287	72,943					
CFDA 84.181	17,487					
CFDA 84.173	11,661					
CFDA 84.027	805,199 2,232,842					
70D 0/00 W/ DD 0 / D						
ISD 0690 WARROAD	50.040	Yes	Yes		Yes	
CFDA 10.553	70,242					
CFDA 10.555	254,236					
CFDA 10.556	1,922					
CFDA 84.010	122,237					
CFDA 84.367	32,698					
CFDA 84.181	1,104					
CFDA 84.027	243,694					
CFDA 84.173	10,216					
	736,349					
ISD 0700 HERMANTOWN		Yes				
CFDA 10.555	225,006					
CFDA 84.027	420,538					
CFDA 84.173	4,024					
CFDA 84.010	111,165					
CFDA 84.367	27,665					
CFDA 84.181	12,839					
	801,237					
ISD 0701 HIBBING		Yes	Yes	Yes	Yes	
CFDA 84.010	493,001					
CFDA 84.367	72,641					
CFDA 84.027	514,873					
CFDA 84.173	17,676					
CFDA 84.181	10,439					
CFDA 84.358	16,536					
CFDA 84.048	25,632					
CFDA 10.553	119,782					
CFDA 10.555	521,418					
CFDA 10.579	14,745					
	1,806,743					
ISD 0704 PROCTOR		Yes	Yes			
CFDA 10.553	68,275					
CFDA 10.555	298,525					
CFDA 10.559	21,150					
CFDA 84.010	141,948					
CFDA 84.367	35,449					
	22,					

Exhibit 4 (Continued)

Administering Agency		Audit	Crosscutting Findings		Grant noncompliance	
Entity CFDA Number	Total	Report Acceptable	Non- federal	Federal	and/or internal control finding	
CFDA 84.027	215,353					
CFDA 84.173	20,858					
CFDA 84.181	9,491					
	811,049					
ISD 0706 VIRGINIA		Yes	Yes	Yes		
CFDA 10.553	74,129					
CFDA 10.555	350,648					
CFDA 10.579	13,745					
CFDA 84.010	320,681					
CFDA 84.048	86,684					
CFDA 84.358	25,840					
CFDA 84.367	51,958					
	923,685					
ISD 0707 NETT LAKE		Yes	Yes			
CFDA 10.555	25,172					
CFDA 10.553	14,070					
CFDA 10.559	2,669					
CFDA 84.367	3,066					
CFDA 84.010	17,699					
	62,676					
ISD 0709 DULUTH		Yes				
CFDA 10.553	539,463					
CFDA 10.555	1,861,634					
CFDA 10.559	196,272					
CFDA 10.558	33,599					
CFDA 10.582	13,203					
CFDA 66.034	660					
CFDA 84.002	15,728					
CFDA 84.010	2,817,118					
CFDA 84.027	2,081,628					
CFDA 84.173	83,365					
CFDA 84.048	137,502					
CFDA 84.126	884					
CFDA 84.181	63,515					
CFDA 84.196	57,614					
CFDA 84.323	161,437					
CFDA 84.367	340,019					
CFDA 84.424	1,124					
	8,404,765					
ISD 0717 JORDAN		Yes	Yes		Yes	
CFDA 10.555	314,532					

Exhibit 4 (Continued)

Administering Agency		Audit	Crosscutting Findings		Grant noncompliance	
Entity CFDA Number	Total	Report Acceptable	Non- federal	Federal	and/or internal control finding	
CFDA 10.553	28,054					
CFDA 10.556	3,226					
CFDA 84.010	148,597					
CFDA 84.367	26,853					
CFDA 84.181	17,072					
CFDA 84.027	340,476					
CFDA 84.173	6,036					
CFDA 84.048	4,087					
CFDA 93.778	66,536					
	955,469					
ISD 0719 PRIOR LAKE - SAVAGE		Yes	Yes			
CFDA 10.555	696,434					
CFDA 10.553	85,755					
CFDA 84.010	449,327					
CFDA 84.367	129,316					
CFDA 84.365	28,424					
CFDA 84.027	1,211,778					
CFDA 84.173	21,317					
CFDA 84.181	43,358					
	2,665,709					
ISD 0720 SHAKOPEE		Yes	Yes		Yes	
CFDA 10.553	294,953					
CFDA 10.555	1,841,373					
CFDA 10.553	9,276					
CFDA 10.559	487					
CFDA 84.010	670,321					
CFDA 84.365	106,392					
CFDA 84.367	116,154					
CFDA 84.027	1,273,520					
CFDA 84.173	19,600					
CFDA 84.181	40,545					
	4,372,621					
ISD 0721 NEW PRAGUE		Yes	Yes			
CFDA 10.553	68,899					
CFDA 10.555	462,402					
CFDA 10.556	2,615					
CFDA 84.010	93,778					
CFDA 84.027	747,612					
CFDA 84.173	16,793					
CFDA 84.367	67,029					
01.507	01,027					

Exhibit 4 (Continued)

Administering Agency		Audit	Crosscutting Findings		Grant noncompliance	
Entity CFDA Number	Total	Report Acceptable	Non- federal	Federal	and/or internal control finding	
CFDA 84.181	20,328					
ISD 0727 BIG LAKE		Yes	Yes			
CFDA 10.553	59,079	1 65	1 05			
CFDA 10.555	504,363					
CFDA 10.559	43,556					
CFDA 84.010	244,738					
CFDA 84.367	56,088					
01211 0 11007	907,824					
ISD 0728 ELK RIVER		Yes			Yes	
CFDA 10.553	277,865	1 03			1 03	
CFDA 10.555	1,643,490					
CFDA 84.027	2,067,124					
CFDA 84.181	87,526					
CFDA 84.365	37,740					
CFDA 84.367	162,630					
CFDA 84.010	837,811					
CFDA 84.173	55,784					
	5,169,970					
ISD 0742 ST CLOUD		Yes	Yes	Yes		
CFDA 10.553	967,329					
CFDA 10.555	3,406,776					
CFDA 10.556	2,661					
CFDA 10.582	120,469					
CFDA 84.002	127,083					
CFDA 84.010	2,980,363					
CFDA 84.013	19,531					
CFDA 84.027	2,388,446					
CFDA 84.173	107,921					
CFDA 84.323	20,296					
CFDA 84.181	70,777					
CFDA 84.196	39,994					
CFDA 84.365	342,433					
CFDA 84.367	389,514					
CFDA 45.310	7,821					
	10,991,414					
ISD 0748 SARTELL - ST STEPHEN		Yes	Yes			
CFDA 10.553	61,807					
CFDA 10.555	555,683					
CFDA 84.010	175,235					

Exhibit 4 (Continued)

Administering Agency		Audit	Crosscutting Findings		Grant noncompliance	
Entity CFDA Number	Total	Report Acceptable	Non- federal	Federal	and/or internal control finding	
CFDA 84.367	56,508					
	849,233					
ISD 0750 ROCORI AREA SCHOOLS		Yes	Yes			
CFDA 10.553	132,249					
CFDA 10.555	412,964					
CFDA 10.556	933					
CFDA 10.559	61,300					
CFDA 84.010	264,378					
CFDA 84.365	15,620					
CFDA 84.367	63,059					
	950,503					
ISD 0761 OWATONNA		Yes	Yes		Yes	
CFDA 10.553	400,234					
CFDA 10.555	1,113,116					
CFDA 10.559	51,113					
CFDA 84.002	72,552					
CFDA 84.010	876,436					
CFDA 84.011	66,105					
CFDA 84.027	1,347,236					
CFDA 84.173	35,212					
CFDA 84.181	37,602					
CFDA 84.365	63,608					
CFDA 84.367	142,397					
	4,205,611					
ISD 0829 WASECA		Yes	Yes			
CFDA 10.555	412,050					
CFDA 10.553	47,619					
CFDA 10.559	52,181					
CFDA 84.027	473,621					
CFDA 84.173	29,265					
CFDA 84.010	224,471					
CFDA 84.011	78,992					
CFDA 84.367	39,343					
CFDA 84.365	5,206					
CFDA 84.181	3,211					
	1,365,959					
ISD 0831 FOREST LAKE		Yes	Yes		Yes	
CFDA 10.553	189,548					
CFDA 10.555	1,168,942					
CFDA 84.027	1,154,342					
CFDA 84.173	36,285					

Exhibit 4 (Continued)

administering Agency		Audit		cutting lings	Grant noncompliance	
Entity CFDA Number	Total	Report Acceptable	Non- federal	Federal	and/or internal control finding	
CFDA 84.010	588,086					
CFDA 84.181	32,120					
CFDA 84.365	5,463					
CFDA 84.367	107,955					
=	3,282,741					
ISD 0832 MAHTOMEDI		Yes	Yes			
CFDA 84.027	489,934					
CFDA 84.173	17,612					
CFDA 84.010	56,536					
CFDA 84.181	7,991					
CFDA 84.367	36,519					
CFDA 10.553	23,998					
CFDA 10.555	302,694					
_	935,284					
ISD 0833 SO WASHINGTON COUNTY		Yes				
CFDA 10.553	323,789					
CFDA 10.555	2,549,600					
CFDA 10.559	63,480					
CFDA 10.558	4,771					
CFDA 84.027	3,149,502					
CFDA 84.173	81,149					
CFDA 84.181	117,237					
CFDA 84.010	636,027					
CFDA 84.367	269,221					
CFDA 84.365	156,717					
CFDA 84.002	16,608					
	7,368,101					
ISD 0834 STILLWATER		Yes				
CFDA 10.553	137,394					
CFDA 10.555	991,296					
CFDA 10.559	41,667					
CFDA 84.027	1,305,244					
CFDA 84.173	35,202					
CFDA 84.181	44,786					
CFDA 84.010	364,651					
CFDA 84.367	68,965					
CFDA 84.365	17,293					
_	3,006,498					
ISD 0840 ST JAMES		Yes	Yes		Yes	
CFDA 10.553	96,492					

Exhibit 4 (Continued)

Administering Agency		Audit	Crosscutting Findings		Grant noncompliance	
Entity CFDA Number	Total	Report Acceptable	Non- federal	Federal	and/or internal control finding	
CFDA 10.556	513					
CFDA 10.559	74,433					
CFDA 84.010	191,835					
CFDA 84.367	42,112					
CFDA 84.365	35,288					
CFDA 93.079	4,914					
CFDA 93.235	73,096					
CFDA 93.640	86					
CFDA 93.778	28,278					
	857,481					
ISD 0861 WINONA		Yes				
CFDA 10.555	733,755					
CFDA 10.553	170,534					
CFDA 10.559	77,627					
CFDA 84.173	27,990					
CFDA 84.027	824,971					
CFDA 84.010	520,818					
CFDA 84.367	135,862					
CFDA 84.365	10,146					
CFDA 84.181	46,574					
	2,548,277					
ISD 0877 BUFFALO-HANOVER-MONT	ROSE	Yes				
CFDA 10.555	933,188					
CFDA 10.553	157,942					
CFDA 10.559	51,057					
CFDA 84.010	440,892					
CFDA 84.367	69,548					
CFDA 84.365	2,084					
CFDA 84.027	979,914					
CFDA 84.173	13,953					
	2,648,578					
ISD 0882 MONTICELLO		Yes	Yes			
CFDA 10.553	96,867	1 00	1 00			
CFDA 10.555	762,688					
CFDA 84.002	51,994					
CFDA 84.367	68,593					
CFDA 84.365	9,763					
CFDA 84.010	261,639					
-	1,251,544					
ISD 0885 ST MICHAEL-ALBERTVILLE		Yes	Yes			
CFDA 10.556	548	1 03	1 03			
512.1 10.000	2.10					

Exhibit 4 (Continued)

Administering Agency		Audit		cutting lings	Grant noncompliance	
Entity CFDA Number	Total	Report Acceptable	Non- federal	Federal	and/or internal control finding	
CFDA 10.555	733,120					
CFDA 84.010	135,590					
CFDA 84.367	63,257					
CFDA 84.365	8,267					
	940,782					
ISD 0911 CAMBRIDGE-ISANTI		Yes	Yes			
CFDA 84.010	464,653					
CFDA 84.367	97,390					
CFDA 10.553	200,942					
CFDA 10.555	929,625					
CFDA 10.559	365					
	1,692,975					
ISD 0912 MILACA		Yes	Yes			
CFDA 84.010	296,450					
CFDA 84.367	59,663					
CFDA 84.323	2,021					
CFDA 10.553	93,643					
CFDA 10.559	24,207					
CFDA 10.555	436,544					
51211 10000	912,528					
ISD 2142 ST LOUIS COUNTY		Yes	Yes			
CFDA 10.553	150,284					
CFDA 10.555	472,401					
CFDA 10.582	4,032					
CFDA 84.010	506,064					
CFDA 84.367	10,477					
	1,143,258					
ISD 2144 CHISAGO LAKES (LINDSTRO	OM)	Yes				
CFDA 84.010	197,372					
CFDA 84.027	63,990					
CFDA 84.048	43,795					
CFDA 84.367	56,308					
CFDA 10.565	110,389					
CFDA 10.553	92,538					
CFDA 10.555	381,783					
	946,175					
ISD 2149 MINNEWASKA AREA		Yes	Yes	Yes		
CFDA 10.553	81,721					
CFDA 10.555	223,422					
CFDA 10.559	6,530					
	. ,					

Exhibit 4 (Continued)

CFDA 84.173 CFDA 84.010 CFDA 84.367 CFDA 84.048 CFDA 84.181 ISD 2155 WADENA-DEER CREEK CFDA 10.559 CFDA 10.553 CFDA 10.555 CFDA 10.558 CFDA 10.558 CFDA 84.002 CFDA 84.010 CFDA 84.358 CFDA 84.367	65,803 17,394 94,109 36,307 2,554 24,625 77,465	Audit Report Acceptable	Non- federal	Federal	noncompliance and/or internal control finding
CFDA 84.010 CFDA 84.010 CFDA 84.367 CFDA 84.048 CFDA 84.181 ISD 2155 WADENA-DEER CREEK CFDA 10.559 CFDA 10.553 CFDA 10.555 CFDA 10.555 CFDA 10.558 CFDA 84.002 CFDA 84.010 CFDA 84.358 CFDA 84.367	17,394 94,109 36,307 2,554 24,625 77,465				
CFDA 84.010 CFDA 84.367 CFDA 84.048 CFDA 84.181 ISD 2155 WADENA-DEER CREEK CFDA 10.559 CFDA 10.553 CFDA 10.555 CFDA 10.558 CFDA 84.002 CFDA 84.010 CFDA 84.358 CFDA 84.367	94,109 36,307 2,554 24,625 77,465				
CFDA 84.367 CFDA 84.048 CFDA 84.181 ISD 2155 WADENA-DEER CREEK CFDA 10.559 CFDA 10.553 CFDA 10.555 CFDA 10.558 CFDA 84.002 CFDA 84.010 CFDA 84.358 CFDA 84.367	36,307 2,554 24,625 77,465				
CFDA 84.048 CFDA 84.181 ISD 2155 WADENA-DEER CREEK CFDA 10.559 CFDA 10.553 CFDA 10.555 CFDA 10.558 CFDA 84.002 CFDA 84.010 CFDA 84.358 CFDA 84.367	2,554 24,625 77,465				
CFDA 84.181 ISD 2155 WADENA-DEER CREEK CFDA 10.559 CFDA 10.553 CFDA 10.555 CFDA 10.558 CFDA 84.002 CFDA 84.010 CFDA 84.358 CFDA 84.367	24,625 77,465				
8 ISD 2155 WADENA-DEER CREEK CFDA 10.559 CFDA 10.553	77,465				
ISD 2155 WADENA-DEER CREEK CFDA 10.559 CFDA 10.553 11- CFDA 10.555 33- CFDA 10.558 CFDA 84.002 CFDA 84.010 33- CFDA 84.358 CFDA 84.367	<u> </u>				
CFDA 10.559 CFDA 10.553 CFDA 10.555 CFDA 10.558 CFDA 84.002 CFDA 84.010 CFDA 84.358 CFDA 84.367	05 55 ·				
CFDA 10.553 1. CFDA 10.555 3. CFDA 10.558 CFDA 84.002 CFDA 84.010 3. CFDA 84.358 CFDA 84.367 9.	a = = :	Yes	Yes		Yes
CFDA 10.555 CFDA 10.558 CFDA 84.002 CFDA 84.010 CFDA 84.358 CFDA 84.367	27,774				
CFDA 10.558 CFDA 84.002 CFDA 84.010 CFDA 84.358 CFDA 84.367	44,773				
CFDA 84.002 CFDA 84.010 CFDA 84.358 CFDA 84.367	41,872				
CFDA 84.010 3. CFDA 84.358 CFDA 84.367 9	19,656				
CFDA 84.358 CFDA 84.367	9,365				
CFDA 84.367	20,769				
9.	16,549				
	56,661				
ISD 2164 DILWORTH-GLYNDON-FELTON	37,419				
		Yes	Yes		
CFDA 10.555	08,271				
CFDA 10.553	66,271				
CFDA 84.010	32,206				
CFDA 84.027	99,398				
CFDA 84.173	7,545				
CFDA 84.181	10,439				
CFDA 84.367	32,566				
CFDA 93.778	12,861				
80	69,557				
ISD 2165 HINCKLEY-FINLAYSON		Yes			
CFDA 10.553	48,181				
CFDA 10.555	79,664				
CFDA 84.010 2	87,462				
CFDA 84.027	23,069				
CFDA 84.048	449				
CFDA 84.367	40,720				
CFDA 84.358	15,673				
	29,662				
	29,727				
	54,607				
ISD 2170 STAPLES - MOTLEY					
		Yes	Yes		Yes
CFDA 10.555	42,086	Yes	Yes		Yes

Exhibit 4 (Continued)

Administering Agency		Audit	Crosscutting Findings		Grant noncompliance	
Entity CFDA Number	Total	Report Acceptable	Non- federal	Federal	and/or internal	
CFDA 10.559	8,961					
CFDA 84.367	56,904					
CFDA 84.010	365,326					
	927,186					
ISD 2174 PINE RIVER - BACKUS		Yes	Yes			
CFDA 10.555	345,093					
CFDA 10.553	114,475					
CFDA 84.367	41,641					
	501,209					
ISD 2689 PIPESTONE AREA		Yes	Yes	Yes		
CFDA 10.553	131,894					
CFDA 10.555	329,389					
CFDA 10.556	150					
CFDA 10.559	35,377					
CFDA 84.367	47,158					
CFDA 84.010	230,421					
CFDA 84.365	12,001					
	786,390					
ISD 2711 MESABI EAST (AURORA)		Yes	Yes			
CFDA 10.553	59,815					
CFDA 10.555	182,670					
CFDA 10.559	4,408					
CFDA 84.010	155,971					
CFDA 84.367	52,138					
	455,002					
ISD 2752 FAIRMONT AREA SCHOOLS		Yes	Yes			
CFDA 10.555	453,889					
CFDA 10.553	162,296					
CFDA 10.556	1,255					
CFDA 10.559	17,114					
CFDA 84.010	414,524					
CFDA 84.048	414					
CFDA 84.358	20,105					
CFDA 84.365	7,664					
CFDA 84.367	68,288					
	1,145,549					
ISD 2753 LONG PRAIRIE-GREY EAGLE		Yes	Yes			
CFDA 10.553	173,653					
CFDA 10.555	403,773					
CFDA 10.556	1,114					
CFDA 84.010	266,978					

Exhibit 4 (Continued)

Administering Agency		Audit		cutting lings	Grant noncompliance
Entity CFDA Number	Total	Report Acceptable	Non- federal	Federal	and/or internal control finding
CFDA 84.287	308,543				
CFDA 84.365	19,610				
CFDA 84.367	50,419				
	1,224,090				
ISD 2859 GLENCOE-SILVER LAKE		Yes	Yes		Yes
CFDA 10.553	66,630				
CFDA 10.555	338,718				
CFDA 10.556	1,274				
CFDA 10.559	16,313				
CFDA 84.010	211,846				
CFDA 84.011	122,205				
CFDA 84.048	6,988				
CFDA 84.367	43,471				
CFDA 84.365	11,732				
	819,177				
ISD 2860 BLUE EARTH AREA SCHOOLS		Yes	Yes		
CFDA 10.553	47,820				
CFDA 10.555	288,647				
CFDA 10.556	739				
CFDA 84.010	313,220				
CFDA 84.002	3,957				
CFDA 84.367	42,532				
CFDA 84.358	19,747				
CFDA 84.424	13,237				
CFDA 84.011	25,853				
	755,752				
ISD 2897 REDWOOD FALLS		Yes	Yes		
CFDA 10.553	123,606				
CFDA 10.555	276,296				
CFDA 10.559	19,758				
CFDA 10.565	39,863				
CFDA 84.010	265,950				
CFDA 84.173	1,341				
CFDA 84.010	181,464				
CFDA 84.060	63,152				
CFDA 84.367	42,964				
	1,014,394				
ISD 2905 TRI-CITY UNITED		Yes	Yes		
CFDA 10.553	72,453				
CFDA 10.556	2,406				
CFDA 10.559	38,230				
01211 10007	50,250				

Exhibit 4 (Continued)

Administering Agency		Audit	Crosscutting Findings		Grant noncompliance
Entity CFDA Number		Report Acceptable	Non- federal	Federal	and/or internal control finding
CFDA 84.010	255,031				
CFDA 84.367	67,099				
CFDA 84.365	22,254				
CFDA 84.181	18,469				
CFDA 84.027	377,940				
CFDA 84.173	22,636				
CFDA 10.555	465,259 1,341,777				
ITASCA AREA SCHOOLS COLLABORA		Yes	Yes		
CFDA 10.558	83,586	1 40	1 00		
CFDA 84.048	82,117				
CFDA 84.027	879,684				
CFDA 84.173	32,496				
CFDA 84.181	21,946				
- -	1,099,829				
KOOTASCA COMM ACTION INC		Yes			
CFDA 10.558	96,925				
LAKES & PINES COMM ACT COUNCIL	ı	Yes	Yes		
CFDA 10.558	10,153				
LAKES COUNTRY SERVICE COOPERA	TIVE	Yes	Yes		
CFDA 84.181	72,933				
CFDA 84.173	48,727				
CFDA 84.027	256,317				
CFDA 84.048	203,448				
CFDA 84.010	482,229				
CFDA 84.367	123,079				
CFDA 93.757	10,320				
=	1,197,053				
MAHUBE-OTWA COMMUNITY ACTIO	N PRT	Yes	Yes		
CFDA 10.558	158,452				
MEEKER-WRIGHT SPECIAL ED COOP		Yes	Yes		
CFDA 84.027	2,113,464				
CFDA 84.173	91,366				
CFDA 84.181	52,771				
- -	2,257,601				
METRO EDUCATIONAL SERVICE COO		Yes	Yes	Yes	
CFDA 84.181	764,853				

Exhibit 4 (Continued)

Administering Agency		Audit	Crosscutting Findings		Grant noncompliance	
Entity CFDA Number	Total	Report Acceptable	Non- federal	Federal	and/or internal control finding	
CFDA 84.027	1,693,911					
CFDA 84.173	416,707					
CFDA 84.326	219,121					
_	3,094,592					
MIDWEST SPECIAL ED COOP		Yes	Yes			
CFDA 84.027	715,067					
CFDA 84.173	25,736					
CFDA 84.181	12,848					
_	753,651					
MINNESOTA MATH AND SCIENCE ACA	ADEM	Yes	Yes	Yes	Yes	
CFDA 10.553	165,448	1 03	1 03	1 03	1 03	
CFDA 10.555	258,405					
CFDA 84.027	92,823					
CFDA 84.367	24,385					
CFDA 84.365	37,428					
CFDA 84.010	187,714					
	766,203					
= MN - OFFICE OF HIGHER EDUCATION		Yes				
CFDA 84.372	205,017	1 05				
=	203,017					
MN TRANSITIONS CHARTER SCHOOL		Yes	Yes			
CFDA 10.553	180,070					
CFDA 10.555	338,908					
CFDA 84.010	780,682					
CFDA 84.027	816,364					
CFDA 84.367	70,778					
CFDA 84.365	62,492					
_	2,249,294					
MN VALLEY ACTION COUNCIL INC		Yes				
CFDA 10.558	153,242					
=						
MN VALLEY EDUCATION DISTRICT		Yes	Yes			
CFDA 84.027	1,289,892					
CFDA 84.173	44,515					
CFDA 84.181	46,693					
	1,381,100					
NAYTAHWAUSH COMMUNITY SCHOO	DL	Yes	Yes			
CFDA 10.553	23,415					
CFDA 10.559	6,677					
CFDA 10.555	54,846					

Exhibit 4 (Continued)

Administering Agency		Audit		cutting lings	Grant noncompliance
Entity CFDA Number	Total	Report Acceptable	Non- federal	Federal	and/or internal control finding
CFDA 10.582	5,022				
CFDA 84.010	50,401				
CFDA 84.367	4,820				
CFDA 84.027	20,486				
CFDA 84.173	1,044				
	166,711				
NEW MILLENNIUM ACADEMY		Yes	Yes		
CFDA 10.558	32,248				
CFDA 10.553	127,463				
CFDA 10.555	519,631				
CFDA 84.010	196,542				
CFDA 84.027	33,874				
CFDA 84.367	34,132				
CFDA 84.365	63,473				
	1,007,363				
NEXUS		Yes	Yes		
CFDA 10.553	107,443				
CFDA 10.555	189,398				
CFDA 84.013	176,766				
	473,607				
NOBLE ACADEMY		Yes	Yes	Yes	
CFDA 10.553	159,669				
CFDA 10.555	364,979				
CFDA 84.010	218,400				
CFDA 84.027	61,634				
CFDA 84.367	23,001				
CFDA 84.365	61,644				
CFDA 84.282	200,000				
	1,089,327				
NORTHLAND LEARNING CTR, VIRG	INIA	Yes	Yes		
CFDA 10.553	14,727				
CFDA 10.555	31,630				
CFDA 84.027	2,313,016				
CFDA 84.173	131,144				
CFDA 84.181	142,784				
	2,633,301				
NORTHWEST COMMUNITY ACTION	INC	Yes			
CFDA 10.558	77,004				

Exhibit 4 (Continued)

Administering Agency	Audit _		Crosscutting Findings		Grant noncompliance	
Entity CFDA Number	Total	Report Acceptable	Non- federal	Federal	and/or internal control finding	
NORTHWEST SERVICE COOPERATIVI	3	Yes	Yes			
CFDA 84.010	982,467					
CFDA 84.002	65,973 1,048,440					
OLMSTED COUNTY		Yes				
CFDA 10.553	3,964					
CFDA 10.555	8,761 12,725					
PACER CENTER, INC		Yes				
CFDA 84.027	550,000					
CFDA 84.323	70,875					
CFDA 84.181	85,809					
	706,684					
PACT FOR FAMILIES COLLABORATIV	/E	Yes	Yes			
CFDA 84.287		res	r es			
CFDA 84.287	707,622					
PARENTS IN COMMUNITY ACTION IN	IC	Yes				
CFDA 10.558	1,291,774					
PARTNERS IN NUTRITION		Yes	Yes	Yes	Yes	
CFDA 10.558	814,141					
PAUL BUNYAN EDUCATION COOP		Yes				
CFDA 84.027	2,449,615					
CFDA 84.173	112,439					
CFDA 84.181	53,805					
	2,615,859					
PERSPECTIVES INC		Yes	Yes			
CFDA 84.287	87,749	1 03	1 03			
CFDA 10.558	27,439					
	115,188					
PRAIRIE FIVE COMM ACT CNL		Yes				
CFDA 10.558	17,752	103				
10.550	17,732					
PRAIRIE SEEDS ACADEMY		Yes	Yes			
CFDA 10.553	91,499					
CFDA 10.555	306,431					
	280,691					
CFDA 84.010	200,091					

Exhibit 4 (Continued)

Administering Agency		Audit	Crosscutting Findings		Grant noncompliance
Entity CFDA Number	Total	Report Acceptable	Non- federal	Federal	and/or internal control finding
CFDA 84.367	44,646				
CFDA 84.365	45,832 910,678				
PROJECT FOR PRIDE IN LIVING		Yes			
CFDA 10.555	21,269				
CFDA 84.377	16,020 37,289				
RAMSEY COUNTY		Yes	Yes		
CFDA 10.553	30,452				
CFDA 10.555	57,929 88,381				
RESOURCE TRAINING AND SOLUTION	ONS	Yes	Yes		
CFDA 84.010	1,199,633	1 00	100		
RIVER BEND EDUCATION DISTRICT		Yes	Yes		
CFDA 84.027	1,594,321				
CFDA 84.173	71,106				
CFDA 84.181	50,156				
	1,715,583				
RUM RIVER SPECIAL EDUCATION C	OOP	Yes			
CFDA 84.027	2,796,459				
CFDA 84.173	71,339				
CFDA 84.181	103,381				
	2,971,179				
SALVATION ARMY		Yes			
CFDA 10.558	59,011				
CFDA 10.559	11,583				
	70,594				
SCOTT CARVER DAKOTA CAP AGEN	JCY INC	Yes	Yes		
CFDA 10.558	140,237	1 03	1 03		
0.2.1 10000	=======================================				
SCOTT COUNTY		Yes			
CFDA 10.553	7,491				
CFDA 10.555	12,929				
	20,420				
SEMCAC INC		Yes			
CFDA 10.558	95,959				

Exhibit 4 (Continued)

Administering Agency		Audit	Crosscutting Findings		Grant noncompliance	
Entity CFDA Number	Total	Report Acceptable	Non- federal	Federal	and/or internal control finding	
CFDA 93.600	2,253,551					
=	2,349,510					
SHERBURNE/NORTHERN WRIGHT SPI	EC ED	Yes				
CFDA 84.027	2,731,287					
CFDA 84.173	65,640					
CFDA 84.181	60,589					
	2,857,516					
SOJOURNER TRUTH ACADEMY		Yes				
CFDA 10.555	213,559	1 65				
CFDA 10.553	110,622					
CFDA 10.582	19,013					
CFDA 84.010	159,574					
CFDA 84.027	77,391					
CFDA 84.374	252,682					
CFDA 84.367	17,477					
-	850,318					
SOUTHEAST SERVICE COOPERATIVE		Yes				
CFDA 84.010	1,178,185	105				
=						
SOUTHERN MINNESOTA INITIATIVE I	FOUND	Yes				
CFDA 94.006	216,379					
=						
SOUTHERN PLAINS ED COOP		Yes	Yes			
CFDA 10.553	6,585					
CFDA 10.555	16,554					
CFDA 84.027	1,150,478					
CFDA 84.173	53,712					
CFDA 84.181	17,543					
_	1,244,872					
SOUTHWEST MN OPPORTUNITY COU	NCIL	Yes				
CFDA 10.558	39,811					
=	<u>·</u>					
SSD 1 MINNEAPOLIS		Yes	Yes			
CFDA 10.553	4,163,678					
CFDA 10.555	12,180,226					
CFDA 10.559	899,052					
CFDA 10.558	1,303,594					
CFDA 10.582	639,748					
CFDA 84.002	570,615					
	- , 0,010					

Exhibit 4 (Continued)

Administering Agency	Total	Audit	Crosscutting Findings		Grant noncompliance
Entity CFDA Number		Report Acceptable	Non- federal	Federal	and/or internal
CFDA 84.013	145,900				
CFDA 84.027	7,698,181				
CFDA 84.173	249,814				
CFDA 84.181	389,208				
CFDA 84.048	547,150				
CFDA 84.196	125,789				
CFDA 84.287	484,953				
CFDA 84.323	227,504				
CFDA 84.365	1,028,033				
CFDA 84.367	3,370,338				
CFDA 84.377	2,878,438				
CFDA 84.424	1,228				
=	60,735,510				
SSD 6 SOUTH ST PAUL		Yes	Yes		
CFDA 84.027	673,576				
CFDA 84.173	21,127				
CFDA 84.181	20,878				
CFDA 84.010	502,492				
CFDA 84.367	91,925				
CFDA 84.365	18,807				
CFDA 84.002	13,905				
CFDA 10.553	302,227				
CFDA 10.555	929,329				
CFDA 10.559	68,370				
=	2,642,636				
ST CROIX RIVER EDUCATION DISTRIC CFDA 84.027		Yes	Yes		
CFDA 84.027 CFDA 84.173	1,606,631				
CFDA 84.173 CFDA 84.181	39,338				
	65,611				
CFDA 84.048	62,660 1,774,240				
=	1,774,240				
ST OLAF COLLEGE	4.051	Yes			
CFDA 10.559 =	4,871				
STEARNS-BENTON EMPLOYMENT TR	NG CN	Yes			
CFDA 10.559	10,484				
CFDA 84.126	89,277				
=	99,761				
SW & WEST CENTRAL SERVICE COOP		Yes	Yes		
CFDA 84.007	8,600,432				
CFDA 84.181	169,114				

Exhibit 4 (Continued)

CFDA Number Total Acceptable federal Federal CFDA 84.367 124,451 CFDA 84.173 288,411 CFDA 84.010 393,823 CFDA 84.048 426,511 10,002,742 Yes Yes Yes Yes CFDA 10.559 8,623 THREE RIVERS COMMUNITY ACTION, INC Yes Yes	Grant noncompliance and/or internal control finding
CFDA 84.173	
CFDA 84.173 288,411 CFDA 84.010 393,823 CFDA 84.048 426,511 10,002,742 Yes SWIFT COUNTY Yes CFDA 10.559 8,623 THREE RIVERS COMMUNITY ACTION, INC Yes CFDA 10.558 96,994 TRAVERSE COUNTY Yes CFDA 84.287 404,924 TRI-VALLEY OPPORTUNITY COUNCIL INC Yes CFDA 10.558 244,600	
CFDA 84.010 393,823 CFDA 84.048 426,511 10,002,742 Yes Yes SWIFT COUNTY Yes Yes CFDA 10.559 8,623 THREE RIVERS COMMUNITY ACTION, INC Yes Yes CFDA 10.558 96,994 TRAVERSE COUNTY Yes Yes CFDA 84.287 404,924 TRI-VALLEY OPPORTUNITY COUNCIL INC Yes CFDA 10.558 244,600	
10,002,742 Yes Yes Yes Yes CFDA 10.559 8,623	
SWIFT COUNTY Yes Yes CFDA 10.559 8,623 THREE RIVERS COMMUNITY ACTION, INC Yes Yes CFDA 10.558 96,994 TRAVERSE COUNTY Yes Yes CFDA 84.287 404,924 TRI-VALLEY OPPORTUNITY COUNCIL INC Yes CFDA 10.558 244,600	
CFDA 10.559 8,623 THREE RIVERS COMMUNITY ACTION, INC Yes Yes CFDA 10.558 96,994 TRAVERSE COUNTY Yes Yes CFDA 84.287 404,924 TRI-VALLEY OPPORTUNITY COUNCIL INC Yes CFDA 10.558 244,600	
THREE RIVERS COMMUNITY ACTION, INC CFDA 10.558 96,994 TRAVERSE COUNTY CFDA 84.287 TRI-VALLEY OPPORTUNITY COUNCIL INC CFDA 10.558 244,600	
CFDA 10.558 96,994 TRAVERSE COUNTY Yes Yes CFDA 84.287 404,924 TRI-VALLEY OPPORTUNITY COUNCIL INC CFDA 10.558 244,600	
TRAVERSE COUNTY CFDA 84.287 TRI-VALLEY OPPORTUNITY COUNCIL INC CFDA 10.558 Yes Yes Yes Yes Yes Yes	
CFDA 84.287 <u>404,924</u> TRI-VALLEY OPPORTUNITY COUNCIL INC Yes CFDA 10.558 244,600	
CFDA 84.287 <u>404,924</u> TRI-VALLEY OPPORTUNITY COUNCIL INC Yes CFDA 10.558 244,600	
CFDA 10.558 244,600	
•	
OTT 1 40 FF0	
CFDA 10.559 247,366	
CFDA 84.011 955,330	
<u>1,447,296</u>	
TWIN CITIES INTERNATIONAL ELEMENTAR Yes	
CFDA 10.553 170,412	
CFDA 10.555 308,637	
CFDA 84.010 263,772	
CFDA 84.027 91,407	
CFDA 84.365 59,442	
CFDA 84.36736,018	
929,688	
UNITED COMMUNITY ACTION PARTNERSHI Yes Yes	
CFDA 10.558 192,019	
UNIVERSITY OF MINNESOTA Yes	
CFDA 84.173 163,455	
CFDA 84.368 414,043	
CFDA 84.366 511,425	
CFDA 84.181 71,167	
CFDA 45.310 1,260,000	
<u>2,420,090</u>	

Exhibit 4 (Continued)

Administering Agency	Audi		Crosscutting Findings		Grant noncompliance	
Entity CFDA Number	Total	Report Acceptable	Non- federal	Federal	and/or internal control finding	
VOLUNTEERS OF AMERICA SERVING	G MINN	Yes	Yes			
CFDA 10.555	167,278					
West Central Education District		Yes	Yes			
CFDA 84.027	1,096,367					
CFDA 84.173	43,838					
CFDA 84.181	16,073					
WEST SENTERAL AND COMMUNITIES	1,156,278	37				
WEST CENTRAL MN COMMUNITIES		Yes				
CFDA 10.558	29,639					
WRIGHT COUNTY COMMUNITY ACT	TION	Yes				
CFDA 10.558	133,625					
YMCA OF THE GREATER TWIN CITIE	7 9	Yes				
CFDA 10.558	303,393	105				
CFDA 10.556	5,222					
CFDA 84.287	921,858					
CI DA 04.207	1,230,473					
YOUTHPRISE		Yes				
CFDA 10.558	252,241					
CFDA 10.559	227,105					
	479,346					
ZUMBRO EDUCATION DISTRICT		Yes	Yes			
CFDA 84.027	2,043,375					
CFDA 84.173	119,167					
CFDA 84.181	168,157					
CFDA 84.424	18,100					
CFDA 84.365	764					
	2,349,563					
MN - DEPARTMENT OF EMPLOYMENT A						
AMHERST H. WILDER FOUNDATION		Yes	Yes			
CFDA 17.268	2,829					
ANOKA COUNTY		Yes	Yes			
CFDA 17.207	124,303					
CFDA 17.235	145,537					
CFDA 17.277	259,472					
CFDA 17.258	252,420					
	,					

Exhibit 4 (Continued)

Administering Agency	Total	Audit	Crosscutting Findings		Grant noncompliance
Entity CFDA Number		Report Acceptable	Non- federal	Federal	and/or internal control finding
CFDA 17.259	302,379				
CFDA 17.278	368,496				
CFDA 84.126	119,109				
CFDA 93.558	20,215				
CFDA 96.001	69				
	1,592,000				
ARROWHEAD ECON OPPORTUNITY	AGCY	Yes			
CFDA 17.235	439,505				
AVIVO AND SUBSIDIARY FKA RESO	URCE, I	Yes			
CFDA 17.278	79,932				
BLUE EARTH COUNTY		Yes	Yes		
CFDA 84.126	198				
CARLTON COUNTY		Yes	Yes		
CFDA 84.126	10,077				
CARVER COUNTY		Yes	Yes		
CFDA 84.126	105				
CENTRACARE HLTH SYS/ST CLOUD	HOSPIT	Yes			
CFDA 17.268	20,253	1 05			
CENTRAL MN JOBS AND TRAINING		Yes			
CFDA 17.258	668,357	1 03			
CFDA 17.278	545,140				
CFDA 17.259	665,382				
CFDA 17.207	281,916				
CFDA 17.277	199,216				
	2,360,011				
CITY OF BRAINERD		Yes			
CFDA 14.228	324,167	200			
CITY OF CROOKSTON		Yes	Yes		
CFDA 14.228	38,469				

Exhibit 4 (Continued)

Administering Agency		Audit	Crosscutting Findings		Grant noncompliance
Entity CFDA Number	<u>Total</u>	Report Acceptable	Non- federal	Federal	and/or internal
CITY OF DULUTH		Yes	Yes		
CFDA 17.235	100,365				
CFDA 17.267	9,179				
CFDA 17.277	41,861				
CFDA 17.258	181,032				
CFDA 17.259	298,278				
CFDA 17.278	73,700				
CFDA 66.458	122,314				
CFDA 84.126	7,717				
	834,446				
CITY OF FAIRMONT		Yes			
CFDA 14.228	31,253	1 03			
015/11/220					
CITY OF GROVE CITY		Yes	Yes		
CFDA 14.228	600,000	105	1 03		
CIBIL THESE					
CITY OF KELLIHER		Yes	Yes	Yes	
CFDA 14.228	297,720	1 20	100	1 45	
CITY OF MANKATO		Yes			
CFDA 14.228	263,439	1 20			
CITY OF MINNEAPOLIS		Yes	Yes		
CFDA 17.258	739,177				
CFDA 17.259	1,140,269				
CFDA 17.278	368,089				
CFDA 17.277	90,055				
CFDA 93.558	150,989				
	2,488,579				
CITY OF MORA		Yes			
CFDA 14.228	380,540				
CITY OF OSAKIS		Yes	Yes		
CFDA 14.228	268,629				
CITY OF REDWOOD FALLS		Yes			
CFDA 14.228	593,331				

Exhibit 4 (Continued)

Administering Agency		Audit		cutting lings	Grant noncompliance
Entity CFDA Number	Total	Report Acceptable	Non- federal	Federal	and/or internal
CITY OF TRACY		Yes	Yes		
CFDA 14.228	369,370				
CITY OF WINONA		Yes			
CFDA 14.228	180,286				
COOK COUNTY		Yes	Yes		
CFDA 14.228	106,780				
DAKOTA COUNTY		Yes	Yes		
CFDA 17.258	274,906				
CFDA 17.259	299,779				
CFDA 17.278	390,514				
	965,199				
FREEBORN COUNTY		Yes	Yes		
CFDA 84.126	175				
GOODWILL INDUSTRIES/EASTER SEA	ALS	Yes			
CFDA 10.561	215,428				
HENNEPIN COUNTY		Yes	Yes		Yes
CFDA 17.258	392,749				
CFDA 17.259	474,602				
CFDA 17.278	484,081 1,351,432				
HIRED		Yes			
CFDA 17.278	30,000				
INTER-COUNTY COMMUNITY COUNC	CIL	Yes			
CFDA 17.259	143,952				
CFDA 17.258	195,686				
CFDA 17.278	33,614				
CFDA 17.235	72,323				
CFDA 93.558	53 445,628				
LAKE COUNTY		Yes	Yes		Yes
CFDA 14.228	95,637				

Exhibit 4 (Continued)

Administering Agency Audit Entity Report Non- CFDA Number Total Acceptable federal Federal control findi	nal
CFDA Number Total Receptable reactal reactal Control linds	
MEEKER COUNTY Yes Yes	
CFDA 96.001 1,114	
METRO CENTER FOR INDEPENDENT LIVING Yes Yes	
CFDA 84.169 40,205	
CFDA 93.369 911,181	
CFDA 93.432 127,291	
1,078,677	
MN VALLEY ACTION COUNCIL INC Yes	
CFDA 10.561 18,646	
CFDA 17.235 99,396	
118,042	
NE MN OFFICE OF JOB TRAINING Yes	
CFDA 17.258 653,862	
CFDA 17.259 675,799	
CFDA 17.278 327,600	
CFDA 84.126 94,266	
1,751,527	
PACER CENTER, INC Yes	
CFDA 84.126 111,017	
CFDA 17.207 108,914	
<u>219,931</u>	
RAMSEY COUNTY Yes Yes	
CFDA 17.258 486,521	
CFDA 17.259 552,034	
CFDA 17.278 128,931	
CFDA 17.277 234,967	
CFDA 93.558 47,000	
<u>1,449,453</u>	
REDWOOD FALLS HOUSING AND REDEVEL Yes Yes	
CFDA 14.228585,000	
RURAL MN CEP INC Yes	
CFDA 84.126 10,309	
CFDA 17.207 168,439	
CFDA 17.235 117,502	
CFDA 17.258 1,442,495	
CFDA 17.259 1,088,994	
CFDA 17.278 335,286	
CFDA 17.267 228,709	

Exhibit 4 (Continued)

Administering Agency				cutting lings	Grant noncompliance
Entity CFDA Number	Total	Report Acceptable	Non- federal	Federal	and/or internal control finding
CFDA 17.277	195,633				
CFDA 93.558	27,045				
=	3,614,412				
SCOTT COUNTY		Yes			
CFDA 17.235	29,806				
=					
SE MN CTR FOR INDEPENDENT LIVIN	[G	Yes	Yes		
CFDA 93.369	190,686				
CFDA 93.432	146,777				
-	337,463				
SE MN MULTI COUNTY HRA		Yes			
CFDA 14.228	532,401	1 03			
=					
CECOND HADVECT HEADTLAND		37			
SECOND HARVEST HEARTLAND CFDA 10.580	311,042	Yes			
CFDA 10.380	311,042				
SEMCAC INC		Yes			
CFDA 14.228	35,989				
=					
SOUTHWEST MN OPPORTUNITY COU	NCIL	Yes			
CFDA 17.235	227,843				
=					
STEARNS-BENTON EMPLOYMENT TR	NG CN	Yes			
CFDA 17.258	231,918	1 68			
CFDA 17.259	266,845				
CFDA 17.278	161,745				
CFDA 17.277	267,769				
	928,277				
STEVENS COUNTY ECONOMIC IMPRO		Yes	Yes		
CFDA 14.228	472,946	1 68	1 68		
=	172,510				
TWIN CITY TREE TRUST		Yes			
CFDA 93.558	72,935				
=					
UNITED COMMUNITY ACTION PARTN	NERSHI	Yes	Yes		
CFDA 14.228	842,449	100	105		
=======================================	= .=,>				

Exhibit 4 (Continued)

Administering Agency	9 9 •			cutting lings	Grant noncompliance
Entity CFDA Number	Total	Report	Non- federal	Federal	and/or internal control finding
UNIVERSITY OF MINNESOTA		Yes			
CFDA 59.037	623,995				
WASHINGTON COUNTY		Yes	Yes		
CFDA 17.235	52,748				
CFDA 17.258	149,231				
CFDA 17.259	116,767				
CFDA 17.277	145,853				
CFDA 17.278	112,665				
	577,264				
WINONA COUNTY		Yes	Yes		
CFDA 17.258	143				
CFDA 17.259	7,152				
CFDA 17.278	1,322				
CFDA 93.558	9,868				
	18,485				
WORKFORCE DEVELOPMENT, INC.		Yes			
CFDA 17.258	318,440				
CFDA 17.259	371,684				
CFDA 17.278	444,864				
CFDA 17.277	24,542				
CFDA 84.126	83,859				
	1,243,389				
MN - DEPARTMENT OF HEALTH					
ALLINA HEALTH SYSTEM		Yes	Yes		
CFDA 93.624	85,831				
AMHERST H. WILDER FOUNDATION		Yes	Yes		
CFDA 93.624	11,185	1 00	1 40		
CFDA 93.788	16,851				
CI DI 75.700	28,036				
ANOKA COUNTY		Yes	Yes		
CFDA 10.557	1,027,931				
CFDA 93.069	250,337				
CFDA 93.251	1,650				
CFDA 93.268	2,150				
CFDA 93.314	2,025				
CFDA 93.505	77,477				
CFDA 93.539	13,600				
CFDA 93.558	315,522				
21211 70.000	212,222				

Exhibit 4 (Continued)

Administering Agency		Audit	Crosscutting Findings		Findings		Grant noncompliance
Entity CFDA Number	Total	Report Acceptable	Non- federal	Federal	and/or internal control finding		
CFDA 93.870	358,089						
CFDA 93.994	267,326 2,316,107						
ARROWHEAD REG DEVELOP COMM		Yes					
CFDA 93.757	19,104						
BENTON COUNTY		Yes	Yes				
CFDA 10.557	246,805						
CFDA 84.181	1,933						
CFDA 93.069	43,725						
CFDA 93.314	75						
CFDA 93.539	850						
CFDA 93.558	34,617						
CFDA 93.994	37,903						
	365,908						
BLUE EARTH COUNTY		Yes	Yes				
CFDA 10.557	267,248						
CFDA 93.069	80,503						
CFDA 93.184	34,726						
CFDA 93.251	300						
CFDA 93.268	10,774						
CFDA 93.314	225						
CFDA 93.539	37,001						
CFDA 93.558	76,835						
CFDA 93.733	5,979						
CFDA 93.778	5,980						
CFDA 93.994	59,767						
	579,338						
CARLTON COOK LAKE ST LOUIS CO I	HL BD	Yes	Yes				
CFDA 10.557	948,838						
CFDA 84.181	7,732						
CFDA 93.069	161,728						
CFDA 93.070	18,759						
CFDA 93.251	825						
CFDA 93.268	1,200						
CFDA 93.314	900						
CFDA 93.505	201,837						
CFDA 93.558	505,703						
CFDA 93.757	840,600						
	226002						
CFDA 93.994	336,903						

Exhibit 4 (Continued)

Administering Agency				cutting dings	Grant noncompliance
Entity CFDA Number	Total	Report Acceptable	Non- federal	Federal	and/or internal control finding
CARVER COUNTY		Yes	Yes		
CFDA 84.181	1,933				
CFDA 93.069	99,573				
CFDA 93.251	375				
CFDA 93.268	1,600				
CFDA 93.314	300				
CFDA 93.539	1,225				
CFDA 93.558	36,968				
CFDA 93.994	49,378				
	191,352				
CASS COUNTY		Yes	Yes		
CFDA 10.557	193,413				
CFDA 84.181	2,416				
CFDA 93.069	19,578				
CFDA 93.251	675				
CFDA 93.505	38,214				
CFDA 93.558	84,933				
CFDA 93.870	42,321				
CFDA 93.994	28,280				
	409,830				
CENTRACARE HLTH SYS/ST CLOUD	HOSPIT	Yes			
CFDA 93.889	504,395				
CFDA 93.817	96,028				
CFDA 93.236	14,825				
CFDA 93.110	47,127				
CFDA 93.301	44,927				
	707,302				
CHANNEL ONE INC		Yes			
CFDA 10.565	388,522				
CHILDREN'S HEALTH CARE		Yes			
CFDA 93.940	23,535				
CFDA 93.994	35,733				
	59,268				
CHISAGO COUNTY		Yes	Yes		
CFDA 10.557	175,679				
CFDA 84.181	1,450				
CFDA 93.069	65,799				
CFDA 93.251	75				
CFDA 93.314	300				
CFDA 93.558	46,683				

Exhibit 4 (Continued)

Administering Agency		Audit	Crosscutting Findings		Grant noncompliance
Entity CFDA Number	Total	Report Acceptable	Non- federal	Federal	and/or internal control finding
CFDA 93.994	39,261 329,247				
CITY OF BLOOMINGTON	=======================================	Yes	Yes		
CFDA 93.069	86,491	105	103		
CFDA 93.505	197,332				
CFDA 93.870	50,889				
CFDA 93.994	150,404				
CFDA 93.558	163,914				
CFDA 93.538 CFDA 93.539	6,150				
CFDA 93.251	2,925				
CFDA 93.314	450				
CFDA 93.898	79,465				
CFDA 93.898 CFDA 84.181	1,933				
CFDA 84.181 CFDA 10.557	2,484,494				
CFDA 10.557 CFDA 10.572	1,199				
CFDA 10.572	3,225,646				
	3,225,646				
CITY OF MINNEAPOLIS		Yes	Yes		
CFDA 93.069	305,723				
CFDA 93.500	34,745				
CFDA 93.505	315,099				
CFDA 93.870	388,509				
CFDA 93.558	1,105,781				
CFDA 93.753	15,000				
CFDA 93.757	830,734				
CFDA 93.994	821,359				
	3,816,950				
CITY OF RICHFIELD		Yes			
CFDA 93.069	56,830				
		3 7	3 .7		
COMMUNITY HEALTH SERVICES, IN		Yes	Yes		
CFDA 93.800	28,949				
COMUNIDADES LATINAS UIDAS EN	SERVIC	Yes			
CFDA 93.558	269,481				
COOK COUNTY		Yes	Yes		
	4.0.50				
CFDA 66.472	4,250				
CFDA 66.472 CROW WING COUNTY	4,250	Yes	Yes		

Exhibit 4 (Continued)

Administering Agency	Agency Audit		Agency A			cutting lings	Grant noncompliance
Entity CFDA Number	Total	Report Acceptable	Non- federal	Federal	and/or internal control finding		
CFDA 93.069	60,975						
CFDA 93.251	1,325						
CFDA 93.314	225						
CFDA 93.558	77,917						
CFDA 93.994	65,176 474,552						
DAKOTA COUNTY		Yes	Yes				
CFDA 10.557	1,090,489						
CFDA 93.069	308,364						
CFDA 93.251	4,475						
CFDA 93.268	800						
CFDA 93.314	1,650						
CFDA 93.505	427,222						
CFDA 93.539	14,675						
CFDA 93.558	325,356						
CFDA 93.994	281,413						
CI DA 75.774	2,454,444						
DES MOINES VALLEY HEALTH & HU		Yes	Yes				
CFDA 10.557	99,237						
CFDA 84.181	2,900						
CFDA 93.069	47,344						
CFDA 93.268	3,250						
CFDA 93.624	197,694						
CFDA 93.757	478,086						
CFDA 93.994	34,259						
	862,770						
DODGE COUNTY		Yes	Yes				
CFDA 10.557	86,937						
CFDA 84.181	1,450						
CFDA 93.069	30,186						
CFDA 93.251	1,125						
CFDA 93.558	2,726						
CFDA 93.994	18,409						
	140,833						
ESSENTIA HEALTH		Yes					
CFDA 93.251	1,000	103					
CFDA 93.231 CFDA 93.301	54,702						
CFDA 93.501 CFDA 93.624	35,596						
CFDA 93.810	10,280						
C1D11 73.010	101,578						

Exhibit 4 (Continued)

Administering Agency		Audit		cutting lings	Grant noncompliance
Entity CFDA Number	<u>Total</u>	Report Acceptable	Non- federal	Federal	and/or internal control finding
EVERGREEN YOUTH & FAMILY SER	VICE, IN	Yes			
CFDA 93.092	61,682				
FAIRVIEW HEALTH SERVICES		Yes			Yes
CFDA 93.817	619,024				
CFDA 93.810	8,000				
	627,024				
FILLMORE COUNTY		Yes	Yes		
CFDA 93.268	1,200				
ERFERORN COLINTY		V	37		
FREEBORN COUNTY	260 621	Yes	Yes		
CFDA 10.557	268,631				
CFDA 93.069	38,337				
CFDA 93.251	450				
CFDA 93.283	225				
CFDA 93.558	16,948				
CFDA 93.994	38,289				
	362,880				
GOODHUE COUNTY		Yes	Yes		
CFDA 10.557	184,729				
CFDA 84.181	1,450				
CFDA 93.069	32,162				
CFDA 93.268	2,800				
CFDA 93.558	36,324				
CFDA 93.994	30,788				
	288,253				
GOVT DEPT OF THE FOND DU LAC E	BAND OF	Yes			
CFDA 10.557	65,982				
GRAND PORTAGE RESERVATION TF	RIBAL C	Yes	Yes		
CFDA 93.069	4,877				
CFDA 93.588	30,371				
CFDA 10.557	7,595				
	42,843				
HEALTH PARTNERS INSTITUTE		Yes			
CFDA 93.393	4,485				
CFDA 93.757	136,352				
CFDA 93.283	114,226				

Exhibit 4 (Continued)

Administering Agency		Audit		cutting lings	Grant noncompliance
Entity CFDA Number Total	Report Acceptable	Non- federal	Federal	and/or internal control finding	
CFDA 66.469	222,314				
	477,377				
HENNEPIN COUNTY		Yes	Yes		
CFDA 10.557	4,507,717				
CFDA 93.069	454,514				
CFDA 93.110	20,000				
CFDA 93.116	20,000				
CFDA 93.251	21,287				
CFDA 93.235	222,398				
CFDA 93.268	342,807				
CFDA 93.314	18,538				
CFDA 93.624	27,456				
CFDA 93.817	55,489				
CFDA 93.889	907,233				
CFDA 93.898	108,440				
CFDA 93.940	541,933				
CFDA 93.977	33,759				
CFDA 93.994	592,765				
CFDA 93.505	115,527				
CFDA 93.870	250,096				
CFDA 93.558	1,256,974				
	9,496,933				
HORIZON PUBLIC HEALTH		Yes	Yes		
CFDA 10.557	296,955				
CFDA 84.181	9,665				
CFDA 93.069	95,039				
CFDA 93.110	20,000				
CFDA 93.251	300				
CFDA 93.268	800				
CFDA 93.314	600				
CFDA 93.539	1,600				
CFDA 93.558	134,208				
CFDA 93.994	85,915				
	645,082				
HOUSTON COUNTY		Yes	Yes		
CFDA 10.557	108,720				
CFDA 84.181	1,933				
CFDA 93.069	12,386				
CFDA 93.251	863				
CFDA 93.268	863				

Exhibit 4 (Continued)

Administering Agency	gency			cutting lings	Grant noncompliance
Entity CFDA Number	Total	Report Acceptable	Non- federal	Federal	and/or internal control finding
CFDA 93.994	23,478 181,534				
HUMAN SERV OF FARIBAULT & MAF	RTIN C	Yes	Yes		
CFDA 10.557	156,813				
CFDA 93.069	38,064				
CFDA 93.251	225				
CFDA 93.268	1,200				
CFDA 93.314	300				
CFDA 93.505	85,869				
CFDA 93.539	2,400				
CFDA 93.558	51,666				
CFDA 93.870	81,500				
CFDA 93.994	46,110				
	464,147				
INDIGENOUS PEOPLES TASK FORCE		Yes	Yes	Yes	
CFDA 93.558	103,349	1 03	1 03	1 03	
CI DI 75.550					
ISANTI COUNTY		Yes	Yes		
CFDA 10.557	158,916	1 03	1 03		
CFDA 84.181	2,416				
CFDA 93.069	47,721				
CFDA 93.314	150				
CFDA 93.558	68,046				
CFDA 93.994	50,001				
CrDA 93.994	327,250				
700 0 2 00 DAY AND					
ISD 0709 DULUTH	927	Yes			
CFDA 93.070	827				
CFDA 93.640	218				
	1,045				
KANABEC COUNTY		Yes	Yes		
CFDA 10.557	95,194				
CFDA 84.181	1,933				
CFDA 93.069	21,196				
CFDA 93.251	450				
CFDA 93.268	400				
CFDA 93.558	16,702				
CFDA 93.994	21,857				
CFDA 93.505	289,107				
	446,839				

Exhibit 4 (Continued)

Administering Agency		Audit		cutting lings	Grant noncompliance
Entity CFDA Number	Total	Report Acceptable	Non- federal	Federal	and/or internal control finding
KANDIYOHI-RENVILLE COMMUNITY	HEAL	Yes			Yes
CFDA 10.557	486,560				
CFDA 84.181	3,866				
CFDA 93.069	74,566				
CFDA 93.251	1,350				
CFDA 93.268	4,150				
CFDA 93.314	750				
CFDA 93.500	19,626				
CFDA 93.505	165,533				
CFDA 93.539	3,750				
CFDA 93.558	82,225				
CFDA 93.994	78,750				
	921,126				
LAKES & PINES COMM ACT COUNCII		Yes	Yes		
CFDA 93.569	387,560	1 03	1 05		
CLDA 75.507					
LEECH LAKE TRIBAL COLLEGE, INC.		Yes	Yes		
CFDA 93.500	12,527				
LUTHERAN SOCIAL SERVICE OF MN		Yes			
CFDA 93.558	140,958				
CFDA 93.624	393,027				
	533,985				
MAYO CLINIC		Yes			
CFDA 93.301	24,975				
CFDA 93.624	68,102				
CFDA 93.817	192,840				
CFDA 93.889	293,558				
	579,475				
MEEKER COUNTY		Yes	Yes		
CFDA 93.301	8,325				
CFDA 93.898	157				
CFDA 93.919	1,726				
	10,208				
MEEKER-MCLEOD-SIBLEY CHS		Yes			
CFDA 10.557	441,656				
CFDA 84.181	5,799				
CFDA 93.069	63,978				
CFDA 93.268	4,000				
CFDA 93.314	500				

Exhibit 4 (Continued)

Administering Agency		Audit	Crosscutting Findings		Grant noncompliance
Entity CFDA Number	<u>Total</u>	Report Acceptable	Non- federal	Federal	and/or internal control finding
CFDA 93.558	117,505				
CFDA 93.994	82,180 715,618				
MILLE LACS COUNTY		Yes	Yes		
CFDA 10.557	95,638				
CFDA 93.069	37,842				
CFDA 93.251	975				
CFDA 93.314	150				
CFDA 93.505	109,445				
CFDA 93.558	57,408				
CFDA 93.994	7,779				
01211 70777	309,237				
MN COALITION AGAINST SEXUAL A	ASSAUL.	Yes		Yes	
CFDA 93.136	183,896	105		1 03	
MN RURAL WATER ASSOCIATION		Yes			
CFDA 66.468	673,917				
MORRISON COUNTY		Yes	Yes		
CFDA 10.557	186,175				
CFDA 84.181	2,416				
CFDA 93.069	24,697				
CFDA 93.251	225				
CFDA 93.505	5,886				
CFDA 93.539	400				
CFDA 93.558	52,996				
CFDA 93.936 CFDA 93.994	·				
CFDA 93.994	41,263 314,058				
MOWER COUNTY		Yes	Yes		
CFDA 10.557	228,521				
CFDA 84.181	1,933				
CFDA 93.069	34,432				
CFDA 93.251	1,225				
CFDA 93.505	127,396				
CFDA 93.539	500				
CFDA 93.558	74,786				
CFDA 93.994	43,950				
	512,743				
MPLS MEDICAL RESEARCH FOUNDA		Yes	Yes		

Exhibit 4 (Continued)

Administering Agency		Audit	Crosscutting Findings		Grant noncompliance	
Entity CFDA Number	Total	Report Acceptable	Non- federal	Federal	and/or internal control finding	
CFDA 93.917	146,791 183,297					
NATIONAL RURAL HEALTH RESOUR	CE CTR	Yes	Yes			
CFDA 93.241	89,405					
CFDA 93.624	11,988 101,393					
NEIGHBORHOOD HEALTHSOURCE		Yes				
CFDA 93.558	214,215					
CFDA 93.800	12,124 226,339					
NOBLES COUNTY		Yes	Yes			
CFDA 10.557	190,132					
CFDA 84.181	2,416					
CFDA 93.069	31,028					
CFDA 93.268	2,150					
CFDA 93.558	23,931					
CFDA 93.994	34,032 283,689					
NORTH COUNTY FOOD BANK, INC		Yes	Yes		Yes	
CFDA 10.565	507,427	1 65	1 68		1 68	
C12/1 10.303	=======================================					
OLMSTED COUNTY		Yes				
CFDA 10.557	749,503					
CFDA 84.181	1,933					
CFDA 93.069	120,053					
CFDA 93.251	1,600					
CFDA 93.268	8,050					
CFDA 93.314	75					
CFDA 93.558	151,440					
CFDA 93.558	1,597,396					
CFDA 93.994	130,987 2,761,037					
PACER CENTER, INC		Yes				
CFDA 93.110	22,915					
PARTNERSHIP 4 HEALTH COMMUNIT	ГҮ НЕА	Yes				
CFDA 10.557	771,520	1 00				
CFDA 84.181	7,732					
CFDA 93.069	141,962					
CFDA 95.009						

Exhibit 4 (Continued)

Administering Agency		Audit	Crosscutting Findings		Grant noncompliance	
Entity CFDA Number	<u>Total</u>	Report Acceptable	Non- federal	Federal	and/or internal control finding	
CFDA 93.505	126,968					
CFDA 93.539	10,750					
CFDA 93.558	256,316					
CFDA 93.624	185,416					
CFDA 93.757	591,710					
CFDA 93.994	198,910					
	2,292,109					
PINE COUNTY		Yes				
CFDA 10.557	153,325					
CFDA 84.181	1,450					
CFDA 93.069	43,933					
CFDA 93.251	375					
CFDA 93.505	85,014					
CFDA 93.539	1,600					
CFDA 93.558	47,945					
CFDA 93.994	37,216					
	370,858					
POLK NORMAN MAHNOMEN CHB		Yes				
CFDA 10.557	266,514					
CFDA 84.181	5,799					
CFDA 93.069	60,565					
CFDA 93.251	375					
CFDA 93.268	800					
CFDA 93.276	105,084					
CFDA 93.314	825					
CFDA 93.505	35,280					
CFDA 93.870	390,609					
CFDA 93.539	2,800					
CFDA 93.558	123,512					
CFDA 93.994	69,072 1,061,235					
RAMSEY COUNTY		Yes	Yes			
CFDA 10.557	3,123,597	1 05	1 03			
CFDA 93.069	353,417					
CFDA 93.225	224,310					
CFDA 93.223 CFDA 93.251	6,697					
CFDA 93.268	93,757					
CFDA 93.314	982					
CFDA 93.514 CFDA 93.505	342,451					
CFDA 93.539	8,550					
CFDA 93.559 CFDA 93.558	1,243,414					
CFDA 93.558 CFDA 93.753	15,000					
CI DA 73.133	13,000					

Exhibit 4 (Continued)

Administering Agency	Audit			cutting lings	Grant noncompliance	
Entity CFDA Number	Total	Report Acceptable	Non- federal	Federal	and/or internal control finding	
CFDA 93.870	1,179,100					
CFDA 93.919	2,199					
CFDA 93.940	87,346					
CFDA 93.994	860,374					
	7,541,194					
RICE COUNTY		Yes	Yes			
CFDA 10.557	345,078					
CFDA 84.181	1,933					
CFDA 93.069	52,224					
CFDA 93.251	600					
CFDA 93.314	375					
CFDA 93.539	1,200					
CFDA 93.558	78,063					
CFDA 93.994	55,592					
	535,065					
RIVER BEND EDUCATION DISTRICT		Yes	Yes			
CFDA 93.767	634					
ROSEAU COUNTY		Yes	Yes			
CFDA 93.268	800					
SCOTT CARVER DAKOTA CAP AGENO	CY INC	Yes	Yes		Yes	
CFDA 10.557	2,316,444					
SCOTT COUNTY		Yes				
CFDA 84.181	1,933					
CFDA 93.069	119,324					
CFDA 93.251	4,675					
CFDA 93.268	2,925					
CFDA 93.558	76,567					
CFDA 93.994	66,226 271,650					
SECOND HARVEST HEARTLAND	271,030	Yes				
CFDA 10.565	7,544,709					
CECOND HADVECT MODTH CENTRAL	EOOD	V	V			
SECOND HARVEST NORTH CENTRAL CFDA 10.565		Yes	Yes			
Cr <i>DA</i> 10.303	521,109					

Exhibit 4 (Continued)

Administering Agency		Audit Find						
Entity CFDA Number	Total	Report Acceptable	Non- federal	Federal	and/or internal control finding			
SECOND HARVEST NORTHERN LAI	KES FOO	Yes						
CFDA 10.565	622,639							
SHERBURNE COUNTY		Yes	Yes					
CFDA 10.557	357,837							
CFDA 84.181	2,417							
CFDA 93.069	68,648							
CFDA 93.251	1,350							
CFDA 93.314	375							
CFDA 93.539	3,250							
CFDA 93.558	71,509							
CFDA 93.994	52,945							
G12.11 /3.17/	558,331							
SOUTHERN PRAIRIE COMMUNITY		Yes	Yes		Yes			
CFDA 93.624	712,095							
SOUTHWEST HEALTH & HUMAN SI	ERVICES	Yes	Yes					
CFDA 10.557	579,278							
CFDA 84.181	11,598							
CFDA 93.069	112,532							
CFDA 93.251	900							
CFDA 93.268	1,596							
CFDA 93.283	225							
CFDA 93.558	120,984							
CFDA 93.994	102,974							
CI DA 75.774	930,087							
SOUTHWEST MN OPPORTUNITY CO	DUNCIL	Yes						
CFDA 93.558	183,588							
ST CATHERINE UNIVERSITY		Yes						
CFDA 93.500	18,677							
ST STEPHEN'S HUMAN SERVICES		Yes						
CFDA 93.558	56,055							
STEARNS COUNTY		Yes						
CFDA 10.557	791,332							
CFDA 93.069	99,403							
CFDA 93.251	2,775							
	*							

Exhibit 4 (Continued)

Administering Agency		Audit		cutting lings	Grant noncompliance
Entity CFDA Number	Total	Report Acceptable	Non- federal	Federal	and/or internal control finding
CFDA 93.505	172,160				
CFDA 93.539	58,403				
CFDA 93.558	205,817				
CFDA 93.733	8,871				
CFDA 93.778	20,749				
CFDA 93.870	455,133				
CFDA 93.994	134,602 1,951,095				
UNIVERSITY OF MINNESOTA		Yes			
CFDA 93.070	5,920				
CFDA 93.991	65,915				
CFDA 66.472	23,279				
CFDA 93.558	177,334				
CFDA 93.092	61,567				
CFDA 93.235	5,510				
CFDA 93.761	11,662				
CFDA 93.000	164,847				
CFDA 93.283	286,128				
CFDA 93.323	93,539				
CFDA 93.757	84,043				
CFDA 93.511	37,640				
CFDA 93.889	1,017,572				
WABASHA COUNTY		Yes			
CFDA 10.557	82,397				
CFDA 84.181	1,933				
CFDA 93.069	39,118				
CFDA 93.251	500				
CFDA 93.268	800				
CFDA 93.558	24,648				
CFDA 93.994	23,360				
	172,756				
WASECA COUNTY		Yes	Yes		
CFDA 10.557	252,023				
CFDA 84.181	3,866				
CFDA 93.069	66,944				
CFDA 93.251	750				
CFDA 93.314	75				
CFDA 93.539	400				
CFDA 93.558	70,616				

Exhibit 4 (Continued)

Administering Agency		Audit	Crosscutting Findings		Grant noncompliance	
Entity CFDA Number	Total	Report Acceptable	Non- federal	Federal	and/or internal	
CFDA 93.994	51,734					
	446,408					
WASHINGTON COUNTY		Yes	Yes			
CFDA 10.557	575,466					
CFDA 84.181	1,933					
CFDA 93.069	189,585					
CFDA 93.110	20,000					
CFDA 93.251	2,350					
CFDA 93.268	400					
CFDA 93.314	2,700					
CFDA 93.505	166,064					
CFDA 93.539	9,250					
CFDA 93.558	196,763					
CFDA 93.870	166,962					
CFDA 93.994	157,866					
G1211 75177 1	1,489,339					
WATONWAN COLDITY		3 7	3.7			
WATONWAN COUNTY	07.244	Yes	Yes			
CFDA 94 191	97,244					
CFDA 84.181	2,416					
CFDA 93.069	29,715					
CFDA 93.558	30,312					
CFDA 93.994	<u>17,444</u> 177,131					
WEST SIDE COMMUNITY HEALTH		Yes				
CFDA 93.898	90,103					
CFDA 93.558	216,846					
CFDA 93.875	589					
CFDA 93.235	37,838					
CFDA 93.977	14,218					
	359,594					
WINONA COUNTY		Yes	Yes			
CFDA 10.557	107,819					
CFDA 84.181	1,933					
CFDA 93.069	43,393					
CFDA 93.283	350					
CFDA 93.558	62,409					
CFDA 93.994	51,032					
5.2 757	266,936					
WRIGHT COUNTY		Yes	Yes			
CFDA 84.181	1,933					
CFDA 93.069	111,189					

Exhibit 4 (Continued)

Administering Agency	tering Agency Audit			cutting lings	Grant noncompliance
Entity		Report	Non-		and/or internal
CFDA Number	Total	Acceptable	federal	Federal	control finding
CFDA 93.251	1,125				
CFDA 93.314	300				
CFDA 93.539	3,525				
CFDA 93.558	115,108				
CFDA 93.994	103,887				
CIDA 75.774	337,067				
WRIGHT COUNTY COMMUNITY	ACTION	Yes			
CFDA 10.557	325,063				
	VII CEC				
MN - DEPARTMENT OF HUMAN SER 360 COMMUNITIES	EVICES	Yes			
CFDA 93.575	153,698	1 08			
CFDA 93.658	114,174				
CIDA 33.038	267,872				
AITKIN COUNTY	152.004	Yes	Yes		
CFDA 10.561	153,084				
CFDA 93.556	16,286				
CFDA 93.558	160,039				
CFDA 93.563	392,338				
CFDA 93.566	389				
CFDA 93.575	3,204				
CFDA 93.590	1,116				
CFDA 93.645	4,793				
CFDA 93.658	96,041				
CFDA 93.667	112,787				
CFDA 93.674	4,696				
CFDA 93.767	149				
CFDA 93.778	736,503				
	1,681,425				
AMHERST H. WILDER FOUNDAT		Yes	Yes		
CFDA 93.558	36,160				
CFDA 93.051	17,892				
CFDA 93.958	240,624				
CFDA 93.600	161,091				
	455,767				
ANOKA COUNTY		Yes	Yes		
CFDA 10.561	2,521,624				
CFDA 93.150	43,490				
CFDA 93.525	16,590				
CFDA 93.556	168,529				
CFDA 93.558	3,746,386				

Exhibit 4 (Continued)

Administering Agency		Audit	Crosscutting Findings		Grant noncompliance	
Entity CFDA Number	Total	Report Acceptable	Non- federal	Federal	and/or internal	
CFDA 93.563	5,624,584					
CFDA 93.575	351,407					
CFDA 93.590	128,460					
CFDA 93.645	62,111					
CFDA 93.658	1,189,067					
CFDA 93.667	1,406,016					
CFDA 93.674	25,634					
CFDA 93.767	580					
CFDA 93.778	9,220,277					
CFDA 93.959	1,760					
	24,506,515					
ANOKA COUNTY	COMM ACTION PROG INC	Yes				
CFDA 93.569	321,002					
CFDA 93.575	309,068					
	630,070					
	ON OPPORTUNITY AGCY	Yes				
CFDA 10.561	181,694					
CFDA 14.231	87,500					
CFDA 93.569	286,318					
CFDA 93.674	$\frac{248,000}{803,512}$					
ADDOWIIE AD DE	G DEVELOP COMM	Yes				
CFDA 93.044	566,612	1 68				
CFDA 93.044 CFDA 93.045	844,371					
CFDA 93.043 CFDA 93.053	195,422					
CFDA 93.033 CFDA 93.043						
	39,466					
CFDA 93.048	9,715					
CFDA 93.052	172,990					
CFDA 93.071	15,403					
CFDA 93.324	88,298					
CFDA 93.763	34,969					
CFDA 93.778	73,756					
	2,041,002					
	SIDIARY FKA RESOURCE, I	Yes				
CFDA 93.959	1,111,886					
BECKER COUNTY		Yes	Yes			
CFDA 10.561	268,803	103	1 03			
CFDA 10.501 CFDA 93.556	130,381					
CI DA 93.330						
CFDA 93.558	525,365					

Exhibit 4 (Continued)

Administering Agency	gency Audi				Grant _ noncompliance	
Entity CFDA Number	Total	Report Acceptable	Non- federal	Federal	and/or internal control finding	
CFDA 93.566	625					
CFDA 93.575	10,252					
CFDA 93.590	6,191					
CFDA 93.645	12,519					
CFDA 93.658	557,828					
CFDA 93.667	309,101					
CFDA 93.674	12,912					
CFDA 93.767	246					
CFDA 93.778	1,387,665 4,040,657					
BELTRAMI COUNTY		Yes	Yes		Yes	
CFDA 10.561	561,440					
CFDA 84.181	1,934					
CFDA 93.566	30,439					
CFDA 93.558	882,288					
CFDA 93.563	825,229					
CFDA 93.566	1,175					
CFDA 93.575	21,231					
CFDA 93.590	15,387					
CFDA 93.645	12,549					
CFDA 93.658	3,020,583					
CFDA 93.667	310,234					
CFDA 93.674	23,200					
CFDA 93.767	543					
CFDA 93.778	2,029,163					
	7,735,395					
BENTON COUNTY	205.265	Yes	Yes			
CFDA 10.561	285,365					
CFDA 93.556	15,615					
CFDA 93.558	442,509					
CFDA 93.563	820,527					
CFDA 93.566	658					
CFDA 93.575	27,273					
CFDA 93.590	9,131					
CFDA 93.645	6,763					
CFDA 93.658	274,687					
CFDA 93.667	232,751					
CFDA 93.674	6,998					
CFDA 93.767	364					
CFDA 93.778	1,164,943					
CFDA 93.959	600					
	3,288,184					

Exhibit 4 (Continued)

Administering Agency		Audit		cutting dings	Grant noncompliance	
Entity CFDA Number	Total	Report Acceptable	Non- federal	Federal	and/or internal control finding	
BI-COUNTY COMM ACTION COUNCIL		Yes				
CFDA 10.561	25,507					
CFDA 93.569	239,370					
	264,877					
BIG STONE COUNTY		Yes				
CFDA 10.561	73,316					
CFDA 93.556	5,724					
CFDA 93.558	20,401					
CFDA 93.563	84,074					
CFDA 93.566	194					
CFDA 93.575	36,223					
CFDA 93.590	2,551					
CFDA 93.645	1,831					
CFDA 93.658	48,057					
CFDA 93.667	52,952					
CFDA 93.674	423					
CFDA 93.767	68					
CFDA 93.778	295,714					
-	621,528					
BLUE EARTH COUNTY		Yes	Yes			
CFDA 10.561	568,699					
CFDA 93.556	30,894					
CFDA 93.558	623,756					
CFDA 93.563	1,015,373					
CFDA 93.566	1,251					
CFDA 93.575	36,994					
CFDA 93.590	13,832					
CFDA 93.645	10,010					
CFDA 93.658	315,489					
CFDA 93.667	355,947					
CFDA 93.674	2,583					
CFDA 93.767	693					
CFDA 93.778	2,190,544					
	5,166,065					
BRIGHTER DAY RESIDENCE, INC.		Yes				
CFDA 93.778	1,538,380					
=						
BROWN COUNTY		Yes	Yes			
CFDA 10.561	182,631					
CFDA 93.556	63,283					
CFDA 93.558	196,754					

Exhibit 4 (Continued)

Administering Agency			Audit	Crosscutting Findings		Grant noncompliance	
Entity CFDA Nu	ımber	Total	Report Acceptable	Non- federal	Federal	and/or internal control finding	
CFDA 93	3.563	444,061					
CFDA 93	5.566	470					
CFDA 93	5.575	10,684					
CFDA 93	5.590	10,674					
CFDA 93	.645	7,205					
CFDA 93	.658	163,797					
CFDA 93	5.667	149,279					
CFDA 93	5.674	4,595					
CFDA 93	3.767	262					
CFDA 93	5.778	1,008,186					
		2,241,881					
	URBAN HENNEPIN		Yes	Yes			
CFDA 10		49,098					
CFDA 93	5.569	1,613,606					
		1,662,704					
CAP RAMSE	Y & WASHINGTON COU	UNTIES	Yes				
CFDA 10	0.580	45,503					
CFDA 93	5.569	1,396,923					
		1,442,426					
CARLTON C	OOK LAKE ST LOUIS C	O HL BD	Yes	Yes			
CFDA 93	.959	130,230					
CARLTON C			Yes	Yes			
CFDA 10		408,549					
CFDA 93		13,694					
CFDA 93		15,466					
CFDA 93		357,748					
CFDA 93		963,591					
CFDA 93		1,017					
CFDA 93		9,258					
CFDA 93	5.590	20,090					
CFDA 93	5.645	12,026					
CFDA 93	.658	294,587					
CFDA 93		65,142					
CFDA 93	.667	287,700					
CFDA 93		620					
CFDA 93	3.767	522					
CFDA 93	5.778	1,892,119					
		4,342,129					
CARVER CO CFDA 10		400 40=	Yes	Yes			
		423,127					

Exhibit 4 (Continued)

Administering Agency		Audit	Crosscutting Findings		Grant noncompliance	
Entity CFDA Number	Total	Report Acceptable	Non- federal	Federal	and/or internal control finding	
CFDA 93.556	34,537					
CFDA 93.558	358,000					
CFDA 93.563	1,136,324					
CFDA 93.566	1,013					
CFDA 93.575	50,699					
CFDA 93.590	27,883					
CFDA 93.645	18,180					
CFDA 93.658	708,239					
CFDA 93.667	340,555					
CFDA 93.674	3,800					
CFDA 93.767	584					
CFDA 93.778	3,121,686					
CIDA 93.776	6,224,627					
	0,224,027					
CASS COUNTY		Yes	Yes			
CFDA 10.561	302,460					
CFDA 93.556	25,994					
CFDA 93.558	550,579					
CFDA 93.563	730,395					
CFDA 93.566	707					
CFDA 93.575	7,971					
CFDA 93.590	5,610					
CFDA 93.645	12,934					
CFDA 93.658	337,079					
CFDA 93.667	249,571					
CFDA 93.674	4,600					
CFDA 93.767	382					
CFDA 93.778	1,171,299					
CFDA 93.959	1,400					
	3,400,981					
CATHOLIC CHARITIES OF THE ARCH	HDIOCE	Yes	Yes			
CFDA 93.566	16,254	1 20	1 00			
CFDA 10.561	218,524					
CFDA 14.231	83,031					
	317,809					
Center City Housing Corp.		Yes		Yes		
CFDA 93.959	154,032	105		105		
CLEIL 75.757	=======================================					
CENTRACARE HLTH SYS/ST CLOUD	HOSPIT	Yes				
CFDA 93.959	814,200					
CI'DA 75.757	614,200					

Exhibit 4 (Continued)

Administering Agency		Audit	Crosscutting Findings		Grant noncomplianc
Entity CFDA Number	Total	Report Acceptable	Non- federal	Federal	and/or internal control finding
CFDA 93.243	134,528 958,268				
CENTRAL MN COUNCIL ON AGING		Yes	Yes		
CFDA 93.044	904,997				
CFDA 93.045	1,189,449				
CFDA 93.053	290,034				
CFDA 93.052	247,939				
CFDA 93.043	49,750				
CFDA 93.048	11,295				
CFDA 93.324	38,356				
CFDA 93.071	15,992				
CFDA 93.761	11,354				
CFDA 93.778	314,295				
	3,073,461				
CENTRAL MN LEGAL SERVICES		Yes	Yes		
CFDA 93.597	46,763	1 68	1 68		
CIDA 93.391	=				
CHILD CARE AWARE OF MINNESOTA		Yes			
CFDA 93.575	2,359,763				
CFDA 84.412	203,468 2,563,231				
CHILD CARE CHOICES INC. DBA MILI	ESTON	Yes	Yes		
CFDA 93.596	179,820				
CHILD CARE RESOURCE AND REFER	RAL, IN	Yes			
CFDA 93.575	1,334,299				
CHIPPEWA COUNTY		Yes	Yes		
CFDA 10.561	165,441	105	1 03		
CFDA 10.301 CFDA 93.556	12,433				
CFDA 93.558	111,811				
CFDA 93.538 CFDA 93.563	247,917				
CFDA 93.566	322				
CFDA 93.500 CFDA 93.575	2,833				
CFDA 93.590 CFDA 93.645	4,364				
	3,704				
CFDA 93.658	59,171				
CFDA 93.667	93,472				
CFDA 93.767	167				

Exhibit 4 (Continued)

Administering Agency		Audit	Crosscutting Findings		Grant noncompliance	
Entity CFDA Number	Total	Report Acceptable	Non- federal	Federal	and/or internal	
CFDA 93.778	609,876					
	1,311,511					
CHISAGO COUNTY		Yes	Yes			
CFDA 10.561	355,229					
CFDA 93.556	9,594					
CFDA 93.558	329,153					
CFDA 93.563	720,602					
CFDA 93.566	850					
CFDA 93.575	17,398					
CFDA 93.590	26,269					
CFDA 93.645	8,759					
CFDA 93.658	299,187					
CFDA 93.667	245,917					
CFDA 93.669	2,891					
CFDA 93.609 CFDA 93.674						
	1,576					
CFDA 93.767	397					
CFDA 93.778	1,462,798					
	3,480,620					
CITY OF DULUTH		Yes	Yes			
CFDA 93.558	15,000					
CITY OF HIBBING		Yes	Yes			
CFDA 93.959	800					
CITY OF MANKATO		Yes				
CFDA 93.959	1,200					
CITY OF OSAKIS		Yes	Yes			
CFDA 93.959	240					
CITY OF SHERBURN		Yes	Yes			
CFDA 93.778						
CLAY COUNTY		Yes	Yes			
CFDA 10.561	476,274					
CFDA 93.556	14,397					
CFDA 93.558	795,729					
CFDA 93.563	1,080,835					
CFDA 93.566	1,049					
	27,244					

Exhibit 4 (Continued)

Audit		cutting dings	Grant
Report	Non-		noncompliance and/or interna
Acceptable	federal	Federal	control finding
Yes	Yes		
Yes			
Yes			
Yes	Yes		
1 00	105		
	163	163	165 165

Exhibit 4 (Continued)

Administering Agency		Audit	Crosscutting Findings		Grant noncompliance	
Entity CFDA Number	Total	Report Acceptable	Non- federal	Federal	and/or internal control finding	
CFDA 93.575	1,250					
CFDA 93.590	7,011					
CFDA 93.645	3,927					
CFDA 93.658	51,867					
CFDA 93.667	35,573					
CFDA 93.674	1,054					
CFDA 93.767	111					
CFDA 93.778	357,170					
	705,061					
CROW WING COUNTY		Yes	Yes			
CFDA 10.561	643,272					
CFDA 93.556	13,089					
CFDA 93.558	664,884					
CFDA 93.563	1,187,233					
CFDA 93.566	1,373					
CFDA 93.575	34,050					
CFDA 93.590	24,178					
CFDA 93.645	11,260					
CFDA 93.658	625,948					
CFDA 93.667	341,774					
CFDA 93.674	5,006					
CFDA 93.767	565					
CFDA 93.778	2,334,248					
	5,886,880					
DAKOTA COUNTY		Yes	Yes			
CFDA 10.561	2,081,822					
CFDA 14.231	576,630					
CFDA 93.090	68,117					
CFDA 93.150	1,569					
CFDA 93.556	111,454					
CFDA 93.558	2,864,800					
CFDA 93.563	7,346,614					
CFDA 93.575	462,800					
CFDA 93.590	139,565					
CFDA 93.645	68,839					
CFDA 93.658	1,912,938					
CFDA 93.659	397,616					
CFDA 93.667	1,482,256					
CFDA 93.674	61,700					
CFDA 93.778	10,290,203					
* * *	27,866,923					

Exhibit 4 (Continued)

Administering Agency		Audit		cutting lings	Grant noncompliance
Entity CFDA Number	Total	Report Acceptable	Non- federal	Federal	and/or internal control finding
DES MOINES VALLEY HEALTH & HU	JMAN S	Yes	Yes		
CFDA 10.561	168,488				
CFDA 93.556	11,194				
CFDA 93.558	74,892				
CFDA 93.563	320,545				
CFDA 93.566	433				
CFDA 93.575	3,550				
CFDA 93.590	5,107				
CFDA 93.640	551				
CFDA 93.645	5,643				
CFDA 93.658	170,437				
CFDA 93.667	204,178				
CFDA 93.674	9,189				
CFDA 93.778	943,087				
	1,917,294				
DODGE COUNTY		Yes	Yes		
CFDA 93.767	11				
DOUGLAS COUNTY		Yes	Yes		
CFDA 10.561	327,962				
CFDA 93.556	11,944				
CFDA 93.558	286,073				
CFDA 93.563	714,720				
CFDA 93.566	709				
CFDA 93.575	9,441				
CFDA 93.590	4,247				
CFDA 93.645	7,479				
CFDA 93.658	257,736				
CFDA 93.667	181,168				
CFDA 93.674	10,400				
CFDA 93.767	385				
CFDA 93.778	1,165,262				
	2,977,526				
DULUTH COMM ACTION PROG INC		Yes			
CFDA 10.561	33,175				
CFDA 93.569	287,781				
	320,956				
EVED ODEEN VOLUEU O DANGEN OED		1 7			
EVERGREEN YOUTH & FAMILY SER		Yes			
CFDA 93.674	141,355				

Exhibit 4 (Continued)

Administering Agency		Audit		cutting lings	Grant noncompliance
Entity CFDA Number	Total	Report Acceptable	Non- federal	Federal	and/or internal control finding
FAMILY PARTNERSHIP		Yes			
CFDA 93.953	271,869	1 65			
CFDA 93.959	49,454				
CFDA 93.917	25,347				
G1211 36071,	346,670				
FILLMORE COUNTY		Yes	Yes		
CFDA 10.561	152,422				
CFDA 93.575	6,512				
CFDA 93.596	2,375				
CFDA 93.556	10,142				
CFDA 93.563	188,670				
CFDA 93.566	355				
CFDA 93.590	7,843				
CFDA 93.645	4,656				
CFDA 93.658	71,208				
CFDA 93.667	113,985				
CFDA 93.674	3,642				
CFDA 93.767	35				
CFDA 93.778	666,994				
	1,228,839				
FREEBORN COUNTY		Yes	Yes		
CFDA 10.561	230,928				
CFDA 10.578	13,938				
CFDA 93.556	7,759				
CFDA 93.558	457,672				
CFDA 93.563	521,800				
CFDA 93.566	569				
CFDA 93.575	11,876				
CFDA 93.590	8,658				
CFDA 93.645	5,711				
CFDA 93.658	329,963				
CFDA 93.667	208,172				
CFDA 93.674	4,900				
CFDA 93.767	268				
CFDA 93.778	1,338,600				
CFDA 96.001	2 141 470				
	3,141,479				
GOODHUE COUNTY	256 251	Yes	Yes		
CFDA 10.561	376,271				
CFDA 93.556	9,936				
CFDA 93.558	304,371				
CFDA 93.563	955,865				

Exhibit 4 (Continued)

Administering Agency	Audit	Audit		cutting lings	Grant noncompliance
Entity CFDA Number	Total	Report Acceptable	Non- federal	Federal	and/or internal control finding
CFDA 93.566	962				
CFDA 93.575	18,349				
CFDA 93.590	23,964				
CFDA 93.645	9,078				
CFDA 93.658	414,300				
CFDA 93.667	199,833				
CFDA 93.674	7,434				
CFDA 93.767	519				
CFDA 93.778	1,507,214				
	3,828,096				
GOVT DEPT OF THE FOND DU LAC	BAND OF	Yes			
CFDA 93.558	280,156				
CFDA 93.069	4,280				
CFDA 93.958	260,801				
CFDA 93.959	165,111				
CFDA 93.569	36,509				
	746,857				
GRAND PORTAGE RESERVATION T	RIBAL C	Yes	Yes		
CFDA 93.569	15,386				
CFDA 93.958	197,887				
CFDA 10.561	80,340				
	293,613				
GRANT COUNTY		Yes	Yes		
CFDA 10.561	77,193				
CFDA 93.556	4,010				
CFDA 93.558	63,321				
CFDA 93.563	154,935				
CFDA 93.566	171				
CFDA 93.575	1,869				
CFDA 93.590	5,916				
CFDA 93.645	3,915				
CFDA 93.658	65,879				
CFDA 93.667	65,632				
CFDA 93.674	1,156				
CFDA 93.767	34				
CFDA 93.778	365,247				
CFDA 93.958	1,380				
	810,658				
HEALTH PARTNERS INSTITUTE		Yes			
CFDA 93.536	14,389				

Exhibit 4 (Continued)

Administering Agency		Audit		cutting dings	Grant noncompliance
Entity CFDA Number	Total	Report Acceptable	Non- federal	Federal	and/or internal control finding
HENNEPIN COUNTY		Yes	Yes		
CFDA 10.561	16,053,830	1 68	1 68		
CFDA 10.301 CFDA 93.051	137,078				
CFDA 93.091 CFDA 93.090	59,908				
CFDA 93.090 CFDA 93.150	409,347				
CFDA 93.130 CFDA 93.525	10,220				
CFDA 93.556	841,475				
CFDA 93.563	23,151,443				
CFDA 93.566	11,552				
CFDA 93.575	2,989,541				
CFDA 93.590	365,865				
CFDA 93.645	272,954				
CFDA 93.658	13,466,600				
CFDA 93.659	582,960				
CFDA 93.667	7,001,737				
CFDA 93.669	3,000				
CFDA 93.674	115,000				
CFDA 93.719	238,000				
CFDA 93.778	58,684,812				
CFDA 93.788	34,607				
CFDA 93.917	2,036,178				
CFDA 93.958	690,000				
CFDA 93.558	26,078,943				
	153,235,050				
HIRED		Yes			
CFDA 93.558	23,688				
CFDA 10.561	444,767				
	468,455				
HMONG AMERICAN PARTNERSHIP		Yes			
CFDA 93.566	44,274				
CFDA 93.570	442,674				
CFDA 93.584	223,229				
012/1 /3:501	710,177				
HORIZON PUBLIC HEALTH		Vac	Vas		V
	676 500	Yes	Yes		Yes
CFDA 93.778	676,500				
CFDA 93.959	239,554 916,054				
	<u> </u>				
HOUSTON COUNTY	101101	Yes	Yes		
CFDA 10.561	136,186				
CFDA 93.556	13,477				
CFDA 93.558	111,572				

Exhibit 4 (Continued)

Administering Agency		Audit	Crosscutting Findings		Grant noncompliance	
Entity CFDA Number	Total	Report Acceptable	Non- federal	Federal	and/or internal control finding	
CFDA 93.563	282,216					
CFDA 93.566	318					
CFDA 93.575	4,619					
CFDA 93.590	4,489					
CFDA 93.645	4,065					
CFDA 93.658	182,664					
CFDA 93.667	90,809					
CFDA 93.674	2,374					
CFDA 93.767	178					
CFDA 93.778	534,440					
	1,367,407					
HUMAN SERV OF FARIBAULT & MA	ARTIN C	Yes	Yes			
CFDA 10.561	279,906					
CFDA 93.556	22,306					
CFDA 93.558	342,808					
CFDA 93.563	786,540					
CFDA 93.566	618					
CFDA 93.575	13,815					
CFDA 93.590	17,485					
CFDA 93.645	12,734					
CFDA 93.658	481,062					
CFDA 93.667	265,065					
CFDA 93.674	5,021					
CFDA 93.767	328					
CFDA 93.778	1,336,262					
CIDA 75.776	3,563,950					
HUNGER SOLUTIONS MINNESOTA		Yes				
CFDA 10.561	182,337					
CFDA 10.568	876,982					
	1,059,319					
INDIAN HEALTH BOARD OF MINNE.	APOLIS,	Yes				
CFDA 93.958	75,001					
INDIGENOUS PEOPLES TASK FORCE	7	Yes	Yes	Yes		
CFDA 93.959	112,947	105	1 65	1 65		
INTER-COUNTY COMMUNITY COUN	NCIL	Yes				
CFDA 14.231	48,633					
CFDA 10.561	36,671					
CFDA 93.569	94,589					

Exhibit 4 (Continued)

Administering Agency	Audi		Crosscutting Findings		Grant noncompliance
Entity CFDA Number	Total	Report Acceptable	Non- federal	Federal	and/or internal control finding
CFDA 97.024	2,800 182,836				
INTERNATIONAL INSTITUTE-MINNE	SOTA	Yes			
CFDA 93.566	374,144				
ISANTI COUNTY		Yes	Yes		
CFDA 10.561	248,633				
CFDA 93.556	27,296				
CFDA 93.558	376,007				
CFDA 93.563	953,327				
CFDA 93.566	555				
CFDA 93.575	21,314				
CFDA 93.590	2,678				
CFDA 93.645	8,740				
CFDA 93.658	226,537				
CFDA 93.667	200,574				
CFDA 93.674	7,248				
CFDA 93.767	303				
CFDA 93.778	1,140,126				
CFDA 93.959	600				
	3,213,938				
ISD 0001 AITKIN		Yes			
CFDA 93.778	54,183				
ISD 0094 CLOQUET		Yes			
CFDA 93.778	367,373	100			
ISD 0316 GREENWAY (COLERAINE)		Yes	Yes		
CFDA 93.778	80,000				
ISD 0318 GRAND RAPIDS		Yes	Yes		
CFDA 93.959	211,149				
CFDA 93.778	609,437				
CFDA 93.640	1,494				
	822,080				
ISD 0361 INTERNATIONAL FALLS		Yes	Yes		
CFDA 93.959	176,461				

Exhibit 4 (Continued)

Entity CFDA Number Total Report Acceptable federal Federal and/or in control federal Federal control federal Federal and/or in control federal Federal SD 0381 LAKE SUPERIOR (TWO HARBORS) Yes Yes Yes Yes CFDA 93.778 SD 0482 LITTLE FALLS Yes Yes	Grant noncompliance	
SD 0482 LITTLE FALLS Yes Yes Yes CFDA 93.276 110,372	nternal	
CFDA 93.276 110,372 ISD 0518 WORTHINGTON Yes Yes Yes CFDA 93.566 19,300 Yes Yes ISD 0700 HERMANTOWN Yes Yes CFDA 93.778 311,672 Yes ISD 0704 PROCTOR Yes Yes		
CFDA 93.276 110,372 ISD 0518 WORTHINGTON Yes Yes Yes CFDA 93.566 19,300 Yes Yes ISD 0700 HERMANTOWN Yes Yes CFDA 93.778 311,672 Yes ISD 0704 PROCTOR Yes Yes		
CFDA 93.566 19,300 ISD 0700 HERMANTOWN Yes CFDA 93.778 311,672 ISD 0704 PROCTOR Yes Yes		
CFDA 93.566 19,300 ISD 0700 HERMANTOWN Yes CFDA 93.778 311,672 ISD 0704 PROCTOR Yes Yes		
CFDA 93.778 <u>311,672</u> ISD 0704 PROCTOR Yes Yes		
CFDA 93.778 <u>311,672</u> ISD 0704 PROCTOR Yes Yes		
CFDA 93.778		
ISD 0709 DULUTH Yes		
CFDA 93.778 656,771		
ISD 0912 MILACA Yes Yes		
CFDA 93.959 185,505		
ISD 2711 MESABI EAST (AURORA) Yes Yes		
CFDA 93.778 144,312		
ITASCA COUNTY Yes Yes		
CFDA 10.561 413,713		
CFDA 93.556 61,590		
CFDA 93.558 531,195		
CFDA 93.563 1,266,859 CFDA 93.566 946		
CFDA 93.575 10,829		
CFDA 93.590 2,643		
CFDA 93.645 11,126		
CFDA 93.658 301,705		
CFDA 93.667 277,468		
CFDA 93.674 12,200		
CFDA 93.767 512		
CFDA 93.778 1,570,249		

Exhibit 4 (Continued)

Administering Agency		Audit		cutting lings	Grant noncompliance
Entity CFDA Number	Total	Report Acceptable	Non- federal	Federal	and/or internal control finding
CFDA 93.959	49,751 4,510,786				
JUSTUS HEALTH (FKA MINNESOTA	AIDS PR	Yes			
CFDA 93.917	259,867				
KANABEC COUNTY		Yes	Yes		
CFDA 10.561	130,026				
CFDA 93.556	6,392				
CFDA 93.558	206,883				
CFDA 93.563	412,798				
CFDA 93.566	322				
CFDA 93.575	4,450				
CFDA 93.590	3,041				
CFDA 93.645	3,959				
CFDA 93.658	187,799				
CFDA 93.667	109,030				
CFDA 93.674	3,892				
CFDA 93.767	149				
CFDA 93.778	628,200				
612.175.1716	1,696,941				
KANDIYOHI COUNTY		Yes	Yes		
CFDA 10.561	279,723				
CFDA 93.556	15,135				
CFDA 93.558	627,924				
CFDA 93.563	916,765				
CFDA 93.566	560				
CFDA 93.575	12,655				
CFDA 93.590	12,398				
CFDA 93.645	8,928				
CFDA 93.658	253,699				
CFDA 93.667	295,955				
CFDA 93.674	11,300				
CFDA 93.767	313				
CFDA 93.778	1,557,356				
	3,992,711				
KOOTASCA COMM ACTION INC		Yes			
CFDA 14.231	29,577				
CFDA 93.569	127,042				
	156,619				
LAKE COUNTY	<u></u>	Yes	Yes		
CFDA 10.561	107,418				

Exhibit 4 (Continued)

Administering Agend	ey		Audit	Crosscutting Findings		Grant . noncomplianc	
Entity	•		Report	Non-		and/or internal	
CFDA Num	ber	Total	Acceptable	federal	Federal	control finding	
CFDA 93.55	56	20,497					
CFDA 93.55 CFDA 93.55		73,212					
CFDA 93.56 CFDA 93.56		221,966					
CFDA 93.56 CFDA 93.56		264					
CFDA 93.57		1,995					
CFDA 93.59		5,000					
CFDA 93.64		4,968					
CFDA 93.65		76,891					
CFDA 93.66 CFDA 93.66		82,007					
CFDA 93.67		951					
CFDA 93.76		129					
CFDA 93.77		474,823					
	=	1,070,121					
	RIES COMM ACT PRTNR		Yes				
CFDA 10.56		92,531					
CFDA 14.23		81,144					
CFDA 14.23		179,216					
CFDA 84.41		25,387					
CFDA 93.56		116,211					
CFDA 93.57		1,037,480					
	=	1,531,969					
LE SUEUR COU			Yes	Yes			
CFDA 10.56		174,053					
CFDA 93.55		19,513					
CFDA 93.55		259,607					
CFDA 93.56		457,029					
CFDA 93.56		450					
CFDA 93.57	75	8,474					
CFDA 93.59		7,800					
CFDA 93.64		7,249					
CFDA 93.65		131,887					
CFDA 93.66		155,144					
CFDA 93.67	74	2,936					
CFDA 93.76		220					
CFDA 93.77		963,217					
	=	2,187,579					
LUTHERAN SC	OCIAL SERVICE OF MN		Yes				
CFDA 10.56	51	61,011					
CFDA 14.23	31	17,410					
CFDA 93.56	56	465,359					
CFDA 93.59	99	568,724					
CFDA 93.65		686,066					

Exhibit 4 (Continued)

Administering Agency		Audit	Crosscutting Findings		Grant noncompliance	
Entity CFDA Number	Total	Report Acceptable	Non- federal	Federal	and/or internal control finding	
CFDA 93.674	700,423 2,498,993					
MAHNOMEN COUNTY		Yes	Yes			
CFDA 10.561	120,117					
CFDA 93.556	812					
CFDA 93.558	110,371					
CFDA 93.563	132,480					
CFDA 93.566	276					
CFDA 93.575	1,249					
CFDA 93.590	1,999					
CFDA 93.645	2,084					
CFDA 93.658	74,380					
CFDA 93.667	63,988					
CFDA 93.674	3,944					
CFDA 93.074 CFDA 93.767	147					
CFDA 93.707 CFDA 93.778	409,341					
CFDA 93.//8	921,188					
MAHUBE-OTWA COMMUNITY ACT	TION PRT	Yes	Yes			
CFDA 10.561	30,535					
CFDA 14.231	38,518					
CFDA 14.257	80,972					
CFDA 93.575	280,450					
	430,475					
MARSHALL COUNTY		Yes	Yes			
CFDA 10.561	150,538					
CFDA 93.566	341					
CFDA 93.590	4,531					
CFDA 93.667	73,861					
CFDA 93.674	2,218					
CFDA 93.556	10,468					
CFDA 93.645	3,068					
CFDA 93.767	31					
CFDA 93.558	80,833					
CFDA 93.563	186,900					
CFDA 93.658	31,715					
CFDA 93.778	511,951					
CFDA 93.575	731					
01211 701010	1,057,186					
MCLEOD COUNTY		Yes	Yes			
CFDA 10.561	251,804					
CFDA 93.556	12,084					

Exhibit 4 (Continued)

Administering Agency		Audit	Crosscutting Findings		Grant noncompliance	
Entity CFDA Number	Total	Report Acceptable	Non- federal	Federal	and/or internal control finding	
CFDA 93.558	198,660					
CFDA 93.563	492,978					
CFDA 93.566	393					
CFDA 93.575	9,896					
CFDA 93.590	8,178					
CFDA 93.645	8,137					
CFDA 93.658	291,494					
CFDA 93.667	184,579					
CFDA 93.674	1,812					
CFDA 93.767	206					
CFDA 93.778	1,300,914					
	2,761,135					
MEEKER COUNTY		Yes	Yes			
CFDA 10.561	179,602					
CFDA 93.556	5,322					
CFDA 93.558	189,439					
CFDA 93.563	357,386					
CFDA 93.566	434					
CFDA 93.575	4,915					
CFDA 93.590	2,945					
CFDA 93.640	1,231					
CFDA 93.645	3,409					
CFDA 93.658	122,660					
CFDA 93.667	119,274					
CFDA 93.674	1,062					
CFDA 93.767	608					
CFDA 93.778	711,636					
	1,699,923					
MEEKER-MCLEOD-SIBLEY CHS		Yes				
CFDA 93.788	13,621					
CFDA 93.959	147,721					
	161,342					
METRO AREA AGENCY ON AGING		Yes				
CFDA 93.048	35,248					
CFDA 93.044	3,473,424					
CFDA 93.045	2,877,200					
CFDA 93.053	476,127					
CFDA 20.600	4,193					
CFDA 93.043	151,139					
CFDA 93.052	828,719					
CFDA 93.071	•					
CFDA 93.071 CFDA 93.324	57,866 113,305					

Exhibit 4 (Continued)

Administering Agency		Audit	Crosscutting Findings		Grant noncompliance
Entity CFDA Number		Report Acceptable	Non- federal	Federal	and/or internal
CFDA 93.791	150,000				
CFDA 93.761	44,230				
CFDA 93.778	1,037,872				
CFDA 93.763	303,795				
	9,553,118				
METRO CENTER FOR INDEPENDENT		Yes	Yes		Yes
CFDA 93.778	1,335,621				
MID-MINNESOTA LEGAL ASSISTANC	E INC	Yes			
CFDA 93.566	180,563	100			
MILLE LACS COUNTY		Yes	Yes		
CFDA 10.561	172,104				
CFDA 93.556	8,700				
CFDA 93.558	313,493				
CFDA 93.563	492,008				
CFDA 93.566	429				
CFDA 93.575	10,476				
CFDA 93.590	25,816				
CFDA 93.645	8,578				
CFDA 93.658	430,934				
CFDA 93.667	201,133				
CFDA 93.674	9,600				
CFDA 93.767	205				
CFDA 93.778	890,374				
	2,563,850				
MINNESOTA COUNCIL OF CHURCHE		Yes	Yes		
CFDA 93.566	456,582				
MINNESOTA PRAIRIE COUNTY ALLIA	ANCE	Yes	Yes		
CFDA 10.561	592,136				
CFDA 93.556	62,504				
CFDA 93.558	795,191				
CFDA 93.563	1,369,985				
CFDA 93.566	1,346				
CFDA 93.575	56,432				
CFDA 93.590	40,149				
CFDA 93.645	25,849				
CFDA 93.658	535,583				
CFDA 93.667	429,422				
CFDA 93.674	3,141				

Exhibit 4 (Continued)

Administering Agency		Audit	Crosscutting Findings		Grant noncompliance	
Entity CFDA Number	Total	Report Acceptable	Non- federal	Federal	and/or internal	
CFDA 93.767	687					
CFDA 93.778	2,475,693					
_	6,388,118					
MN RIVER AREA AGENCY ON AGING		Yes				
CFDA 93.043	50,899					
CFDA 93.044	780,182					
CFDA 93.045	1,188,749					
CFDA 93.053	322,334					
CFDA 93.048	71,960					
CFDA 93.052	382,986					
CFDA 93.071	208,238					
CFDA 93.324	195,847					
CFDA 93.778	305,617					
CFDA 95.778	3,506,812					
=	3,300,812					
MN VALLEY ACTION COUNCIL INC		Yes				
CFDA 10.551	15,540					
CFDA 93.569	624,572					
_	640,112					
MORRISON COUNTY		Yes	Yes			
CFDA 10.561	239,637					
CFDA 93.556	5,234					
CFDA 93.558	256,989					
CFDA 93.563	559,132					
CFDA 93.566	615					
CFDA 93.575	7,652					
CFDA 93.590	6,544					
CFDA 93.645	5,900					
CFDA 93.658	248,025					
CFDA 93.667	184,537					
CFDA 93.674	12,577					
CFDA 93.767	99					
CFDA 93.778	1,115,000					
CFDA 93.776	2,641,941					
- HOWER GOLDWIN	2,011,511	• •	T 7			
MOWER COUNTY	202 204	Yes	Yes			
CFDA 10.561	282,394					
CFDA 93.556	38,193					
CFDA 93.558	552,294					
CFDA 93.563	858,260					
CFDA 93.566	692					
CFDA 93.575	16,726					
CFDA 93.590	58,037					

Exhibit 4 (Continued)

Administering Agency		Audit Report tal Acceptable		cutting lings	Grant noncompliance
Entity CFDA Number	Total		Non- federal	Federal	and/or internal
CFDA 93.645	22,910				
CFDA 93.658	288,879				
CFDA 93.659	5,250				
CFDA 93.667	256,487				
CFDA 93.674	1,977				
CFDA 93.767	372				
CFDA 93.778	1,169,976				
	3,552,447				
MPLS AMERICAN INDIAN CEN		Yes			
CFDA 93.959	135,000				
NICOLLET COUNTY		Yes	Yes		
CFDA 10.561	297,410				
CFDA 93.556	6,833				
CFDA 93.558	416,337				
CFDA 93.563	690,556				
CFDA 93.566	680				
CFDA 93.575	19,991				
CFDA 93.590	17,447				
CFDA 93.645	6,169				
CFDA 93.658	296,211				
CFDA 93.667	129,964				
CFDA 93.674	2,067				
CFDA 93.767	365				
CFDA 93.778	1,295,099				
	3,179,129				
NOBLES COUNTY	100.00=	Yes	Yes		
CFDA 10.561	190,827				
CFDA 93.556	11,612				
CFDA 93.558	54,594				
CFDA 93.563	281,000				
CFDA 93.566	410				
CFDA 93.575	4,172				
CFDA 93.590	3,289				
CFDA 93.645	4,100				
CFDA 93.658	77,704				
CFDA 93.667	110,411				
CFDA 93.959	840				
CFDA 93.674	488				
CFDA 93.767	197				

Exhibit 4 (Continued)

Administering Agency		Audit	Crosscutting Findings		Grant noncompliance	
Entity CFDA Number Total	Total	Report Acceptable	Non- federal	Federal	and/or internal control finding	
CFDA 93.778	766,642 1,506,286					
NORMAN COUNTY		Yes	Yes			
CFDA 10.561	70,147					
CFDA 93.556	5,771					
CFDA 93.558	84,437					
CFDA 93.563	103,394					
CFDA 93.566	188					
CFDA 93.575	1,899					
CFDA 93.590	6,357					
CFDA 93.645	3,165					
CFDA 93.658	29,104					
CFDA 93.667	70,350					
CFDA 93.674	3,017					
CFDA 93.767	94					
CFDA 93.778	334,747					
	712,670					
NORTH COUNTY FOOD BANK, INC		Yes	Yes		Yes	
CFDA 10.568	55,910	1 68	1 68		1 68	
CFDA 10.569	609,521					
CFDA 10.309	665,431					
NORTHLAND LEARNING CTR, VIRG		Yes	Yes			
CFDA 93.778	52,744					
NORTHWEST COMMUNITY ACTION		Yes				
CFDA 10.561	60,460					
CFDA 93.569	46,555					
	107,015					
NW REGIONAL DEVELOPMENT COM	MMISSIO	Yes				
CFDA 93.044	661,546					
CFDA 93.045	1,071,184					
CFDA 93.053	288,497					
CFDA 93.778	214,921					
CFDA 93.052	216,140					
CFDA 93.779	18,999					
CFDA 93.071	20,176					
CFDA 93.043	34,625					
CFDA 93.048	6,293					
	2,532,381					

Exhibit 4 (Continued)

CFDA Number	Administering Agency		Audit	Crosscutting Findings		Grant noncompliance
CFDA 10.561 1.151.514 CFDA 93.563 2.723,040 CFDA 93.563 2.723,040 CFDA 93.575 218.094 CFDA 93.575 218.094 CFDA 93.590 103.061 CFDA 93.658 1.357,465 CFDA 93.667 659,336 CFDA 93.667 1.391 CFDA 93.767 1.391 CFDA 93.778 6.795,704 13.458,550 7 OTTER TAIL COUNTY Yes CFDA 93.781 444,006 CFDA 93.555 140 CFDA 93.556 30,160 CFDA 93.558 533,814 CFDA 93.558 533,814 CFDA 93.566 1,066 CFDA 93.575 10,538 CFDA 93.565 10,666 CFDA 93.566 1,066 CFDA 93.677 650,232 CFDA 93.688 443,164 CFDA 93.689 449,034 CFDA 93.687 419,034 CFDA 93.778 1,945,536 CFDA 93.789 1,040 DFORDORTOR Yes PERSPECTIVES INC	· · · · · · · · · · · · · · · · · · ·	Total	Report		Federal	and/or internal
CFDA 10.561 1.151.514 CFDA 93.563 2.723,040 CFDA 93.563 2.723,040 CFDA 93.575 218.094 CFDA 93.575 218.094 CFDA 93.590 103.061 CFDA 93.658 1.357,465 CFDA 93.667 659,336 CFDA 93.667 1.391 CFDA 93.767 1.391 CFDA 93.778 6.795,704 13.458,550 7 OTTER TAIL COUNTY Yes CFDA 93.781 444,006 CFDA 93.555 140 CFDA 93.556 30,160 CFDA 93.558 533,814 CFDA 93.558 533,814 CFDA 93.566 1,066 CFDA 93.575 10,538 CFDA 93.565 10,666 CFDA 93.566 1,066 CFDA 93.677 650,232 CFDA 93.688 443,164 CFDA 93.689 449,034 CFDA 93.687 419,034 CFDA 93.778 1,945,536 CFDA 93.789 1,040 DFORDORTOR Yes PERSPECTIVES INC	OI METED COLINITY		Vac			
CFDA 93.556 371,061 CFDA 93.566 2,840 CFDA 93.566 2,840 CFDA 93.575 218,094 CFDA 93.590 103,061 CFDA 93.645 62,863 CFDA 93.667 659,336 CFDA 93.674 12,181 CFDA 93.778 6,795,704 13,458,550 Yes OTTER TAIL COUNTY Yes CFDA 93.525 140 CFDA 93.556 30,160 CFDA 93.558 533,814 CFDA 93.556 10,66 CFDA 93.556 10,51 CFDA 93.556 10,51 CFDA 93.556 10,51 CFDA 93.556 10,51 CFDA 93.575 10,538 CFDA 93.575 10,538 CFDA 93.667 16,578 CFDA 93.667 419,034 CFDA 93.67 541 CFDA 93.778 1,945,536 CFDA 93.778 1,945,536 CFDA 93.789 16,616 PACT FOR FAMILIES COLLABORATIVE Yes Yes CFDA 93.959 169,795		1 151 514	1 05			
CFDA 93.563 2,723,040 CFDA 93.575 218,094 CFDA 93.575 218,094 CFDA 93.575 218,094 CFDA 93.659 103,061 CFDA 93.658 1,357,465 CFDA 93.667 659,336 CFDA 93.778 1,391 CFDA 93.778 6,795,704 CFDA 93.778 13,458,550 OTTER TAIL COUNTY Yes CFDA 10,561 444,006 CFDA 93.555 140 CFDA 93.556 30,160 CFDA 93.563 1,078,482 CFDA 93.566 1,066 CFDA 93.575 10,538 CFDA 93.590 18,685 CFDA 93.695 16,578 CFDA 93.696 1,078 CFDA 93.697 419,034 CFDA 93.698 443,164 CFDA 93.797 1,945,536 CFDA 93.798 1,945,536 CFDA 93.959 16,161 PERSPECTIVES INC Yes Yes CFDA 93.788 16,795 CFDA 93.788 16,795 CFDA 93.788 169,795						
CFDA 93.566 2,840 CFDA 93.575 218,094 CFDA 93.590 103,061 CFDA 93.645 62,863 CFDA 93.667 659,336 CFDA 93.674 12,181 CFDA 93.778 6,795,704 13,458,550 133,458,550 OTTER TAIL COUNTY Yes CFDA 10.561 444,006 CFDA 93.525 140 CFDA 93.556 30,160 CFDA 93.558 533,814 CFDA 93.563 1,078,482 CFDA 93.575 10,538 CFDA 93.575 10,538 CFDA 93.575 10,538 CFDA 93.576 650,232 CFDA 93.666 1,066 CFDA 93.67 650,232 CFDA 93.68 443,164 CFDA 93.69 419,034 CFDA 93.67 541 CFDA 93.778 1,945,536 CFDA 93.778 1,945,536 CFDA 93.959 1,040 5,600.879 PACT FOR FAMILIES COLLABORATIVE Yes Yes CFDA 93.959 16,795						
CFDA 93.575 218,094 CFDA 93.645 62,863 CFDA 93.658 1,357,465 CFDA 93.667 659,336 CFDA 93.674 12,181 CFDA 93.778 6,795,704 TOTTER TAIL COUNTY Yes Yes OTTER TAIL COUNTY Yes Yes OTTER TAIL COUNTY Yes CFDA 10.561 444,006 CFDA 93.525 140 CFDA 93.556 30,160 CFDA 93.558 533,814 CFDA 93.560 1,066 CFDA 93.560 1,066 CFDA 93.575 10,538 CFDA 93.690 18,685 CFDA 93.691 16,578 CFDA 93.692 16,578 CFDA 93.693 419,034 CFDA 93.694 7,863 CFDA 93.797 1,945,536 CFDA 93.798 1,040 5,600,879 Yes Yes Yes Yes Yes Yes						
CFDA 93.590 103.061 CFDA 93.645 62.863 CFDA 93.658 1.357,465 CFDA 93.667 659,336 CFDA 93.674 12,181 CFDA 93.767 1,391 CFDA 93.778 6,795,704 TOTTER TAIL COUNTY Yes Yes<						
CFDA 93.645 62,863 CFDA 93.667 659,336 CFDA 93.674 12,181 CFDA 93.776 1,391 CFDA 93.778 6.795,704 13,458,550 444,006 OTTER TAIL COUNTY Yes Yes CFDA 10.561 444,006 CFDA 93.555 140 CFDA 93.556 30,160 CFDA 93.558 533,814 CFDA 93.563 1,078,482 CFDA 93.566 1,066 CFDA 93.575 10,538 CFDA 93.670 18,685 CFDA 93.627 650,232 CFDA 93.645 16,578 CFDA 93.667 419,034 CFDA 93.670 541 CFDA 93.776 541 CFDA 93.778 1,945,536 CFDA 93.959 1,040 5.600,879 Yes Yes Yes Yes Yes Yes Yes Yes Yes Yes						
CFDA 93.658 1,357,465 CFDA 93.667 659,336 CFDA 93.674 12,181 CFDA 93.778 6,795,704 13,458,550 13,458,550 OTTER TAIL COUNTY Yes Yes CFDA 10.561 444,006 CFDA 93.555 140 140 CFDA 93.556 30,160 140 CFDA 93.558 533,814 140 CFDA 93.563 1,078,482 1,066 CFDA 93.566 1,066 1,066 CFDA 93.575 10,538 1,078,482 CFDA 93.590 18,685 1,078,482 CFDA 93.658 443,164 1,066 CFDA 93.658 16,578 1,040 CFDA 93.674 7,863 1,040 CFDA 93.778 1,945,536 1,040 CFDA 93.959 1,040 5,600,879 PACT FOR FAMILIES COLLABORATIVE CFDA 93.959 Yes Yes Yes Yes Yes PERSPECTIVES INC Yes Yes CFDA 93.788 19,723 1,040 <td< td=""><td></td><td>·</td><td></td><td></td><td></td><td></td></td<>		·				
CFDA 93.667 659,336 CFDA 93.674 12,181 CFDA 93.778 6,795,704 GFDA 93.778 OTTER TAIL COUNTY Yes Yes OTEA 10.561 444,006 CFDA 93.525 140 CFDA 93.556 30,160 CFDA 93.558 533,814 CFDA 93.563 1,078,482 CFDA 93.575 10,538 CFDA 93.575 10,538 CFDA 93.627 650,232 CFDA 93.645 16,578 CFDA 93.667 419,034 CFDA 93.667 419,034 CFDA 93.776 541 CFDA 93.778 1,945,536 CFDA 93.959 10,040 PACT FOR FAMILIES COLLABORATIVE Yes Yes CFDA 93.959 169,795 CFDA 93.788 19,723 189,518 19,723 189,518 19		·				
CFDA 93.674 12,181 CFDA 93.767 1,391 CFDA 93.778 6,795,704						
CFDA 93.767 CFDA 93.778						
CFDA 93.778 6,795,704 / 13,458,550 OTTER TAIL COUNTY Yes Yes CFDA 10.561 444,006 CFDA 93.525 140 CFDA 93.556 30,160 CFDA 93.556 30,160 CFDA 93.558 533,814 CFDA 93.563 1,078,482 CFDA 93.566 1,066 CFDA 93.575 10,538 CFDA 93.590 18,685 CFDA 93.627 650,232 CFDA 93.645 16,578 CFDA 93.645 16,578 CFDA 93.667 419,034 CFDA 93.674 7,863 CFDA 93.767 541 CFDA 93.778 1,945,536 CFDA 93.959 1,040 5,600,879 PACT FOR FAMILIES COLLABORATIVE Yes Yes CFDA 93.959 116,161 PERSPECTIVES INC Yes Yes CFDA 93.788 19,723 189,518 19,723 189,518 19 Yes						
3,458,550						
OTTER TAIL COUNTY CFDA 10.561 444,006 CFDA 93.525 140 CFDA 93.525 30,160 CFDA 93.556 30,160 CFDA 93.558 533,814 CFDA 93.563 1,078,482 CFDA 93.566 1.066 CFDA 93.575 10,538 CFDA 93.590 18,685 CFDA 93.627 CFDA 93.627 CFDA 93.645 16,578 CFDA 93.658 443,164 CFDA 93.667 CFDA 93.674 CFDA 93.674 CFDA 93.767 541 CFDA 93.778 1,945,536 CFDA 93.959 116,161 PERSPECTIVES INC Yes	CFDA 93.776					
CFDA 10.561						
CFDA 93.525 140 CFDA 93.556 30,160 CFDA 93.558 533,814 CFDA 93.563 1,078,482 CFDA 93.566 1,066 CFDA 93.575 10,538 CFDA 93.590 18,685 CFDA 93.627 650,232 CFDA 93.645 16,578 CFDA 93.658 443,164 CFDA 93.667 419,034 CFDA 93.674 7,863 CFDA 93.778 1,945,536 CFDA 93.778 1,945,536 CFDA 93.959 169,795 CFDA 93.959 169,795 CFDA 93.959 169,795 CFDA 93.788 19,723 TENDE COUNTY Yes	OTTER TAIL COUNTY		Yes	Yes		
CFDA 93.556 30,160 CFDA 93.558 533,814 CFDA 93.563 1,078,482 CFDA 93.566 1,066 CFDA 93.575 10,538 CFDA 93.590 18,685 CFDA 93.627 650,232 CFDA 93.645 16,578 CFDA 93.6667 419,034 CFDA 93.674 7,863 CFDA 93.674 7,863 CFDA 93.778 1,945,536 CFDA 93.78 1,945,536 CFDA 93.959 116,161 PERSPECTIVES INC Yes Yes CFDA 93.959 169,795 CFDA 93.788 19,723 189,518 PINE COUNTY Yes						
CFDA 93.558 533,814 CFDA 93.563 1,078,482 CFDA 93.566 1,066 CFDA 93.575 10,538 CFDA 93.590 18,685 CFDA 93.627 650,232 CFDA 93.645 16,578 CFDA 93.658 443,164 CFDA 93.667 419,034 CFDA 93.674 7,863 CFDA 93.78 1,945,536 CFDA 93.959 116,161 PERSPECTIVES INC Yes Yes CFDA 93.959 169,795 CFDA 93.788 19,723 189,518 PINE COUNTY Yes						
CFDA 93.563	CFDA 93.556	30,160				
CFDA 93.566 CFDA 93.575 10,538 CFDA 93.590 18,685 CFDA 93.627 650,232 CFDA 93.645 16,578 CFDA 93.658 443,164 CFDA 93.667 419,034 CFDA 93.777 541 CFDA 93.778 1,945,536 CFDA 93.959 10,40 5,600,879 PACT FOR FAMILIES COLLABORATIVE CFDA 93.959 116,161 PERSPECTIVES INC Yes Yes CFDA 93.788 19,723 189,518 PINE COUNTY Yes	CFDA 93.558	533,814				
CFDA 93.575	CFDA 93.563	1,078,482				
CFDA 93.590	CFDA 93.566	1,066				
CFDA 93.627 650,232 CFDA 93.645 16,578 CFDA 93.658 443,164 CFDA 93.667 419,034 CFDA 93.674 7,863 CFDA 93.767 541 CFDA 93.778 1,945,536 CFDA 93.959 1,040 PACT FOR FAMILIES COLLABORATIVE Yes Yes CFDA 93.959 116,161 PERSPECTIVES INC Yes Yes CFDA 93.959 169,795 CFDA 93.788 19,723 189,518 PINE COUNTY Yes	CFDA 93.575	10,538				
CFDA 93.645 16,578 CFDA 93.658 443,164 CFDA 93.667 419,034 CFDA 93.674 7,863 CFDA 93.767 541 CFDA 93.778 1,945,536 CFDA 93.959 1,040 PACT FOR FAMILIES COLLABORATIVE Yes Yes CFDA 93.959 116,161 PERSPECTIVES INC Yes Yes CFDA 93.959 169,795 CFDA 93.788 19,723 189,518 PINE COUNTY Yes	CFDA 93.590	18,685				
CFDA 93.658	CFDA 93.627	650,232				
CFDA 93.667 419,034 CFDA 93.674 7,863 CFDA 93.767 541 CFDA 93.778 1,945,536 CFDA 93.959 1,040 PACT FOR FAMILIES COLLABORATIVE Yes Yes CFDA 93.959 116,161 PERSPECTIVES INC Yes Yes CFDA 93.959 169,795 CFDA 93.788 19,723 189,518 PINE COUNTY Yes	CFDA 93.645	16,578				
CFDA 93.674 7,863 CFDA 93.767 541 CFDA 93.778 1,945,536 CFDA 93.959 1,040 PACT FOR FAMILIES COLLABORATIVE Yes Yes CFDA 93.959 116,161 PERSPECTIVES INC Yes Yes CFDA 93.959 169,795 CFDA 93.788 19,723 189,518 PINE COUNTY Yes	CFDA 93.658	443,164				
CFDA 93.767 541 CFDA 93.778 1,945,536 CFDA 93.959 1,040 5,600,879 Yes PACT FOR FAMILIES COLLABORATIVE Yes Yes CFDA 93.959 116,161 PERSPECTIVES INC Yes Yes CFDA 93.959 169,795 CFDA 93.788 19,723 189,518 19,723 PINE COUNTY Yes	CFDA 93.667	419,034				
CFDA 93.778 1,945,536 CFDA 93.959 1,040 5,600,879 7 PACT FOR FAMILIES COLLABORATIVE Yes Yes CFDA 93.959 116,161 PERSPECTIVES INC Yes Yes CFDA 93.959 169,795 19,723 CFDA 93.788 19,723 189,518 PINE COUNTY Yes	CFDA 93.674	7,863				
$ \begin{array}{c ccccccccccccccccccccccccccccccccccc$	CFDA 93.767	541				
5,600,879 Yes Yes	CFDA 93.778	1,945,536				
PACT FOR FAMILIES COLLABORATIVE Yes Yes CFDA 93.959 116,161 PERSPECTIVES INC Yes Yes CFDA 93.959 169,795 CFDA 93.788 19,723 189,518 PINE COUNTY Yes						
CFDA 93.959		5,600,879				
CFDA 93.959	DACT FOR FAMILIES COLLADORATI	WE	Vos	Voc		
PERSPECTIVES INC CFDA 93.959 CFDA 93.788 19,723 189,518 PINE COUNTY Yes Yes Yes Yes			ies	res		
CFDA 93.959 CFDA 93.788 169,795 19,723 189,518 PINE COUNTY Yes	CFDA 93.939	=======================================				
CFDA 93.959 CFDA 93.788 169,795 19,723 189,518 PINE COUNTY Yes	DEDODE CTIVES DIS		3.7	3.7		
CFDA 93.788		1.00 505	Yes	Y es		
PINE COUNTY Yes		·				
PINE COUNTY Yes	CFDA 93./88					
		189,518				
	PINE COUNTY		Yes			
	CFDA 10.561	227,501				

Exhibit 4 (Continued)

Administering Agency		Audit	Crosscutting Findings		Grant noncompliance	
Entity	Total	Report Acceptable	Non- federal	Endoval	and/or interna	
CFDA Number		Acceptable		Federal	control finding	
CFDA 93.556	23,381					
CFDA 93.558	387,180					
CFDA 93.563	703,846					
CFDA 93.566	472					
CFDA 93.575	6,652					
CFDA 93.590	13,543					
CFDA 93.645	12,100					
CFDA 93.658	194,188					
CFDA 93.667	218,959					
CFDA 93.674	4,126					
CFDA 93.767	233					
CFDA 93.778	955,558					
CFDA 93.959	232,963					
	2,980,702					
PIPESTONE COUNTY		Yes	Yes			
CFDA 93.778	27,291					
DOLLY COLDUMY		37	3.7			
POLK COUNTY	426 522	Yes	Yes			
CFDA 10.561	436,533					
CFDA 93.556	35,200					
CFDA 93.558	604,546					
CFDA 93.563	788,892					
CFDA 93.566	844					
CFDA 93.575	4,993					
CFDA 93.590	29,655					
CFDA 93.645	16,165					
CFDA 93.658	279,563					
CFDA 93.667	281,194					
CFDA 93.674	15,400					
CFDA 93.767	1 470 816					
CFDA 93.778	1,479,816					
CFDA 93.958	4,475					
CFDA 93.959	$\frac{160,673}{4,137,992}$					
POPE COUNTY		Yes	Yes			
CFDA 10.561	110,846					
CFDA 93.556	2,499					
CFDA 93.558	79,660					
CFDA 93.563	173,392					
CFDA 93.566	269					
CFDA 93.575	2,545					
CFDA 93.590	4,022					

Exhibit 4 (Continued)

Administering Agency		Audit	Crosscutting Findings		Grant noncompliance	
Entity CFDA Number	Total	Report Acceptable	Non- federal	Federal	and/or internal control finding	
CFDA 93.645	2,118					
CFDA 93.658	101,586					
CFDA 93.667	90,664					
CFDA 93.674	7,400					
CFDA 93.767	149					
CFDA 93.778	460,787 1,035,937					
PRAIRIE FIVE COMM ACT CNL	<u></u>	Yes				
CFDA 10.580	17,927					
CFDA 14.231	26,607					
CFDA 93.569	75,568					
CFDA 93.575	726,414					
	846,516					
PROJECT FOR PRIDE IN LIVING		Yes				
CFDA 10.561	29,237					
CFDA 14.228	115,000					
	144,237					
RAMSEY COUNTY		Yes	Yes			
CFDA 10.561	6,144,986					
CFDA 93.090	107,788					
CFDA 93.217	498,702					
CFDA 93.556	315,019					
CFDA 93.558	16,464,100					
CFDA 93.563	11,512,635					
CFDA 93.566	15,923					
CFDA 93.575	1,130,759					
CFDA 93.590	153,984					
CFDA 93.645	103,105					
CFDA 93.658	5,291,417					
CFDA 93.659 CFDA 93.667	510,369					
CFDA 93.669	3,551,684 2,529					
CFDA 93.609 CFDA 93.674	31,651					
CFDA 93.767	2,568					
CFDA 93.707 CFDA 93.778	22,532,450					
CFDA 93.829	33,971					
CFDA 93.959	698,927					
0.2 70.707	69,102,567					
RENVILLE COUNTY		Yes	Yes			
CFDA 10.561	138,087					
CFDA 93.556	49,394					

Exhibit 4 (Continued)

Administering Agency		Audit	Crosscutting Findings		Grant noncompliance
Entity CFDA Number	Total	Report Acceptable	Non- federal	Federal	and/or internal control finding
CFDA 93.558	164,901				
CFDA 93.563	241,250				
CFDA 93.566	350				
CFDA 93.590	6,302				
CFDA 93.596	1,336				
CFDA 93.575	1,803				
CFDA 93.640	250				
CFDA 93.645	5,072				
CFDA 93.658	170,793				
CFDA 93.667	100,983				
CFDA 93.674	6,700				
CFDA 93.767	1,579				
CFDA 93.778	606,579				
CFDA 93.959	760				
	1,496,139				
RICE COUNTY		Yes	Yes		
CFDA 10.561	345,127				
CFDA 93.556	14,321				
CFDA 93.558	405,200				
CFDA 93.563	777,751				
CFDA 93.566	873				
CFDA 93.575	28,278				
CFDA 93.590	14,836				
CFDA 93.645	10,972				
CFDA 93.658	264,411				
CFDA 93.667	324,369				
CFDA 93.674	6,763				
CFDA 93.767	365				
CFDA 93.778	$\frac{1,695,536}{3,888,802}$				
ROSEAU COUNTY	 _	Yes	Yes		
CFDA 10.561	157,456	1 65	105		
CFDA 93.558	109,675				
CFDA 93.563	309,441				
CFDA 93.566	12,532				
CFDA 93.575	2,001				
CFDA 93.590	500				
CFDA 93.645	764				
CFDA 93.658	33,715				
CFDA 93.667	76,481				
CFDA 93.607 CFDA 93.674	1,212				
(FI)A 930/4					

Exhibit 4 (Continued)

Administering Agency		Audit	Crosscutting Findings		Grant noncompliance	
Entity CFDA Number	<u>Total</u>	Report Acceptable	Non- federal	Federal	and/or internal control finding	
CFDA 93.778	494,325 1,198,144					
SCOTT CARVER DAKOTA CAP AGEN	NCY INC	Yes	Yes			
CFDA 10.561	25,342					
CFDA 14.231	123,474					
CFDA 93.569	551,535					
CFDA 93.575	159,360					
	859,711					
SCOTT COUNTY		Yes				
CFDA 10.561	580,237					
CFDA 93.556	215,246					
CFDA 93.558	560,974					
CFDA 93.563	1,682,457					
CFDA 93.566	449					
CFDA 93.575	152,705					
CFDA 93.590	67,991					
CFDA 93.645	42,731					
CFDA 93.658	436,729					
CFDA 93.667	410,726					
CFDA 93.674	8,574					
CFDA 93.778	3,243,962					
	7,402,781					
SE MN AREA AGENCY ON AGING		Yes				
CFDA 93.044	786,316					
CFDA 93.045	769,658					
CFDA 93.053	173,090					
CFDA 93.043	29,142					
CFDA 93.052	232,377					
CFDA 93.778	267,548					
CFDA 93.324	9,782					
CFDA 93.048	8,296					
CFDA 93.071	16,912					
	2,293,121					
SECOND HARVEST HEARTLAND	100 2 =	Yes			Yes	
CFDA 10.568	400,265					
CFDA 10.569	8,073,981					
CFDA 93.624	186,371					
	8,660,617					

Exhibit 4 (Continued)

Administering Agency		Audit	Crosscutting Findings		Grant noncompliance	
Entity CFDA Number	Total	Report Acceptable	Non- federal	Federal	and/or internal control finding	
SECOND HARVEST NORTH CENTRA		Yes	Yes			
CFDA 10.561	45,682					
SEMCAC INC		Yes				
CFDA 10.580	22,500					
CFDA 14.231	26,509					
CFDA 93.569	361,802					
	410,811					
SHERBURNE COUNTY		Yes	Yes			
CFDA 10.561	502,828					
CFDA 93.556	64,202					
CFDA 93.558	455,381					
CFDA 93.563	1,164,187					
CFDA 93.566	1,200					
CFDA 93.575	34,690					
CFDA 93.590	12,345					
CFDA 93.645	15,884					
CFDA 93.658	492,335					
CFDA 93.667	261,561					
CFDA 93.674	8,218					
CFDA 93.778	2,233,179					
CFDA 93.767	663					
	5,246,673					
SIBLEY COUNTY		Yes	Yes		Yes	
CFDA 10.561	153,303					
CFDA 93.556	3,329					
CFDA 93.558	128,119					
CFDA 93.563	235,206					
CFDA 93.566	277					
CFDA 93.575	3,574					
CFDA 93.590	6,492					
CFDA 93.645	1,950					
CFDA 93.658	148,040					
CFDA 93.667	92,947					
CFDA 93.674	791					
CFDA 93.767	149					
CFDA 93.778	617,688 1,391,865					
SOUTH METRO HUMAN SERVICES I		Yes				
CFDA 93.150	220,693	1 65				

Exhibit 4 (Continued)

Administering Agency		Crosscutting Findings		Grant noncompliance	
Entity CFDA Number	Total	Report Acceptable	Non- federal	Federal	and/or internal control finding
SOUTHERN PRAIRIE COMMUNITY	CARE	Yes	Yes		Yes
CFDA 93.624	487,818				
CFDA 93.627	163,069 650,887				
SOUTHWEST HEALTH & HUMAN S	ERVICES	Yes	Yes		
CFDA 10.561	527,192				
CFDA 93.556	117,768				
CFDA 93.558	509,582				
CFDA 93.563	1,207,518				
CFDA 93.566	1,265				
CFDA 93.575	21,039				
CFDA 93.590	18,516				
CFDA 93.645	25,206				
CFDA 93.658	291,910				
CFDA 93.667	541,929				
CFDA 93.674	33,469				
CFDA 93.767	603				
CFDA 93.778	2,541,150				
CFDA 93.959	193,167				
	6,030,314				
SOUTHWEST MN OPPORTUNITY C	OUNCIL	Yes			
CFDA 93.659	120,331				
CFDA 93.658	18,479				
CFDA 93.575	182,551				
CFDA 93.778	69,783				
	391,144				
ST LOUIS COUNTY		Yes			
CFDA 10.561	1,926,171				
CFDA 93.556	167,056				
CFDA 93.558	3,540,812				
CFDA 93.563	3,763,460				
CFDA 93.575	72,123				
CFDA 93.590	104,406				
CFDA 93.645	30,145				
CFDA 93.658	2,892,547				
CFDA 93.667	1,613,802				
CFDA 93.674	43,400				
CFDA 93.778	7,290,511				
CFDA 93.788	252,265				
	21,696,698				

Exhibit 4 (Continued)

Administering Agency		Audit		cutting lings	Grant noncompliance
Entity CFDA Number	Total	Report Acceptable	Non- federal	Federal	and/or internal control finding
ST STEPHEN'S HUMAN SERVICES		Yes			
CFDA 93.959	98,731				
CFDA 14.231	50,000				
	148,731				
STEARNS COUNTY		Yes			
CFDA 10.561	1,114,345				
CFDA 93.150	64,636				
CFDA 93.556	81,010				
CFDA 93.558	1,737,986				
CFDA 93.563	2,330,397				
CFDA 93.566	15,335				
CFDA 93.575	95,578				
CFDA 93.590	8,253				
CFDA 93.645	22,831				
CFDA 93.658	896,313				
CFDA 93.667	637,577				
CFDA 93.674	7,161				
CFDA 93.778	3,528,574				
	10,539,996				
STEARNS-BENTON EMPLOYMENT TE	RNG CN	Yes			
CFDA 93.558	65,931	1 65			
erarr yewee					
STEVENS COUNTY		Yes	Yes		
CFDA 10.561	72,130	1 65	1 05		
CFDA 93.556	8,858				
CFDA 93.558	74,542				
CFDA 93.563	97,621				
CFDA 93.566	180				
CFDA 93.596	2,753				
CFDA 93.590	1,875				
CFDA 93.645	2,765				
CFDA 93.658	85,013				
CFDA 93.667	79,547				
CFDA 93.674	1,256				
CFDA 93.767	69				
CFDA 93.778	331,533				
5.2	758,142				
SWIFT COUNTY		Yes	Yes		
CFDA 10.561	101,810	103	1 03		
CFDA 93.556	11,223				
VI DII 13,330	11,443				

Exhibit 4 (Continued)

Administering Agency		Audit	Crosscutting Findings		Grant noncompliance
Entity CFDA Number	Total	Report Acceptable	Non- federal	Federal	and/or internal control finding
CFDA 93.563	174,293				
CFDA 93.566	250				
CFDA 93.575	1,801				
CFDA 93.590	5,046				
CFDA 93.645	4,454				
CFDA 93.658	100,770				
CFDA 93.667	81,990				
CFDA 93.674	2,968				
CFDA 93.767	124				
CFDA 93.778	533,561				
	1,047,380				
THE LINK		Yes			
CFDA 93.569	50,000				
THE REGISTRY		Yes	Yes		
CFDA 84.412	67,293				
CFDA 93.575	755,415				
	822,708				
THE WAYSIDE HOUSE INC		Yes			
CFDA 93.959	660,117				
CFDA 93.788	131,203				
	791,320				
THINK SMALL		Yes			
CFDA 93.575	3,325,167				
THREE RIVERS COMMUNITY AC	TION, INC	Yes	Yes		
CFDA 10.561	25,613				
CFDA 14.231	49,022				
CFDA 93.569	537,834				
	612,469				
TODD COUNTY		Yes	Yes		
CFDA 10.561	227,797				
CFDA 93.556	1,464				
CFDA 93.558	240,905				
CFDA 93.563	382,832				
CFDA 93.566	566				
CFDA 93.575	2,507				
CFDA 93.590	6,902				
CFDA 93.645	1,773				
CFDA 93.658	182,439				

Exhibit 4 (Continued)

Administering Agency		Audit	Crosscutting Findings		Grant noncompliance	
Entity CFDA Number	Total	Report Acceptable	Non- federal	Federal	and/or internal control finding	
CFDA 93.667	159,108					
CFDA 93.674	3,700					
CFDA 93.767	279					
CFDA 93.778	891,307					
CFDA 93.959	1,480 2,103,059					
TRAVERSE COUNTY		Yes	Yes			
CFDA 10.561	58,976					
CFDA 93.556	2,920					
CFDA 93.588	91,108					
CFDA 93.563	45,320					
CFDA 93.566	147					
CFDA 93.575	440					
CFDA 93.590	2,936					
CFDA 93.645	2,083					
CFDA 93.658	29,554					
CFDA 93.667	45,562					
CFDA 93.674	1,285					
CFDA 93.767	69					
CFDA 93.778	188,900					
	469,300					
TRI-COUNTY ACTION PROGRAM, IN	C	Yes				
CFDA 10.561	35,901					
CFDA 93.569	431,931					
	467,832					
TRI-COUNTY COMMUNITY ACTION,	INC.	Yes	Yes			
CFDA 93.568	363,371					
CFDA 93.569	225,414					
CFDA 10.558	142,057					
CFDA 10.580	26,250					
	757,092					
TRI-VALLEY OPPORTUNITY COUNC	IL INC	Yes				
CFDA 10.580	201,682					
CFDA 93.569	62,056					
CFDA 93.575	141,320					
CFDA 93.667	482,981					
	888,039					
UNITED COMMUNITY ACTION PART	NERSHI	Yes	Yes			
CFDA 10.561	135,743					
CFDA 14.231	163,370					
CFDA 93.525	39,795					

Exhibit 4 (Continued)

dministering Agency		Audit		cutting dings	Grant noncompliance
Entity CFDA Number	Total	Report Acceptable	Non- federal	Federal	and/or internal
CFDA 93.569	353,213				
CFDA 93.575	109,621				
CFDA 93.778	15,235				
	816,977				
UNIVERSITY OF MINNESOTA		Yes			
CFDA 93.624	223,056	1 65			
CFDA 93.569	543,938				
CFDA 93.575	41,964				
CFDA 93.778	1,532,641				
CFDA 93.558	106,703				
CFDA 84.412	119,037				
CFDA 93.658	2,114,543				
CFDA 93.791	199,461				
CFDA 93.917	351,032				
CFDA 93.958	71,640				
CFDA 93.104	34,033				
CFDA 93.761	6,243				
CIDA 93.701	5,344,291				
WABASHA COUNTY		Yes			
CFDA 10.561	237,514				
CFDA 93.558	160,121				
CFDA 93.556	8,482				
CFDA 93.563	218,634				
CFDA 93.566	356				
CFDA 93.575	6,119				
CFDA 93.590	7,137				
CFDA 93.645	3,991				
CFDA 93.658	139,037				
CFDA 93.667	118,814				
CFDA 93.674	5,161				
CFDA 93.767	187				
CFDA 93.778	622,807				
	1,528,360				
WADENA COUNTY		Yes	Yes		Yes
CFDA 10.561	123,570				
CFDA 93.556	26,478				
CFDA 93.558	234,329				
CFDA 93.563	239,007				
CFDA 93.566	314				
CFDA 93.575	3,768				
CFDA 93.590	4,140				
CFDA 93.645	7,840				

Exhibit 4 (Continued)

Administering Agency		Audit		cutting lings	Grant noncompliance
Entity CFDA Number	<u>Total</u>	Report Acceptable	Non- federal	Federal	and/or internal control finding
CFDA 93.658	91,470				
CFDA 93.667	118,632				
CFDA 93.767	168				
CFDA 93.778	672,429				
	1,522,145				
WASHINGTON COUNTY		Yes	Yes		Yes
CFDA 10.561	1,299,171				
CFDA 93.150	11,813				
CFDA 93.566	40,975				
CFDA 93.558	1,389,146				
CFDA 93.563	2,683,043				
CFDA 93.575	82,034				
CFDA 93.590	32,959				
CFDA 93.596	76,181				
CFDA 93.645	31,650				
CFDA 93.658	512,936				
CFDA 93.667	792,177				
CFDA 93.669	546				
CFDA 93.674	15,225				
CFDA 93.778	4,074,222				
CFDA 93.958	21,685				
CFDA 93.959	1,320				
	11,065,083				
WATONWAN COUNTY		Yes	Yes		
CFDA 10.561	102,171				
CFDA 93.556	3,305				
CFDA 93.558	106,023				
CFDA 93.563	232,774				
CFDA 93.566	241				
CFDA 93.575	2,267				
CFDA 93.590	3,088				
CFDA 93.645	2,516				
CFDA 93.658	148,167				
CFDA 93.667	78,631				
CFDA 93.674	24,609				
CFDA 93.767	123				
CFDA 93.778	576,614				
	1,280,529				
WEST CENTRAL MN COMMUNITIES		Yes			
CFDA 10.561	41,262				
CFDA 14.231	8,290				

Exhibit 4 (Continued)

Entity Report Non- and/or interna	Administering Agency		Audit		cutting lings	Grant noncompliance
T73,888	•	Total	Report		Federal	and/or internal control finding
WILKIN COUNTY Yes Yes CFDA 10.561 126,554 17,562 CFDA 93.556 17,562 17,562 CFDA 93.558 78,274 17,562 CFDA 93.563 192,360 121 CFDA 93.566 121 12,155 CFDA 93.575 2,155 12,155 CFDA 93.645 4,828 12,111 CFDA 93.658 36,198 36,198 CFDA 93.667 54,111 11,111 CFDA 93.674 2,099 12,099 CFDA 93.767 66 66 CFDA 93.778 259,114 1776,809 WINONA COUNTY Yes Yes CFDA 93.561 401,825 16,769 CFDA 93.558 408,972 14,600 CFDA 93.558 408,972 14,600 CFDA 93.563 569,210 14,600 CFDA 93.563 569,210 14,600 CFDA 93.575 15,196 15,196 CFDA 93.658 215,236 14,600 CFDA 93.667	CFDA 93.569					
CFDA 10.561 126,554 CFDA 93.556 17,562 CFDA 93.558 78,274 CFDA 93.563 192,360 CFDA 93.566 121 CFDA 93.575 2,155 CFDA 93.590 3,367 CFDA 93.645 4,828 CFDA 93.658 36,198 CFDA 93.674 2,099 CFDA 93.767 66 CFDA 93.778 259,114 776,809 WINONA COUNTY Yes Yes CFDA 10.561 401,825 CFDA 93.556 16,769 CFDA 93.556 16,769 CFDA 93.556 16,769 CFDA 93.556 16,769 CFDA 93.556 1,058 CFDA 93.575 15,196 CFDA 93.575 15,196 CFDA 93.575 15,196 CFDA 93.667 26,1104 CFDA 93.667 26,1104 CFDA 93.669 3,000 CFDA 93.674 1,995 CFDA 93.778 26,104 CFDA 93.778 1,469,265 3,406,218 WORKFORCE DEVELOPMENT, INC. Yes		173,888				
CFDA 93.556 17,562 CFDA 93.558 78,274 CFDA 93.563 192,360 CFDA 93.566 121 CFDA 93.575 2,155 CFDA 93.590 3,367 CFDA 93.645 4,828 CFDA 93.667 54,111 CFDA 93.778 259,114 T76,809 WINONA COUNTY Yes Yes CFDA 93.556 16,769 CFDA 93.556 16,769 CFDA 93.556 16,769 CFDA 93.556 16,769 CFDA 93.558 408,972 CFDA 93.556 1,058 CFDA 93.566 1,058 CFDA 93.575 15,196 CFDA 93.575 15,196 CFDA 93.590 28,494 CFDA 93.658 215,236 CFDA 93.667 261,104 CFDA 93.669 3,000 CFDA 93.674 1,995 CFDA 93.778 1,469,265 3,406,218 WORKFORCE DEVELOPMENT, INC. Yes	WILKIN COUNTY		Yes	Yes		
CFDA 93.558 78,274 CFDA 93.563 192,360 CFDA 93.566 121 CFDA 93.575 2,155 CFDA 93.590 3,367 CFDA 93.645 4,828 CFDA 93.667 54,111 CFDA 93.674 2,099 CFDA 93.778 259,114 T76,809 76,809 WINONA COUNTY Yes CFDA 10.561 401,825 CFDA 93.556 16,769 CFDA 93.558 408,972 CFDA 93.566 1,058 CFDA 93.575 15,196 CFDA 93.575 15,196 CFDA 93.645 13,694 CFDA 93.658 215,236 CFDA 93.667 261,104 CFDA 93.674 1,995 CFDA 93.778 1,469,265 3,406,218 WORKFORCE DEVELOPMENT, INC. Yes	CFDA 10.561	126,554				
CFDA 93.563 192,360 CFDA 93.566 121 CFDA 93.575 2,155 CFDA 93.590 3,367 CFDA 93.645 4,828 CFDA 93.658 36,198 CFDA 93.667 54,111 CFDA 93.767 66 CFDA 93.778 259,114 T76,809 Yes WINONA COUNTY Yes CFDA 10.561 401,825 CFDA 93.556 16,769 CFDA 93.558 408,972 CFDA 93.563 569,210 CFDA 93.566 1,058 CFDA 93.575 15,196 CFDA 93.645 13,694 CFDA 93.658 215,236 CFDA 93.667 261,104 CFDA 93.674 1,995 CFDA 93.767 400 CFDA 93.778 1,469,265 3,406,218 WORKFORCE DEVELOPMENT, INC. Yes	CFDA 93.556	17,562				
CFDA 93.566 121 CFDA 93.575 2,155 CFDA 93.590 3,367 CFDA 93.645 4,828 CFDA 93.658 36,198 CFDA 93.667 54,111 CFDA 93.778 2,099 CFDA 93.778 259,114 2FDA 93.778 259,114 2FDA 93.561 401,825 CFDA 93.556 16,769 CFDA 93.558 408,972 CFDA 93.563 569,210 CFDA 93.566 1,058 CFDA 93.575 15,196 CFDA 93.645 13,694 CFDA 93.658 215,236 CFDA 93.667 261,104 CFDA 93.674 1,995 CFDA 93.778 1,469,265 3,406,218 Yes	CFDA 93.558	78,274				
CFDA 93.575 CFDA 93.590 CFDA 93.645 CFDA 93.658 CFDA 93.667 CFDA 93.667 CFDA 93.767 CFDA 93.778 WINONA COUNTY WINONA COUNTY CFDA 93.556 CFDA 93.556 CFDA 93.556 CFDA 93.558 CFDA 93.563 CFDA 93.563 CFDA 93.575 CFDA 93.575 CFDA 93.575 CFDA 93.575 CFDA 93.575 CFDA 93.575 CFDA 93.560 CFDA 93.575 CFDA 93.560 CFDA 93.575 15,196 CFDA 93.667 CFDA 93.669 CFDA 93.667 CFDA 93.669 CFDA 93.669 CFDA 93.674 CFDA 93.670 CFDA 93.778 1,469,265 3,406,218 WORKFORCE DEVELOPMENT, INC. Yes	CFDA 93.563	192,360				
CFDA 93.590 3,367 CFDA 93.645 4,828 CFDA 93.658 36,198 CFDA 93.667 54,111 CFDA 93.674 2,099 CFDA 93.778 259,114 T76,809 Test Yes WINONA COUNTY Yes Ves Yes CFDA 10.561 401,825 CFDA 93.556 16,769 CFDA 93.558 408,972 CFDA 93.563 569,210 CFDA 93.566 1,058 CFDA 93.575 15,196 CFDA 93.590 28,494 CFDA 93.645 13,694 CFDA 93.658 215,236 CFDA 93.669 3,000 CFDA 93.674 1,995 CFDA 93.778 1,469,265 3,406,218	CFDA 93.566					
CFDA 93.645	CFDA 93.575	2,155				
CFDA 93.658 CFDA 93.667 CFDA 93.667 CFDA 93.674 CFDA 93.767 CFDA 93.778 WINONA COUNTY CFDA 93.556 CFDA 93.556 CFDA 93.558 CFDA 93.560 CFDA 93.575 CFDA 93.575 CFDA 93.575 CFDA 93.575 CFDA 93.575 CFDA 93.580 CFDA 93.580 CFDA 93.590 CFDA 93.645 CFDA 93.658 CFDA 93.667 CFDA 93.667 CFDA 93.667 CFDA 93.667 CFDA 93.669 CFDA 93.669 CFDA 93.674 CFDA 93.778 WORKFORCE DEVELOPMENT, INC. Yes	CFDA 93.590	3,367				
CFDA 93.667 54,111 CFDA 93.767 66 CFDA 93.778 259,114 259,114 776,809 WINONA COUNTY Yes CFDA 10.561 401,825 CFDA 93.556 16,769 CFDA 93.558 408,972 CFDA 93.563 569,210 CFDA 93.566 1,058 CFDA 93.575 15,196 CFDA 93.590 28,494 CFDA 93.645 13,694 CFDA 93.667 261,104 CFDA 93.669 3,000 CFDA 93.67 400 CFDA 93.778 1,469,265 3,406,218 400 WORKFORCE DEVELOPMENT, INC. Yes	CFDA 93.645	4,828				
CFDA 93.674 CFDA 93.767 CFDA 93.778 WINONA COUNTY CFDA 10.561 CFDA 93.556 CFDA 93.556 CFDA 93.558 CFDA 93.563 CFDA 93.566 CFDA 93.575 CFDA 93.575 CFDA 93.590 CFDA 93.645 CFDA 93.645 CFDA 93.658 CFDA 93.667 CFDA 93.667 CFDA 93.669 CFDA 93.669 CFDA 93.674 CFDA 93.778 WORKFORCE DEVELOPMENT, INC. Yes Yes Yes Yes Yes Yes Yes Ye	CFDA 93.658	36,198				
CFDA 93.767 CFDA 93.778 WINONA COUNTY CFDA 10.561 CFDA 93.556 CFDA 93.558 CFDA 93.563 CFDA 93.566 CFDA 93.575 CFDA 93.575 CFDA 93.660 CFDA 93.645 CFDA 93.658 CFDA 93.658 CFDA 93.667 CFDA 93.667 CFDA 93.669 CFDA 93.767 CFDA 93.767 CFDA 93.778 1,469,265 3,406,218 WORKFORCE DEVELOPMENT, INC.	CFDA 93.667	54,111				
CFDA 93.778 WINONA COUNTY Yes Yes CFDA 10.561 401,825 CFDA 93.556 16,769 CFDA 93.558 408,972 CFDA 93.563 569,210 CFDA 93.575 15,196 CFDA 93.590 28,494 CFDA 93.645 13,694 CFDA 93.658 215,236 CFDA 93.667 261,104 CFDA 93.674 1,995 CFDA 93.778 1,469,265 WORKFORCE DEVELOPMENT, INC. Yes	CFDA 93.674	2,099				
WINONA COUNTY Yes Yes CFDA 10.561 401,825 401,825 CFDA 93.556 16,769 408,972 CFDA 93.558 408,972 408,972 CFDA 93.566 1,058 408,972 CFDA 93.575 15,196 408,972 CFDA 93.575 15,196 408,972 CFDA 93.590 28,494 408,972 CFDA 93.645 13,694 408,972 CFDA 93.658 215,236 408,972 CFDA 93.667 261,104 408,972 CFDA 93.669 3,000 400 CFDA 93.767 400 400 CFDA 93.778 1,469,265 3,406,218 408 WORKFORCE DEVELOPMENT, INC. Yes	CFDA 93.767					
WINONA COUNTY CFDA 10.561 401,825 CFDA 93.556 16,769 CFDA 93.558 408,972 CFDA 93.563 569,210 CFDA 93.575 15,196 CFDA 93.575 15,196 CFDA 93.691 CFDA 93.778 1,469,265 3,406,218 WORKFORCE DEVELOPMENT, INC. Yes	CFDA 93.778	259,114				
CFDA 10.561		776,809				
CFDA 10.561	WINONA COUNTY		Yes	Yes		
CFDA 93.556 CFDA 93.558 CFDA 93.563 CFDA 93.566 CFDA 93.575 CFDA 93.575 CFDA 93.590 CFDA 93.645 CFDA 93.658 CFDA 93.658 CFDA 93.667 CFDA 93.667 CFDA 93.669 CFDA 93.674 CFDA 93.767 CFDA 93.778 WORKFORCE DEVELOPMENT, INC. 16,769 17,905 17,469,265		401.825	1 00	1 00		
CFDA 93.558		·				
CFDA 93.563 569,210 CFDA 93.566 1,058 CFDA 93.575 15,196 CFDA 93.590 28,494 CFDA 93.645 13,694 CFDA 93.658 215,236 CFDA 93.667 261,104 CFDA 93.669 3,000 CFDA 93.674 1,995 CFDA 93.767 400 CFDA 93.778 1,469,265 3,406,218 3,406,218						
CFDA 93.566 CFDA 93.575 CFDA 93.590 CFDA 93.645 CFDA 93.658 CFDA 93.667 CFDA 93.667 CFDA 93.669 CFDA 93.674 CFDA 93.767 CFDA 93.778 WORKFORCE DEVELOPMENT, INC. 1,058 1,058 1,058 15,196 15,196 13,694 261,104 261,104 1,995 1,995 1,469,265 3,406,218						
CFDA 93.575 $15,196$ CFDA 93.590 $28,494$ CFDA 93.645 $13,694$ CFDA 93.658 $215,236$ CFDA 93.667 $261,104$ CFDA 93.669 $3,000$ CFDA 93.674 $1,995$ CFDA 93.767 400 CFDA 93.778 $\frac{1,469,265}{3,406,218}$ WORKFORCE DEVELOPMENT, INC. Yes						
CFDA 93.590 28,494 CFDA 93.645 13,694 CFDA 93.658 215,236 CFDA 93.667 261,104 CFDA 93.669 3,000 CFDA 93.674 1,995 CFDA 93.767 400 CFDA 93.778 1,469,265 3,406,218 WORKFORCE DEVELOPMENT, INC. Yes						
CFDA 93.645 CFDA 93.658 CFDA 93.667 CFDA 93.667 CFDA 93.669 CFDA 93.674 CFDA 93.767 CFDA 93.778 WORKFORCE DEVELOPMENT, INC. 13,694 215,236 215,236 261,104 1,995 400 1,995 1,469,265 3,406,218 Yes						
CFDA 93.658 CFDA 93.667 CFDA 93.669 CFDA 93.674 CFDA 93.767 CFDA 93.778 WORKFORCE DEVELOPMENT, INC. 261,104 261,104 1,995 400 1,469,265 3,406,218 Yes						
CFDA 93.667 261,104 CFDA 93.669 3,000 CFDA 93.674 1,995 CFDA 93.767 400 CFDA 93.778 1,469,265 3,406,218 WORKFORCE DEVELOPMENT, INC. Yes		·				
CFDA 93.669 3,000 CFDA 93.674 1,995 CFDA 93.767 400 CFDA 93.778 $\frac{1,469,265}{3,406,218}$ WORKFORCE DEVELOPMENT, INC. Yes						
CFDA 93.674 1,995 CFDA 93.767 400 CFDA 93.778 1,469,265 3,406,218 WORKFORCE DEVELOPMENT, INC. Yes		· · · · · · · · · · · · · · · · · · ·				
CFDA 93.767 400 CFDA 93.778 1,469,265 3,406,218 WORKFORCE DEVELOPMENT, INC. Yes						
CFDA 93.778						
WORKFORCE DEVELOPMENT, INC. Yes						
	WORKEORCE DEVELOPMENT INC		Vec			
UIDII 75.550 5T.5/1		34 391	1 05			
	C. D.1. 75.550					
WRIGHT COUNTY Yes Yes	WRIGHT COUNTY		Yes	Yes		
CFDA 10.561 550,456	CFDA 10.561	550,456				
CFDA 93.556 26,095	CFDA 93.556	26,095				
CFDA 93.558 626,238	CFDA 93.558	626,238				
CFDA 93.563 1,622,898	CFDA 93.563	1,622,898				

Exhibit 4 (Continued)

Administering Agency		Audit		cutting dings	Grant noncompliance	
Entity CFDA Number	Total	Report Acceptable	Non- federal	Federal	and/or internal control finding	
CFDA 93.566	1,306					
CFDA 93.575	34,543					
CFDA 93.590	19,209					
CFDA 93.645	17,227					
CFDA 93.658	901,216					
CFDA 93.667	516,690					
CFDA 93.674	9,600					
CFDA 93.767	510					
CFDA 93.778	2,639,796					
	6,965,784					
WRIGHT COUNTY COMMUNITY A	CTION	Yes				
CFDA 93.569	123,633					
YELLOW MEDICINE COUNTY		Yes	Yes			
CFDA 10.561	102,585					
CFDA 93.556	22,963					
CFDA 93.558	81,657					
CFDA 93.563	168,473					
CFDA 93.566	236					
CFDA 93.575	694					
CFDA 93.590	2,276					
CFDA 93.645	5,409					
CFDA 93.658	36,343					
CFDA 93.667	88,117					
CFDA 93.674	869					
CFDA 93.767	115					
CFDA 93.778	440,370					
	950,107					
MN - DEPARTMENT OF MILITARY AF	FAIRS					
CITY OF BROOKLYN PARK		Yes	Yes			
CFDA 12.401	839					
CITY OF FAIRMONT		Yes				
CFDA 12.401	6,466					
CITY OF SAUK CENTRE		Yes	Yes			
CFDA 10.664	1,700	1 03	1 03			
OI D/1 10.007						

Exhibit 4 (Continued)

Administering Agency		Audit	Crosscutting Findings		Grant noncompliance
Entity CFDA Number	Total	Report Acceptable	Non- federal	Federal	and/or internal control finding
MORRISON COUNTY		Yes	Yes		
CFDA 12.401	4,700				
STARBASE MINNESOTA INC		Yes			
CFDA 12.404	1,484,956				
MN - DEPARTMENT OF MN MANAGEME	NT & BUDGET				
BELTRAMI COUNTY		Yes	Yes		
CFDA 10.665					
CASS COUNTY		Yes	Yes		
CFDA 10.665	174,488	1 00	2 00		
COOK COUNTY		Yes	Yes		
CFDA 10.665	1,967,732				
ITASCA COUNTY		Yes	Yes		
CFDA 10.665	185,618				
LAKE COUNTY		Yes	Yes		
CFDA 10.665	2,434,983	1 65	1 03		
ST LOUIS COUNTY		Yes			
CFDA 10.665	1,597,621	1 00			
MN - DEPARTMENT OF NATURAL RESOU	URCES				
ANOKA COUNTY		Yes	Yes		
CFDA 97.012	8,224				
ARROWHEAD REG DEVELOP COMM		Yes			
CFDA 11.419	14,178				
BECKER COUNTY		Yes	Yes		
CFDA 97.012	7,625	1 00	103		

Exhibit 4 (Continued)

Administering Agency	Audit		Crosscutting Findings		Grant noncompliance
Entity CFDA Number	<u>Total</u>	Report Acceptable	Non- federal	Federal	and/or internal control finding
BELTRAMI COUNTY		Yes	Yes		
CFDA 97.012	12,446				
BLUE EARTH COUNTY		Yes	Yes		
CFDA 97.012	8,333				
CARVER COUNTY		Yes	Yes		
CFDA 97.012	7,610				
CASS COUNTY		Yes	Yes		
CFDA 97.012	12,625				
CHIPPEWA COUNTY		Yes	Yes		
CFDA 97.012	286				
CHISAGO COUNTY		Yes	Yes		
CFDA 97.012	8,375				
CITY OF BRAINERD		Yes			
CFDA 10.664	2,022				
CITY OF DULUTH		Yes	Yes		
CFDA 11.419 CFDA 20.219	75,634 80,664 156,298				
CITY OF EAST GRAND FORKS		Yes			
CFDA 10.664	2,500				
CITY OF OSAKIS		Yes	Yes		
CFDA 10.664	1,200				
CITY OF ST ANTHONY [HENNEPIN]		Yes			
CFDA 97.036	1,933				
CFDA 10.664	2,200				
	4,133				

Exhibit 4 (Continued)

Administering Agency		Audit		cutting lings	Grant noncompliance
Entity CFDA Number	<u>Total</u>	Report Acceptable	Non- federal	Federal	and/or internal control finding
CLEARWATER COUNTY CFDA 97.012	14,458	Yes	Yes		
COOK COUNTY		Yes	Yes		
CFDA 11.419 CFDA 20.219 CFDA 97.012	4,467 72,807 10,084 87,358	100	165		
CROW WING COUNTY		Yes	Yes		
CFDA 97.012	31,967				
DAKOTA COUNTY		Yes	Yes		
CFDA 97.012	58,987				
DOUGLAS COUNTY		Yes	Yes		
CFDA 97.012 CFDA 97.042	27,498 16,739 44,237				
GOODHUE COUNTY		Yes	Yes		
CFDA 20.219 CFDA 97.012 CFDA 97.039 CFDA 97.042	70,088 5,875 45 32,349 108,357				
HENNEPIN COUNTY		Yes	Yes		
CFDA 97.012	32,625				
HOUSTON COUNTY		Yes	Yes		
CFDA 97.012	24,118				
ISANTI COUNTY		Yes	Yes		
CFDA 97.012	15,100				
ITASCA COUNTY		Yes	Yes		
CFDA 10.664 CFDA 20.219 CFDA 97.012	154,526 160,000 9,500 324,026				

Exhibit 4 (Continued)

Administering Agency		Audit	Crosscutting Findings		Grant noncompliance
Entity CFDA Number	Total	Report Acceptable	Non- federal	Federal	and/or internal control finding
KANDIYOHI COUNTY		Yes	Yes		
CFDA 97.012	5,125	165	1 68		
LAKE COUNTY		Yes	Yes		
CFDA 10.664	21,881				
CFDA 11.419	750				
CFDA 97.012	3,875				
01211 771012	26,506				
LE SUEUR COUNTY	10.155	Yes	Yes		
CFDA 97.012	12,157				
MAHNOMEN COUNTY		Yes	Yes		
CFDA 20.219	75,000				
MEEKER COUNTY		Yes	Yes		
CFDA 97.012	16,154				
MILLE LACS COUNTY		Yes	Yes		
CFDA 97.012	5,071				
MORRISON COUNTY		Yes	Yes		
CFDA 97.012	20,550				
NOBLES COUNTY		Yes	Yes		
CFDA 97.012	1,307				
OLMSTED COUNTY		Yes			
CFDA 97.012	5,125				
OTTER TAIL COUNTY		Yes	Yes		
CFDA 97.012	16,449				
PHEASANTS FOREVER, INC		Yes	Yes		
CFDA 10.093	72,176				

Exhibit 4 (Continued)

Administering Agency		Audit	Crosscutting Findings		Grant noncompliance
Entity CFDA Number	Total	Report Acceptable	Non- federal	Federal	and/or internal control finding
POLK COUNTY		Yes	Yes		
CFDA 97.012	12,658	1 00	1 45		
POPE COUNTY		Yes	Yes		
CFDA 97.012	6,458				
RAMSEY COUNTY		Yes	Yes		
CFDA 97.012	23,112				
RICE COUNTY		Yes	Yes		
CFDA 97.012	4,500				
ROSEAU COUNTY		Yes	Yes		
CFDA 97.012	3,258				
SCOTT COUNTY		Yes			
CFDA 97.012	13,436				
SHERBURNE COUNTY		Yes	Yes		
CFDA 97.012	5,750				
ST LOUIS COUNTY		Yes			
CFDA 11.419	11,416				
CFDA 97.012	22,577 33,993				
STEARNS COUNTY		Yes			
CFDA 20.219	25,000	1 00			
CFDA 97.012	4,123				
	29,123				
THREE RIVERS PARK DISTRICT		Yes			
CFDA 10.680	15,744				
TODD COUNTY		Yes	Yes		
CFDA 97.012	3,290				
UNIVERSITY OF MINNESOTA		Yes			
CFDA 10.678	61,450				
CFDA 10.093	51,924				

Exhibit 4 (Continued)

Administering Agency		Audit	Crosscutting Findings		Grant noncompliance
Entity CFDA Number	<u>Total</u>	Report Acceptable	Non- federal	Federal	and/or internal control finding
CFDA 15.608	222,869				
CFDA 15.662	46,213				
CFDA 15.655	4,943				
CFDA 15.634	10,154				
CFDA 10.664	60,406				
CFDA 10.675	224,227 682,186				
WABASHA COUNTY		Yes			
CFDA 97.012	5,875	1 68			
CFDA 97.012					
WASECA COUNTY		Yes	Yes		
CFDA 20.219	13,668				
WASHINGTON COUNTY		Yes	Yes		
CFDA 97.012	21,500	1 68	1 68		
CFDA 97.012 CFDA 97.042	109,665				
CFDA 97.042 CFDA 97.067	179,039				
CI D/1 37.007	310,204				
WINONA COUNTY		Yes	Yes		
CFDA 97.012	10,918				
WRIGHT COUNTY		Yes	Yes		
CFDA 97.012	8,875				
CFDA 97.042	60,019				
CFDA 97.067	225				
	69,119				
MN - DEPARTMENT OF PUBLIC SAFETY					
AITKIN COUNTY		Yes	Yes		
CFDA 20.600	13,713				
CFDA 97.042	19,626				
	33,339				
ALEXANDRA HOUSE		Yes			
CFDA 16.575	843,641				
CFDA 16.736	152,668				
	996,309				
ANOKA COUNTY		Yes	Yes		
CFDA 16.575	75,833				
CFDA 16.742	10,241				
CFDA 20.600	26,669				

Exhibit 4 (Continued)

Administering Agency		Audit	Crosscutting Findings		Grant noncompliance	
Entity CFDA Number	Total	Report Acceptable	Non- federal	Federal	and/or internal control finding	
CFDA 20.608	242,270					
CFDA 20.616	56,539					
CFDA 97.036	499					
CFDA 97.042	126,502					
CFDA 97.067	261,835 800,388					
BECKER COUNTY		Yes	Yes			
CFDA 16.607	11,575					
CFDA 20.600	11,110					
CFDA 20.608	25,095					
CFDA 20.616	8,570					
CFDA 97.042	30,768					
	87,118					
BELTRAMI COUNTY		Yes	Yes			
CFDA 16.593	18,687					
CFDA 16.575	49,430					
CFDA 16.738	277,163					
CFDA 97.042	26,502					
	371,782					
BENTON COUNTY		Yes	Yes			
CFDA 97.042	<u>24,515</u>					
BIG STONE COUNTY		Yes				
CFDA 97.042	24,895					
BLUE EARTH COUNTY		Yes	Yes			
CFDA 11.549	3,100					
CFDA 20.600	39,063					
CFDA 20.616	23,961					
CFDA 20.608	92,660					
CFDA 97.036	7,665					
CFDA 97.042	57,957					
CFDA 97.067	24,168 248,574					
BROWN COUNTY		Yes	Yes			
CFDA 16.575	48,762					
CFDA 97.036	186,028					
CFDA 97.042	22,065					
	256,855					

Exhibit 4 (Continued)

Administering Agency		Audit	Crosscutting Findings		Grant noncompliance	
Entity CFDA Number	Total	Report Acceptable	Non- federal	Federal	and/or internal control finding	
CARLTON COUNTY		Yes	Yes			
CFDA 16.575	52,418					
CFDA 97.042	23,894 76,312					
CARVER COUNTY		Yes	Yes			
CFDA 20.600	3,027					
CFDA 20.616	2,464					
CFDA 20.608	4,750					
CFDA 97.042	51,993					
CFDA 97.067	22,348					
CIBIL 7 New	84,582					
CASA DE ESPERANZA		Yes				
CFDA 16.575	393,540					
CASS COUNTY	42.500	Yes	Yes			
CFDA 16.575	43,598					
CFDA 20.600	6,282					
CFDA 20.608	24,440					
CFDA 20.616	3,480					
CFDA 97.042	28,295 106,095					
CENTRACARE HLTH SYS/ST CLOUD		Yes				
CFDA 16.575	158,081					
CHILDREN'S HEALTH CARE		Yes				
CFDA 16.575	36,238					
CFDA 16.540	44,806					
	81,044					
CHIPPEWA COUNTY		Yes	Yes			
CFDA 16.575	52,269					
CFDA 20.600	1,712					
CFDA 20.616	2,018					
CFDA 20.608	6,875					
CFDA 97.042	8,827					
	71,701					
CHISAGO COUNTY		Yes	Yes			
CFDA 16.575	51,677					
CFDA 20.600	6,848					
CFDA 20.616	3,615					
CFDA 20.608	2,886					

Exhibit 4 (Continued)

Administering Agency		Audit	Crosscutting Findings		Grant noncompliance	
Entity CFDA Number	Total	Report Acceptable	Non- federal	Federal	and/or internal control finding	
CFDA 97.042	8,648					
CFDA 97.067	54,689 128,363					
CITY OF BLOOMINGTON		Yes	Yes			
CFDA 16.575	3,806					
CFDA 97.067	131,000					
	134,806					
CITY OF BRAINERD		Yes				
CFDA 16.607	1,276					
CFDA 20.509	290,557					
CFDA 20.600	7,820					
CFDA 20.616	2,263					
CFDA 20.608	21,901					
	323,817					
CITY OF BROOKLYN PARK		Yes	Yes			
CFDA 20.600	19,360	1 40	1 00			
CFDA 20.616	11,751					
CFDA 20.608	86,509					
	117,620					
CITY OF CROOKSTON		Yes	Yes			
CFDA 97.036	925	1 05	1 05			
CITY OF DULUTH		Yes	Yes			
CFDA 20.205	27,772					
CFDA 20.600	18,680					
CFDA 20.608	273,996					
CFDA 20.616	38,888					
CFDA 20.703	4,949					
CFDA 97.036	314,471					
CFDA 97.042	37,063					
	715,819					
CITY OF EAST GRAND FORKS		Yes				
CFDA 20.608	6,157					
CFDA 20.703	5,950					
CFDA 20.600	5,037					
CFDA 20.616	4,457					
	21,601					

Exhibit 4 (Continued)

Administering Agency		Audit	Crosscutting Findings		Grant noncompliance
Entity CFDA Number	Total	Report Acceptable	Non- federal	Federal	and/or internal control finding
CITY OF FRIDLEY		Yes			
CFDA 16.607	3,689				
CITY OF MANKATO		Yes			
CFDA 16.710	70,000				
CITY OF MAPLE GROVE		Yes			
CFDA 20.600	5,961				
CFDA 20.616	4,455				
CFDA 20.608	19,837 30,253				
CITY OF MINNEAPOLIS		Yes	Yes		
CFDA 16.575	138,140	1 65	1 05		
CFDA 16.742	8,680				
CFDA 20.600	31,478				
CFDA 20.616	37,066				
CFDA 20.608	147,444				
CFDA 97.036	545,080				
CFDA 97.042	30,000				
CFDA 97.067	1,440,444				
	2,378,332				
CITY OF MOORHEAD		Yes			
CFDA 20.600	15,201				
CFDA 20.616	10,374				
CFDA 20.608	17,163				
CFDA 20.703	15,600				
	58,338				
CITY OF PLYMOUTH		Yes			
CFDA 20.600	22,839				
CFDA 20.616	20,414				
CFDA 20.608	61,510				
	104,763				
CITY OF REDWOOD FALLS		Yes			
CFDA 20.106	96,366				
CFDA 97.039	13,413				
	109,779				
CITY OF RICHFIELD		Yes			
CFDA 20.616	85,130				

Exhibit 4 (Continued)

Administering Agency	Administering Agency Aud		Crosscutting Findings		Grant noncompliance
Entity CFDA Number	Total	Report Acceptable	Non- federal	Federal	and/or internal control finding
CITY OF ROCHESTER		Yes			
CFDA 20.608	18,696				
CFDA 20.616	14,925				
CFDA 97.039	41,229				
CFDA 97.042	13,750				
CFDA 97.067	123,235				
	211,835				
CITY OF SOUTH ST PAUL		Yes	Yes		
CFDA 20.600	818				
CFDA 20.616	2,151				
CFDA 20.608	6,887				
	9,856				
CITY OF ST CLOUD		Yes			
CFDA 20.600	142,914	1 20			
CFDA 20.616	65,833				
CFDA 20.608	135,071				
CFDA 20.703	21,078				
	364,896				
CITY OF ST PAUL		Yes	Yes		
CFDA 16.543	440				
CFDA 16.575	48,270				
CFDA 16.742	6,378				
CFDA 20.703	10,118				
CFDA 97.042	29,772				
CFDA 97.047	8,991				
CFDA 97.067	1,161,449				
	1,265,418				
CITY OF WATERVILLE		Yes	Yes		
CFDA 97.036	22,201				
CFDA 97.039	527				
	22,728				
CITY OF WORTHINGTON		Yes			
CFDA 20.600	16,409	1 00			
CFDA 20.608	40,315				
CFDA 20.616	18,048				
CFDA 16.738	200,000				
	274,772				
CLAY COLINTY		37	V		
CLAY COUNTY	52.260	Yes	Yes		
CFDA 16.575	52,269				

Exhibit 4 (Continued)

Administering Agency	Agency Au		Crosscutting Findings		Grant noncompliance	
Entity CFDA Number	<u>Total</u>	Report Acceptable	Non- federal	Federal	and/or internal control finding	
CFDA 97.042	41,174 93,443					
CLEARWATER COUNTY		Yes	Yes			
CFDA 97.042	14,659					
COMMITTEE AGAINST DOMESTIC AF	BUSE, I	Yes	Yes		Yes	
CFDA 16.575	<u>810,997</u>					
COMMUNITY HEALTH SERVICES, IN	C.	Yes	Yes			
CFDA 16.575	354,236					
COMUNIDADES LATINAS UIDAS EN S	SERVIC	Yes				
CFDA 16.575	217,078					
CFDA 16.017	36,831					
	253,909					
COOK COUNTY		Yes	Yes			
CFDA 16.575	47,938					
CFDA 97.042	15,905 63,843					
CORNERSTONE ADVOCACY SERVICE	 E	Yes				
CFDA 16.529	155,435					
CFDA 16.575	1,318,768					
	1,474,203					
CROW WING COUNTY		Yes	Yes			
CFDA 16.543	1,589					
CFDA 97.042	41,060					
CFDA 97.067	108,737 151,386					
DAKOTA COUNTY		Yes	Yes			
CFDA 16.523	22,725					
CFDA 16.575	104,538					
CFDA 97.042	115,105					
CFDA 97.067	529,712 772,080					
DODGE COUNTY		Yes	Yes			
CFDA 20.600	14,105					
CFDA 20.616	716					
CFDA 20.608	504					

Exhibit 4 (Continued)

Administering Agency		Audit	Crosscutting Findings		Grant noncompliance
Entity CFDA Number	Total	Report Acceptable	Non- federal	Federal	and/or internal control finding
CFDA 97.042	20,457 35,782				
EMERGE COMMUNITY DEVELOPMEN	ΙΤ	Yes			
CFDA 16.738	134,598				
EVERGREEN YOUTH & FAMILY SERV	ICE, IN	Yes			
CFDA 16.540	48,948				
CFDA 16.575	219,748 268,696				
FAMILY PARTNERSHIP		Yes			
CFDA 16.575	328,374				
FILLMORE COUNTY		Yes	Yes		
CFDA 16.607	5,204				
CFDA 20.600	11,989 17,193				
FREEBORN COUNTY		Yes	Yes		
CFDA 16.575 CFDA 97.036 CFDA 97.042	130,928 501,082 49,051 681,061				
GOODHUE COUNTY		Yes	Yes		
CFDA 20.600 CFDA 20.616 CFDA 20.608	19,716 6,522 7,200 33,438				
GOVT DEPT OF THE FOND DU LAC BA		Yes			
CFDA 16.575	142,557				
GRAND PORTAGE RESERVATION TRI	BAL C	Yes	Yes		
CFDA 97.042 CFDA 16.575 CFDA 16.588	14,995 58,562 8,338 81,895				
GRANT COUNTY		Yes	Yes		
CFDA 97.042	2,026	1 05	100		

Exhibit 4 (Continued)

Administering Agency			Crosscutting Findings		Grant noncompliance	
Entity CFDA Number	Total	Report Acceptable	Non- federal	Federal	and/or internal control finding	
HENNEPIN COUNTY		Yes	Yes			
CFDA 97.042	464,521					
CFDA 97.067	1,112,943					
CFDA 16.575	105,098					
CFDA 16.738	4,695					
CFDA 16.742	18,180					
CFDA 20.609	38,310					
	1,743,747					
HMONG AMERICAN PARTNERSHIP		Yes				
CFDA 16.575	162,030					
HORIZON PUBLIC HEALTH		Yes	Yes			
CFDA 20.600	25,451	1 03	1 03			
G15/1 20/000						
HOUSTON COUNTY		Yes	Yes			
CFDA 20.600	2,289	1 03	1 03			
CFDA 20.616	3,100					
CFDA 20.608	4,366					
CFDA 97.042	18,709					
01211 7710 12	28,464					
ICANITI COLINITY		37	N.			
ISANTI COUNTY CFDA 16.575	40.900	Yes	Yes			
CFDA 16.575 CFDA 16.588	49,890 13,000					
CFDA 10.388 CFDA 20.600	1,907					
CFDA 20.000 CFDA 97.042	24,108					
CFDA 97.042 CFDA 97.067	31,950					
CIDA 37.007	120,855					
ISD 0704 PROCTOR	ć 5 2 ć	Yes	Yes			
CFDA 20.600	6,536					
ITASCA COUNTY		Yes	Yes			
CFDA 16.738	124,649					
CFDA 20.600	7,202					
CFDA 97.042	41,294					
CFDA 97.067	100,750					
	273,895					
JACKSON COUNTY		Yes	Yes			
CFDA 97.042	19,253					

Exhibit 4 (Continued)

Administering Agency		Audit	Crosscutting Findings		Grant noncompliance	
Entity CFDA Number	Total	Report Acceptable	Non- federal	Federal	and/or internal control finding	
KANABEC COUNTY		Yes	Yes			
CFDA 20.600	4,125	105	103			
CFDA 20.608	10,452					
CFDA 20.616	4,500					
CFDA 97.042	16,196					
61 5710 12	35,273					
KANDIYOHI COUNTY		Yes	Yes			
CFDA 16.588	9,212					
CFDA 20.600	38,601					
CFDA 20.616	16,965					
CFDA 20.608	28,425					
CFDA 97.042	33,822					
	127,025					
LAKE COUNTY		Yes	Yes			
CFDA 16.575	31,805					
CFDA 97.039	302,192					
CFDA 97.042	17,098					
CFDA 97.067	71,686					
	422,781					
LE SUEUR COUNTY		Yes	Yes			
CFDA 16.575	56,152					
CFDA 97.036	78,095					
CFDA 97.042	33,234					
	167,481					
MAHNOMEN COUNTY		Yes	Yes			
CFDA 97.042	10,158					
MAHUBE-OTWA COMMUNITY ACTIO	ON PRT	Yes	Yes			
CFDA 20.600	80,000					
MARSHALL COUNTY		Yes	Yes			
CFDA 97.042	18,226					
CFDA 16.575	46,567					
	64,793					
MAYO CLINIC		Yes				
CFDA 16.575	112,886					

Exhibit 4 (Continued)

Administering Agency		Audit	Crosscutting Findings		Grant noncompliance
Entity CFDA Number	Total	Report Acceptable	Non- federal	Federal	and/or internal control finding
MCLEOD COUNTY		Yes	Yes		
CFDA 97.042	25,079				
MEEKER COUNTY		Yes	Yes		
CFDA 16.575	23,652				
CFDA 97.042	21,157 44,809				
MENDING THE SACRED HOOP		Yes	Yes		
CFDA 16.575	64,262				
METROPOLITAN COUNCIL		Yes			
CFDA 97.067	155,635				
CFDA 97.075	501,783				
	657,418				
MID-MINNESOTA LEGAL ASSISTAN	CE INC	Yes			
CFDA 16.582	211,403				
MILLE LACS COUNTY		Yes	Yes		
CFDA 20.600	5,522				
CFDA 20.608	2,804				
CFDA 20.616	3,368				
CFDA 84.181	1,933				
CFDA 97.042	55,974				
	69,601				
MN COALITION AGAINST SEXUAL A	ASSAUL	Yes		Yes	
CFDA 16.575	191				
CFDA 16.582	52,273				
CFDA 16.588	365,031				
	417,495				
MORRISON COUNTY		Yes	Yes		
CFDA 20.600	20,521				
CFDA 20.608	3,722				
CFDA 20.616	4,000				
CFDA 97.042	23,353 51,596				
MOWER COUNTY		Yes	Yes		
CFDA 97.042	26,573				

Exhibit 4 (Continued)

Administering Agency	Administering Agency		Crosscutting Findings		Findings		Grant noncompliance
Entity CFDA Number	<u>Total</u>	Report Acceptable	Non- federal	Federal	and/or internal control finding		
MPLS AMERICAN INDIAN CENTER, II	NC	Yes					
CFDA 16.540	91,112						
NICOLLET COUNTY		Yes	Yes				
CFDA 97.042	46,167						
NOBLES COUNTY		Yes	Yes				
CFDA 97.042	22,237						
NORMAN COUNTY		Yes	Yes				
CFDA 16.575 CFDA 97.042	39,152 12,846 51,998						
NW REGIONAL DEVELOPMENT COM	MISSIO	Yes					
CFDA 97.067	101,804						
OLMSTED COUNTY		Yes					
CFDA 16.575	1,625						
CFDA 20.600	21,489						
CFDA 20.616	48,331						
CFDA 20.608	107,978						
CFDA 97.042	67,365 246,788						
OTTER TAIL COUNTY		Yes	Yes				
CFDA 20.600	29,796	1 00	1 00				
CFDA 20.608	30,656						
CFDA 20.616	10,530						
CFDA 97.036	98						
CFDA 97.042	52,974						
	124,054						
PACT FOR FAMILIES COLLABORATI	VE	Yes	Yes				
CFDA 16.738	71,178						
PINE COUNTY		Yes					
CFDA 97.042	19,317	103					
POLK COUNTY		Yes	Yes				
CFDA 16.575	83,442	_ 20					
CFDA 97.036	82,455						

Exhibit 4 (Continued)

Administering Agency	ring Agency Audit				Grant noncompliance	
Entity CFDA Number	Total	Report Acceptable	Non- federal	Federal	and/or internal control finding	
CFDA 97.042	27,239					
	193,136					
RAMSEY COUNTY		Yes	Yes			
CFDA 16.575	421,027					
CFDA 16.588	39,082					
CFDA 16.606	112,000					
CFDA 16.738	59,919					
CFDA 20.600	100,402					
CFDA 20.608	372,085					
CFDA 20.616	32,639					
CFDA 97.036	1,612					
CFDA 97.042	197,315					
CFDA 97.067	502,854					
CI DI 77.007	1,838,935					
RENVILLE COUNTY		Yes	Yes			
CFDA 16.575	7,220					
CFDA 20.600	7,547					
CFDA 20.616	4,233					
CFDA 97.042	22,307					
CFDA 97.036	1,500					
	42,807					
RICE COUNTY		Yes	Yes			
CFDA 16.523	21,874	1 03	1 03			
CFDA 16.525	43,507					
CFDA 97.036	85,800					
CFDA 97.030 CFDA 97.042	39,809					
CFDA 97.042	190,990					
	190,990					
ROSEAU COUNTY		Yes	Yes			
CFDA 16.575	70,000					
CFDA 97.042	17,090					
CFDA 97.067	40,423					
	127,513					
SCOTT COUNTY		Yes				
CFDA 97.036	240,740	1 03				
CFDA 97.030 CFDA 97.042	66,371					
CFDA 97.042 CFDA 97.067	19,988					
CIDA 91.001	327,099					
SHERBURNE COUNTY		Yes	Yes			
CFDA 16.575	37,730					
CFDA 16.738	76,133					
222	,					

Exhibit 4 (Continued)

Administering Agency		Audit	Crosscutting Findings				Grant noncompliance
Entity CFDA Number	Total	Report Acceptable	Non- federal	Federal	and/or internal control finding		
CFDA 97.042	51,340						
CFDA 97.067	20,426						
=	185,629						
SIBLEY COUNTY	20.500	Yes	Yes				
CFDA 97.042	29,580						
SOMEPLACE SAFE		Yes	Yes				
CFDA 16.575	932,847						
CFDA 16.582	3,425 936,272						
=							
SOUTH MN REG LEGAL SERVICES INC		Yes					
CFDA 16.575	246,817						
ST LOUIS COUNTY		Yes					
CFDA 11.549	3,358						
CFDA 16.575	1,797						
CFDA 97.042	79,362						
CFDA 97.067	165,994						
=	250,511						
ST PAUL PORT AUTHORITY		Yes					
CFDA 97.036	50,629						
STEARNS COUNTY		Yes					
CFDA 16.523	63,748	105					
CFDA 16.575	90,935						
CFDA 97.039	57,675						
CFDA 97.042	72,934						
- =	285,292						
STEELE COUNTY		Yes	Yes				
CFDA 97.036	772,728						
CFDA 97.042	25,311 798,039						
STEVENS COUNTY	,,,,,,,,,	Yes	Yes				
CFDA 16.575	11,542						
CFDA 97.042	19,171						
_	30,713						
=							

Exhibit 4 (Continued)

Administering Agency		Audit	Crosscutting Findings		Findings		Grant noncompliance
Entity CFDA Number	Total	Report Acceptable	Non- federal	Federal	and/or internal control finding		
SWIFT COUNTY		Yes	Yes				
CFDA 97.042	18,003						
THE LINK		Yes					
CFDA 16.575	115,832						
TODD COUNTY		Yes	Yes				
CFDA 97.042	20,133						
TRAVERSE COUNTY		Yes	Yes				
CFDA 97.036	28,168						
CFDA 97.039	10,672						
CFDA 97.042	16,272						
	55,112						
TUBMAN		Yes					
CFDA 16.575	2,163,163						
CFDA 93.671	84,815						
	2,247,978						
UNIVERSITY OF MINNESOTA		Yes					
CFDA 20.600	75,711						
CFDA 97.039	84,153						
CFDA 97.047	164,648						
CFDA 97.067	34,838						
CFDA 16.575	126,926						
	486,276						
UPPER MN VALLEY REG DEVELOP	COMM	Yes	Yes				
CFDA 97.039	34,733						
WABASHA COUNTY		Yes					
CFDA 20.600	11,991						
CFDA 97.042	20,496						
	32,487						
WADENA COUNTY		Yes	Yes				
CFDA 16.575	50,853						
CFDA 20.600	10,610						
CFDA 20.616	11,491						
CFDA 20.608	15,778						
CFDA 97.042	16,445						
	105,177						

Exhibit 4 (Continued)

Administering Agency Entity CFDA Number Total WASECA COUNTY CFDA 97.036 CFDA 97.042 WASHDIGTON COUNTY Addit Report Report Non- federal Ves Yes 100 Non- federal Federal Non- federal Sederal Non- federal Audit Report Non- federal Sederal Non- federal Audit Report Non- federal Sederal Non- federal Non- federal Sederal Non- federal Non- federal Sederal Non- federal Non- federal Non- federal Sederal Non- federal Non- federa	ternal
CFDA 97.036 325,547 CFDA 97.042 6,895 332,442	
CFDA 97.036 CFDA 97.042 325,547 6,895 332,442	
CFDA 97.042 6,895 332,442	
WACHINGTON COLINTY	
WASHINGTON COUNTY Yes Yes	
CFDA 16.575 131,523	
CFDA 20.600 29,121	
CFDA 20.608 134,329	
CFDA 20.61618,110	
313,083	
WATONWAN COUNTY Yes Yes	
CFDA 97.042 16,225	
WEST CENTRAL MN COMMUNITIES ACTION Yes	
CFDA 16.575 50,418	
WILKIN COUNTY Yes Yes	
CFDA 97.042 17,049	
WINONA COUNTY Yes Yes	
CFDA 16.575 55,886	
CFDA 16.588 12,599	
CFDA 16.738 92,498	
CFDA 20.600 16,137	
CFDA 20.616 7,487	
CFDA 20.608 9,850	
CFDA 97.067 334	
CFDA 97.042 27,936	
$\underline{\underline{\qquad \qquad 222,727}}$	
WRIGHT COUNTY Yes Yes	
CFDA 20.600 5,375	
CFDA 20.616 2,480	
CFDA 20.608 14,274	
<u>22,129</u>	
YELLOW MEDICINE COUNTY Yes Yes	
CFDA 97.042 36,928	

Exhibit 4 (Continued)

Administering Agency		Audit	Crosscutting Findings		Grant noncompliance	
Entity CFDA Number	Total	Report Acceptable	Non- federal	Federal	and/or internal control finding	
MN - DEPARTMENT OF REVENUE						
MAHUBE-OTWA COMMUNITY ACT	ΓΙΟΝ PRT	Yes	Yes			
CFDA 21.009	15,000					
UNITED COMMUNITY ACTION PAR	RTNERSHI	Yes	Yes			
CFDA 21.009	8,530					
MN - DEPARTMENT OF TRANSPORTAT	ΓΙΟΝ					
ANOKA COUNTY		Yes	Yes		Yes	
CFDA 20.205	10,571,223					
ARROWHEAD ECON OPPORTUNITY	Y AGCY	Yes				
CFDA 20.509	1,812,240					
CFDA 20.526	981,600					
	2,793,840					
ARROWHEAD REG DEVELOP COM	M	Yes				
CFDA 20.205	81,250					
CFDA 20.505	533,744					
	614,994					
BECKER COUNTY		Yes	Yes			
CFDA 20.205	48,188					
CFDA 20.509	103,110					
	151,298					
BELTRAMI COUNTY		Yes	Yes			
CFDA 20.205	1,425,101					
BEMIDJI REGIONAL AIRPORT		Yes	Yes		Yes	
CFDA 20.106	1,571,127					
CFDA 11.300	20,161					
	1,591,288					
BIG STONE COUNTY		Yes				
CFDA 20.205	355,977					
BLUE EARTH COUNTY		Yes	Yes			
CFDA 20.205	1,886,288					

Exhibit 4 (Continued)

Administering Agency		Audit	Crosscutting Findings		Grant noncompliance
Entity CFDA Number	Total	Report Acceptable	Non- federal	Federal	and/or internal control finding
BROWN COUNTY		Yes	Yes		
CFDA 20.509	203,700				
CARLTON COUNTY		Yes	Yes		Yes
CFDA 20.106 CFDA 20.205	190,631 2,888 193,519				
CARVER COUNTY		Yes	Yes		
CFDA 20.205	641,965				
CASS COUNTY		Yes	Yes		
CFDA 20.205	1,930,306				
CEDAR VALLEY SERVICES, INC.		Yes	Yes		Yes
CFDA 20.509	731,531				
CFDA 20.526	189,600 921,131				
CHISAGO COUNTY		Yes	Yes		
CFDA 20.205	596,338				
CITY OF BLOOMINGTON		Yes	Yes		
CFDA 20.205	7,974,677				
CFDA 20.219	68,250 8,042,927				
CITY OF BRAINERD		Yes			
CFDA 20.106	1,029,713				
CITY OF BURNSVILLE		Yes			
CFDA 20.205	23,197				
CITY OF COLUMBIA HEIGHTS		Yes			
CFDA 20.205	833,000				
CITY OF CROOKSTON		Yes	Yes		
CFDA 20.106	319,865				
CFDA 20.205	883,665 1,203,530				

Exhibit 4 (Continued)

Administering Agency			Crosscutting Findings		Grant noncompliance	
Entity CFDA Number	Total	Report Acceptable	Non- federal	Federal	and/or internal control finding	
CITY OF DETROIT LAKES		Yes				
CFDA 20.106	2,341,541					
CITY OF DULUTH		Yes	Yes			
CFDA 20.205	1,799,602					
CITY OF ELY		Yes	Yes	Yes		
CFDA 20.106	1,658,517					
CITY OF FAIRMONT		Yes				
CFDA 20.106	4,397					
CFDA 20.205	614,137 618,534					
CITY OF FRIDLEY		Yes				
CFDA 20.205	1,128,015					
CITY OF HECTOR		Yes	Yes			
CFDA 20.106	193,051					
CITY OF HIBBING		Yes	Yes			
CFDA 20.509	100,889					
CITY OF MANKATO		Yes				
CFDA 20.106	172,430					
CFDA 20.205	530,292					
CFDA 20.505	281,658					
CFDA 20.509 CFDA 20.703	517,500 1,700					
CrDA 20.705	1,503,580					
CITY OF MINNEAPOLIS		Yes	Yes			
CFDA 20.205	8,979,573					
CITY OF MOORHEAD		Yes				
CFDA 20.526	365,947					
CFDA 20.106	516,149					
CFDA 20.205	85,650 967,746					

Exhibit 4 (Continued)

Administering Agency	Audit				Grant noncompliance
Entity CFDA Number	Total	Report Acceptable	Non- federal	Federal	and/or internal control finding
CITY OF MORA		Yes			
CFDA 20.106	759,255				
CITY OF MORRIS		Yes	Yes		
CFDA 20.106	2,406,668				
CFDA 20.205	143,081				
CFDA 20.509	115,444 2,665,193				
CITY OF PARK RAPIDS		Yes	Yes		
CFDA 20.106	1,548,663				
CITY OF RAMSEY		Yes	Yes		
CFDA 20.505	282,905				
CITY OF RED WING		Yes			
CFDA 20.205	748,658				
CFDA 20.106	232,796 981,454				
CITY OF REDWOOD FALLS		Yes			
CFDA 20.205	528,439				
CITY OF RICHFIELD		Yes			
CFDA 20.205	214,646				
CITY OF ROCHESTER		Yes			
CFDA 20.106	5,380,156				
CFDA 20.205	3,656,118 9,036,274				
CITY OF SARTELL		Yes	Yes		
CFDA 20.205	1,650,748				
CITY OF SAUK CENTRE		Yes	Yes		
CFDA 20.106	1,752,557				
CITY OF SOUTH ST PAUL		Yes	Yes		
CFDA 20.106	201,267				

Exhibit 4 (Continued)

Administering Agency		Audit	Crosscutting Findings		Grant noncompliance
Entity CFDA Number	Total	Report Acceptable	Non- federal	Federal	and/or internal control finding
CITY OF ST ANTHONY [HENNEPIN]		Yes			
CFDA 20.205	776,581				
CITY OF ST CLOUD		Yes			
CFDA 20.106	816,005				
CITY OF ST LOUIS PARK		Yes			
CFDA 20.205	1,438,400				
CITY OF ST PAUL		Yes	Yes		
CFDA 20.205	762,987				
CITY OF ST PETER		Yes	Yes	Yes	
CFDA 20.205	826,067				
CFDA 20.526	59,167 885,234				
CITY OF TRACY		Yes	Yes		
CFDA 20.106	98,446				
CITY OF WADENA		Yes	Yes		
CFDA 20.106	344,883				
CFDA 20.320	109,033 453,916				
CITY OF WINONA		Yes			
CFDA 20.509	126,976				
CFDA 20.106	717,908 844,884				
CITY OF WORTHINGTON		Yes			
CFDA 20.106 CFDA 20.205	50,230 437,273 487,503				
COOK COUNTY		Yes	Yes		
CFDA 20.106	474,292				
DAKOTA COUNTY		Yes	Yes		
CFDA 20.205 CFDA 20.509	11,865,443 3,000				

Exhibit 4 (Continued)

Administering Agency		Audit	Crosscutting Findings		Grant noncompliance
Entity CFDA Number	Total	Report Acceptable	Non- federal	Federal	and/or internal control finding
CFDA 20.513	89,641 11,958,084				
DODGE COUNTY		Yes	Yes		Yes
CFDA 20.205	1,475,315				
DULUTH AIRPORT AUTHORITY		Yes			
CFDA 20.106	16,986,633				
FILLMORE COUNTY		Yes	Yes		
CFDA 20.205	2,442,590				
CFDA 20.106	237,333 2,679,923				
FREEBORN COUNTY		Yes	Yes		
CFDA 20.205	3,015,919				
GOODHUE COUNTY		Yes	Yes		
CFDA 20.205	1,702				
GOVT DEPT OF THE FOND DU LAC	BAND OF	Yes			
CFDA 20.509	98,991				
HENNEPIN COUNTY		Yes	Yes		
CFDA 20.205	11,871,216				
HOUSTON COUNTY		Yes	Yes		
CFDA 20.106	149,594				
INTERNATIONAL FALLS-KOOCHIC	HING CO	Yes	Yes		
CFDA 20.106	4,042,661				
ISANTI COUNTY		Yes	Yes		
CFDA 20.205	137,070				
CFDA 20.509	429,800 566,870				
ITASCA COUNTY		Yes	Yes		
CFDA 20.205	364,054				

Exhibit 4 (Continued)

Administering Agency		Audit	Crosscutting Findings		Grant noncompliance
Entity CFDA Number	Total	Report Acceptable	Non- federal	Federal	and/or internal control finding
JACKSON COUNTY		Yes	Yes		
CFDA 20.205	1,754,641	103	103		
KANABEC COUNTY		Yes	Yes		
CFDA 20.509	231,843				
KANDIYOHI COUNTY		Yes	Yes		
CFDA 20.205	1,364,487				
LAKE COUNTY		Yes	Yes		
CFDA 20.205 CFDA 20.219	1,211,673 56,253 1,267,926				
LE SUEUR COUNTY		Yes	Yes		
CFDA 20.205	116,365				
MAHNOMEN COUNTY		Yes	Yes		
CFDA 20.106	43,662				
MARSHALL COUNTY		Yes	Yes		
CFDA 20.205	211,648				
MCLEOD COUNTY		Yes	Yes		
CFDA 20.205	59,725				
METROPOLITAN COUNCIL		Yes			
CFDA 20.205	52,086				
CFDA 20.500	537,667				
CFDA 20.505	3,290,397				
CFDA 20.509	1,184,300 5,064,450				
MORRISON COUNTY		Yes	Yes		
CFDA 20.205	587,661				
MOWER COUNTY		Yes	Yes		
CFDA 20.205	142,028				

Exhibit 4 (Continued)

Administering Agency	Audit Report Total Acceptable	Audit	Crosscutting Findings		Grant noncompliance
Entity CFDA Number			Non- federal	Federal	and/or internal control finding
NORMAN COUNTY		Yes	Yes		Yes
CFDA 20.205	408,923	103	1 03		105
NW REGIONAL DEVELOPMENT COM	IMISSIO	Yes			
CFDA 20.505	24,754	103			
OLMSTED COUNTY		Yes			
CFDA 20.205	3,523,703				
CFDA 20.505	504,223 4,027,926				
OTTER TAIL COUNTY		Yes	Yes		
CFDA 20.205	774,632	103	1 03		
PINE COUNTY		Yes			
CFDA 20.205	436,227				
PIPESTONE COUNTY		Yes	Yes		
CFDA 20.205 CFDA 20.600 CFDA 20.608 CFDA 20.616	2,374,126 527 5,184 1,325 2,381,162				
POLK COUNTY		Yes	Yes		
CFDA 20.205	55,997				
PRAIRIE FIVE COMM ACT CNL		Yes			
CFDA 20.509	615,694				
RAMSEY COUNTY		Yes	Yes		
CFDA 20.205	1,661,359				
CFDA 20.319	239,295 1,900,654				
RENVILLE COUNTY		Yes	Yes		
CFDA 20.205	63,986				
CFDA 20.219	4,340				
CFDA 20.608	5,499 73,825				

Exhibit 4 (Continued)

Administering Agency		Audit	Crosscutting Findings		Grant noncompliance
Entity		Report Acceptable	Non- federal	Federal	and/or internal control finding
RICE COUNTY		Yes	Yes		
CFDA 20.205	104,656	1 68	1 68		
ROSEAU COUNTY		Yes	Yes		
CFDA 20.205	61,332	1 03	103		
SCOTT COUNTY		Yes			
CFDA 20.205 CFDA 20.513	2,015,050 301,435 2,316,485				
SEMCAC INC		Yes			
CFDA 20.509	162,178				
SHERBURNE COUNTY		Yes	Yes		
CFDA 20.205	518,158				
SIBLEY COUNTY		Yes	Yes		
CFDA 20.205	709,806				
SOUTHWEST MN OPPORTUNITY COU	INCIL	Yes			
CFDA 20.509	257,759				
ST LOUIS COUNTY		Yes			
CFDA 20.205	12,110,880				
STEARNS COUNTY		Yes			
CFDA 20.205	1,308,293				
STEVENS COUNTY		Yes	Yes		
CFDA 20.205	362,417				
SWIFT COUNTY		Yes	Yes		
CFDA 20.205	2,705,986				
THREE RIVERS COMMUNITY ACTION	I, INC	Yes	Yes		
CFDA 20.509	770,700				

Exhibit 4 (Continued)

Administering Agency	Total	Audit Report Acceptable	Crosscutting Findings		Grant noncompliance
Entity CFDA Number			Non- federal	Federal	and/or internal control finding
CFDA 20.526	2,762 773,462				
THREE RIVERS PARK DISTRICT		Yes			
CFDA 20.205	7,260,776				
TODD COUNTY		Yes	Yes		
CFDA 20.205	218,941				
TRAVERSE COUNTY		Yes	Yes		
CFDA 20.205	448,652				
TRI-COUNTY ACTION PROGRAM, IN		Yes			
CFDA 20.509	412,728				
TRI-VALLEY OPPORTUNITY COUNC	CIL INC	Yes			
CFDA 20.509	658,568				
CFDA 20.513	100,000				
CFDA 20.526	189,600 948,168				
UNITED COMMUNITY ACTION PART	ΓNERSHI	Yes	Yes		
CFDA 20.509	923,602				
CFDA 20.513	85,003 1,008,605				
UNIVERSITY OF MINNESOTA		Yes			
CFDA 20.000	354,123				
CFDA 20.215	38,514 392,637				
WABASHA COUNTY		Yes			
CFDA 20.205	263,738				
WADENA COUNTY		Yes	Yes		
CFDA 20.509	214,355				
WASECA COUNTY		Yes	Yes		
CFDA 20.205	1,344,750				
WASHINGTON COUNTY		Yes	Yes		
CFDA 20.205	186,496				

Exhibit 4 (Continued)


Administering Agency		Audit Report Acceptable	Crosscutting Findings		Grant noncompliance
Entity CFDA Number	Total		Non- federal	Federal	and/or internal control finding
CFDA 20.513	58,456				
	244,952				
WATONWAN COUNTY		Yes	Yes		
CFDA 20.205	329,321				
CFDA 20.509	92,050 421,371				
WEST CENTRAL INITIATIVE		Yes			
CFDA 20.505	9,234				
CFDA 20.205	1,175				
	10,409				
WILKIN COUNTY		Yes	Yes		
CFDA 20.205	527,298	105	1 65		
WINONA COUNTY		Yes	Yes		
CFDA 20.205	16,886				
WRIGHT COUNTY		Yes	Yes		
CFDA 20.205	1,285,201				
YELLOW MEDICINE COUNTY		Yes	Yes		
CFDA 20.205	172,335				
MN - EMERGENCY MEDICAL SERVICE	ES BOARD				
CHILDREN'S HEALTH CARE		Yes			
CFDA 93.127	96,868				
					
MN - GOVERNOR'S OFFICE					
ISD 0051 FOLEY		Yes	Yes		
CFDA 84.367	59,035				
MN - JUDICIAL					
HENNEPIN COUNTY		Yes	Yes		
CFDA 20.608	187,901				
UNIVERSITY OF MINNESOTA		Yes			
CFDA 10.561	6,349,903				

Exhibit 4 (Continued)

Administering Agency	Total	Audit Report Acceptable	Crosscutting Findings		Grant
Entity CFDA Number			Non- federal	Federal	noncompliance and/or internal control finding
MN - MNSURE					
ARROWHEAD ECON OPPORTUNITY A	AGCY	Yes			
CFDA 93.525	210,000				
JUSTUS HEALTH (FKA MINNESOTA A	AIDS PR	Yes			
CFDA 93.525	7,770				
CFDA 93.778	8,872				
	16,642				
MID-MINNESOTA LEGAL ASSISTANC	E INC	Yes			Yes
CFDA 93.525	224,701				
MINNESOTA COUNCIL OF CHURCHES	\$	Yes	Yes		
CFDA 93.525	9,170	1 03	1 05		
93.023					
NORTHWEST COMMUNITY ACTION I	NC	Yes			
CFDA 93.525	116,228				
CFDA 93.778	8,566				
	124,794				
SOUTHWEST MN OPPORTUNITY COU	INCIL	Yes			
CFDA 93.778	141,735				
UNITED COMMUNITY ACTION PARTS	NERSHI	Yes	Yes		
CFDA 93.525	317,125				
UNIVERSITY OF MINNESOTA		Yes			
CFDA 93.525	6,855				
WEST CENTRAL MN COMMUNITIES A	ACTION	Yes			
CFDA 93.525	11,390	1 00			
MN - OFFICE OF THE SECRETARY OF ST	ATE				
MARSHALL COUNTY	7. T. E.	Yes	Yes		
CFDA 90.401	2,254		2 25		
MN - POLLUTION CONTROL AGENCY					
SCOTT COUNTY		Yes			
CFDA 66.460	107,888				

Exhibit 4 (Continued)

Administering Agency		Audit Report Acceptable	Crosscutting Findings		Grant noncompliance
Entity CFDA Number	Total		Non- federal	Federal	and/or internal control finding
SIBLEY COUNTY		Yes	Yes		
CFDA 66.460	81,319				
UNIVERSITY OF MINNESOTA		Yes			
CFDA 66.000	15,519				
CFDA 66.605	77,096				
CFDA 66.460	252,119				
CFDA 66.419	1,480				
	346,214				
MN - STATE ARTS BOARD					
UNIVERSITY OF MINNESOTA		Yes			
CFDA 45.002	110,000				
MN - TRIAL COURTS					
ANOKA COUNTY		Yes	Yes		
CFDA 16.585	46,644				
BECKER COUNTY		Yes	Yes		
CFDA 16.575	33,147				
CASS COUNTY		Yes	Yes		
CFDA 20.608	104,393				
CROW WING COUNTY		Yes	Yes		
CFDA 20.608	91,192				
OTTER TAIL COUNTY		Yes	Yes		
CFDA 20.616	127,133				
Grand Total	1,612,642,640				






EXHIBIT 5

SUMMARY OF NONFEDERAL CROSSCUTTING FINDINGS

The following exhibit is a summary of nonfederal crosscutting findings by subrecipient entity. Nonfederal crosscutting findings are findings that do not pertain to federal programs. The finding is reported in the independent auditor's report on internal control over financial reporting based on an audit of financial statements performed in accordance with government auditing standards or noncompliance with Minnesota statutes. This exhibit is a complement to Exhibit 4 as it categorizes the crosscutting findings. Findings are classified into one of the following categories:

- Financial reporting (including audit adjustments and prior period restatements)
- Cash management/revenues (receivables, investments, etc.)
- Expenditures (purchasing, payroll, etc.)
- Capital assets
- State and local compliance (claims and disbursements, contracting and bidding, deposits and investments, public indebtedness, conflicts of interest, other)
- Security for bank deposits
- Segregation of duties
- General administration, adequacy/propriety of procedures




Exhibit 5

State of Minnesota Office of the State Auditor Statewide Single Audit

Summary of Nonfederal Crosscutting Findings by Agency Type For the Year Ended June 30, 2018

CITIES

CITY OF BLOOMINGTON

Internal Control/Management Findings State and Local Compliance

CITY OF BROOKLYN PARK

Internal Control/Management Findings Financial Reporting Security for Bank Deposits

CITY OF CROOKSTON

Internal Control/Management Findings Financial Reporting

CITY OF DULUTH

Internal Control/Management Findings Expenditures

CITY OF ELY

Internal Control/Management Findings Segregation of Duties

CITY OF GROVE CITY

Internal Control/Management Findings
Financial Reporting
Security for Bank Deposits
Segregation of Duties

CITY OF HECTOR

Internal Control/Management Findings Segregation of Duties

CITY OF HIBBING

Internal Control/Management Findings Financial Reporting Segregation of Duties

CITY OF KELLIHER

Internal Control/Management Findings Expenditures Segregation of Duties

CITY OF MINNEAPOLIS

Internal Control/Management Findings
Financial Reporting
State and Local Compliance
General Administration - Adequacy/Propriety of Procedures

State of Minnesota Office of the State Auditor Statewide Single Audit

Summary of Nonfederal Crosscutting Findings by Agency Type For the Year Ended June 30, 2018

CITIES (continued)

CITY OF MORRIS

Internal Control/Management Findings Financial Reporting

CITY OF OSAKIS

Internal Control/Management Findings
Financial Reporting
Segregation of Duties
General Administration - Adequacy/Propriety of Procedures

CITY OF PARK RAPIDS

Internal Control/Management Findings Financial Reporting Segregation of Duties

CITY OF RAMSEY

Internal Control/Management Findings Financial Reporting

CITY OF SARTELL

Internal Control/Management Findings Financial Reporting Segregation of Duties

CITY OF SAUK CENTRE

Internal Control/Management Findings Financial Reporting Segregation of Duties

CITY OF SHERBURN

Internal Control/Management Findings Financial Reporting Segregation of Duties

CITY OF SOUTH ST PAUL

Internal Control/Management Findings Cash Management/Revenues

CITY OF ST PAUL

Internal Control/Management Findings State and Local Compliance

CITY OF ST PETER

Internal Control/Management Findings Segregation of Duties

State of Minnesota Office of the State Auditor Statewide Single Audit

Summary of Nonfederal Crosscutting Findings by Agency Type For the Year Ended June 30, 2018

CITIES (continued)

CITY OF TRACY

Internal Control/Management Findings Financial Reporting Segregation of Duties

CITY OF WADENA

Internal Control/Management Findings Financial Reporting Security for Bank Deposits

CITY OF WATERVILLE

Internal Control/Management Findings Financial Reporting Segregation of Duties

COUNTIES

AITKIN COUNTY

Internal Control/Management Findings
Financial Reporting
State and Local Compliance

Segregation of Duties

General Administration - Adequacy/Propriety of Procedures

ANOKA COUNTY

Internal Control/Management Findings

Financial Reporting

General Administration - Adequacy/Propriety of Procedures

BECKER COUNTY

Internal Control/Management Findings

Financial Reporting

State and Local Compliance

Segregation of Duties

General Administration - Adequacy/Propriety of Procedures

BELTRAMI COUNTY

Internal Control/Management Findings

Financial Reporting

Expenditures

State and Local Compliance

Segregation of Duties

BENTON COUNTY

Internal Control/Management Findings

Financial Reporting

Cash Management/Revenues

Expenditures

State and Local Compliance

Segregation of Duties

State of Minnesota Office of the State Auditor Statewide Single Audit

Summary of Nonfederal Crosscutting Findings by Agency Type For the Year Ended June 30, 2018

COUNTIES (continued)

BLUE EARTH COUNTY

Internal Control/Management Findings

Financial Reporting

State and Local Compliance

Security for Bank Deposits

General Administration - Adequacy/Propriety of Procedures

BROWN COUNTY

Internal Control/Management Findings

State and Local Compliance

CARLTON COUNTY

Internal Control/Management Findings

Capital Assets

Segregation of Duties

General Administration - Adequacy/Propriety of Procedures

CARVER COUNTY

Internal Control/Management Findings

State and Local Compliance

General Administration - Adequacy/Propriety of Procedures

CASS COUNTY

Internal Control/Management Findings

Expenditures

State and Local Compliance

General Administration - Adequacy/Propriety of Procedures

CHIPPEWA COUNTY

Internal Control/Management Findings

Financial Reporting

Cash Management/Revenues

State and Local Compliance

CHISAGO COUNTY

Internal Control/Management Findings

Segregation of Duties

General Administration - Adequacy/Propriety of Procedures

CLAY COUNTY

Internal Control/Management Findings

Segregation of Duties

CLEARWATER COUNTY

Internal Control/Management Findings

Segregation of Duties

General Administration - Adequacy/Propriety of Procedures

State of Minnesota Office of the State Auditor Statewide Single Audit

Summary of Nonfederal Crosscutting Findings by Agency Type For the Year Ended June 30, 2018

COUNTIES (continued)

COOK COUNTY

Internal Control/Management Findings

Financial Reporting

Segregation of Duties

General Administration - Adequacy/Propriety of Procedures

CROW WING COUNTY

Internal Control/Management Findings

Financial Reporting

DAKOTA COUNTY

Internal Control/Management Findings

State and Local Compliance

General Administration - Adequacy/Propriety of Procedures

DODGE COUNTY

Internal Control/Management Findings

Financial Reporting

Cash Management/Revenues

Expenditures

Security for Bank Deposits

Segregation of Duties

DOUGLAS COUNTY

Internal Control/Management Findings

State and Local Compliance

Segregation of Duties

FILLMORE COUNTY

Internal Control/Management Findings

Financial Reporting

Segregation of Duties

FREEBORN COUNTY

Internal Control/Management Findings

Financial Reporting

State and Local Compliance

GOODHUE COUNTY

Internal Control/Management Findings

Financial Reporting

State and Local Compliance

Segregation of Duties

GRANT COUNTY

Internal Control/Management Findings

General Administration - Adequacy/Propriety of Procedures

State of Minnesota Office of the State Auditor Statewide Single Audit

Summary of Nonfederal Crosscutting Findings by Agency Type For the Year Ended June 30, 2018

COUNTIES (continued)

HENNEPIN COUNTY

Internal Control/Management Findings

Expenditures

State and Local Compliance

HOUSTON COUNTY

Internal Control/Management Findings

State and Local Compliance

Segregation of Duties

General Administration - Adequacy/Propriety of Procedures

ISANTI COUNTY

Internal Control/Management Findings

Segregation of Duties

General Administration - Adequacy/Propriety of Procedures

ITASCA COUNTY

Internal Control/Management Findings

Financial Reporting

Cash Management/Revenues

State and Local Compliance

Segregation of Duties

General Administration - Adequacy/Propriety of Procedures

JACKSON COUNTY

Internal Control/Management Findings

Financial Reporting

State and Local Compliance

Segregation of Duties

KANABEC COUNTY

Internal Control/Management Findings

Financial Reporting

State and Local Compliance

Segregation of Duties

General Administration - Adequacy/Propriety of Procedures

KANDIYOHI COUNTY

Internal Control/Management Findings

Financial Reporting

State and Local Compliance

Segregation of Duties

LAKE COUNTY

Internal Control/Management Findings

Segregation of Duties

General Administration - Adequacy/Propriety of Procedures

State of Minnesota Office of the State Auditor Statewide Single Audit

Summary of Nonfederal Crosscutting Findings by Agency Type For the Year Ended June 30, 2018

COUNTIES (continued)

LE SUEUR COUNTY

Internal Control/Management Findings
Financial Reporting
State and Local Compliance
Segregation of Duties

MAHNOMEN COUNTY

Internal Control/Management Findings Segregation of Duties

MARSHALL COUNTY

Internal Control/Management Findings Financial Reporting

MCLEOD COUNTY

Internal Control/Management Findings
Cash Management/Revenues
State and Local Compliance
Security for Bank Deposits
General Administration - Adequacy/Propriety of Procedures

MEEKER COUNTY

Internal Control/Management Findings
Financial Reporting
State and Local Compliance
Segregation of Duties

MILLE LACS COUNTY

Internal Control/Management Findings Segregation of Duties

MORRISON COUNTY

Internal Control/Management Findings
State and Local Compliance
Security for Bank Deposits
Segregation of Duties
General Administration - Adequacy/Propriety of Procedures

MOWER COUNTY

Internal Control/Management Findings Financial Reporting Cash Management/Revenues Segregation of Duties

NICOLLET COUNTY

Internal Control/Management Findings
Financial Reporting
State and Local Compliance
Security for Bank Deposits

State of Minnesota Office of the State Auditor Statewide Single Audit

Summary of Nonfederal Crosscutting Findings by Agency Type For the Year Ended June 30, 2018

COUNTIES (continued)

NOBLES COUNTY

Internal Control/Management Findings

Financial Reporting

Cash Management/Revenues

Expenditures

Segregation of Duties

NORMAN COUNTY

Internal Control/Management Findings

State and Local Compliance

Segregation of Duties

General Administration - Adequacy/Propriety of Procedures

OTTER TAIL COUNTY

Internal Control/Management Findings

Financial Reporting

Capital Assets

State and Local Compliance

Segregation of Duties

General Administration - Adequacy/Propriety of Procedures

PIPESTONE COUNTY

Internal Control/Management Findings

Financial Reporting

POLK COUNTY

Internal Control/Management Findings

Financial Reporting

Expenditures

Capital Assets

State and Local Compliance

Segregation of Duties

General Administration - Adequacy/Propriety of Procedures

POPE COUNTY

Internal Control/Management Findings

Financial Reporting

RAMSEY COUNTY

Internal Control/Management Findings

State and Local Compliance

RENVILLE COUNTY

Internal Control/Management Findings

Financial Reporting

Security for Bank Deposits

State of Minnesota Office of the State Auditor Statewide Single Audit

Summary of Nonfederal Crosscutting Findings by Agency Type For the Year Ended June 30, 2018

COUNTIES (continued)

RICE COUNTY

Internal Control/Management Findings

Cash Management/Revenues

Expenditures

State and Local Compliance

Segregation of Duties

General Administration - Adequacy/Propriety of Procedures

ROSEAU COUNTY

Internal Control/Management Findings

State and Local Compliance

Segregation of Duties

General Administration - Adequacy/Propriety of Procedures

SHERBURNE COUNTY

Internal Control/Management Findings

Financial Reporting

State and Local Compliance

SIBLEY COUNTY

Internal Control/Management Findings

Financial Reporting

Expenditures

State and Local Compliance

STEELE COUNTY

Internal Control/Management Findings

Financial Reporting

Expenditures

State and Local Compliance

Segregation of Duties

STEVENS COUNTY

Internal Control/Management Findings

Financial Reporting

SWIFT COUNTY

Internal Control/Management Findings

Financial Reporting

State and Local Compliance

Segregation of Duties

General Administration - Adequacy/Propriety of Procedures

TODD COUNTY

Internal Control/Management Findings

Financial Reporting

State and Local Compliance

Segregation of Duties

State of Minnesota Office of the State Auditor Statewide Single Audit

Summary of Nonfederal Crosscutting Findings by Agency Type For the Year Ended June 30, 2018

COUNTIES (continued)

TRAVERSE COUNTY

Internal Control/Management Findings

Financial Reporting

State and Local Compliance

Segregation of Duties

General Administration - Adequacy/Propriety of Procedures

WADENA COUNTY

Internal Control/Management Findings

State and Local Compliance

General Administration - Adequacy/Propriety of Procedures

WASECA COUNTY

Internal Control/Management Findings

Financial Reporting

State and Local Compliance

Segregation of Duties

WASHINGTON COUNTY

Internal Control/Management Findings

Financial Reporting

State and Local Compliance

WATONWAN COUNTY

Internal Control/Management Findings

Financial Reporting

State and Local Compliance

Security for Bank Deposits

WILKIN COUNTY

Internal Control/Management Findings

Financial Reporting

State and Local Compliance

Segregation of Duties

General Administration - Adequacy/Propriety of Procedures

WINONA COUNTY

Internal Control/Management Findings

Expenditures

State and Local Compliance

Security for Bank Deposits

Segregation of Duties

WRIGHT COUNTY

Internal Control/Management Findings

State and Local Compliance

State of Minnesota Office of the State Auditor Statewide Single Audit

Summary of Nonfederal Crosscutting Findings by Agency Type For the Year Ended June 30, 2018

COUNTIES (continued)

YELLOW MEDICINE COUNTY

Internal Control/Management Findings Financial Reporting State and Local Compliance

NONPROFIT AGENCIES

ALLINA HEALTH SYSTEM

Internal Control/Management Findings
General Administration - Adequacy/Propriety of Procedures

AMHERST H. WILDER FOUNDATION

Internal Control/Management Findings Financial Reporting

CAP OF SUBURBAN HENNEPIN

Internal Control/Management Findings Financial Reporting Segregation of Duties

CATHOLIC CHARITIES OF THE ARCHDIOCESE

Internal Control/Management Findings Financial Reporting

CEDAR VALLEY SERVICES, INC.

Internal Control/Management Findings Financial Reporting

CENTRAL MN COUNCIL ON AGING

Internal Control/Management Findings Financial Reporting

CENTRAL MN LEGAL SERVICES

Internal Control/Management Findings Financial Reporting Segregation of Duties

CHILD CARE AND NUTRITION INC

Internal Control/Management Findings Financial Reporting Segregation of Duties

CHILD CARE CHOICES INC. DBA MILESTONES

Internal Control/Management Findings Segregation of Duties

COMMITTEE AGAINST DOMESTIC ABUSE, INC.

Internal Control/Management Findings Financial Reporting

State of Minnesota Office of the State Auditor Statewide Single Audit

Summary of Nonfederal Crosscutting Findings by Agency Type For the Year Ended June 30, 2018

NONPROFIT AGENCIES (continued)

COMMUNITY HEALTH SERVICES, INC.

Internal Control/Management Findings
Financial Reporting
Segregation of Duties

INDIGENOUS PEOPLES TASK FORCE

Internal Control/Management Findings Financial Reporting Segregation of Duties

LAKES & PINES COMM ACT COUNCIL

Internal Control/Management Findings
Financial Reporting
General Administration - Adequacy/Propriety of Procedures

LATINO ECONOMIC DEVELOPMENT CENTER

Internal Control/Management Findings
Financial Reporting
General Administration - Adequacy/Propriety of Procedures

LEECH LAKE TRIBAL COLLEGE, INC.

Internal Control/Management Findings
Financial Reporting
General Administration - Adequacy/Propriety of Procedures

MAHUBE-OTWA COMMUNITY ACTION PRTNSHP

Internal Control/Management Findings Financial Reporting Expenditures

MENDING THE SACRED HOOP

Internal Control/Management Findings Segregation of Duties

METRO CENTER FOR INDEPENDENT LIVING

Internal Control/Management Findings Expenditures

MINNESOTA COUNCIL OF CHURCHES

Internal Control/Management Findings Segregation of Duties

MPLS MEDICAL RESEARCH FOUNDATION

Internal Control/Management Findings Financial Reporting

NATIONAL RURAL HEALTH RESOURCE CTR

Internal Control/Management Findings Financial Reporting

------g

State of Minnesota Office of the State Auditor Statewide Single Audit

Summary of Nonfederal Crosscutting Findings by Agency Type For the Year Ended June 30, 2018

NONPROFIT AGENCIES (continued)

NEXUS

Internal Control/Management Findings Financial Reporting

NORTH COUNTY FOOD BANK, INC

Internal Control/Management Findings Financial Reporting

PARTNERS IN NUTRITION

Internal Control/Management Findings
Financial Reporting
General Administration - Adequacy/Propriety of Procedures

PERSPECTIVES INC

Internal Control/Management Findings Financial Reporting Segregation of Duties

PHEASANTS FOREVER, INC

Internal Control/Management Findings Segregation of Duties

SCOTT CARVER DAKOTA CAP AGENCY INC

Internal Control/Management Findings Financial Reporting Segregation of Duties

SE MN CTR FOR INDEPENDENT LIVING

Internal Control/Management Findings
Financial Reporting

SECOND HARVEST NORTH CENTRAL FOOD BANK

Internal Control/Management Findings Financial Reporting

SOMEPLACE SAFE

Internal Control/Management Findings Financial Reporting Segregation of Duties

THE REGISTRY

Internal Control/Management Findings Expenditures Segregation of Duties

THREE RIVERS COMMUNITY ACTION, INC

Internal Control/Management Findings
Financial Reporting

State of Minnesota Office of the State Auditor Statewide Single Audit

Summary of Nonfederal Crosscutting Findings by Agency Type For the Year Ended June 30, 2018

NONPROFIT AGENCIES (continued)

TRI-COUNTY COMMUNITY ACTION, INC.

Internal Control/Management Findings

Financial Reporting

UNITED COMMUNITY ACTION PARTNERSHIP

Internal Control/Management Findings

Financial Reporting

General Administration - Adequacy/Propriety of Procedures

VOLUNTEERS OF AMERICA SERVING MINNESOTA

Internal Control/Management Findings

Financial Reporting

OTHER GOVERNMENTAL AGENCIES

BEMIDJI REGIONAL AIRPORT

Internal Control/Management Findings

Financial Reporting

Segregation of Duties

General Administration - Adequacy/Propriety of Procedures

CARLTON COOK LAKE ST LOUIS CO HL BD

Internal Control/Management Findings

Segregation of Duties

DES MOINES VALLEY HEALTH & HUMAN SERVICES

Internal Control/Management Findings

Financial Reporting

Expenditures

Segregation of Duties

General Administration - Adequacy/Propriety of Procedures

HORIZON PUBLIC HEALTH

Internal Control/Management Findings

Financial Reporting

Segregation of Duties

General Administration - Adequacy/Propriety of Procedures

HUMAN SERV OF FARIBAULT & MARTIN CO

Internal Control/Management Findings

Financial Reporting

INTERNATIONAL FALLS-KOOCHICHING COUNTY AIRPORT COMMISION

Internal Control/Management Findings

Financial Reporting

Segregation of Duties

MINNESOTA PRAIRIE COUNTY ALLIANCE

Internal Control/Management Findings

Financial Reporting

Security for Bank Deposits

State of Minnesota Office of the State Auditor Statewide Single Audit

Summary of Nonfederal Crosscutting Findings by Agency Type For the Year Ended June 30, 2018

OTHER GOVERNMENTAL AGENCIES (continued)

PACT FOR FAMILIES COLLABORATIVE

Internal Control/Management Findings Financial Reporting

REDWOOD FALLS HOUSING AND REDEVELOPMENT AUTHORITY

Internal Control/Management Findings

Financial Reporting

Segregation of Duties

SOUTHERN PRAIRIE COMMUNITY CARE

Internal Control/Management Findings

Financial Reporting

SOUTHWEST HEALTH & HUMAN SERVICES

Internal Control/Management Findings

Financial Reporting

State and Local Compliance

STEVENS COUNTY ECONOMIC IMPROVEMENT COMMISION, INC.

Internal Control/Management Findings

Financial Reporting

Segregation of Duties

REGIONAL DEVELOPMENT COMMISSIONS

UPPER MN VALLEY REG DEVELOP COMM

Internal Control/Management Findings

Financial Reporting

SCHOOLS AND RELATED AGENCIES

ACADEMIA CESAR CHAVEZ CHARTER SCHOOL

Internal Control/Management Findings

State and Local Compliance

AREA SPEC ED COOP - E. GRAND FORKS

Internal Control/Management Findings

Financial Reporting

Segregation of Duties

ATHLOS ACADEMY ST. CLOUD CHARTER SCHOOL 4250

Internal Control/Management Findings

Financial Reporting

State and Local Compliance

Security for Bank Deposits

Segregation of Duties

General Administration - Adequacy/Propriety of Procedures

State of Minnesota Office of the State Auditor Statewide Single Audit

Summary of Nonfederal Crosscutting Findings by Agency Type For the Year Ended June 30, 2018

SCHOOLS AND RELATED AGENCIES (continued)

BEMIDJI REGIONAL INTERDISTRICT COUNCIL

Internal Control/Management Findings Financial Reporting Segregation of Duties

BENTON-STEARNS EDUCATION DISTRICT

Internal Control/Management Findings Segregation of Duties

FERGUS FALLS AREA SPEC ED COOP

Internal Control/Management Findings Financial Reporting

FRESHWATER EDUCATION DISTRICT

Internal Control/Management Findings Financial Reporting

HIAWATHA ACADEMIES

Internal Control/Management Findings Financial Reporting Security for Bank Deposits

HIAWATHA VALLEY EDUCATION DISTRICT

Internal Control/Management Findings Financial Reporting

HIGHER GROUND ACADEMY

Internal Control/Management Findings State and Local Compliance

ISD 0013 COLUMBIA HEIGHTS

Internal Control/Management Findings Segregation of Duties

ISD 0014 FRIDLEY

Internal Control/Management Findings Segregation of Duties

ISD 0015 ST FRANCIS

Internal Control/Management Findings State and Local Compliance

ISD 0022 DETROIT LAKES

Internal Control/Management Findings Segregation of Duties

State of Minnesota Office of the State Auditor Statewide Single Audit

Summary of Nonfederal Crosscutting Findings by Agency Type For the Year Ended June 30, 2018

SCHOOLS AND RELATED AGENCIES (continued)

ISD 0023 FRAZEE - VERGAS

Internal Control/Management Findings Financial Reporting Segregation of Duties

ISD 0036 KELLIHER

Internal Control/Management Findings Financial Reporting Segregation of Duties

ISD 0038 RED LAKE

Internal Control/Management Findings Financial Reporting Expenditures

ISD 0047 SAUK RAPIDS-RICE

Internal Control/Management Findings Segregation of Duties

ISD 0051 FOLEY

Internal Control/Management Findings Segregation of Duties

ISD 0077 MANKATO

Internal Control/Management Findings
State and Local Compliance
General Administration - Adequacy/Propriety of Procedures

ISD 0088 NEW ULM

Internal Control/Management Findings Financial Reporting

ISD 0110 WACONIA

Internal Control/Management Findings Expenditures

ISD 0111 WATERTOWN - MAYER

Internal Control/Management Findings Segregation of Duties

ISD 0113 WALKER-HACKENSACK-AKELEY

State of Minnesota Office of the State Auditor Statewide Single Audit

Summary of Nonfederal Crosscutting Findings by Agency Type For the Year Ended June 30, 2018

SCHOOLS AND RELATED AGENCIES (continued)

ISD 0115 CASS LAKE - BENA

Internal Control/Management Findings
Financial Reporting
Cash Management/Revenues
State and Local Compliance
Segregation of Duties

ISD 0129 MONTEVIDEO

Internal Control/Management Findings Financial Reporting

ISD 0138 NORTH BRANCH

Internal Control/Management Findings Financial Reporting

ISD 0152 MOORHEAD

Internal Control/Management Findings Financial Reporting Segregation of Duties

ISD 0162 BAGLEY

Internal Control/Management Findings Financial Reporting Segregation of Duties

ISD 0181 BRAINERD

Internal Control/Management Findings Financial Reporting State and Local Compliance

ISD 0182 CROSBY - IRONTON

Internal Control/Management Findings Segregation of Duties

ISD 0191 BURNSVILLE-EAGAN-SAVAGE

Internal Control/Management Findings
State and Local Compliance

ISD 0192 FARMINGTON

Internal Control/Management Findings
State and Local Compliance
Security for Bank Deposits
Segregation of Duties

ISD 0196 ROSEMOUNT-APPLE VALLEY-EAGAN

Internal Control/Management Findings Financial Reporting State and Local Compliance

State of Minnesota Office of the State Auditor Statewide Single Audit

Summary of Nonfederal Crosscutting Findings by Agency Type For the Year Ended June 30, 2018

SCHOOLS AND RELATED AGENCIES (continued)

ISD 0197 W ST PAUL-MNDTA HGTS-EAGAN

Internal Control/Management Findings Segregation of Duties

ISD 0199 INVER GROVE HEIGHTS

Internal Control/Management Findings Segregation of Duties

ISD 0206 ALEXANDRIA

Internal Control/Management Findings Financial Reporting Segregation of Duties

ISD 0270 HOPKINS

Internal Control/Management Findings State and Local Compliance

ISD 0272 EDEN PRAIRIE

Internal Control/Management Findings State and Local Compliance

ISD 0273 EDINA

Internal Control/Management Findings State and Local Compliance

ISD 0276 MINNETONKA

Internal Control/Management Findings Financial Reporting State and Local Compliance

ISD 0277 WESTONKA

Internal Control/Management Findings Segregation of Duties

ISD 0278 ORONO

Internal Control/Management Findings State and Local Compliance Security for Bank Deposits

ISD 0279 OSSEO AREA

Internal Control/Management Findings
State and Local Compliance

ISD 0280 RICHFIELD

Internal Control/Management Findings Cash Management/Revenues

ISD 0281 ROBBINSDALE

Internal Control/Management Findings
General Administration - Adequacy/Propriety of Procedures

State of Minnesota Office of the State Auditor Statewide Single Audit

Summary of Nonfederal Crosscutting Findings by Agency Type For the Year Ended June 30, 2018

SCHOOLS AND RELATED AGENCIES (continued)

ISD 0282 ST ANTHONY-NEW BRIGHTON

Internal Control/Management Findings State and Local Compliance Segregation of Duties

ISD 0283 ST LOUIS PARK

Internal Control/Management Findings Financial Reporting

ISD 0286 BROOKLYN CENTER

Internal Control/Management Findings State and Local Compliance Segregation of Duties

ISD 0309 PARK RAPIDS

Internal Control/Management Findings
Financial Reporting
State and Local Compliance
Segregation of Duties

ISD 0316 GREENWAY (COLERAINE)

Internal Control/Management Findings Financial Reporting Security for Bank Deposits

ISD 0317 DEER RIVER

Internal Control/Management Findings
Financial Reporting
State and Local Compliance
Segregation of Duties

ISD 0318 GRAND RAPIDS

Internal Control/Management Findings
Financial Reporting
Cash Management/Revenues
State and Local Compliance
Security for Bank Deposits

ISD 0347 WILLMAR

Internal Control/Management Findings Segregation of Duties

ISD 0361 INTERNATIONAL FALLS

Internal Control/Management Findings
Financial Reporting
State and Local Compliance
Segregation of Duties

State of Minnesota Office of the State Auditor Statewide Single Audit

Summary of Nonfederal Crosscutting Findings by Agency Type For the Year Ended June 30, 2018

SCHOOLS AND RELATED AGENCIES (continued)

ISD 0381 LAKE SUPERIOR (TWO HARBORS)

Internal Control/Management Findings
Financial Reporting
Cash Management/Revenues
Security for Bank Deposits

ISD 0413 MARSHALL

Internal Control/Management Findings
Expenditures
Capital Assets
State and Local Compliance

ISD 0423 HUTCHINSON

Internal Control/Management Findings Financial Reporting Segregation of Duties

ISD 0432 MAHNOMEN

Internal Control/Management Findings Financial Reporting Security for Bank Deposits Segregation of Duties

ISD 0435 WAUBUN

Internal Control/Management Findings Financial Reporting Security for Bank Deposits Segregation of Duties

ISD 0465 LITCHFIELD

Internal Control/Management Findings Segregation of Duties

ISD 0466 DASSEL-COKATO

Internal Control/Management Findings Segregation of Duties

ISD 0482 LITTLE FALLS

Internal Control/Management Findings Financial Reporting Segregation of Duties

ISD 0508 ST PETER

State of Minnesota Office of the State Auditor Statewide Single Audit

Summary of Nonfederal Crosscutting Findings by Agency Type For the Year Ended June 30, 2018

SCHOOLS AND RELATED AGENCIES (continued)

ISD 0518 WORTHINGTON

Internal Control/Management Findings Segregation of Duties

ISD 0544 FERGUS FALLS

Internal Control/Management Findings Financial Reporting

ISD 0549 PERHAM - DENT

Internal Control/Management Findings Financial Reporting

ISD 0564 THIEF RIVER FALLS

Internal Control/Management Findings State and Local Compliance

ISD 0578 PINE CITY

Internal Control/Management Findings Segregation of Duties

ISD 0593 CROOKSTON

Internal Control/Management Findings Financial Reporting

ISD 0622 N ST PAUL-MAPLEWOOD-OAKDALE

Internal Control/Management Findings State and Local Compliance

ISD 0625 ST PAUL

Internal Control/Management Findings Financial Reporting State and Local Compliance

ISD 0656 FARIBAULT

Internal Control/Management Findings Financial Reporting

ISD 0690 WARROAD

Internal Control/Management Findings
Financial Reporting
State and Local Compliance
Segregation of Duties
General Administration - Adequacy/Propriety of Procedures

ISD 0701 HIBBING

State of Minnesota Office of the State Auditor Statewide Single Audit

Summary of Nonfederal Crosscutting Findings by Agency Type For the Year Ended June 30, 2018

SCHOOLS AND RELATED AGENCIES (continued)

ISD 0704 PROCTOR

Internal Control/Management Findings Security for Bank Deposits

ISD 0706 VIRGINIA

Internal Control/Management Findings Financial Reporting Segregation of Duties

ISD 0707 NETT LAKE

Internal Control/Management Findings Segregation of Duties

ISD 0717 JORDAN

Internal Control/Management Findings
Financial Reporting
State and Local Compliance
General Administration - Adequacy/Propriety of Procedures

ISD 0719 PRIOR LAKE - SAVAGE

Internal Control/Management Findings Financial Reporting State and Local Compliance

ISD 0720 SHAKOPEE

Internal Control/Management Findings Segregation of Duties

ISD 0721 NEW PRAGUE

Internal Control/Management Findings Segregation of Duties

ISD 0727 BIG LAKE

Internal Control/Management Findings Segregation of Duties

ISD 0742 ST CLOUD

Internal Control/Management Findings Segregation of Duties

ISD 0748 SARTELL - ST STEPHEN

Internal Control/Management Findings Segregation of Duties

ISD 0750 ROCORI AREA SCHOOLS

Internal Control/Management Findings State and Local Compliance Segregation of Duties

State of Minnesota Office of the State Auditor Statewide Single Audit

Summary of Nonfederal Crosscutting Findings by Agency Type For the Year Ended June 30, 2018

SCHOOLS AND RELATED AGENCIES (continued)

ISD 0761 OWATONNA

Internal Control/Management Findings State and Local Compliance

ISD 0829 WASECA

Internal Control/Management Findings Financial Reporting

ISD 0831 FOREST LAKE

Internal Control/Management Findings
Financial Reporting
Cash Management/Revenues
State and Local Compliance

ISD 0832 MAHTOMEDI

Internal Control/Management Findings Segregation of Duties

ISD 0840 ST JAMES

Internal Control/Management Findings Financial Reporting Segregation of Duties

ISD 0882 MONTICELLO

Internal Control/Management Findings State and Local Compliance Security for Bank Deposits

ISD 0885 ST MICHAEL-ALBERTVILLE

Internal Control/Management Findings State and Local Compliance Security for Bank Deposits Segregation of Duties

ISD 0911 CAMBRIDGE-ISANTI

Internal Control/Management Findings State and Local Compliance

ISD 0912 MILACA

Internal Control/Management Findings Segregation of Duties

ISD 2142 ST LOUIS COUNTY

Internal Control/Management Findings Segregation of Duties

State of Minnesota Office of the State Auditor Statewide Single Audit

Summary of Nonfederal Crosscutting Findings by Agency Type For the Year Ended June 30, 2018

SCHOOLS AND RELATED AGENCIES (continued)

ISD 2149 MINNEWASKA AREA

Internal Control/Management Findings Financial Reporting Segregation of Duties

ISD 2155 WADENA-DEER CREEK

Internal Control/Management Findings Segregation of Duties

ISD 2164 DILWORTH-GLYNDON-FELTON

Internal Control/Management Findings
Financial Reporting
Segregation of Duties
General Administration - Adequacy/Propriety of Procedures

ISD 2170 STAPLES - MOTLEY

Internal Control/Management Findings
Financial Reporting
Cash Management/Revenues
State and Local Compliance
Segregation of Duties

ISD 2174 PINE RIVER - BACKUS

Internal Control/Management Findings Segregation of Duties

ISD 2689 PIPESTONE AREA

Internal Control/Management Findings Financial Reporting Segregation of Duties

ISD 2711 MESABI EAST (AURORA)

Internal Control/Management Findings Financial Reporting Cash Management/Revenues

ISD 2752 FAIRMONT AREA SCHOOLS

Internal Control/Management Findings Financial Reporting

ISD 2753 LONG PRAIRIE-GREY EAGLE

State of Minnesota Office of the State Auditor Statewide Single Audit

Summary of Nonfederal Crosscutting Findings by Agency Type For the Year Ended June 30, 2018

SCHOOLS AND RELATED AGENCIES (continued)

ISD 2859 GLENCOE-SILVER LAKE

Internal Control/Management Findings

Financial Reporting

Capital Assets

State and Local Compliance

General Administration - Adequacy/Propriety of Procedures

ISD 2860 BLUE EARTH AREA SCHOOLS

Internal Control/Management Findings

Financial Reporting

ISD 2897 REDWOOD FALLS

Internal Control/Management Findings

Segregation of Duties

General Administration - Adequacy/Propriety of Procedures

ISD 2905 TRI-CITY UNITED

Internal Control/Management Findings

Financial Reporting

Security for Bank Deposits

ITASCA AREA SCHOOLS COLLABORATIVE

Internal Control/Management Findings

Financial Reporting

State and Local Compliance

Segregation of Duties

LAKES COUNTRY SERVICE COOPERATIVE

Internal Control/Management Findings

Financial Reporting

State and Local Compliance

Segregation of Duties

MEEKER-WRIGHT SPECIAL ED COOP

Internal Control/Management Findings

Segregation of Duties

METRO EDUCATIONAL SERVICE COOP

Internal Control/Management Findings

Segregation of Duties

MIDWEST SPECIAL ED COOP

Internal Control/Management Findings

Financial Reporting

Segregation of Duties

State of Minnesota Office of the State Auditor Statewide Single Audit

Summary of Nonfederal Crosscutting Findings by Agency Type For the Year Ended June 30, 2018

SCHOOLS AND RELATED AGENCIES (continued)

MINNESOTA MATH AND SCIENCE ACADEMY

Internal Control/Management Findings State and Local Compliance Security for Bank Deposits

MN TRANSITIONS CHARTER SCHOOL

Internal Control/Management Findings State and Local Compliance

MN VALLEY EDUCATION DISTRICT

Internal Control/Management Findings Financial Reporting

NAYTAHWAUSH COMMUNITY SCHOOL

Internal Control/Management Findings Financial Reporting

NEW MILLENNIUM ACADEMY

Internal Control/Management Findings Financial Reporting

NOBLE ACADEMY

Internal Control/Management Findings Financial Reporting

NORTHLAND LEARNING CTR, VIRGINIA

Internal Control/Management Findings Security for Bank Deposits

NORTHWEST SERVICE COOPERATIVE

Internal Control/Management Findings Financial Reporting Segregation of Duties

PRAIRIE SEEDS ACADEMY

Internal Control/Management Findings State and Local Compliance

RESOURCE TRAINING AND SOLUTIONS

Internal Control/Management Findings Financial Reporting Segregation of Duties

RIVER BEND EDUCATION DISTRICT

Internal Control/Management Findings Segregation of Duties

State of Minnesota Office of the State Auditor Statewide Single Audit

Summary of Nonfederal Crosscutting Findings by Agency Type For the Year Ended June 30, 2018

SCHOOLS AND RELATED AGENCIES (continued)

SOUTHERN PLAINS ED COOP

Internal Control/Management Findings Financial Reporting

SSD 1 MINNEAPOLIS

Internal Control/Management Findings
Financial Reporting
Segregation of Duties
General Administration - Adequacy/Propriety of Procedures

SSD 6 SOUTH ST PAUL

Internal Control/Management Findings State and Local Compliance Segregation of Duties

ST CROIX RIVER EDUCATION DISTRICT

Internal Control/Management Findings Segregation of Duties

SW & WEST CENTRAL SERVICE COOP

Internal Control/Management Findings Financial Reporting State and Local Compliance

West Central Education District Internal Control/Management Findings Segregation of Duties

ZUMBRO EDUCATION DISTRICT

Internal Control/Management Findings Financial Reporting

TRIBAL GOVERNMENTS

GRAND PORTAGE RESERVATION TRIBAL COUNCIL

Internal Control/Management Findings Financial Reporting





EXHIBIT 6

SUMMARY OF FEDERAL CROSSCUTTING FINDINGS

The following exhibit is a summary of federal crosscutting findings by subrecipient entity. Federal crosscutting findings are non-monetary findings not specifically identified by CFDA number that may affect more then one federal program. The finding is reported in the independent auditor's report on compliance with requirements applicable to each major program and internal control over compliance in accordance with the Uniform Guidance. This exhibit is a complement to Exhibit 4 as it categorizes the crosscutting findings. Findings are classified into one of the following categories:

- Expenditures
- General administration, adequacy/propriety of procedures
- Segregation of duties
- Financial reporting

The resolution of crosscutting findings is the responsibility of the administering state agency.



State of Minnesota Office of the State Auditor Statewide Single Audit

Summary of Federal Crosscutting Findings by Agency Type For the Year Ended June 30, 2018

CITIES

CITY OF ELY

Internal Control/Management Findings

Segregation of Duties

CITY OF KELLIHER

Internal Control/Management Findings

Segregation of Duties

CITY OF ST PETER

Internal Control/Management Findings

Cash Management/Revenues

NONPROFIT AGENCIES

Center City Housing Corp.

Internal Control/Management Findings

General Administration - Adequacy/Propriety of Procedures

CHILD CARE AND NUTRITION INC

Internal Control/Management Findings

Segregation of Duties

INDIGENOUS PEOPLES TASK FORCE

Internal Control/Management Findings

General Administration - Adequacy/Propriety of Procedures

LATINO ECONOMIC DEVELOPMENT CENTER

Internal Control/Management Findings

General Administration - Adequacy/Propriety of Procedures

Financial Reporting

MN COALITION AGAINST SEXUAL ASSAULT

Internal Control/Management Findings

Expenditures

PARTNERS IN NUTRITION

Internal Control/Management Findings

General Administration - Adequacy/Propriety of Procedures

SCHOOLS AND RELATED AGENCIES

BEMIDJI REGIONAL INTERDISTRICT COUNCIL

Internal Control/Management Findings

Segregation of Duties

ISD 0518 WORTHINGTON

Internal Control/Management Findings

Segregation of Duties

ISD 0701 HIBBING

Internal Control/Management Findings

Segregation of Duties

ISD 0706 VIRGINIA

Internal Control/Management Findings

Segregation of Duties

ISD 0742 ST CLOUD

Internal Control/Management Findings

Expenditures

State of Minnesota Office of the State Auditor Statewide Single Audit Summary of Federal Crosscutting Findings by Agency Type For the Year Ended June 30, 2018

SCHOOLS AND RELATED AGENCIES (continued)

ISD 2149 MINNEWASKA AREA

Internal Control/Management Findings

Segregation of Duties

Financial Reporting

ISD 2689 PIPESTONE AREA

Internal Control/Management Findings

Segregation of Duties

Financial Reporting

METRO EDUCATIONAL SERVICE COOP

Internal Control/Management Findings

Segregation of Duties

MINNESOTA MATH AND SCIENCE ACADEMY

Internal Control/Management Findings

General Administration - Adequacy/Propriety of Procedures

NOBLE ACADEMY

Internal Control/Management Findings

Expenditures