RESOLUTION NO. 15642

AFFIRMING THE CITY OF AUSTIN'S PARTICIPATION IN THE OFFICE OF THE STATE AUDITOR'S VOLUNTARY 2018 PERFORMANCE MEASUREMENTS PROGRAM

WHEREAS, benefits to the City of Austin for participation in the Minnesota Council on Local Results and Innovation's comprehensive performance measurement program are outlined in MS 6.91 and include eligibility for a reimbursement as set by state statute; and

WHEREAS, any city or county participating in the comprehensive performance measurement program is also exempt from levy limits for taxes, if levy limits are in effect; and

WHEREAS, the City Council of Austin has adopted and implemented 10 of the performance measures, as developed by the Council on Local Results and Innovation, and a system to use this information to help plan, budget, manage and evaluate programs and processes for optimal future outcomes.

NOW THEREFORE, BE IT RESOLVED THAT that the City Council of Austin will continue to report the results of the performance measures to its citizenry through the end of the year through posting on the city's website.

BE IT FURTHER RESOLVED that the City Council of Austin will submit to the Office of the State Auditor the actual results of the performance measures adopted by the city.

Passed by a vote of yeas and nays this 7th day of May, 2018.

YEAS 7

NAYS 0

ATTEST:

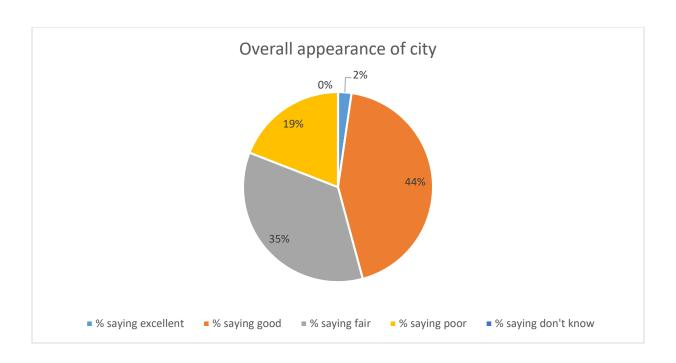
City Recorder

/

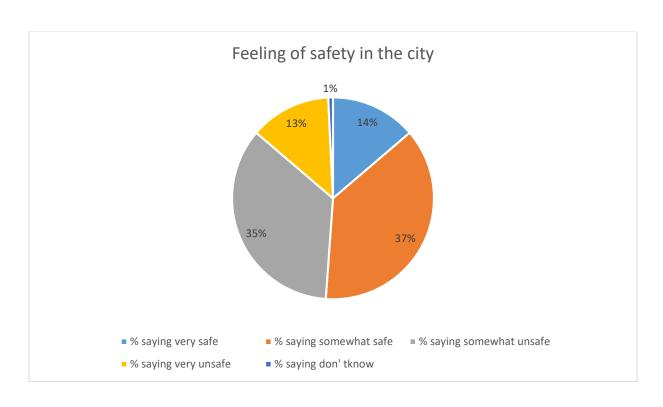
APPROVE

City of Austin, Minnesota 2018 Performance Measurements Survey Summaries & Pie Charts

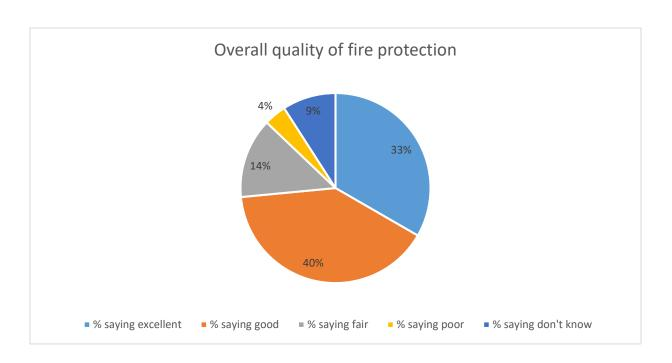
How would you rate the overa	would you rate the overall appearance of the city?	
# saying Excellent	3	
# saying Good	57	
# saying Fair	46	
# saying Poor	25	
# saying Don't know	0	
Total Responses	131	
% saying Excellent	2%	
% saying Good	44%	
% saying Fair	35%	
% saying Poor	19%	
% saying Don't know	0%	



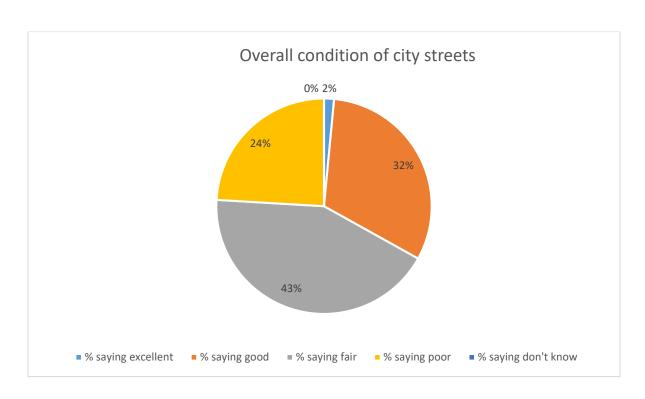
	How would you describe your overall feeling of safety in the city?	
# saying Excellent	18	
# saying Good	49	
# saying Fair	46	
# saying Poor	17	
# saying Don't know	1	
Total Responses	131	
% saying Excellent	14%	
% saying Good	37%	
% saying Fair	35%	
% saying Poor	13%	
% saying Don't know	1%	



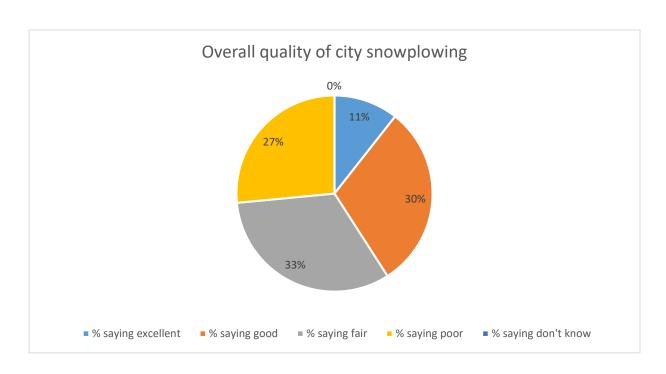
•	How would you rate the overall quality of fire protection services in the city?	
# saying Excellent	44	
# saying Good	53	
# saying Fair	18	
# saying Poor	5	
# saying Don't know	12	
Total Responses	132	
% saying Excellent	33%	
% saying Good	40%	
% saying Fair	14%	
% saying Poor	4%	
% saying Don't know	9%	



How would you rate the overa	Il condition of city streets?
# saying Excellent	2
# saying Good	42
# saying Fair	57
# saying Poor	32
# saying Don't know	0
Total Responses	133
% saying Excellent	2%
% saying Good	32%
% saying Fair	43%
% saying Poor	24%
% saying Don't know	0%

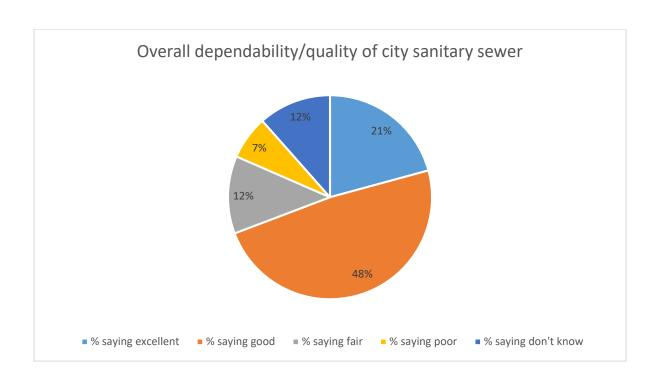


-	How would you rate the overall quality of snowplowing in the city?	
# saying Excellent	14	
# saying Good	40	
# saying Fair	43	
# saying Poor	35	
# saying Don't know	0	
Total Responses	132	
% saying Excellent	11%	
% saying Good	30%	
% saying Fair	33%	
% saying Poor	27%	
% saying Don't know	0%	

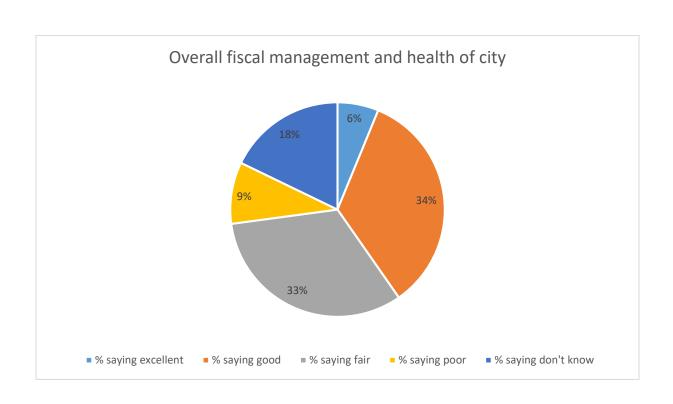


How would you rate the dependability and overall quality of city sanitary sewer service?

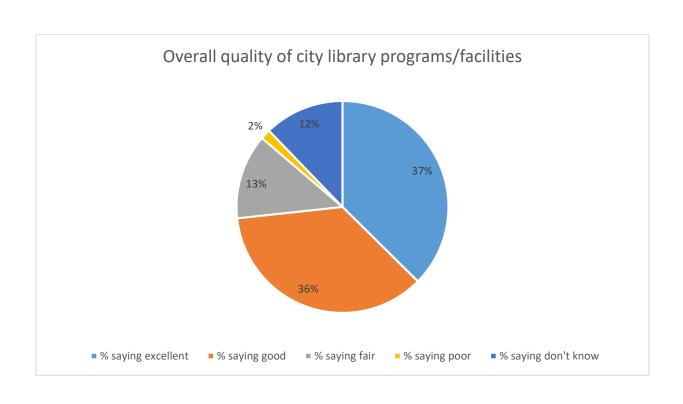
# saying Excellent	27
# saying Good	63
# saying Fair	16
# saying Poor	9
# saying Don't know	15
Total Responses	130
% saying Excellent	21%
% saying Good	48%
% saying Fair	12%
% saying Poor	7%
% saying Don't know	12%



w would you rate the fiscal m	anagement and nealth?
# saying Excellent	8
# saying Good	44
# saying Fair	42
# saying Poor	12
# saying Don't know	23
Total Responses	129
% saying Excellent	6%
% saying Good	34%
% saying Fair	33%
% saying Poor	9%
% saying Don't know	18%



How would you rate the quality of City library programs and facilities?	
# saying Excellent	49
# saying Good	47
# saying Fair	17
# saying Poor	2
# saying Don't know	16
Total Responses	
% saying Excellent	37%
% saying Good	36%
% saying Fair	13%
% saying Poor	2%
% saying Don't know	12%

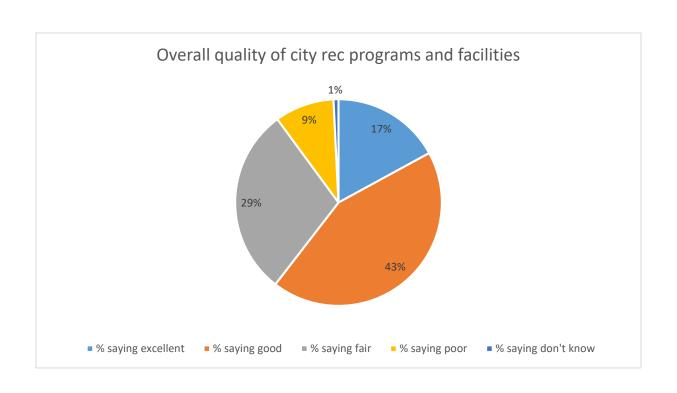


of city recreational	ate the overall quality programs and facilities park facilities, etc.)?
# saying Excellent	22
# saying Good	56
# saying Fair	38
# saying Poor	12
# saying Don't know	1
Total Responses	129
% saying Excellent	17%
% saying Good	43%
% saying Fair	29%
,	

9% 1%

% saying Poor

% saying Don't know



How would you rate the overall quality of services provided by the city?	
# saying Excellent	9
# saying Good	60
# saying Fair	41
# saying Poor	14
# saying Don't know	7
Total Responses	131
% saying Excellent	7%
% saying Good	46%
% saying Fair	31%
% saying Poor	11%
% saying Don't know	5%

