State of Minnesota



Julie Blaha State Auditor

Cook County and Grand Marais
Joint Economic Development Authority
Grand Marais, Minnesota
(A Component Unit of Cook County)

Year Ended December 31, 2020

Description of the Office of the State Auditor

The mission of the Office of the State Auditor is to oversee local government finances for Minnesota taxpayers by helping to ensure financial integrity and accountability in local governmental financial activities.

Through financial, compliance, and special audits, the State Auditor oversees and ensures that local government funds are used for the purposes intended by law and that local governments hold themselves to the highest standards of financial accountability.

The State Auditor performs approximately 100 financial and compliance audits per year and has oversight responsibilities for over 3,300 local units of government throughout the state. The office currently maintains five divisions:

Audit Practice – conducts financial and legal compliance audits of local governments;

Government Information – collects and analyzes financial information for cities, towns, counties, and special districts;

Legal/Special Investigations – provides legal analysis and counsel to the Office and responds to outside inquiries about Minnesota local government law; as well as investigates allegations of misfeasance, malfeasance, and nonfeasance in local government;

Pension – monitors investment, financial, and actuarial reporting for Minnesota's local public pension funds; and

Tax Increment Financing – promotes compliance and accountability in local governments' use of tax increment financing through financial and compliance audits.

The State Auditor serves on the State Executive Council, State Board of Investment, Land Exchange Board, Public Employees Retirement Association Board, Minnesota Housing Finance Agency, and the Rural Finance Authority Board.

Office of the State Auditor 525 Park Street, Suite 500 Saint Paul, Minnesota 55103 (651) 296-2551 state.auditor@osa.state.mn.us www.osa.state.mn.us

This document can be made available in alternative formats upon request. Call 651-296-2551 [voice] or 1-800-627-3529 [relay service] for assistance; or visit the Office of the State Auditor's web site: www.osa.state.mn.us.

Cook County and Grand Marais Joint Economic Development Authority Grand Marais, Minnesota (A Component Unit of Cook County)

Year Ended December 31, 2020



Audit Practice Division
Office of the State Auditor
State of Minnesota

TABLE OF CONTENTS

	Exhibit	Page
Introductory Section		
Organization		1
Financial Section		
Independent Auditor's Report		2
Basic Financial Statements		
Government-Wide Financial Statements		
Statement of Net Position	1	5
Statement of Activities	2	6
Fund Financial Statements		
Governmental Fund – General Fund		
Balance Sheet	3	8
Reconciliation of General Fund Balance Sheet to the		
Government-Wide Statement of Net Position—Governmental		
Activities	4	9
Statement of Revenues, Expenditures, and Changes in Fund		
Balance	5	10
Reconciliation of the Statement of Revenues, Expenditures,		
and Changes in Fund Balance of the General Fund to the		
Government-Wide Statement of Activities—Governmental		
Activities	6	11
Proprietary Fund – Golf Course Enterprise Fund		
Statement of Net Position	7	12
Statement of Revenues, Expenses, and Changes in Net Position	8	14
Statement of Cash Flows	9	16
Notes to the Financial Statements		17
Required Supplementary Information		
Budgetary Comparison Schedule – General Fund	A-1	43
PERA General Employees Retirement Plan		
Schedule of Proportionate Share of Net Pension Liability	A-2	44
Schedule of Contributions	A-3	45
Notes to the Required Supplementary Information		46
Supplementary Information		
Budgetary Comparison Schedule – Golf Course Enterprise Fund	B-1	51

TABLE OF CONTENTS (Continued)

	Exhibit	Page
Management and Compliance Section Report on Internal Control Over Financial Reporting and on Compliance and Other Matters Based on an Audit of Financial Statements Performed in Accordance with Government Auditing		
Standards		53
Schedule of Findings and Recommendations		56
Corrective Action Plan		61
Summary Schedule of Prior Audit Findings		63

ORGANIZATION DECEMBER 31, 2020

		Term Expires
Commissioners		
President	Howard Hedstrom	December 2025
Vice President	Anton Moody	December 2020
Treasurer	Scott Harrison	December 2023
Secretary	Heidi Doo-Kirk	December 2020
Commissioner	Carol Mork	December 2024
Commissioner	Bev Green	December 2024
Commissioner	Hal Greenwood	December 2020

STATE OF MINNESOTA



Julie Blaha State Auditor Suite 500 525 Park Street Saint Paul, MN 55103

INDEPENDENT AUDITOR'S REPORT

Board of Commissioners Cook County and Grand Marais Joint Economic Development Authority Grand Marais, Minnesota

Report on the Financial Statements

We have audited the accompanying financial statements of the governmental activities, the business-type activities, and each major fund of the Cook County and Grand Marais Joint Economic Development Authority, a component unit of Cook County, Minnesota, as of and for the year ended December 31, 2020, and the related notes to the financial statements, which collectively comprise the Authority's basic financial statements, as listed in the table of contents.

Management's Responsibility for the Financial Statements

Management is responsible for the preparation and fair presentation of these financial statements in accordance with accounting principles generally accepted in the United States of America; this includes the design, implementation, and maintenance of internal control relevant to the preparation and fair presentation of financial statements that are free from material misstatement, whether due to fraud or error.

Auditor's Responsibility

Our responsibility is to express opinions on these financial statements based on our audit. We conducted our audit in accordance with auditing standards generally accepted in the United States of America and the standards applicable to financial audits contained in *Government Auditing Standards*, issued by the Comptroller General of the United States. Those standards require that we plan and perform the audit to obtain reasonable assurance about whether the financial statements are free from material misstatement.

An audit involves performing procedures to obtain audit evidence about the amounts and disclosures in the financial statements. The procedures selected depend on the auditor's judgment, including the assessment of the risks of material misstatement of the financial statements, whether due to fraud or error. In making those risk assessments, the auditor considers internal control relevant to the Authority's preparation and fair presentation of the financial statements in order to design audit procedures that are appropriate in the circumstances, but not for the purpose of

expressing an opinion on the effectiveness of the Authority's internal control. Accordingly, we express no such opinion. An audit also includes evaluating the appropriateness of accounting policies used and the reasonableness of significant accounting estimates made by management, as well as evaluating the overall presentation of the financial statements.

We believe that the audit evidence we have obtained is sufficient and appropriate to provide a basis for our audit opinions.

Opinions

In our opinion, the financial statements referred to above present fairly, in all material respects, the respective financial position of the governmental activities, the business-type activities, and each major fund of the Cook County and Grand Marais Joint Economic Development Authority as of December 31, 2020, and the respective changes in financial position and, where applicable, cash flows thereof for the year then ended in accordance with accounting principles generally accepted in the United States of America.

Other Matters

Required Supplementary Information

Accounting principles generally accepted in the United States of America require that the Required Supplementary Information as listed in the table of contents be presented to supplement the basic financial statements. Such information, although not part of the basic financial statements, is required by the Governmental Accounting Standards Board (GASB), who considers it to be an essential part of financial reporting for placing the basic financial statements in an appropriate operational, economic, or historical context. We have applied certain limited procedures to the required supplementary information in accordance with auditing standards generally accepted in the United States of America, which consisted of inquiries of management about the methods of preparing the information and comparing the information for consistency with management's responses to our inquiries, the basic financial statements, and other knowledge we obtained during our audit of the basic financial statements. We do not express an opinion or provide any assurance on the information because the limited procedures do not provide us with sufficient evidence to express an opinion or provide any assurance.

Management has omitted the Management's Discussion and Analysis that accounting principles generally accepted in the United States of America require to be presented to supplement the basic financial statements. Such missing information, although not part of the basic financial statements, is required by the GASB, who considers it to be an essential part of financial reporting for placing the basic financial statements in an appropriate operational, economical, or historical, context. Our opinion on the basic financial statements is not affected by this missing information.

Supplementary Information

Our audit was conducted for the purpose of forming opinions on the financial statements that collectively comprise the Cook County and Grand Marais Joint Economic Development Authority's basic financial statements. The Supplementary Information as listed in the table of contents is presented for purposes of additional analysis and is not a required part of the basic financial statements. The Supplementary Information is the responsibility of management and was

derived from and relates directly to the underlying accounting and other records used to prepare the basic financial statements. Such information has been subjected to the auditing procedures applied in the audit of the basic financial statements and certain additional procedures, including comparing and reconciling such information directly to the underlying accounting and other records used to prepare the basic financial statements or to the basic financial statements themselves, and other additional procedures in accordance with auditing standards generally accepted in the United States of America. In our opinion, the Supplementary Information is fairly stated, in all material respects, in relation to the basic financial statements as a whole.

Other Reporting Required by Government Auditing Standards

In accordance with *Government Auditing Standards*, we have also issued our report dated August 11, 2021, on our consideration of the Cook County and Grand Marais Joint Economic Development Authority's internal control over financial reporting and on our tests of its compliance with certain provisions of laws, regulations, contracts, and grant agreements and other matters. The purpose of that report is solely to describe the scope of our testing of internal control over financial reporting and compliance and the results of that testing, and not to provide an opinion on the effectiveness of the Authority's internal control over financial reporting or on compliance. That report is an integral part of an audit performed in accordance with *Government Auditing Standards* in considering the Cook County and Grand Marais Joint Economic Development Authority's internal control over financial reporting and compliance.

/s/Julie Blaha

/s/Dianne Syverson

JULIE BLAHA STATE AUDITOR DIANNE SYVERSON, CPA DEPUTY STATE AUDITOR

August 11, 2021






EXHIBIT 1

STATEMENT OF NET POSITION DECEMBER 31, 2020

	 overnmental Activities		siness-Type Activities		Total
Assets					
Cash and cash equivalents	\$ 314,131	\$	412,858	\$	726,989
Taxes receivable	50,806		-		50,806
Accounts receivable	5,470		3,200		8,670
Internal balances	185,334		(185,334)		-
Due from other governments	200,569		-		200,569
Inventories	-		25,673		25,673
Land held for resale	687,500		-		687,500
Loan receivable	35,000		-		35,000
Restricted cash					
Business loans	215,000		-		215,000
Capital assets					
Non-depreciable	-		213,685		213,685
Depreciable – net of accumulated depreciation	 -	1	6,180,816		6,180,816
Total Assets	\$ 1,693,810	\$	6,650,898	\$	8,344,708
Deferred Outflows of Resources					
Deferred pension outflows	\$ 4,718	\$	17,748	\$	22,466
Liabilities					
Accounts payable	\$ 36,109	\$	13,168	\$	49,277
Salaries payable	-		6,877		6,877
Gift certificates	-		23,917		23,917
Due to other governments	1,038,069		-		1,038,069
Unearned revenue	215,000		100		215,100
Long-term liabilities					
Loans payable	-		2,169,972		2,169,972
Net pension liability	 42,808		161,038	-	203,846
Total Liabilities	\$ 1,331,986	\$	2,375,072	\$	3,707,058
Deferred Inflows of Resources					
Deferred pension inflows	\$ 3,511	\$	13,210	\$	16,721
Net Position					
Net investment in capital assets	\$ -	\$	4,224,528	\$	4,224,528
Unrestricted	 363,031		55,836		418,867
Total Net Position	\$ 363,031	\$	4,280,364	\$	4,643,395

STATEMENT OF ACTIVITIES FOR THE YEAR ENDED DECEMBER 31, 2020

				Program
	Expenses			narges for Services
Functions/Programs				
Governmental activities Urban and economic development	\$	812,554	\$	-
Business-type activities Golf course		1,267,446		956,129
Total	<u>\$</u>	2,080,000	\$	956,129
	Prope Unre	ral Revenues erty taxes stricted investment ea ellaneous	rnings	
	Tota	al general revenues		
	Char	nge in net position		
	Net Po	osition – Beginning		

Net Position - Ending

Reven						
G	Operating rants and ntributions	 Net (Expovernmental Activities	Bı	ne and Changes in Net usiness-Type Activities	Position	Total
\$	559,397	\$ (253,157)	\$	-	\$	(253,157)
	<u>-</u>	 <u>-</u>		(311,317)		(311,317)
\$	559,397	\$ (253,157)	<u>\$</u>	(311,317)	\$	(564,474)
		\$ 360,291 - 114,309	\$	- 802 64,883	\$	360,291 802 179,192
		\$ 474,600	\$	65,685	\$	540,285
		\$ 221,443	\$	(245,632)	\$	(24,189)
		 141,588		4,525,996		4,667,584
		\$ 363,031	\$	4,280,364	\$	4,643,395






EXHIBIT 3

BALANCE SHEET GENERAL FUND DECEMBER 31, 2020

Assets

Taxes receivable 50,806 Accounts receivable 5,470 Land held for resale 687,500 Due from other funds 185,334 Due from other governments 200,569 Loans receivable 35,000 Restricted cash 215,000 Business loans 215,000 Liabilities, Deferred Inflows of Resources, and Fund Balances Liabilities, Deferred Inflows of Resources, and Fund Balances Accounts payable \$ 36,109 Unearned revenue 215,000 Due to other governments \$ 1,038,069 Total Liabilities \$ 1,289,178 Deferred Inflows of Resources Unavailable revenue – taxes 6,066 Unavailable revenue – grants 38,898 Total Deferred Inflows of Resources Unassigned 359,668 Total Liabilities, Deferred Inflows of Resources, and Fund Balances	Cash and cash equivalents	\$	314,131
Accounts receivable 5,470 Land held for resale 687,500 Due from other funds 185,334 Due from other governments 200,569 Loans receivable 35,000 Restricted cash 215,000 Business loans 215,000 Liabilities. Deferred Inflows of Resources.		Ψ	
Land held for resale 687,500 Due from other funds 185,334 Due from other governments 200,569 Loans receivable 35,000 Restricted cash 215,000 Business loans 215,000 Total Assets \$ 1,693,810 Liabilities, Deferred Inflows of Resources, and Fund Balances Liabilities Accounts payable \$ 36,109 Unearned revenue 215,000 Due to other governments \$ 1,038,069 Total Liabilities \$ 1,289,178 Deferred Inflows of Resources Unavailable revenue – taxes 6,066 Unavailable revenue – grants 38,898 Total Deferred Inflows of Resources Unavailable revenue – grants 38,898 Total Deferred Inflows of Resources Unavailable percenue – grants 359,668			
Due from other funds 185,343 Due from other governments 200,569 Loans receivable 35,000 Restricted cash			
Due from other governments 200,569 Loans receivable 35,000 Restricted cash 215,000 Total Assets \$ 1,693,810 Liabilities, Deferred Inflows of Resources, and Fund Balances Liabilities Accounts payable \$ 36,109 Unearned revenue 215,000 Due to other governments 1,038,069 Total Liabilities \$ 1,289,178 Deferred Inflows of Resources Unavailable revenue – taxes 6,066 Unavailable revenue – grants 38,898 Total Deferred Inflows of Resources \$ 44,964 Fund Balances Unassigned Total Liabilities, Deferred Inflows of Resources, 359,668			
Loans receivable 35,000 Restricted cash 215,000 Business loans \$ 1,693,810 Liabilities, Deferred Inflows of Resources.	Due from other governments		
Restricted cash Business loans 215,000 Total Assets \$ 1,693,810 Liabilities, Deferred Inflows of Resources, and Fund Balances Liabilities Accounts payable \$ 36,109 Unearned revenue 215,000 Due to other governments 1,038,069 Total Liabilities \$ 1,289,178 Deferred Inflows of Resources \$ 6,066 Unavailable revenue – taxes 6,066 Unavailable revenue – grants 38,898 Total Deferred Inflows of Resources \$ 44,964 Fund Balances Unassigned Unassigned 359,668	•		
Liabilities, Deferred Inflows of Resources.	Restricted cash		
Liabilities, Deferred Inflows of Resources, and Fund Balances Liabilities Accounts payable \$ 36,109 Unearmed revenue 215,000 Due to other governments 1,038,069 Total Liabilities \$ 1,289,178 Deferred Inflows of Resources Unavailable revenue – taxes 6,066 Unavailable revenue – grants 38,898 Total Deferred Inflows of Resources \$ 44,964 Fund Balances Unassigned 359,668	Business loans		215,000
LiabilitiesAccounts payable\$ 36,109Unearned revenue215,000Due to other governments1,038,069Total Liabilities\$ 1,289,178Deferred Inflows of ResourcesUnavailable revenue – taxes6,066Unavailable revenue – grants38,898Total Deferred Inflows of ResourcesFund Balances\$ 44,964Unassigned359,668	Total Assets	<u>\$</u>	1,693,810
LiabilitiesAccounts payable\$ 36,109Unearned revenue215,000Due to other governments1,038,069Total Liabilities\$ 1,289,178Deferred Inflows of ResourcesUnavailable revenue – taxes6,066Unavailable revenue – grants38,898Total Deferred Inflows of ResourcesFund Balances\$ 44,964Unassigned359,668			
LiabilitiesAccounts payable\$ 36,109Unearned revenue215,000Due to other governments1,038,069Total Liabilities\$ 1,289,178Deferred Inflows of ResourcesUnavailable revenue – taxes6,066Unavailable revenue – grants38,898Total Deferred Inflows of ResourcesFund Balances\$ 44,964Unassigned359,668			
Accounts payable \$ 36,109 Unearned revenue 215,000 Due to other governments 1,038,069 Total Liabilities \$ 1,289,178 Deferred Inflows of Resources Unavailable revenue – taxes 6,066 Unavailable revenue – grants 38,898 Total Deferred Inflows of Resources \$ 44,964 Fund Balances Unassigned 359,668	and Fund Balances		
Unearned revenue215,000Due to other governments1,038,069Total Liabilities\$ 1,289,178Deferred Inflows of ResourcesUnavailable revenue – taxes6,066Unavailable revenue – grants38,898Total Deferred Inflows of ResourcesFund Balances359,668Unassigned359,668	Liabilities		
Due to other governments Total Liabilities Deferred Inflows of Resources Unavailable revenue – taxes Unavailable revenue – grants Total Deferred Inflows of Resources Total Deferred Inflows of Resources \$ 44,964 Fund Balances Unassigned Total Liabilities, Deferred Inflows of Resources,	1 7	\$	36,109
Total Liabilities \$ 1,289,178 Deferred Inflows of Resources Unavailable revenue – taxes 6,066 Unavailable revenue – grants 38,898 Total Deferred Inflows of Resources \$ 44,964 Fund Balances Unassigned 359,668 Total Liabilities, Deferred Inflows of Resources,	Unearned revenue		215,000
Deferred Inflows of Resources Unavailable revenue – taxes Unavailable revenue – grants Total Deferred Inflows of Resources Fund Balances Unassigned Total Liabilities, Deferred Inflows of Resources,	Due to other governments		1,038,069
Unavailable revenue – taxes Unavailable revenue – grants Total Deferred Inflows of Resources Fund Balances Unassigned Total Liabilities, Deferred Inflows of Resources,	Total Liabilities	\$	1,289,178
Unavailable revenue – grants 38,898 Total Deferred Inflows of Resources \$ 44,964 Fund Balances Unassigned 359,668 Total Liabilities, Deferred Inflows of Resources,	Deferred Inflows of Resources		
Total Deferred Inflows of Resources Fund Balances Unassigned 359,668 Total Liabilities, Deferred Inflows of Resources,	Unavailable revenue – taxes		6,066
Fund Balances Unassigned Total Liabilities, Deferred Inflows of Resources,	Unavailable revenue – grants		38,898
Unassigned 359,668 Total Liabilities, Deferred Inflows of Resources,	Total Deferred Inflows of Resources	\$	44,964
Total Liabilities, Deferred Inflows of Resources,	Fund Balances		
	Unassigned		359,668
	Total Liabilities Deferred Inflows of Resources		
		\$	1,693,810

EXHIBIT 4

RECONCILIATION OF GENERAL FUND BALANCE SHEET TO THE GOVERNMENT-WIDE STATEMENT OF NET POSITION—GOVERNMENTAL ACTIVITIES DECEMBER 31, 2020

Fund balance – General Fund (Exhibit 3)	\$ 359,668
Amounts reported for governmental activities in the statement of net position are different because:	
Other long-term assets are not available to pay for current period expenditures and, therefore, are deferred in the governmental funds.	44,964
Deferred outflows of resources and deferred inflows of resources are created as a result of various differences related to pensions that are not recognized in the governmental funds.	
Deferred outflows related to pensions	4,718
Deferred inflows related to pensions	(3,511)
Long-term liabilities, including bonds payable, are not due and payable in the current period and, therefore, are not reported in the governmental funds.	
Net pension liability	(42,808)
Net Position of Governmental Activities (Exhibit 1)	\$ 363,031

EXHIBIT 5

STATEMENT OF REVENUES, EXPENDITURES, AND CHANGES IN FUND BALANCE GENERAL FUND FOR THE YEAR ENDED DECEMBER 31, 2020

Revenues		
Taxes	\$	361,086
Intergovernmental		520,385
Miscellaneous		114,309
Total Revenues	<u>\$</u>	995,780
Expenditures		
Current		
Urban and economic development		
Salaries	\$	64,548
Legal		1,633
Professional services		15,520
Rent		3,600
Advertising		1,890
Office		2,219
Insurance		3,702
Telephone and internet		671
Affordable housing		40,000
Other housing expense		37,383
Cedar Grove Business Park		55,700
Lutsen-Tofte mountain bike project		200,569
Art Colony demo		19,800
Cook County CARES business grants		234,294
Project Backstop grant		112,500
Other		26,574
Total Expenditures	<u>\$</u>	820,603
Change in Fund Balance	\$	175,177
Fund Balance – January 1		184,491
Fund Balance – December 31	<u>\$</u>	359,668

EXHIBIT 6

RECONCILIATION OF THE STATEMENT OF REVENUES, EXPENDITURES, AND CHANGES IN FUND BALANCE OF THE GENERAL FUND TO THE GOVERNMENT-WIDE STATEMENT OF ACTIVITIES—GOVERNMENTAL ACTIVITIES FOR THE YEAR ENDED DECEMBER 31, 2020

Net change in fund balance – General Fund (Exhibit 5)		\$ 175,177
Amounts reported for governmental activities in the statement of activities are different because:		
In the funds, under the modified accrual basis, receivables not available for expenditure are deferred. In the statement of activities, those revenues are recognized when earned. The adjustment to revenue between the fund statements and the statement of activities is the increase or decrease in revenue deferred as unavailable.		
Deferred inflows of resources – December 31 Deferred inflows of resources – January 1	\$ 44,964 (6,861)	38,103
Some expenses reported in the statement of activities do not require the use of current financial resources and, therefore, are not reported as expenditures in the governmental funds.		
Change in net pension liability Change in deferred pension outflows Change in deferred pension inflows	\$ 2,805 (3,375) 8,733	 8,163
Change in Net Position of Governmental Activities (Exhibit 2)		\$ 221,443




EXHIBIT 7

STATEMENT OF NET POSITION GOLF COURSE ENTERPRISE FUND DECEMBER 31, 2020

Assets

Current assets	
Cash and cash equivalents	\$ 412,858
Accounts receivable	3,200
Inventories	 25,673
Total current assets	\$ 441,731
Noncurrent assets	
Capital assets	
Not depreciated – land	\$ 213,685
Depreciable – net of depreciation	 6,180,816
Total noncurrent assets	\$ 6,394,501
Total Assets	\$ 6,836,232
<u>Deferred Outflows of Resources</u>	
Deferred pension outflows	\$ 17,748
<u>Liabilities</u>	
Current liabilities	
Accounts payable	\$ 13,168
Salaries payable	6,877
Gift certificates	23,917
Due to other funds	185,334
Unearned revenue	 100
Total current liabilities	\$ 229,396
Noncurrent liabilities	
Loans payable	\$ 2,169,972
Net pension liability	 161,038
Total noncurrent liabilities	\$ 2,331,010
Total Liabilities	\$ 2,560,406

EXHIBIT 7 (Continued)

STATEMENT OF NET POSITION GOLF COURSE ENTERPRISE FUND DECEMBER 31, 2020

Deferred Inflows of Resources

Deferred pension inflows	<u>\$</u>	13,210
Net Position		
Net investment in capital assets Unrestricted	\$	4,224,528 55,836
Total Net Position	\$	4,280,364

EXHIBIT 8

STATEMENT OF REVENUES, EXPENSES, AND CHANGES IN NET POSITION GOLF COURSE ENTERPRISE FUND FOR THE YEAR ENDED DECEMBER 31, 2020

Operating Revenues		
Sales		
Food and beverage	\$	94,535
Merchandise		105,802
Less: cost of goods sold		(112,685)
Net sales	<u>\$</u>	87,652
Charges for services		
Green fees	\$	801,735
Other		66,742
Total Operating Revenues	<u>\$</u>	956,129
Operating Expenses		
Salaries and wages	\$	363,257
Payroll taxes		60,366
Retirement contribution		23,216
Grounds maintenance and supplies		157,670
Clubhouse maintenance and supplies		11,834
Golf cart leases and maintenance		79,178
Insurance		20,582
Utilities		37,782
Telephone		3,074
Office		2,824
Accounting and audit		4,950
Dues and licenses		5,657
Travel		526
Marketing		64,412
Bank charges and fees		30,095
Other		1,755
Depreciation		396,677
Total Operating Expenses	\$	1,263,855
Operating Income (Loss)	<u>\$</u>	(307,726)

EXHIBIT 8 (Continued)

STATEMENT OF REVENUES, EXPENSES, AND CHANGES IN NET POSITION GOLF COURSE ENTERPRISE FUND FOR THE YEAR ENDED DECEMBER 31, 2020

Nonoperating Revenues (Expenses)		
Interest income	\$	802
Interest expense		(3,591)
Marketing grant		42,857
Miscellaneous income		22,026
Total Nonoperating Revenues (Expenses)	<u>\$</u>	62,094
Change in Net Position	\$	(245,632)
Net Position – January 1		4,525,996
Net Position – December 31	<u>\$</u>	4,280,364

EXHIBIT 9

STATEMENT OF CASH FLOWS GOLF COURSE ENTERPRISE FUND FOR THE YEAR ENDED DECEMBER 31, 2020

Cash Flows from Operating Activities Receipts from customers Payments to suppliers	\$	1,200,018 (577,562)
Payments to employees		(361,939)
Net cash provided by (used in) operating activities	\$	260,517
Cash Flows from Noncapital Financing Activities		
Marketing grant Miscellaneous income	\$	42,857 22,026
Net cash provided by (used in) noncapital financing activities	\$	64,883
Cash Flows from Capital and Related Financing Activities		
Interest paid on capital lease	\$	(3,591)
Capital asset additions Principal paid on capital lease		(18,458) (66,589)
Net cash provided by (used in) capital and related financing activities	\$	(88,638)
Cash Flows from Investing Activities		
Interest on investments	\$	802
Net Increase (Decrease) in Cash and Cash Equivalents	\$	237,564
Cash and Cash Equivalents at January 1		175,294
Cash and Cash Equivalents at December 31	<u>\$</u>	412,858
Reconciliation of Operating Income (Loss) to Net Cash Provided by		
(Used in) Operating Activities		
Operating income (loss)	\$	(307,726)
Adjustments to reconcile operating income (loss) to net cash		
provided by (used in) operating activities		396,677
Depreciation expense (Increase) decrease in accounts receivable		131,104
(Increase) decrease in inventories		24,045
(Increase) decrease in deferred pension obligation outflows		6,532
Increase (decrease) in accounts payable		14,999
Increase (decrease) in salaries payable		(5,893)
Increase (decrease) in unearned revenue		100
Increase (decrease) in deferred pension obligation inflows		(23,521)
Increase (decrease) in pension liability		24,200
Net Cash Provided by (Used in) Operating Activities	\$	260,517

NOTES TO THE FINANCIAL STATEMENTS AS OF AND FOR THE YEAR ENDED DECEMBER 31, 2020

1. Summary of Significant Accounting Policies

The Cook County and Grand Marais Joint Economic Development Authority's financial statements are prepared in accordance with accounting principles generally accepted in the United States of America (GAAP) as of and for the year ended December 31, 2020. The Governmental Accounting Standards Board (GASB) is responsible for establishing GAAP for state and local governments through its pronouncements (statements and interpretations). The more significant accounting policies established in GAAP and used by the Authority are discussed below.

A. Financial Reporting Entity

The Authority was established June 14, 1988, pursuant to 1988 Minn. Laws, ch. 516, having all the powers and duties of an economic development authority under Minn. Stat. §§ 469.090 to 469.1081. As required by accounting principles generally accepted in the United States of America, these financial statements present the Authority (primary government) and its component unit for which the Authority is financially accountable. The Authority is governed by a seven-member Board, of which four members are appointed by the Cook County Board of Commissioners and three members appointed by the Grand Marais City Council. The Board is organized with a chair, vice chair, treasurer, and secretary, elected annually. The Authority is considered to be a component unit of Cook County and is included in Cook County's annual financial report.

Blended Component Unit

Blended component units are legally separate organizations that are so intertwined with the Authority that they are, in substance, the same as the Authority and, therefore, are reported as if they were part of the Authority. The Authority has one blended component unit.

Component Unit	Component Unit is Included in the Reporting Entity Because	Separate Financial Statements
Resource Development Council of Cook County, Inc. (RDC)	The Authority Commissioners are the governing board of the RDC, and Authority management has operational responsibility for the RDC.	Separate financial statements are not prepared.

1. Summary of Significant Accounting Policies

A. Financial Reporting Entity

Blended Component Unit (Continued)

The Resource Development Council of Cook County, Inc., did not report any activity in 2020.

B. Basic Financial Statements

1. Government-Wide Statements

The government-wide financial statements (the statement of net position and the statement of activities) display information about the Authority and its component unit. Eliminations have been made to minimize the double counting of internal activities. Governmental activities, which normally are supported by taxes and intergovernmental revenues, are reported separately from business-type activities, which rely to a significant extent on fees and charges to external parties for support.

In the government-wide statement of net position, both the governmental and business-type activities columns: (a) are presented on a consolidated basis by column; and (b) are reported on a full accrual, economic resource basis that recognizes all long-term assets and receivables as well as long-term debt and obligations. The Authority's net position is reported in three parts: (1) net investment in capital assets, (2) restricted net position, and (3) unrestricted net position.

The statement of activities demonstrates the degree to which the direct expenses of each function of the Authority's governmental activities and business-type activities are offset by program revenues. Direct expenses are those clearly identifiable with a specific function or activity. Program revenues include: (1) fees, fines, and charges paid by the recipients of goods, services, or privileges provided by a given function or activity; and (2) grants and contributions restricted to meeting the operational or capital requirements of a particular function or activity. Revenues not classified as program revenues, including all taxes, are presented as general revenues.

1. Summary of Significant Accounting Policies

B. <u>Basic Financial Statements</u> (Continued)

2. Fund Financial Statements

The fund financial statements provide information about the Authority's funds, including its blended component unit. Separate statements for each fund category—governmental and proprietary—are presented. The emphasis of governmental and proprietary fund financial statements is on major individual governmental and enterprise funds, with each displayed as separate columns in the fund financial statements.

The Authority reports the following major governmental fund:

The <u>General Fund</u> is the Authority's primary operating fund. It accounts for all financial resources of the general government not accounted for in other funds.

The Authority reports the following major enterprise fund:

The <u>Golf Course Fund</u> is used to account for the operations of the Superior National at Lutsen Golf Course.

C. Measurement Focus and Basis of Accounting

The government-wide and proprietary fund financial statements are reported using the economic resources measurement focus and the full accrual basis of accounting. Revenues are recorded when earned, and expenses are recorded when a liability is incurred, regardless of the timing of related cash flows. Property taxes are recognized as revenues in the year for which they are levied. Grants and similar items are recognized as revenue as soon as all eligibility requirements imposed by the provider have been met.

Governmental fund financial statements are reported using the current financial resources measurement focus and the modified accrual basis of accounting. Revenues are recognized as soon as they are both measurable and available. The Cook County and Grand Marais Joint Economic Development Authority considers all revenues as available if collected within 90 days after the end of the current period, except for taxes, which have a 60-day accrual period. Property and other taxes, licenses, and interest are all considered susceptible to accrual. Expenditures are recorded when the related fund

1. Summary of Significant Accounting Policies

C. Measurement Focus and Basis of Accounting (Continued)

liability is incurred, except for principal and interest on long-term debt, and claims and judgments, which are recognized as expenditures to the extent that they have matured. Proceeds of long-term debt and acquisitions under capital leases are reported as other financing sources.

Proprietary fund operating revenues, such as charges for services, result from exchange transactions associated with the principal activity of the fund. Exchange transactions are those in which each party receives and gives up essentially equal values. Nonoperating revenues, such as subsidies and investment earnings, result from nonexchange transactions or incidental activities.

When both restricted and unrestricted resources are available for use, it is the Authority's policy to use restricted resources first and then unrestricted resources as needed.

D. <u>Budget</u>

The Authority is required to annually send its nonappropriated budget to the Cook County Board of Commissioners and the Grand Marais City Council.

E. Assets, Liabilities, Deferred Outflows/Inflows of Resources, and Net Position or Equity

1. <u>Deposits and Investments</u>

The Authority's cash consists of petty cash, checking accounts, and savings accounts.

The cash balances of all funds are pooled by the Authority for the purpose of increasing earnings.

Cash and cash equivalents are identified for the purpose of the statement of cash flows for the proprietary fund.

1. Summary of Significant Accounting Policies

E. <u>Assets, Liabilities, Deferred Outflows/Inflows of Resources, and Net Position or Equity</u> (Continued)

2. Receivables and Payables

All outstanding balances between funds are reported as "due to/from other funds." Any residual balances outstanding between the governmental activities and business-type activities are reported in the government-wide financial statements as "internal balances."

Property taxes are levied as of January 1 on property values assessed as of the same date. The tax levy notice is mailed in March with the first half payment due May 15 and the second half payment due October 15. The Authority approved an annual levy for operating purposes. Property taxes are collected by Cook County and distributed to the Authority three times each year. Unpaid taxes at December 31 become liens on the respective property and are classified in the financial statements as taxes receivable.

No allowance for uncollectible receivables has been provided because such amounts are not expected to be material.

3. Inventories

Inventory consists of golf course merchandise for resale. All inventories are valued at lower of cost or market using the first in/first out method. Inventories are recorded as expenses when consumed.

4. Land Held for Resale

Land held for resale comprises the business lots for sale in the Cedar Grove Business Park. The Authority constructed the Cedar Grove Business Park within the City of Grand Marais to provide land sites for new or existing businesses. The lots are valued at the lower of historical cost or fair market value.

5. Restricted Assets

Restricted assets consist of monies specified for payment of business loans to Cook County businesses that have been adversely impacted by COVID-19.

1. Summary of Significant Accounting Policies

E. <u>Assets, Liabilities, Deferred Outflows/Inflows of Resources, and Net Position or Equity</u> (Continued)

6. Capital Assets

Capital assets, which include land and improvements, construction in progress, buildings and structures, and furniture and equipment, are reported in the applicable governmental or business-type activities column in the government-wide financial statements and in the Proprietary Fund Statement of Net Position. Capital assets are defined by the government as assets with an initial, individual cost of more than \$1,000. Such assets are recorded at historical cost, except for land which was donated. Donated capital assets are recorded at acquisition value.

The costs of normal maintenance and repairs that do not add to the value of the asset or materially extend assets' lives are not capitalized.

Land improvements, buildings and structures, and furniture and equipment of the Authority are depreciated using the straight-line method over the following estimated useful lives:

Assets	Years
Land improvements	30
Buildings and structures	20
Furniture and equipment	1 - 20

7. Unearned Revenue

Unearned revenue is reported in connection with resources that have been received, but not earned.

8. Compensated Absences

Certain full-time employees of the Authority and the golf course are entitled to vacation and sick leave. Vacation and sick leave for golf course employees must be used in the year it is earned. Unused vacation at year-end is not reported as a liability, and unused sick leave is not compensated.

1. Summary of Significant Accounting Policies

E. <u>Assets, Liabilities, Deferred Outflows/Inflows of Resources, and Net Position or Equity</u> (Continued)

9. Deferred Outflows/Inflows of Resources

In addition to assets, the statement of financial position reports a separate section for deferred outflows of resources. This separate financial statement element, deferred outflows of resources, represents a consumption of net position that applies to a future period(s) and will not be recognized as an outflow of resources (expenditure/expense) until then. Currently, the Authority has one item, deferred pension outflows, that qualifies for reporting in this category. These outflows arise only under the full accrual basis of accounting and consist of pension plan contributions paid subsequent to the measurement date, differences between expected and actual economic experience, differences between projected and actual earnings on pension plan investments, and also the pension plan changes in proportionate share and, accordingly, are reported only in the statement of net position.

In addition to liabilities, the statement of financial position reports a separate section for deferred inflows of resources. This separate financial statement element, deferred inflows of resources, represents an acquisition of net position that applies to a future period(s) and so will not be recognized as an inflow of resources (revenue) until that time. Currently, the Authority has two types of deferred inflows. The governmental funds report unavailable revenue from delinquent taxes receivable and grant receivables for amounts that are not considered to be available to liquidate liabilities of the current period. Unavailable revenue arises only under the modified accrual basis of accounting and, accordingly, is reported only in the governmental funds balance sheet. The unavailable revenue amount is deferred and recognized as an inflow of resources in the period that the amount becomes available. The Authority also has deferred pension inflows. These inflows arise only under the full accrual basis of accounting and consist of differences between expected and actual pension plan economic experience, changes in actuarial assumptions, and pension plan changes in proportionate share, and, accordingly, are reported only in the statement of net position.

1. Summary of Significant Accounting Policies

E. <u>Assets, Liabilities, Deferred Outflows/Inflows of Resources, and Net Position or Equity</u> (Continued)

10. Classification of Net Position

Net position in government-wide statements is classified in the following categories:

<u>Net investment in capital assets</u> – the amount of net position representing capital assets, net of accumulated depreciation, and reduced by outstanding debt attributed to the acquisition, construction, or improvement of the assets.

<u>Restricted net position</u> – the amount of net position for which external restrictions have been imposed by creditors, grantors, contributors, or laws or regulations of other governments and restrictions imposed by law through constitutional provisions or enabling legislation.

<u>Unrestricted net position</u> – the amount of net position that does not meet the definition of restricted or invested in capital assets.

11. Classification of Fund Balances

Fund balance is divided into five classifications based primarily on the extent to which the Authority is bound to observe constraints imposed upon the use of the resources in the governmental funds. The classifications are as follows:

Nonspendable – amounts that cannot be spent because they are not in spendable form, or are legally or contractually required to be maintained intact. The "not in spendable form" criterion includes items that are not expected to be converted to cash.

<u>Restricted</u> – amounts for which constraints have been placed on the use of resources either externally imposed by creditors (such as through debt covenants), grantors, contributors, or laws or regulations of other governments or imposed by law through constitutional provisions or enabling legislation.

1. Summary of Significant Accounting Policies

E. Assets, Liabilities, Deferred Outflows/Inflows of Resources, and Net Position or Equity

11. <u>Classification of Fund Balances</u> (Continued)

<u>Committed</u> – amounts that can be used only for the specific purposes imposed by formal action (ordinance or resolution) of the Authority's Board. Those committed amounts cannot be used for any other purpose unless the Board removes or changes the specified use by taking the same type of action (ordinance or resolution) it employed to previously commit those amounts.

<u>Assigned</u> – amounts the Authority intends to use for specific purposes that do not meet the criteria to be classified as restricted or committed.

<u>Unassigned</u> – the residual classification for the General Fund; it includes all spendable amounts not contained in the other fund balance classifications.

The Authority applies restricted resources first when expenditures are incurred for purposes for which either restricted or unrestricted (committed, assigned, and unassigned) amounts are available. Similarly, within unrestricted fund balance, committed amounts are reduced first, followed by assigned, and then unassigned amounts when expenditures are incurred for purposes for which amounts in any of the unrestricted fund balance classifications could be used.

12. Pension Plan

For purposes of measuring the net pension liability, deferred outflows/inflows of resources, and pension expense, information about the fiduciary net position of the Public Employees Retirement Association (PERA) and additions to/deductions from PERA's fiduciary net position have been determined on the same basis as they are reported by PERA, except that PERA's fiscal year-end is June 30. For this purpose, plan contributions are recognized as of employer payroll paid dates and benefit payments and refunds are recognized when due and payable in accordance with the benefit terms. Plan investments are reported at fair value.

1. Summary of Significant Accounting Policies

E. <u>Assets, Liabilities, Deferred Outflows/Inflows of Resources, and Net Position or Equity</u> (Continued)

13. Use of Estimates

The preparation of financial statements in conformity with accounting principles generally accepted in the United States of America requires management to make estimates and assumptions that affect the reported amounts of assets, deferred outflows of resources, liabilities, and deferred inflows of resources; and disclosure of contingent assets and liabilities at the date of the financial statements and the reported amounts of revenues and expenses during the reporting period. Actual results could differ from those estimates.

2. Stewardship, Compliance, and Accountability

A. Excess of Expenses Over Appropriations

The General Fund budget is discussed in the notes to the required supplementary information. The Golf Course Enterprise Fund had expenses in excess of budget for the year ended December 31, 2020:

	Final					_		
	Expenses		Budget		Excess			
Golf Course Enterprise Fund operating expenses	\$ 1,20	63,855	\$	856,718	\$	407,137		

B. Finance-Related Noncompliance

Minnesota Statutes section 118A.03, subdivisions 1 and 3, require the Authority to obtain collateral to secure deposits to the extent that funds on deposit exceed available federal deposit insurance at the close of the financial institution's banking day. The market value of the collateral should be at least ten percent more than the uninsured and unbonded amount on deposit. The amount of deposits on hand at December 31, 2020, exceeded Federal Deposit Insurance Corporation insurance by \$509,713. There was no collateral pledged to secure these excess deposits. Collateral will be purchased or another bank account will be opened at a separate financial institution in subsequent years to ensure the Authority is in compliance with Minnesota statutes.

3. Detailed Notes on All Funds

A. Assets

1. Deposits and Investments

a. Deposits

The Authority is authorized by Minn. Stat. §§ 118A.02 and 118A.04 to designate a depository for public funds and to invest in certificates of deposit. The Authority is required by Minn. Stat. § 118A.03 to protect deposits with insurance, surety bond, or collateral. The market value of collateral pledged shall be at least ten percent more than the amount on deposit at the close of the financial institution's banking day, not covered by insurance or bonds.

Authorized collateral includes treasury bills, notes and bonds; issues of U.S. government agencies; general obligations rated "A" or better and revenue obligations rated "AA" or better; irrevocable standby letters of credit issued by the Federal Home Loan Bank; and certificates of deposit. Minnesota statutes require that securities pledged as collateral be held in safekeeping in a restricted account at the Federal Reserve Bank or in an account at a trust department of a commercial bank or other financial institution not owned or controlled by the financial institution furnishing the collateral.

Custodial Credit Risk

Custodial credit risk is the risk that, in the event of a financial institution failure, the Authority's deposits may not be returned to it. The Authority does not have a deposit policy for custodial credit risk. At December 31, 2020, \$509,713 of the Authority's deposits were exposed to custodial credit risk.

3. Detailed Notes on All Funds

A. Assets

1. <u>Deposits and Investments</u> (Continued)

b. Investments

The Authority may invest in the following types of investments as authorized by Minn. Stat. §§ 118A.04 and 118A.05:

- (1) securities which are direct obligations or are guaranteed or insured issues of the United States, its agencies, its instrumentalities, or organizations created by an act of Congress, except mortgage-backed securities defined as "high risk" by Minn. Stat. § 118A.04, subd. 6;
- (2) mutual funds through shares of registered investment companies provided the mutual fund receives certain ratings depending on its investments;
- (3) general obligations of the State of Minnesota and its municipalities, and in certain state agency and local obligations of Minnesota and other states provided such obligations have certain specified bond ratings by a national bond rating service;
- (4) bankers' acceptances of United States banks;
- (5) commercial paper issued by United States corporations or their Canadian subsidiaries rated in the highest quality category by two nationally recognized rating agencies and matures in 270 days or less; and
- (6) with certain restrictions, repurchase agreements, securities lending agreements, joint powers investment trusts, and guaranteed investment contracts.

At December 31, 2020, the Authority had no investments.

3. <u>Detailed Notes on All Funds</u>

A. Assets (Continued)

2. Receivables

Receivables as of December 31, 2020, for the Authority's governmental activities are as follows:

			Sch	ounts Not eduled for ollection
		Total	Dι	aring the
	Re	eceivables	Subsequent Year	
Governmental Activities				
Taxes	\$	50,806	\$	-
Accounts		5,470		-
Due from other governments		200,569		-
Loans receivable		35,000		32,558
Total Governmental Activities	\$	291,845	\$	32,558

Loans receivable represents an amount owed from a promissory note issued. On November 10, 2020, the Authority issued a promissory note to Lutsen Recreation in the amount of \$35,000 with interest at the rate of two percent per annum as part of the Authority's Taconite Area Business Relief Program. The promissory note requires Lutsen Recreation to make quarterly installment payments of \$2,034.87 on the 11th day of the first month beginning July 1, 2021, through November 11, 2025.

3. <u>Detailed Notes on All Funds</u>

A. Assets (Continued)

3. Capital Assets

Capital asset activity for the year ended December 31, 2020, was as follows:

Governmental Activities

	Beginning Balance Inc		crease	Decrease			Ending Balance		
Capital assets depreciated Furniture and equipment	\$ 1,986	\$	-	\$	-	\$	1,986		
Less: accumulated depreciation for Furniture and equipment	 1,986						1,986		
Governmental Activities Capital Assets, Net	\$ <u>-</u>	\$		\$		\$			

Business-Type Activities

		Beginning Balance		Increase		Increase		crease		Ending Balance
Capital assets not depreciated										
Land	\$	213,685	\$	-	\$		\$	213,685		
Capital assets depreciated										
Land improvements	\$	10,398,771	\$	_	\$	_	\$	10,398,771		
Buildings and structures	-	422,145	*	_	*	_	*	422,145		
Furniture and equipment		1,157,557		18,458		_		1,176,015		
r armone and equipment		1,107,007		10,.00		-		1,170,010		
Total capital assets depreciated	\$	11,978,473	\$	18,458	\$		\$	11,996,931		
Less: accumulated depreciation for										
Land improvements	\$	4,090,284	\$	350,597	\$	_	\$	4,440,881		
Buildings and structures	Ψ	378,784	Ψ	4,500	Ψ	_	Ψ	383,284		
Furniture and equipment		950,370		41,580		_		991,950		
r difficulte diffe equipment	-	750,570		11,500	-			771,750		
Total accumulated depreciation	\$	5,419,438	\$	396,677	\$		\$	5,816,115		
Total capital assets depreciated,										
net	\$	6,559,035	\$	(378,219)	\$		\$	6,180,816		
Business-Type Activities										
Capital Assets, Net	2	6,772,720	S	(378,219)	\$	_	\$	6,394,501		
Capital Assets, Net	Ψ	0,112,120	Ψ	(3/0,417)	φ		φ	0,377,301		

3. Detailed Notes on All Funds

A. Assets

3. Capital Assets

Business-Type Activities (Continued)

Depreciation expense was charged to functions/programs as follows:

Business-Type Activities Golf course

\$ 396,677

B. Interfund Receivables and Payables

The composition of the interfund balance as of December 31, 2020, is as follows:

Due To/From Other Funds

Receivable Fund	Payable Fund	 Amount		
General Fund	Golf Course Enterprise Fund	\$ 185,334		

The General Fund has loaned money to the Golf Course Fund to help cover start-up costs in certain years at the golf course. The outstanding balance of these loans at December 31, 2020, is \$185,334. The golf course plans to repay the loan to the General Fund as revenues become available.

C. Liabilities

1. Leases

Operating Leases

The Authority leases golf carts and GPS equipment under non-cancelable operating leases. Total costs for such leases were \$79,178 for the year ended December 31, 2020. These operating leases are expected to continue indefinitely or be replaced by similar leases. The future minimum lease payments for these leases are as follows:

3. Detailed Notes on All Funds

C. <u>Liabilities</u>

1. Leases

Operating Leases (Continued)

Year Ended December 31	 Amount
2021 2022 2023	\$ 80,296 80,296 80,296
2024	 185,416
Total	\$ 426,304

2. Governmental Funds/Activities

The Authority took out a loan of \$225,000 in 2012 from Cook County to pay operating costs. The Authority has repaid \$75,000 to Cook County to date, leaving a remaining balance at December 31, 2020, of \$150,000.

The Authority constructed the Cedar Grove Business Park within the City of Grand Marais to provide land sites for new or existing businesses. The project was funded by the Minnesota Department of Employment and Economic Development, Iron Range Resources grants obtained by the City, and a City-issued bond. The City has an agreement with the Authority whereby proceeds from lot sales are to be remitted to the City at the time of the sale to be used to help repay the City-issued bond that financed the improvement. Unsold lots are recorded based on the lower of historical cost or fair value as land held for resale and due to other governments on the balance sheet and statement of net position.

The Authority owes the City of Grand Marais proceeds for land held for resale after lots are sold. The value of the lots as of December 31, 2020, was estimated at \$687,500.

3. <u>Detailed Notes on All Funds</u>

C. <u>Liabilities</u>

2. <u>Governmental Funds/Activities</u> (Continued)

Debt activity for the year ended December 31, 2020, is:

	Beginning Balance		-					Ending Balance		
Operating loan Land held for resale	\$	175,000 687,500	\$	-	\$	25,000	\$	150,000 687,500		
Due to Other Governments	\$	862,500	\$		\$	25,000	\$	837,500		

3. <u>Business-Type Activities</u>

In October 2014, Cook County issued General Obligation Tax Abatement Bonds, Series 2014A, on behalf of the Cook County and Grand Marais Joint Economic Development Authority. The bonds have a face value of \$2,410,000 and will be repaid over a period of 15 years. Proceeds of the bonds were used to help finance improvements to the Superior National at Lutsen Golf Course. The Authority entered into a loan agreement with Cook County to repay the County for the debt issued.

A summary of changes in long-term debt follows:

	F	Beginning Balance	Ado	ditions	,	ments/ stments_	Ending Balance
Loans payable	\$	2,169,972	\$	-	\$	-	\$ 2,169,972

3. Detailed Notes on All Funds (Continued)

D. <u>Defined Benefit Pension Plan</u>

1. Plan Description

All full-time and certain part-time employees of the Cook County and Grand Marais Joint Economic Development Authority are covered by defined benefit pension plans administered by the Public Employees Retirement Association of Minnesota (PERA). PERA administers the General Employees Retirement Plan (the General Employees Plan), which is a cost-sharing, multiple-employer retirement plan. The plan is established and administered in accordance with Minn. Stat. chs. 353 and 356. PERA's defined benefit pension plan is a tax qualified plan under Section 401(a) of the Internal Revenue Code.

The General Employees Plan (accounted for in the General Employees Fund) has multiple benefit structures with members belonging to the Coordinated Plan, the Basic Plan, or the Minneapolis Employees Retirement Fund. Coordinated Plan members are covered by Social Security, and Basic Plan and Minneapolis Employees Retirement Fund members are not. The Basic Plan was closed to new members in 1967. The Minneapolis Employees Retirement Fund was closed to new members during 1978 and merged into the General Employees Plan in 2015. All new members must participate in the Coordinated Plan, for which benefits vest after five years of credited service. No Authority employees belong to either the Basic Plan or the Minneapolis Employees Retirement Fund.

2. Benefits Provided

PERA provides retirement benefits as well as disability benefits to members and benefits to survivors upon death of eligible members. Benefit provisions are established by state statute and can be modified only by the state legislature. Benefit increases are provided to benefit recipients each January.

General Employees Plan benefit recipients will receive a post-retirement increase equal to 50 percent of the cost of living adjustment announced by the Social Security Administration, with a minimum increase of at least 1.00 percent and maximum of 1.50 percent. Recipients that have been receiving the annuity or benefit for at least a full year as of the June 30 before the effective the date of the increase will receive the full increase. Recipients receiving the annuity or benefit for at least one month

3. Detailed Notes on All Funds

D. <u>Defined Benefit Pension Plan</u>

2. <u>Benefits Provided</u> (Continued)

but less than a full year as of the June 30 before the effective date of the increase will receive a reduced prorated increase. For members retiring on January 1, 2024, or later, the increase will be delayed until normal retirement age (age 65 if hired prior to July 1, 1989, or age 66 for individuals hired on or after July 1, 1989). Members retiring under the Rule of 90 are exempt from the delay to normal retirement.

The benefit provisions stated in the following paragraph of this section are current provisions and apply to active plan participants. Vested, terminated employees who are entitled to benefits, but are not yet receiving them, are bound by the provisions in effect at the time they last terminated their public service.

Benefits are based on a member's highest average salary for any 60 consecutive months of allowable service, age, and years of credit at termination of service. In the General Employees Plan, two methods are used to compute benefits for Coordinated Plan members. Members hired prior to July 1, 1989, receive the higher of a step-rate benefit accrual formula (Method 1) or a level accrual formula (Method 2). Under Method 1, the annuity accrual rate for a Coordinated Plan member is 1.20 percent of average salary for each of the first ten years of service and 1.70 percent of average salary for each remaining year. Under Method 2, the annuity accrual rate is 1.70 percent for Coordinated Plan members for each year of service. Only Method 2 is used for members hired after June 30, 1989.

For General Employees Plan members hired prior to July 1, 1989, a full annuity is available when age plus years of service equal 90, and normal retirement age is 65. For members hired on or after July 1, 1989, normal retirement age is the age for unreduced Social Security benefits capped at 66. Disability benefits are available for vested members and are based on years of service and average high-five salary.

3. Detailed Notes on All Funds

D. <u>Defined Benefit Pension Plan</u> (Continued)

3. Contributions

Pension benefits are funded from member and employer contributions and income from the investment of fund assets. Rates for employer and employee contributions are set by Minn. Stat. ch. 353. These statutes are established and amended by the state legislature. General Employees Plan members were required to contribute 6.50 percent of their annual covered salary in 2020.

In 2020, the Authority was required to contribute 7.50 percent of annual covered salary. The employee and employer contribution rates did not change from the previous year.

The Authority's contributions for the General Employees Plan for the year ended December 31, 2020, were \$19,778. The contributions are equal to the contractually required contributions as set by state statute.

4. Pension Costs

At December 31, 2020, the Authority reported a liability of \$203,846 for its proportionate share of the General Employees Plan's net pension liability. The net pension liability was measured as of June 30, 2020, and the total pension liability used to calculate the net pension liability was determined by an actuarial valuation as of that date. The Authority's proportion of the net pension liability was based on the Authority's contributions received by PERA during the measurement period for employer payroll paid dates from July 1, 2019, through June 30, 2020, relative to the total employer contributions received from all of PERA's participating employers. At June 30, 2020, the Authority's proportion was 0.0034 percent. It was 0.0033 percent measured as of June 30, 2019. The Authority recognized pension expense of \$19,374 for its proportionate share of the General Employees Plan's pension expense.

3. <u>Detailed Notes on All Funds</u>

D. <u>Defined Benefit Pension Plan</u>

4. Pension Costs (Continued)

The Authority also recognized \$544 as revenue, which results in a reduction of the net pension liability, for its proportionate share of the State of Minnesota's contribution to the General Employees Plan, which qualifies as a special funding situation. Legislation requires the State of Minnesota to contribute \$16 million to the General Employees Plan annually until September 15, 2031.

Total	\$ 210,123
State of Minnesota's proportionate share of the net pension liability associated with the Authority	6,277
The Authority's proportionate share of the net pension liability	\$ 203,846

The Authority reported its proportionate share of the General Employees Plan's deferred outflows of resources and deferred inflows of resources related to pensions from the following sources:

	Deferred Outflows of Resources		In	Deferred Inflows of Resources		
Differences between expected and actual						
economic experience	\$	1,811	\$	771		
Changes in actuarial assumptions		-		7,628		
Difference between projected and actual						
investment earnings		3,032		-		
Changes in proportion		7,339		8,322		
Contributions paid to PERA subsequent to						
the measurement date	-	10,284				
Total	\$	22,466	\$	16,721		

3. Detailed Notes on All Funds

D. <u>Defined Benefit Pension Plan</u>

4. Pension Costs (Continued)

The \$10,284 reported as deferred outflows of resources related to pensions resulting from contributions subsequent to the measurement date will be recognized as a reduction of the net pension liability in the year ended December 31, 2021. Other amounts reported as deferred outflows and inflows of resources related to pensions will be recognized in pension expense as follows:

	Pension
Year Ended	Expense
December 31	Amount
2021	\$ (11,508)
2022	(3,205)
2023	5,249
2024	4,925

5. Actuarial Assumptions

The total pension liability in the June 30, 2020, actuarial valuation was determined using the individual entry-age normal actuarial cost method and the following additional actuarial assumptions:

Inflation	2.25 percent per year
Active member payroll growth	3.00 percent per year
Investment rate of return	7.50 percent

Salary increases were based on a service-related table. Mortality rates for active members, retirees, survivors, and disabilitants were based on the Pub-2010 General Employee Mortality table, with slight adjustments. Cost of living benefit increases for retirees are assumed to be 1.25 percent.

Actuarial assumptions used in the June 30, 2020, valuation were based on the results of actuarial experience studies. The experience study for the General Employees Plan was dated June 27, 2019. Inflation and investment assumptions for all plans were reviewed in the experience study report for the General Employees Plan.

3. Detailed Notes on All Funds

D. <u>Defined Benefit Pension Plan</u>

5. <u>Actuarial Assumptions</u> (Continued)

The long-term expected rate of return on pension plan investments is 7.50 percent. The State Board of Investment, which manages the investments of PERA, prepares an analysis of the reasonableness of the long-term expected rate of return on a regular basis using a building-block method in which best-estimate ranges of expected future rates of return are developed for each major asset class. These ranges are combined to produce an expected long-term rate of return by weighting the expected future rates of return by the target asset allocation percentages. The target allocation and best estimates of arithmetic real rates of return for each major asset class are summarized in the following table:

Asset Class	Target Allocation	Long-Term Expected Real Rate of Return			
Domestic equity	35.50%	5.10%			
International equity	17.50	5.30			
Fixed income	20.00	0.75			
Private markets	25.00	5.90			
Cash equivalents	2.00	0.00			

6. Discount Rate

The discount rate used to measure the total pension liability was 7.50 percent in 2020, which remained consistent with 2019. The projection of cash flows used to determine the discount rate assumed that employee and employer contributions will be made at the rate specified in statute. Based on that assumption, the fiduciary net position of the General Employees Plan was projected to be available to make all projected future benefit payments of current active and inactive employees. Therefore, the long-term expected rate of return on pension plan investments was applied to all periods of projected benefit payments to determine the total pension liability.

3. Detailed Notes on All Funds

D. <u>Defined Benefit Pension Plan</u> (Continued)

7. Changes in Actuarial Assumptions

The following change in actuarial assumptions occurred in 2020:

- The price inflation assumption was decreased from 2.50 percent to 2.25 percent.
- The payroll growth assumption was decreased from 3.25 percent to 3.00 percent.
- Assumed salary increase rates were changed as recommended in the June 30, 2019, experience study. The net effect is assumed rates that average 0.25 percent less than previous rates.
- Assumed rates of retirement were changed as recommended in the June 30, 2019, experience study. The changes result in more unreduced (normal) retirements and slightly fewer Rule of 90 and early retirements.
- Assumed rates of termination were changed as recommended in the June 30, 2019, experience study. The new rates are based on service and are generally lower than the previous rates for years two to five and slightly higher thereafter.
- Assumed rates of disability were changed as recommended in the June 30, 2019, experience study. The changes result in fewer predicted disability retirements for males and females.
- The base mortality table for healthy annuitants and employees was changed from the RP-2014 table to the Pub-2010 General Employee Mortality table, with adjustments. The base mortality table for disabled annuitants was changed from the RP-2014 Disabled Annuitant Mortality table to the Pub-2010 General/Teacher Disabled Retiree Mortality table, with adjustments.

3. Detailed Notes on All Funds

D. <u>Defined Benefit Pension Plan</u>

7. <u>Changes in Actuarial Assumptions</u> (Continued)

- The mortality improvement scale was changed from Scale MP-2018 to Scale MP-2019.
- The assumed spouse age difference was changed from two years older for females to one year older.
- The assumed number of married male new retirees electing the 100 percent Joint and Survivor option changed from 35 percent to 45 percent. The assumed number of married female new retirees electing the 100 percent Joint and Survivor option changed from 15 percent to 30 percent. The corresponding number of married new retirees electing the Life annuity option was adjusted accordingly.
- Augmentation for current privatized members was reduced to 2.00 percent for the period July 1, 2020, through December 31, 2023, and 0.00 percent thereafter. Augmentation was eliminated for privatizations occurring after June 30, 2020.

8. Pension Liability Sensitivity

The following presents the Authority's proportionate share of the net pension liability calculated using the discount rate previously disclosed, as well as what the Authority's proportionate share of the net pension liability would be if it were calculated using a discount rate one percentage point lower or one percentage point higher than the current discount rate:

	Proportion	Proportionate Share of the					
	General E	mployee	s Plan				
	Discount	Discount Net Pension					
	Rate	Rate Liability					
1% Decrease	6.50%	\$	326,695				
Current	7.50		203,846				
1% Increase	8.50		102,506				

3. Detailed Notes on All Funds

D. <u>Defined Benefit Pension Plan</u> (Continued)

9. Pension Plan Fiduciary Net Position

Detailed information about the pension plan's fiduciary net position is available in a separately issued PERA financial report that includes financial statements and required supplementary information. That report may be obtained on the internet at www.mnpera.org; by writing to PERA at 60 Empire Drive, Suite 200, St. Paul, Minnesota 55103-2088; or by calling 651-296-7460 or 1-800-652-9026.

4. Risk Management

The Authority is exposed to various risks of loss related to torts; theft of, damage to, or destruction of assets; errors or omissions; injuries to employees; or natural disasters. The Authority purchases commercial insurance for all risks of loss. There were no significant reductions in insurance from the prior year. The amount of settlements did not exceed insurance coverage for the past three fiscal years.




EXHIBIT A-1

BUDGETARY COMPARISON SCHEDULE GENERAL FUND FOR THE YEAR ENDED DECEMBER 31, 2020

		Budgetee	d Amou	nts		Actual	Variance with	
		Original		Final	Amounts		Final Budget	
D								
Revenues	•	260,000	\$	260,000	\$	261.006	¢	1.086
Taxes	\$	360,000	Э	360,000	2	361,086	\$,
Intergovernmental Miscellaneous		325,569		325,569		520,385		194,816
Miscellaneous		14,112		14,112		114,309		100,197
Total Revenues	\$	699,681	\$	699,681	\$	995,780	\$	296,099
Expenditures								
Current								
Urban and economic development								
Salaries	\$	67,000	\$	67,000	\$	64,548	\$	2,452
Legal		2,000		2,000		1,633		367
Professional services		18,000		18,000		15,520		2,480
Rent		12,000		12,000		3,600		8,400
Advertising		6,458		6,458		1,890		4,568
Office		11,307		11,307		2,219		9,088
Insurance		5,000		5,000		3,702		1,298
Telephone and internet		-		-		671		(671)
Affordable housing		100,000		100,000		40,000		60,000
Other housing expense		31,000		31,000		37,383		(6,383)
Cedar Grove Business Park		60,000		60,000		55,700		4,300
Lutsen-Tofte mountain bike project		200,569		200,569		200,569		-
Art Colony demo		-		-		19,800		(19,800)
Cook County CARES business grants		-		-		234,294		(234,294)
Project Backstop grant		-		-		112,500		(112,500)
Grand Marais street lighting		50,000		50,000		-		50,000
Taconite Business Loan Program		50,000		50,000		-		50,000
Other		86,347		86,347		26,574		59,773
Total Expenditures	\$	699,681	\$	699,681	\$	820,603	\$	(120,922)
Change in Fund Balance	\$	-	\$	-	\$	175,177	\$	175,177
Fund Balance – January 1		184,491		184,491		184,491		
Fund Balance – December 31	\$	184,491	\$	184,491	\$	359,668	\$	175,177

EXHIBIT A-2

SCHEDULE OF PROPORTIONATE SHARE OF NET PENSION LIABILITY PERA GENERAL EMPLOYEES RETIREMENT PLAN DECEMBER 31, 2020

Measurement Date	Employer's Proportion of the Net Pension Liability (Asset)	Pro Sh No	mployer's oportionate tare of the et Pension Liability (Asset) (a)	State's Proportionate Share of the Net Pension Associated with the Cook County and Grand Marais Joint Economic Development Authority Employer's Proportionate Net Pension Liability and the State's Related Share of the Net Pension Liability (Asset)		portionate are of the et Pension ability and ne State's Related are of the et Pension Liability	Covered Payroll (c)	Employer's Proportionate Share of the Net Pension Liability (Asset) as a Percentage of Covered Payroll (a/c)	Plan Fiduciary Net Position as a Percentage of the Total Pension Liability
2020	0.0034 %	\$	203,846	\$ 6,277	\$	210,123	\$ 242,187	84.17 %	79.06 %
2019	0.0033		182,451	5,666		188,117	230,867	79.03	80.23
2018	0.0036		199,715	6,519		206,234	235,613	84.76	79.53
2017	0.0034		217,055	2,766		219,821	222,000	97.77	75.90
2016	0.0028		227,348	3,036		230,384	174,653	130.17	68.91
2015	0.0030		155,476	N/A		155,476	174,824	88.93	78.19

This schedule is intended to show information for ten years. Additional years will be displayed as they become available.

The measurement date for each year is June 30.

N/A - Not Applicable

EXHIBIT A-3

SCHEDULE OF CONTRIBUTIONS PERA GENERAL EMPLOYEES RETIREMENT PLAN DECEMBER 31, 2020

Year Ending	R	atutorily dequired atributions (a)	Con in I St F	Actual attributions Relation to catutorily dequired attributions (b)	Contribution (Deficiency) Excess (b - a)	 Covered Payroll (c)	Actual Contributions as a Percentage of Covered Payroll (b/c)
2020	\$	19,778	\$	19,778	\$ -	\$ 263,707	7.50 %
2019		17,154		17,154	-	228,720	7.50
2018		18,051		18,051	-	240,680	7.50
2017		15,832		15,832	-	211,093	7.50
2016		15,808		15,808	-	210,773	7.50
2015		12,657		12,657	-	168,760	7.50

This schedule is intended to show information for ten years. Additional years will be displayed as they become available. The Cook County and Grand Marais Joint Economic Development Authority's year-end is December 31.

NOTES TO THE REQUIRED SUPPLEMENTARY INFORMATION FOR THE YEAR ENDED DECEMBER 31, 2020

1. Budgetary Information

An annual budget is adopted on a basis consistent with generally accepted accounting principles for the General Fund. All annual appropriations lapse at fiscal year-end.

On or before July of each year, the Cook County and Grand Marais Joint Economic Development Authority sends its budget to the Cook County Board of Commissioners and the Grand Marais City Council. The proposed budget is presented to the County Board and City Council for review. The Board and Council hold public hearings, and a final budget must be prepared and adopted no later than December 31.

The budget is prepared by function and includes a written estimate of the amount of money needed by the Authority from the County and City in order for the Authority to conduct business during the upcoming fiscal year.

2. Excess of Expenditures Over Appropriations

For the year ended December 31, 2020, expenditures exceeded appropriations in the General Fund by \$120,922, which was primarily funded by unbudgeted grant reimbursements.

3. <u>Defined Benefit Pension Plans – Changes in Significant Plan Provisions, Actuarial Methods, and Assumptions</u>

The following changes were reflected in the valuation performed on behalf of the Public Employees Retirement Association for the fiscal year June 30:

General Employees Retirement Plan

- The price inflation assumption was decreased from 2.50 percent to 2.25 percent.
- The payroll growth assumption was decreased from 3.25 percent to 3.00 percent.

3. <u>Defined Benefit Pension Plans – Changes in Significant Plan Provisions, Actuarial</u> Methods, and Assumptions

General Employees Retirement Plan

<u>2020</u> (Continued)

- Assumed salary increase rates were changed as recommended in the June 30, 2019, experience study. The net effect is assumed rates that average 0.25 percent less than previous rates.
- Assumed rates of retirement were changed as recommended in the June 30, 2019, experience study. The changes result in more unreduced (normal) retirements and slightly fewer Rule of 90 and early retirements.
- Assumed rates of termination were changed as recommended in the June 30, 2019, experience study. The new rates are based on service and are generally lower than the previous rates for years two to five and slightly higher thereafter.
- Assumed rates of disability were changed as recommended in the June 30, 2019, experience study. The change results in fewer predicted disability retirements for males and females.
- The base mortality table for healthy annuitants and employees was changed from the RP-2014 table to the Pub-2010 General Employee Mortality table, with adjustments. The base mortality table for disabled annuitants was changed from the RP-2014 Disabled Annuitant Mortality table to the Pub-2010 General/Teacher Disabled Retiree Mortality table, with adjustments.
- The mortality improvement scale was changed from Scale MP-2018 to Scale MP-2019.
- The assumed spouse age difference was changed from two years older for females to one year older.

3. <u>Defined Benefit Pension Plans – Changes in Significant Plan Provisions, Actuarial</u> Methods, and Assumptions

General Employees Retirement Plan

<u>2020</u> (Continued)

- The assumed number of married male new retirees electing the 100 percent Joint and Survivor option changed from 35 percent to 45 percent. The assumed number of married female new retirees electing the 100 percent Joint and Survivor option changed from 15 percent to 30 percent. The corresponding number of married new retirees electing the Life annuity option was adjusted accordingly.
- Augmentation for current privatized members was reduced to 2.00 percent for the period July 1, 2020, through December 31, 2023, and 0.00 percent thereafter. Augmentation was eliminated for privatizations occurring after June 30, 2020.

2019

• The mortality projection scale was changed from MP-2017 to MP-2018.

- The mortality projection scale was changed from MP-2015 to MP-2017.
- The assumed benefit increase rate was changed from 1.00 percent per year through 2044 and 2.50 percent per year thereafter, to 1.25 percent per year.
- The augmentation adjustment in early retirement factors is eliminated over a five-year period starting July 1, 2019, resulting in actuarial equivalence after June 30, 2024.
- Interest credited on member contributions decreased from 4.00 percent to 3.00 percent, beginning July 1, 2018.

3. <u>Defined Benefit Pension Plans – Changes in Significant Plan Provisions, Actuarial</u> Methods, and Assumptions

General Employees Retirement Plan

2018 (Continued)

- Deferred augmentation was changed to 0.00 percent, effective January 1, 2019. Augmentation that has already accrued for deferred members will still apply.
- Contribution stabilizer provisions were repealed.
- Post-retirement benefit increases were changed from 1.00 percent per year with a provision to increase to 2.50 percent upon attainment of 90 percent funding to 50 percent of the Social Security cost of living adjustment, not less than 1.00 percent and not more than 1.50 percent, beginning January 1, 2019.
- For retirements on or after January 1, 2024, the first benefit increase is delayed until the retiree reaches normal retirement age; does not apply to the Rule of 90 retirees, disability benefit recipients, or survivors.
- Actuarial equivalent factors were updated to reflect revised mortality and interest assumptions.

- The Combined Service Annuity (CSA) loads were changed from 0.80 percent for active members and 60 percent for vested and non-vested deferred members (30 percent for deferred Minneapolis Employees Retirement Fund members). The revised CSA loads are now 0.00 percent for active member liability, 15 percent for vested deferred member liability, and 3.00 percent for non-vested deferred member liability.
- The assumed post-retirement benefit increase rate was changed from 1.00 percent per year for all years to 1.00 percent per year through 2044 and 2.50 percent per year thereafter.

3. <u>Defined Benefit Pension Plans – Changes in Significant Plan Provisions, Actuarial</u> Methods, and Assumptions

General Employees Retirement Plan

<u>2017</u> (Continued)

• Minneapolis Employees Retirement Fund plan provisions change the employer supplemental contribution to \$21 million in calendar years 2017 and 2018 and returns to \$31 million through calendar year 2031. The state's required contribution is \$16 million in PERA's fiscal years 2018 and 2019 and returns to \$6 million annually through calendar year 2031.

- The assumed post-retirement benefit increase rate was changed from 1.00 percent per year through 2035 and 2.50 percent per year thereafter, to 1.00 percent for all future years.
- The assumed investment rate was changed from 7.90 percent to 7.50 percent. The single discount rate was also changed from 7.90 percent to 7.50 percent.
- Other assumptions were changed pursuant to the experience study dated June 30, 2015. The assumed payroll growth and inflation were decreased by 0.25 percent. Payroll growth was reduced from 3.50 percent to 3.25 percent. Inflation was reduced from 2.75 percent to 2.50 percent.



EXHIBIT B-1

BUDGETARY COMPARISON SCHEDULE GOLF COURSE ENTERPRISE FUND FOR THE YEAR ENDED DECEMBER 31, 2020

	 Budget	Actual	Variance		
Operating Revenues					
Sales					
Food, beverage, and merchandise	\$ -	\$ 200,337	\$	200,337	
Less: cost of goods sold	 	(112,685)		(112,685)	
Net sales	\$ -	\$ 87,652	\$	87,652	
Charges for services					
Green fees and other charges	 988,500	868,477		(120,023)	
Total Operating Revenues	\$ 988,500	\$ 956,129	\$	(32,371)	
Operating Expenses					
Current					
Culture and recreation					
Salaries and wages	\$ 387,000	\$ 363,257	\$	23,743	
Payroll taxes	56,992	60,366		(3,374)	
Retirement contribution	14,100	23,216		(9,116)	
Grounds maintenance and supplies	130,100	157,670		(27,570)	
Clubhouse maintenance and supplies	11,750	11,834		(84)	
Golf cart leases and maintenance	84,000	79,178		4,822	
Insurance	21,000	20,582		418	
Utilities	33,040	37,782		(4,742)	
Telephone	3,200	3,074		126	
Office	1,500	2,824		(1,324)	
Accounting and audit	5,000	4,950		50	
Legal fees	1,000	-		1,000	
Dues and licenses	7,410	5,657		1,753	
Travel	1,000	526		474	
Marketing	70,000	64,412		5,588	
Bank charges and fees	26,376	30,095		(3,719)	
Other	3,250	1,756		1,494	
Depreciation	 <u>-</u>	396,676		(396,676)	
Total Operating Expenses	\$ 856,718	\$ 1,263,855	\$	(407,137)	
Operating Income (Loss)	\$ 131,782	\$ (307,726)	\$	(439,508)	

EXHIBIT B-1 (Continued)

BUDGETARY COMPARISON SCHEDULE GOLF COURSE ENTERPRISE FUND FOR THE YEAR ENDED DECEMBER 31, 2020

	Budget		 Actual	Variance		
Nonoperating Revenues (Expenses)						
Interest income	\$	500	\$ 802	\$	302	
Interest expense		(3,791)	(3,591)		200	
Marketing grant		60,000	42,857		(17,143)	
Miscellaneous income			 22,026		22,026	
Total Nonoperating Revenues (Expenses)	\$	56,709	\$ 62,094	\$	5,385	
Change in Net Position	\$	188,491	\$ (245,632)	\$	(434,123)	
Net Position – January 1		4,525,996	4,525,996			
Net Position – December 31	\$	4,714,487	\$ 4,280,364	\$	(434,123)	

STATE OF MINNESOTA



Julie Blaha State Auditor Suite 500 525 Park Street Saint Paul, MN 55103

REPORT ON INTERNAL CONTROL OVER FINANCIAL REPORTING AND ON COMPLIANCE AND OTHER MATTERS BASED ON AN AUDIT OF FINANCIAL STATEMENTS PERFORMED IN ACCORDANCE WITH GOVERNMENT AUDITING STANDARDS

Independent Auditor's Report

Board of Commissioners Cook County and Grand Marais Joint Economic Development Authority Grand Marais, Minnesota

We have audited, in accordance with auditing standards generally accepted in the United States of America and the standards applicable to financial audits contained in *Government Auditing Standards*, issued by the Comptroller General of the United States, the financial statements of the governmental activities, the business-type activities, and each major fund of the Cook County and Grand Marais Joint Economic Development Authority, a component unit of Cook County, Minnesota, as of and for the year ended December 31, 2020, and the related notes to the financial statements, which collectively comprise the Authority's basic financial statements, and have issued our report thereon dated August 11, 2021.

Internal Control Over Financial Reporting

In planning and performing our audit of the financial statements, we considered the Cook County and Grand Marais Joint Economic Development Authority's internal control over financial reporting as a basis for designing audit procedures that are appropriate in the circumstances for the purpose of expressing our opinions on the financial statements, but not for the purpose of expressing an opinion on the effectiveness of the Authority's internal control over financial reporting. Accordingly, we do not express an opinion on the effectiveness of the Authority's internal control over financial reporting.

Our consideration of internal control over financial reporting was for the limited purpose described in the first paragraph of this section and was not designed to identify all deficiencies in internal control over financial reporting that might be material weaknesses or significant deficiencies and, therefore, material weaknesses or significant deficiencies may exist that were not identified. However, as described in the accompanying Schedule of Findings and Recommendations, we did identify a deficiency in internal control over financial reporting that we consider to be a material weakness and deficiencies that we consider to be significant deficiencies.

A deficiency in internal control over financial reporting exists when the design or operation of a control does not allow management or employees, in the normal course of performing their assigned functions, to prevent, or detect and correct, misstatements on a timely basis. A material weakness is a deficiency, or combination of deficiencies, in internal control over financial reporting such that there is a reasonable possibility that a material misstatement of the Authority's financial statements will not be prevented, or detected and corrected, on a timely basis. A significant deficiency is a deficiency, or combination of deficiencies, in internal control over financial reporting that is less severe than a material weakness, yet important enough to merit attention by those charged with governance. We consider the deficiency described in the accompanying Schedule of Findings and Recommendations as item 2020-003 to be a material weakness and items 2020-001 and 2020-002 to be significant deficiencies.

Compliance and Other Matters

As part of obtaining reasonable assurance about whether the Cook County and Grand Marais Joint Economic Development Authority's financial statements are free from material misstatement, we performed tests of its compliance with certain provisions of laws, regulations, contracts, and grant agreements, noncompliance with which could have a direct and material effect on the financial statements. However, providing an opinion on compliance with those provisions was not an objective of our audit and, accordingly, we do not express such an opinion. The results of our tests disclosed no instances of noncompliance or other matters that are required to be reported under *Government Auditing Standards*.

Minnesota Legal Compliance

In connection with our audit, we noted that the Cook County and Grand Marais Joint Economic Development Authority failed to comply with the provisions of the deposits and investments section of the *Minnesota Legal Compliance Audit Guide for Other Political Subdivisions*, promulgated by the State Auditor pursuant to Minn. Stat. § 6.65, insofar as they relate to accounting matters as described in the Schedule of Findings and Recommendations as item 2020-004. Also, in connection with our audit, nothing came to our attention that caused us to believe that the Cook County and Grand Marais Joint Economic Development Authority failed to comply with the provisions of the contracting and bidding, conflicts of interest, claims and disbursements, and miscellaneous provisions sections of the *Minnesota Legal Compliance Audit Guide for Other Political Subdivisions*, insofar as they relate to accounting matters. However, our audit was not directed primarily toward obtaining knowledge of such noncompliance. Accordingly, had we performed additional procedures, other matters may have come to our attention regarding the Authority's noncompliance with the above referenced provisions, insofar as they relate to accounting matters.

Cook County and Grand Marais Joint Economic Development Authority's Response to Findings

The Cook County and Grand Marais Joint Economic Development Authority's responses to the internal control and legal compliance findings identified in our audit are described in the Corrective Action Plan. The Authority's responses were not subjected to the auditing procedures applied in the audit of the financial statements and, accordingly, we express no opinion on them.

Purpose of This Report

The purpose of this report is solely to describe the scope of our testing of internal control over financial reporting, compliance, and the provisions of the *Minnesota Legal Compliance Audit Guide for Other Political Subdivisions* and the results of that testing, and not to provide an opinion on the effectiveness of the Authority's internal control over financial reporting or on compliance. This report is an integral part of an audit performed in accordance with *Government Auditing Standards* in considering the Authority's internal control over financial reporting and compliance. Accordingly, this communication is not suitable for any other purpose.

/s/Julie Blaha

/s/Dianne Syverson

JULIE BLAHA STATE AUDITOR DIANNE SYVERSON, CPA DEPUTY STATE AUDITOR

August 11, 2021

SCHEDULE OF FINDINGS AND RECOMMENDATIONS FOR THE YEAR ENDED DECEMBER 31, 2020

I. FINDINGS RELATED TO FINANCIAL STATEMENTS AUDITED IN ACCORDANCE WITH GOVERNMENT AUDITING STANDARDS

INTERNAL CONTROL

Finding Number: 2020-001

Prior Year Finding Number: 2019-001

Repeat Finding Since: 1996

Segregation of Duties

Criteria: Management is responsible for establishing and maintaining internal controls. Adequate segregation of duties is a key internal control in preventing and detecting errors or irregularities. To protect the Authority's assets, proper segregation of the record-keeping, custody, and authorization functions should be in place, and where management decides segregation of duties may not be cost effective, compensating controls should be in place.

Condition: Due to the limited number of personnel, segregation of accounting duties necessary to ensure adequate internal accounting control is not possible.

Context: This arrangement is not unusual for an organization the size of the Cook County and Grand Marais Joint Economic Development Authority. Without proper segregation of duties, errors or irregularities may not be detected timely.

Effect: Inadequate segregation of duties could adversely affect the Authority's ability to detect misstatements in a timely period by employees in the normal course of performing their assigned functions.

Cause: The size of the Cook County and Grand Marais Joint Economic Development Authority and its staffing limits the internal control that management can design and implement into the organization.

SCHEDULE OF FINDINGS AND RECOMMENDATIONS (CONTINUED) FOR THE YEAR ENDED DECEMBER 31, 2020

Recommendation: Management should be aware that segregation of duties is not adequate from an internal control point of view. We recommend the Board of Commissioners and management be mindful that limited staffing causes inherent risks in safeguarding the Authority's assets and the proper reporting of its financial activity. We recommend the Board of Commissioners and management continue to implement oversight procedures and monitor those procedures to determine if they are still effective internal controls.

View of Responsible Official: Acknowledged

Finding Number: 2020-002

Prior Year Finding Number: 2019-002

Repeat Finding Since: 2008

Golf Course Internal Controls

Criteria: A good system of internal control provides for an adequate segregation of duties so that no one individual handles a transaction from its inception to completion.

Condition: The golf pro, at times, will work the cash registers, process daily closing reports, and prepare deposits.

Context: The size of the golf course staff limits the internal control that management can design and implement into the organization.

Effect: These practices increase the risk of improper recording of financial transactions. Without proper segregation of duties, errors or irregularities may not be detected timely.

Cause: The Authority does not have the economic resources needed to hire additional qualified accounting staff in order to segregate duties totally.

SCHEDULE OF FINDINGS AND RECOMMENDATIONS (CONTINUED) FOR THE YEAR ENDED DECEMBER 31, 2020

Recommendation: We recommend that the Authority and Board review, re-establish, and monitor internal controls of the golf course. Duties should be segregated to the extent possible.

View of Responsible Official: Acknowledged

Finding Number: 2020-003

Prior Year Finding Number: N/A

Repeat Finding Since: N/A

Audit Adjustment

Criteria: A deficiency in internal control over financial reporting exists when the design or operation of a control does not allow management or employees, in the normal course of performing their assigned functions, to prevent, or detect and correct, misstatements of the financial statements on a timely basis. Auditing standards define a material weakness as a deficiency, or combination of deficiencies, in internal control such that there is a reasonable possibility that a material misstatement of the Authority's financial statements will not be prevented, or detected and corrected, on a timely basis.

Condition: A material audit adjustment was identified that resulted in significant changes to the Authority's financial statements. This adjustment was reviewed and approved by management and is properly reflected in the financial statements.

Context: The inability to detect material misstatements in the financial statements increases the likelihood that the financial statements would not be fairly presented. The misstatement was found in the audit; however, independent external auditors cannot be considered part of the Authority's internal control.

Effect: The following material audit adjustment was recorded in the financial statements to correctly state year-end balances:

SCHEDULE OF FINDINGS AND RECOMMENDATIONS (CONTINUED) FOR THE YEAR ENDED DECEMBER 31, 2020

General Fund

• Intergovernmental revenue increased \$161,671 to recognize grant revenue that was received in the period of availability, unavailable revenue increased \$38,898 to recognize grant revenue that was received outside the period of availability, and due from other governments increased \$200,569. Due to other governments and expenditures increased \$200,569 to recognize the payment of grant funds for related expenditures that were incurred in 2020.

Cause: This adjustment resulted from controls not detecting this error and the Authority not considering the need for controls over the recording of certain accounting transactions.

Recommendation: We recommend Authority staff review the trial balances and journal entries in detail to ensure all transactions have been properly recorded to be presented in the financial statements.

View of Responsible Official: Acknowledged

II. OTHER FINDINGS AND RECOMMENDATIONS

MINNESOTA LEGAL COMPLIANCE

Finding Number: 2020-004

Prior Year Finding Number: 2019-003

Repeat Finding Since: 2015

Insufficient Collateral

Criteria: Governmental entities are required by Minn. Stat. § 118A.03, subds. 1 and 3, to obtain collateral to secure deposits to the extent that funds on deposit exceed available federal deposit insurance at the close of the financial institution's banking day. The market value of the collateral should be at least ten percent more than the uninsured and unbonded amount on deposit.

SCHEDULE OF FINDINGS AND RECOMMENDATIONS (CONTINUED) FOR THE YEAR ENDED DECEMBER 31, 2020

Condition: On December 31, 2020, the Authority had deposits at the North Shore Federal Credit Union that were not adequately covered by collateral.

Context: The amount of deposits on hand with North Shore Federal Credit Union at December 31, 2020, exceeded Federal Deposit Insurance Corporation insurance by \$509,713. There was no collateral pledged to secure these excess deposits.

Effect: When the Authority has insufficient collateral with a bank, the Authority may not receive all deposits in the event of a bank default.

Cause: Oversight in identifying and obtaining the required collateral.

Recommendation: We recommend the Authority monitor all deposits to determine there is adequate collateral pledged to secure deposits in accordance with Minn. Stat. § 118A.03.

View of Responsible Official: Acknowledged

III. PREVIOUSLY REPORTED ITEM RESOLVED

2019-004 Use of Public Funds

CORRECTIVE ACTION PLAN FOR THE YEAR ENDED DECEMBER 31, 2020

Finding Number: 2020-001

Finding Title: Segregation of Duties

Name of Contact Person Responsible for Corrective Action:

Paul Goettl, Accounting Support

Corrective Action Planned:

Work with the EDA Director to ensure that proper accounting segregation takes place, including approval of payments, signatures, deposits, reconciliations, and financial statements.

Anticipated Completion Date:

December 31, 2021

Finding Number: 2020-002

Finding Title: Golf Course Internal Controls

Name of Contact Person Responsible for Corrective Action:

Scott Harrison, Treasurer, EDA

Corrective Action Planned:

Continue to work with the management team to monitor and account for activity happening at the golf course.

Anticipated Completion Date:

December 31, 2021

15 N Broadway, PO Box 597, Grand Marais, MN 55604

218-387-3112 • director@prosperitynorth.com • www.prosperitynorth.com

Finding Number: 2020-003
Finding Title: Audit Adjustment

Name of Contact Person Responsible for Corrective Action:

Paul Goettl, Accounting Support

Corrective Action Planned:

Once the Lutsen-Tofte bike trail project is completed in 2021, there should not be any material misstatements to the financial statements.

Anticipated Completion Date:

December 31, 2021

Finding Number: 2020-004

Finding Title: Insufficient Collateral

Name of Contact Person Responsible for Corrective Action:

Scott Harrison, Treasurer, EDA

Corrective Action Planned:

We will work with our current financial institution to furnish collateral security, or will open another account at a separate financial institution.

Anticipated Completion Date:

December 31, 2021

SUMMARY SCHEDULE OF PRIOR AUDIT FINDINGS FOR THE YEAR ENDED DECEMBER 31, 2020

Finding Number: 2019-001 Repeat Finding Since: 1996

Finding Title: Segregation of Duties

Summary of Condition: Due to the limited number of personnel, segregation of accounting duties necessary to ensure adequate internal accounting control is not possible.

Summary of Corrective Action Previously Reported: Work with the EDA Director to ensure that proper accounting segregation takes place, including approval of payments, signatures, deposits, reconciliations, and financial statements.

Status: Partially Corrected. The EDA board hired a full-time Director in May, 2016. This should help with approval of monies spent and following the approved budget.

Was corr	ective action	taken	significantly	different	than the	action	previousl	y reported?
Yes	No	X						

Finding Number: 2019-002 Repeat Finding Since: 2008

Finding Title: Golf Course Internal Controls

Summary of Condition: The golf pro, at times, will work the cash registers, process daily closing reports, and prepare deposits.

Summary of Corrective Action Previously Reported: Continue to work with the management team to monitor and account for activity happening at the golf course.

15 N Broadway, PO Box 597, Grand Marais, MN 55604

218-387-3112 • director@prosperitynorth.com • www.prosperitynorth.com

Status: Partially Corrected. The General Manager is continuing to work with the Management Team to monitor activity at the Golf Course due to the limited staffing at the Golf Course.
Was corrective action taken significantly different than the action previously reported? Yes NoX
Finding Number: 2019-003 Repeat Finding Since: 2015 Finding Title: Insufficient Collateral
Summary of Condition: On December 31, 2019, the Authority had deposits at the North Shore Federal Credit Union that were not adequately covered by collateral.
Summary of Corrective Action Previously Reported: We will work with our current financial institution to furnish collateral security, or will open another account at a separate financial institution.
Status: Not Corrected. This again will be brought to the Board's attention. A new account was opened at a separate financial institution for funds received for business relief loans.
Was corrective action taken significantly different than the action previously reported? Yes NoX
Finding Number: 2019-004 Repeat Finding Since: N/A Finding Title: Use of Public Funds
Summary of Condition: The Authority paid bonuses to golf course employees during the year. These bonuses were not authorized under a pre-existing agreement or pursuant to collective bargaining.
Summary of Corrective Action Previously Reported: We will amend the employment agreements to include the ability to award performance bonuses at the end of the season, if warranted.
Status: Fully Corrected. Corrective Action was taken.
Was corrective action taken significantly different than the action previously reported? Yes No X