## RESOLUTION NO. 25-2013

Councilmemb	er Peterson introduced the following resolution and moved for its
adoption:	introduced the following resolution and the real services
WHEREAS.	Benefits to the City of Sartell for participation in the Minnesota Council on Local
,	Results and Innovation's comprehensive performance measurement program are
	outlined in MS 6.91 and include eligibility for a reimbursement as set by State
WHEDEAS	statute; and Any city/county participating in the comprehensive performance measurement
WHEREAS,	program is also exempt from levy limits for taxes, if levy limits are in effect; and
WHEREAS,	The City Council of Sartell has adopted and implemented at least 10 of the
	performance measures, as developed by the Council on Local Results and
	Innovation, and a system to use this information to help plan, budget, manage and evaluate programs and processes for optimal future outcomes; and
NOW THER	EFORE LET IT BE RESOLVED THAT, The City Council of Sartell will
	continue to report the results of the performance measures to its citizenry by the
	end of the year through publication, direct mailing, posting on the city's/county's
	website, or through a public hearing at which the budget and levy will be discussed and public input allowed.
BE IT FURT	HER RESOLVED, The City Council of Sartell will submit to the Office of the
State Auditor	the actual results of the performance measures adopted by the city/county.
	g resolution was duly seconded by CouncilmemberNicol1
upon a vote b	eing taken thereon, the following members voted in favor thereof:
Mayor Persk	mbers voted against: None; the following members abstained:
the followin	g members were absent: None .
1	
XX I I I I	DELIDON and analytical was deployed duly passed and adopted this 13 <sup>th</sup> day of
May, 2013.	REUPON, said resolution was declared duly passed and adopted this 13 <sup>th</sup> day of
may, 2015.	
	Y a Para Ne
	MAYOR
1	A 10 0
Butt	Dartana
CIEVADIVI	INISTRATUK

SEAL

## **CERTIFICATION**

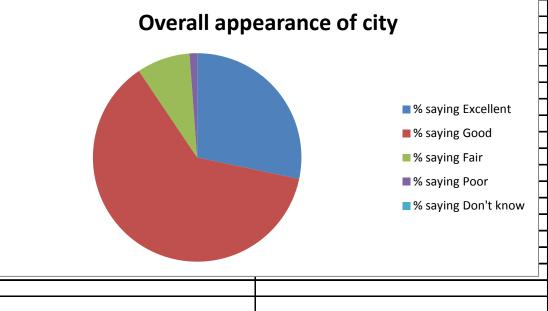
I, Patti Gartland, City	Administrator of the City	of Sartell, do h	ereby certi	ify that the	foregoing is a	true and co	rrect
copy of a resolution	adopted by the Council of	of the City of S	Sartell at a	a regular m	eeting held o	n the <u>13</u>	_day
of Mark	, 2013.						
, ()							
0			/	$\overline{}$	1		
			X	de t	Sartle	n /	
			10	au &	-will	lua	

Patti Gartland

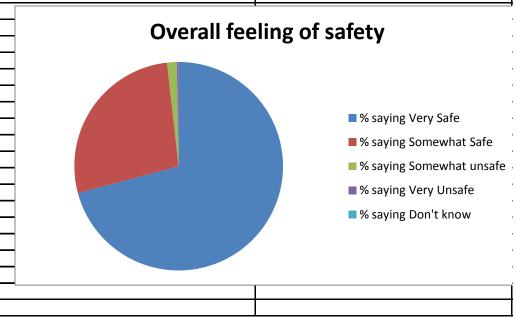
City Administrator

City of Sartell, Minnesota

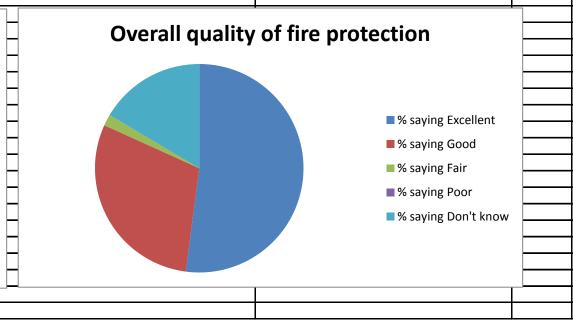
QUESTION SUMMARIES and PIE CHARTS		
	How would you rate the overall appearance of the city?	
# saying Excellent	96	
# saying Good # saying Fair # saying Poor	211 28 4	
# saying Don't know Total Responses	339	
% saying Excellent % saying Good	28% 62%	
% saying Good % saying Fair % saying Poor	8% 1%	
% saying Don't know	0%	



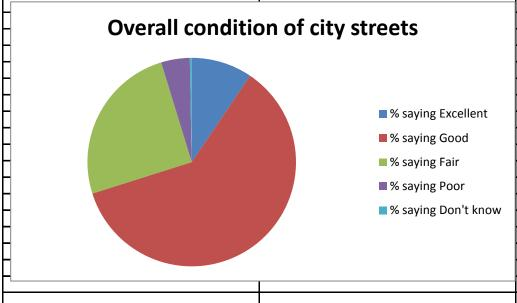
	How would you describe your overall feeling of safety in the city?
# saying Very Safe	238
# saying Somewhat Safe	92
# saying Somewhat unsafe	5
# saying Very Unsafe	1
# saying Don't know	0
Total Responses	336
% saying Very Safe	71%
% saying Somewhat Safe	27%
% saying Somewhat unsafe	1%
% saying Very Unsafe	0%
% saying Don't know	0%



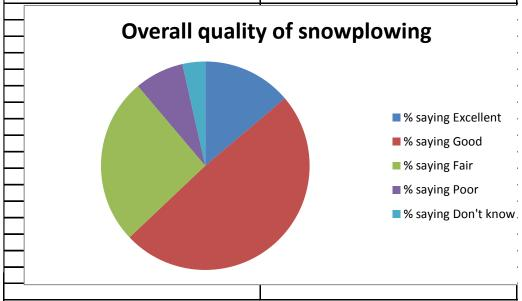
	How would you rate the overall quality of	
	fire protection services in the city?	
# saying Excellent	177	
# saying Good	101	
# saying Fair	6	
# saying Poor	0	
# saying Don't know	56	
Total Responses	340	
% saying Excellent	52%	
% saying Good	30%	
% saying Fair	2%	
% saying Poor	0%	
% saying Don't know	16%	



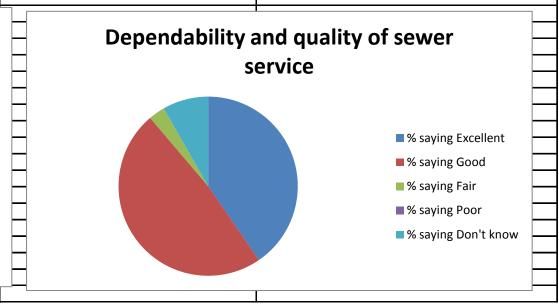
How would you rate the overall condition of city streets?	
32	
205	
85	
15	
1	
338	
9%	
61%	
25%	
4%	
0%	



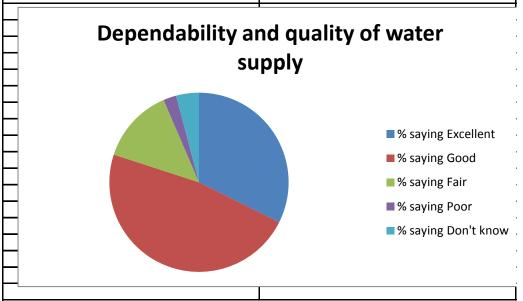
How would you rate the overall quality of	
snowplowing on city streets?	
47	
167	
88	
26	
12	
340	
14%	
49%	
26%	
8%	
4%	



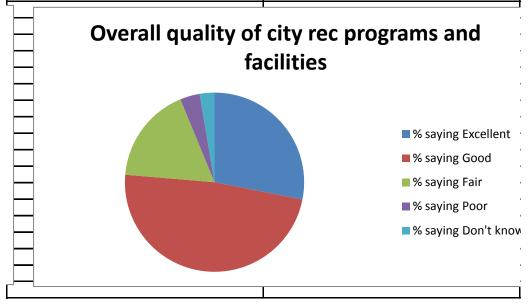
How would you rate the dependability and overall quality of city sanitary sewer service?	
137	
164	
10	
0	
28	
339	
40%	
48%	
3%	
0%	
8%	



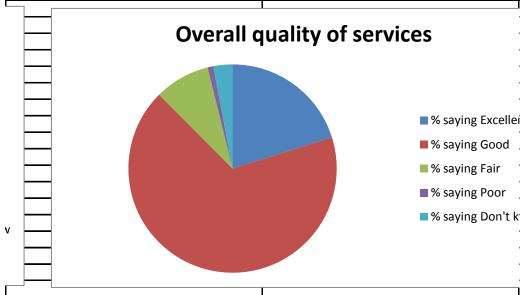
How would you rate the dependability and overall quality of the city water supply?	
110	
162	
46	
8	
14	
340	
32%	
48%	
14%	
2%	
4%	



How would you rate the overall quality of city recreational programs and facilities (e.g. parks, trails, park facilities, etc.)?	
95	
163	
59	
12	
9	
338	
28%	
48%	
17%	
4%	
3%	



I I a constant and the	
How would you rate the overall quality of services provided by the city?	
68	
227	
29	
3	
10	
337	
20%	
67%	
9%	
1%	
3%	



nt	
now	
	•
	•