## 1999

## LOCAL GOVERNMENT LOBBYING EXPENDITURES

# **Local Government Lobbying Expenditures**

# For the Year Ended December 31, 1999



March 23, 2001

# Government Information Division Office of the State Auditor State of Minnesota

525 Park Street, Suite 400, St. Paul, MN 55103 stateauditor@osa.state.mn.us www.osa.state.mn.us

This document can be made available in alternative formats upon request. Call 651-296-2551 [voice] or 1-800-627-3529 [relay service] for assistance; or visit the OSA web site: www.osa.state.mn.us.

## **TABLE OF CONTENTS**

Summary of 1999 Local Government Lobbying Expenditures
Direct Lobbying Expenditures of Minnesota Local Governments
Local Governments With the Highest Direct Lobbying Costs
Other Lobbying Expenditures on Behalf of Local Governments
Local Government Organizations With the Highest Lobbying Expenditures
Many Local Governments Belong to Multiple Associations
DATA TABLES - 1999 Local Government Lobbying Expenditures
Table 1 - Employee and Contract Lobbyist Expenditures
Table 2 - Employee Lobbyist Expenditures
Table 3 - Contract Lobbyist Expenditures
Table 4 - Total Lobbying Expenditures Paid With Association Dues - Listed by Entity
Table 5 - Lobbying Expenditures by Associations of Local Governments
Scope and Methodology of Report
Appendix A - Office of the State Auditor - 1999 Local Government Lobbying  Expenditure Disclosure Form
Appendix B - Office of the State Auditor - 1999 Lobbying Cost Reporting Form for Association of Local Governments

## **Local Government Lobbying in 1999**

#### **Summary of 1999 Local Government Lobbying Expenditures**

In 1999, local governments expended an estimated \$4,101,192 in direct and indirect lobbying expenditures as reported to the Office of the State Auditor (hereinafter referred to as "OSA"). This represents an increase of \$498,927 or 13.9 percent over the amount expended in 1998. Lobbying expenditures generally increase during odd-numbered years when the legislature sets the biennial budget.

Fifty-four local governments expended a total of \$2,639,335 in direct lobbying expenditures in 1999. This was \$379,283 more than in 1998. A direct lobbying expenditure is the amount paid to a local government employee or a contract lobbyist for the purpose of lobbying the legislature or state administrative agency. Direct lobbying expenditures do not include dues and membership fees paid to local government organizations.

In addition to the \$2.6 million in direct lobbying expenditures, local governments paid dues of \$6,015,709 in 1999 to associations that represented their interests before the legislature. Of the \$6.0 million in dues paid to these associations, \$1,461,857 was expended on lobbying activities. These expenditures are considered indirect lobbying costs. In 1998, local governments paid association dues of \$5,488,216, of which \$1,342,213 was expended on lobbying activities.

#### **Direct Lobbying Expenditures of Minnesota Local Governments**

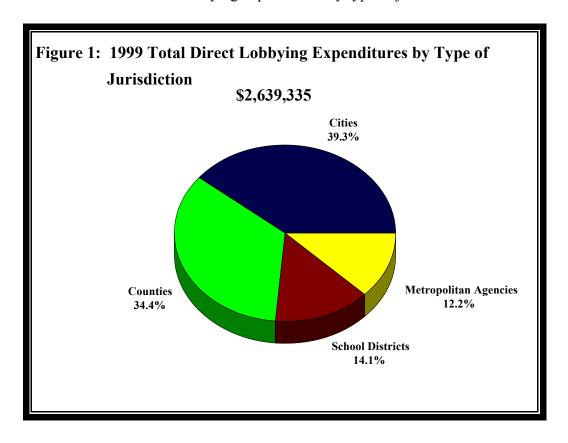
Fifty-four of Minnesota's cities, counties, school districts, and metropolitan agencies opted to directly employ staff and/or contract with professional lobbyists to represent their interests before the legislature. Tables 1 through 3 of this report detail direct lobbying expenditures.

- ! Twenty-eight cities or city component units<sup>2</sup> reported a combined total of \$1,038,130 in direct lobbying expenditures;
- ! Twelve counties reported a combined total of \$907,960 in direct lobbying expenditures;
- ! Ten school districts reported a combined total of \$372,697 in direct lobbying expenditures; and,
- ! Four metropolitan agencies reported a combined total of \$320,548 in direct lobbying expenditures.

In this portion of the analysis, the discussion centers on lobbying expenditures funded exclusively through member dues. Several associations reported that they had other sources of funding that helped support their lobbying activities.

<sup>&</sup>lt;sup>2</sup> Component unit refers to the Minneapolis Park and Recreation Board.

Figure 1 shows 1999 total direct lobbying expenditures by type of jurisdiction.



### **Local Governments With the Highest Direct Lobbying Costs**

Six of the 54 local governments with direct lobbying expenditures reported over \$100,000 in lobbying expenditures, for a combined total of \$1,123,573. These six local governments accounted for 42.6 percent of the total direct local government lobbying expenditures in 1999. The five local governments are:

Hennepin County	\$324,728	Metropolitan Airports Commission	\$148,573
City of Minneapolis	\$213,501	St. Louis County	\$133,152
City of Richfield	\$191,919	Ramsey County	\$111,700

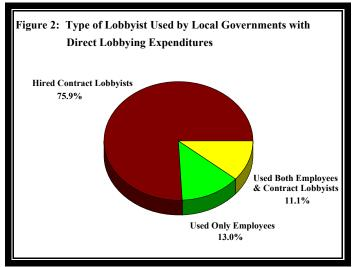
Anoka County and the City of St. Paul reported direct lobbying expenditures in excess of \$100,000 in 1998, but not in 1999. Anoka County spent \$92,824 and the City of St. Paul spent \$67,159 in 1999.

Direct lobbying expenditures by local governments included the use of hired contract lobbyists and local government employees. Approximately 60.9 percent (\$1,607,949) of the total direct lobbying expenditures were made to various contract lobbyists. The remaining 39.1 percent (\$1,031,386) of

the expenditures were made to employees of 13 local governments to represent their interests before the legislature or a state administrative agency.

#### **During 1999:**

- ! 7 local units of government relied entirely upon their employees to represent them at the legislature;
- ! 41 units of government relied entirely upon contract lobbyists to represent their interests; and,
- ! 6 local units of government hired contract lobbyists <u>and</u> used their own employees for lobbying the legislature.



#### Other Lobbying Expenditures on Behalf of Local Governments

While 54 local governments opted to hire lobbyists to lobby on their behalf, most local governments relied on various local government organizations to represent their interests at the legislature.<sup>3</sup> These local government organizations receive the majority of their funding from membership dues, although some receive other significant sources of revenue. Most local government associations provide administrative assistance in addition to lobbying services for their members. The amount of resources spent by these organizations on lobbying varies substantially from one organization to another. Tables 4 and 5 of this report detail indirect lobbying expenditures.

The OSA survey requested that associations provide four pieces of information about their lobbying activities. The associations were asked for the total dues paid by their members, the total revenues of the association, the association's total lobbying expenditures, and the proportion (percentage) of their members' dues spent on lobbying.

Twenty-five associations representing local governments reported lobbying expenditures for 1999. The total amount expended on lobbying activities totaled \$1,879,024. Of the \$1.9 million spent on lobbying, \$1,461,857 or 77.8 percent was funded through the dues of the association members. Indirect lobbying expenditures increased \$119,644 or 8.9 percent over 1998.

The local government organizations identified in this report do not include various professional organizations that lobby on behalf of specific professional occupations within local governments. For example, Education Minnesota is registered with the Campaign Finance and Public Disclosure Board. However, because the organization does not directly represent school districts or school district management personnel, its lobbying expenditures are not included in this report.

Association lobbying expenditures increased for a number of reasons. One reason was the addition of five more local government associations in the 1999 report (Association of Metropolitan Soil and Water Conservation Districts, Highway 14 Partnership, Minnesota Rural Education Association, Minnesota Environmental Science and Economic Review Board, and the North Metro I35W Corridor Coalition.) Another reason is the historical trend of lobbying expenditures increasing during the first year of the state's biennial budget.

The associations reporting lobbying expenditures included:

- ! Eleven organizations that represented the interests of cities;
- ! Five organizations that represented the interests of counties;
- ! Four organizations that represented the interests of school districts;
- ! Three organizations that represented other local government interests; and
- ! Two organizations that represented more than one type of local government.

### **Local Government Organizations With the Highest Lobbying Expenditures**

Among the 25 local government organizations that lobbied the legislature on behalf of their local government members, seven organizations reported lobbying expenditures in excess of \$100,000.<sup>4</sup> In the previous reporting period, five organizations reported lobbying expenditures over \$100,000.

The organizations that reported lobbying expenditures exceeding \$100,000 in 1999 were:

League of Minnesota Cities	\$216,599	Schools for Equity in Education	\$124,821
Metropolitan Inter-County Association	\$160,482	Association of Minnesota Counties	\$123,689
Minnesota School Boards Association	\$145,247	Association of Metropolitan Municipalities	\$123,497
Coalition of Greater Minnesota Cities	\$127,812		

The amounts presented here reflect those expenditures that were exclusively funded through dues.

#### Many Local Governments Belong to Multiple Associations

The majority of reporting local governments (91.6%) belonged to two associations or less. The remaining 8.4 percent were members of between three and five associations. While there are no restrictions regarding the number of associations to which a local government may belong, local governments may want to evaluate whether they are receiving overlapping services.

Figure 3 details the distribution of local government memberships to associations.

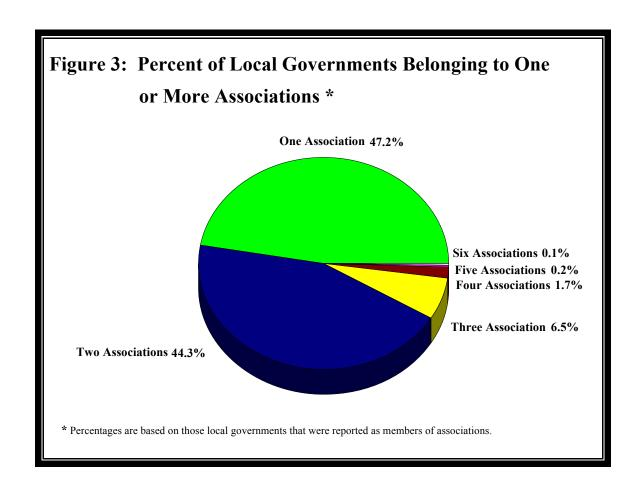




Table 1
1999 Local Government Lobbying Expenditures
Employee and Contract Lobbyists

Name of Entity	Contract or Employee Lobbyist	Amount of Contract & Expenses	Salary & Benefits Related to Lobbying	Employee Expenses Related to Lobbying	Total Lobbying Expenditures
Anoka County	Lona Schreiber	0	31,315	353	31,668
Anoka County	Marcia Bennett	0	19,525	2,000	21,525
Anoka County	Ronald A. Jerich and Associates	30,442	0	0	30,442
Anoka County Anoka County Total	Tricia Jerich	30,442	8,605 59,445	2,937	9,189 92,824
Cass County	Dorsey and Whitney	10,000	0	0	10,000
City of Brooklyn Park	Kelm and Associates	7,500	0	0	7,500
City of Brooklyn Park City of Brooklyn Park Total	North Metro Crossing Coalition	35,000 42,500	$\frac{0}{0}$	$\frac{0}{0}$	35,000 42,500
City of Buffalo	Capital Gains, Inc.	5,000	0	0	5,000
City of Dilworth	City of Moorhead	2,030	0	0	2,030
City of Duluth	Fryberger, Buchanan, Smith, and Sanford	42,230	0	0	42,230
City of Faribault	Flaherty and Associates	9,322	0	0	9,322
City of Fridley	Bonnie Balach	7,125	0	0	7,125
City of Garrison	Kennedy and Graven Chartered	4,981	0	0	4,981
City of Granite Falls	Karen Novak	2,500	0	0	2,500
City of International Falls	Flaherty and Koebel	9,139	0	0	9,139
City of Kelliher	Robert Johnson Government Relations	2,200	0	0	2,200
City of Luverne	Flaherty and Associates	1,561	0	0	1,561
City of Madison	Karen Novak	2,000	0	0	2,000
City of Mankato	Southern MN Highway Improvement Association	2,500	0	0	2,500
City of Marshall	Legislative Associates	27,240	0	0	27,240
City of Mendota Heights	Faegre and Benson	15,000	0	0	<u>15,000</u>
City of Minneapolis	Andrea Hart Kajer	0	51,134	100	51,234
City of Minneapolis	Karen Lowery Wagner	0	47,182	552	47,734
City of Minneapolis	McGrann, Shea, Franzen, Carnival, and et. al.	15,000	0	0	15,000
City of Minneapolis City of Minneapolis	North State Advisors and Associates, Inc. Patty Holm	27,000 0	0 18,907	0	27,000 18,907
City of Minneapolis	William Barnhart	0	53,537	89	53,626
City of Minneapolis Total		42,000	170,760	741	213,501
City of Moorhead	Flaherty and Associates	46,432	0	0	46,432
City of Moorhead	Hall and Associates	15,471	0	0	15,471
City of Moorhead Total		61,903	0	0	61,903
City of Moundsview	Kennedy and Graven/Bob Long	62,387	0	0	62,387
City of Proctor	Cathedral Hill Strategies, Inc.	16,800	0	0	16,800

Table 1
1999 Local Government Lobbying Expenditures
Employee and Contract Lobbyists

Name of Entity         Contract or Employee Lobbyist         Amount of Courters (Courter)         Related to Express (Lobbying Pacification (Lobbying Pacification)         Total Lobbying Pacifi		Employee and Contract Lob	Dylsts	Salary &	Employee	
City or Rischfield City or Rischfield City of Rischfield City of Rischfield City of Rischfield Total         Lockridge Grindal, Nauen         45,041 110,783         0         0         45,041 191,919           City of Rockford         Bissonnette Legal Services         1,100         0         0         1,100           City of Savage         Flaherty and Associates         55,129         0         0         55,129           City of Stillwater         Legislative Associates         52,560         0         0         30,000           City of St. Cloud         David Turch and Associates         30,000         0         0         5,013           City of St. Clouds Park         McGrann, Shea, Franzen, Carnival, and et al.         5,013         0         0         5,013           City of St. Paul         Mary Helen Mische         0         14,366         0         14,366           City of St. Paul         Mike Campbell         0         33,822         0         33,822           City of St. Paul         Mike Campbell         0         18,971         0         67,159           City of Woodbury         Flaherty and Associates         9,000         0         0         9,000           City of Woodbury         Plaherty and Associates         9,000         0         0 <th>Name of Entity</th> <th>Contract or Employee Lobbyist</th> <th>Contract</th> <th>Benefits Related to</th> <th>Expenses Related to</th> <th>Lobbying</th>	Name of Entity	Contract or Employee Lobbyist	Contract	Benefits Related to	Expenses Related to	Lobbying
City or Rischfield City or Rischfield City of Rischfield City of Rischfield City of Rischfield Total         Lockridge Grindal, Nauen         45,041         0         0         45,041           City of Rischfield City of Rischfield Total         Bissonnette Legal Services         1,100         0         0         191,919           City of Rockford         Bissonnette Legal Services         1,100         0         0         55,129           City of Savage         Flaherty and Associates         52,560         0         0         55,626           City of St. Cloud         David Turch and Associates         30,000         0         0         30,000           City of St. Cloud         David Turch and Associates         5,013         0         0         5,013           City of St. Cloud         David Turch and Associates         30,000         0         0         30,000           City of St. Cloud         Mary Helen Mische         0         14,366         0         14,366           City of St. Paul         Mike Campbell         0         33,822         0         33,822           City of St. Paul         Mike Campbell         0         18,971         0         67,159           City of Woodbury         Flaherty and Associates         9,000         0         0	City of Dial Sold	Cathodual Hill Stratonian	26.005	0	0	26.005
City of Richfield City of Richfield Total         Lockridge Grindal, Nauen         110,783         0         0         110,783           City of Rockford         Bissonnette Legal Services         1,100         0         0         191,919           City of Rockford         Bissonnette Legal Services         1,100         0         0         55,129           City of Savage         Flaherty and Associates         55,129         0         0         55,129           City of St. Cloud         David Turch and Associates         30,000         0         0         30,000           City of St. Cloud         David Turch and Associates         5,013         0         0         30,000           City of St. Louis Park         McGrann, Shea, Franzen, Carnival, and et.al.         5,013         0         0         5,013           City of St. Paul         Mary Helen Mische         0         14,366         0         14,366           City of St. Paul         Mike Campbell         0         33,822         0         33,822           City of St. Paul Total         William Huepenbecker         0         18,971         0         167,159           City of Woodbury         Flaherty and Associates         9,000         0         0         9,000	2		,			,
City of Richfield Total         Bissonnette Legal Services         1,100         0         0         1,919           City of Rockford         Bissonnette Legal Services         1,100         0         0         1,100           City of Savage         Flaherty and Associates         55,129         0         0         55,129           City of Stillwater         Legislative Associates         52,560         0         0         30,000           City of St. Cloud         David Turch and Associates         30,000         0         0         30,000           City of St. Louis Park         McGrann, Shea, Franzen, Carnival, and et.al.         5,013         0         0         5,013           City of St. Paul         Mary Helen Mische         0         14,366         0         14,366           City of St. Paul         Mary Helen Mische         0         18,971         0         18,971           City of St. Paul         Mill Misc Campbell         0         33,822         0         33,822           City of St. Paul         William Huepenbecker         0         18,971         0         67,159           City of Woodbury         Flaherty and Associates         9,000         0         0         9,000           City of Woodbury						
City of Rockford         Bissonnette Legal Services         1,100         0         0         1,100           City of Savage         Flaherty and Associates         55,129         0         0         55,129           City of Stillwater         Legislative Associates         \$2,560         0         0         \$2,560           City of St. Cloud         David Turch and Associates         30,000         0         0         30,000           City of St. Louis Park         McGrann, Shea, Franzen, Carnival, and et.al.         5,013         0         0         5,013           City of St. Paul         Mary Helen Mische         0         14,366         0         14,366           City of St. Paul         Mike Campbell         0         33,822         0         33,822           City of St. Paul Total         William Huepenbecker         0         18,971         0         18,971           City of Woodbury         Flaherty and Associates         9,000         0         0         9,000           City of Woodbury         Messerli and Kramer         15,000         0         0         15,000           City of Woodbury         Messerli and Kramer         69,503         0         0         24,000           Dakota County         Margar		Lockridge Grindai, Nauen				
City of Savage         Flaherty and Associates         55,129         0         0         55,129           City of Stillwater         Legislative Associates         \$2,560         0         0         \$2,560           City of St. Cloud         David Turch and Associates         \$30,000         0         0         \$30,000           City of St. Louis Park         McGrann, Shea, Franzen, Carnival, and et.al.         \$5,013         0         0         \$5,013           City of St. Paul         Mary Helen Mische         0         14,366         0         14,366           City of St. Paul         Mike Campbell         0         33,822         0         33,822           City of St. Paul         William Huepenbecker         0         18,971         0         18,971           City of St. Paul Total         William Huepenbecker         9,000         0         0         7,159           City of Woodbury         Flaherty and Associates         9,000         0         0         9,000           City of Woodbury         Flaherty and Associates         9,000         0         0         9,000           City of Woodbury         Flaherty and Associates         9,000         0         0         0         9,000           City of Woodbury	City of Richfield Total		191,919			191,919
City of Stillwater         Legislative Associates         52,560         0         0         52,560           City of St. Cloud         David Turch and Associates         30,000         0         0         30,000           City of St. Louis Park         McGrann, Shea, Franzen, Carnival, and et al.         5,013         0         0         5,013           City of St. Paul         Mary Helen Mische         0         14,366         0         14,366           City of St. Paul         Mike Campbell         0         18,971         0         18,971           City of St. Paul         William Huepenbecker         0         18,971         0         18,971           City of Woodbury         Flaherty and Associates         9,000         0         0         9,000           City of Woodbury         Flaherty and Associates         9,000         0         0         0         9,000           City of Woodbury         Flaherty and Associates         9,000         0         0         0         2,000           City of Woodbury         Flaherty and Associates         9,000         0         0         0         2,000           City of Woodbury         Flaherty and Associates         9,000         0         0         0         2,000 <td>City of Rockford</td> <td>Bissonnette Legal Services</td> <td>1,100</td> <td>0</td> <td>0</td> <td>1,100</td>	City of Rockford	Bissonnette Legal Services	1,100	0	0	1,100
City of St. Cloud         David Turch and Associates         30,000         0         0         30,000           City of St. Louis Park         McGrann, Shea, Franzen, Carnival, and et al.         5,013         0         0         5,013           City of St. Paul         Mary Helen Mische         0         14,366         0         14,366           City of St. Paul         Mike Campbell         0         33,822         0         33,822           City of St. Paul         William Huepenbecker         0         18,971         0         18,971           City of St. Paul Total         William Huepenbecker         9,000         0         0         67,159           City of Woodbury         Flaherty and Associates         9,000         0         0         9,000           City of Woodbury         Messerli and Kramer         15,000         0         0         24,000           City of Woodbury         Capitol Hill Consultants, Inc.         69,503         0         0         24,000           Dakota County         Capitol Hill Consultants, Inc.         69,503         17,130         1,612         18,742           Dakota County         Margaret Schreiner         69,503         17,130         1,612         18,742           Hennepin County<	City of Savage	Flaherty and Associates	55,129	0	0	55,129
City of St. Louis Park         McGrann, Shea, Franzen, Carnival, and et.al.         5,013         0         0         5,013           City of St. Paul         Mary Helen Mische         0         14,366         0         14,366         0         14,366         0         14,366         0         14,366         0         14,366         0         14,366         0         14,366         0         14,366         0         14,366         0         14,366         0         14,366         0         14,366         0         14,366         0         14,366         0         14,366         0         18,971         0         18,971         0         18,971         0         18,971         0         18,971         0         18,971         0         18,971         0         18,971         0         67,159         0         67,159         0         67,159         0         67,159         0         67,159         0         67,159         0         67,159         0         67,159         0         67,159         0         67,159         0         67,159         0         67,159         0         67,159         0         67,159         0         0         0         0         0         0         0	City of Stillwater	Legislative Associates	52,560	0	0	52,560
City of St. Paul         Mary Helen Mische         0         14,366         0         14,366           City of St. Paul         Mike Campbell         0         33,822         0         33,822           City of St. Paul         William Huepenbecker         0         18,971         0         18,971           City of St. Paul Total         William Huepenbecker         0         67,159         0         67,159           City of Woodbury         Flaherty and Associates         9,000         0         0         9,000           City of Woodbury         Messerli and Kramer         15,000         0         0         15,000           City of Woodbury Total         Messerli and Kramer         69,503         0         0         24,000           Dakota County         Capitol Hill Consultants, Inc.         69,503         0         0         69,503           Dakota County         Margaret Schreiner         0         17,130         1,612         18,742           Dakota County         Best and Flanagan         65,000         0         0         6,500           Hennepin County         Gregory Failor         0         54,985         1,010         55,995           Hennepin County         Jan Harrington         0	City of St. Cloud	David Turch and Associates	30,000	0	0	30,000
City of St. Paul         Mike Campbell         0         33,822         0         33,822           City of St. Paul         William Huepenbecker         0         18,971         0         18,971           City of St. Paul Total         0         67,159         0         67,159           City of Woodbury         Flaherty and Associates         9,000         0         0         0         15,000           City of Woodbury         Messerli and Kramer         15,000         0         0         0         24,000           Dakota County         Capitol Hill Consultants, Inc.         69,503         0         0         0         29,000           Dakota County         Margaret Schreiner         0         17,130         1,612         18,742           Dakota County Total         Margaret Schreiner         0         17,130         1,612         18,742           Dakota County Total         Best and Flanagan         65,000         0         0         0         65,000           Hennepin County         Gregory Failor         0         54,985         1,010         55,995           Hennepin County         Jert Van Wychen         10,000         0         0         0         10,000           Hennepin County </td <td>City of St. Louis Park</td> <td>McGrann, Shea, Franzen, Carnival, and et.al.</td> <td>5,013</td> <td>0</td> <td>0</td> <td>5,013</td>	City of St. Louis Park	McGrann, Shea, Franzen, Carnival, and et.al.	5,013	0	0	5,013
City of St. Paul         Mike Campbell         0         33,822         0         33,822           City of St. Paul         William Huepenbecker         0         18,971         0         18,971           City of St. Paul Total         0         67,159         0         67,159           City of Woodbury         Flaherty and Associates         9,000         0         0         0         15,000           City of Woodbury         Messerli and Kramer         15,000         0         0         0         24,000           Dakota County         Capitol Hill Consultants, Inc.         69,503         0         0         0         29,000           Dakota County         Margaret Schreiner         0         17,130         1,612         18,742           Dakota County Total         Margaret Schreiner         0         17,130         1,612         18,742           Dakota County Total         Best and Flanagan         65,000         0         0         0         65,000           Hennepin County         Gregory Failor         0         54,985         1,010         55,995           Hennepin County         Jert Van Wychen         10,000         0         0         0         10,000           Hennepin County </td <td>City of St. Davil</td> <td>Mary Halan Misaha</td> <td></td> <td>14 266</td> <td></td> <td>14 266</td>	City of St. Davil	Mary Halan Misaha		14 266		14 266
City of St. Paul Total         William Huepenbecker         0         18,971         0         18,971           City of St. Paul Total         Flaherty and Associates         9,000         0         0         9,000           City of Woodbury         Flaherty and Associates         9,000         0         0         9,000           City of Woodbury Total         Messerli and Kramer         15,000         0         0         24,000           Dakota County         Capitol Hill Consultants, Inc.         69,503         0         0         69,503           Dakota County         Margaret Schreiner         0         17,130         1,612         18,742           Dakota County Total         Best and Flanagan         69,503         17,130         1,612         18,742           Hennepin County         Gregory Failor         0         5,000         0         0         65,000           Hennepin County         Gregory Failor         0         5,000         0         0         65,000           Hennepin County         Jeff Van Wychen         10,000         0         0         50,000           Hennepin County         Lockridge, Grindal, Nauen         50,000         0         0         50,000           Hennepin County		· ·				
City of St. Paul Total         0         67,159         0         67,159           City of Woodbury         Flaherty and Associates         9,000         0         0         9,000           City of Woodbury         Messerli and Kramer         15,000         0         0         15,000           City of Woodbury Total         Capitol Hill Consultants, Inc.         69,503         0         0         69,503           Dakota County         Margaret Schreiner         0         17,130         1,612         18,742           Dakota County Total         Best and Flanagan         69,503         17,130         1,612         18,742           Hennepin County         Gregory Failor         0         5,905         1,010         55,995           Hennepin County         Jan Harrington         0         54,985         1,010         55,995           Hennepin County         Jeff Van Wychen         10,000         0         0         10,000           Hennepin County         Hennepin County         Mary Davidson         0         47,390         56,4         47,954           Hennepin County         Peggy Rehder         0         53,025         591         33,616           Hennepin County Total         Peggy Rehder         0						
City of Woodbury         Flaherty and Associates         9,000         0         0         9,000           City of Woodbury         Messerli and Kramer         15,000         0         0         15,000           City of Woodbury Total         Capitol Hill Consultants, Inc.         69,503         0         0         24,000           Dakota County         Margaret Schreiner         0         17,130         1,612         18,742           Dakota County Total         Best and Flanagan         65,000         0         0         65,000           Hennepin County         Best and Flanagan         65,000         0         0         65,000           Hennepin County         Gregory Failor         0         54,985         1,010         55,995           Hennepin County         Jan Harrington         0         41,423         740         42,163           Hennepin County         Jeff Van Wychen         10,000         0         0         0         0         0           Hennepin County         Lockridge, Grindal, Nauen         50,000         0         0         0         0         0         0         0         0         0         0         0         0         0         0         0         0		William Huepenbecker				
City of Woodbury City of Woodbury Total         Messerli and Kramer         15,000 0 0 0 0 24,000           Dakota County Dakota County Dakota County Dakota County Total         Capitol Hill Consultants, Inc.         69,503 0 0 0 0 69,503           Hennepin County Dakota County Total         Best and Flanagan 0 65,000 0 0 0 0 0 65,000         0 1,612 88,245           Hennepin County Hennepin County Dan Harrington 0 0 14,423 740 42,163         1,010 55,995           Hennepin County Dennepin Dennepin County Dennepin County Dennepin County Dennepin Dennepin County Dennepin County Dennepin	City of St. Paul Total			67,139		67,139
City of Woodbury City of Woodbury Total         Messerli and Kramer         15,000 0 0 0 0 24,000           Dakota County Dakota County Dakota County Dakota County Total         Capitol Hill Consultants, Inc.         69,503 0 0 0 0 69,503           Hennepin County Dakota County Total         Best and Flanagan 0 65,000 0 0 0 0 0 65,000         0 1,612 88,245           Hennepin County Hennepin County Dan Harrington 0 0 14,423 740 42,163         1,010 55,995           Hennepin County Dennepin Dennepin County Dennepin County Dennepin County Dennepin Dennepin County Dennepin County Dennepin	City of Woodbury	Flaherty and Associates	9.000	0	0	9.000
City of Woodbury Total         24,000         0         0         24,000           Dakota County         Capitol Hill Consultants, Inc.         69,503         0         0         69,503           Dakota County         Margaret Schreiner         0         17,130         1,612         18,742           Dakota County Total         69,503         17,130         1,612         88,245           Hennepin County         Best and Flanagan         65,000         0         0         65,000           Hennepin County         Gregory Failor         0         54,985         1,010         55,995           Hennepin County         Jan Harrington         0         41,423         740         42,163           Hennepin County         Jeff Van Wychen         10,000         0         0         0         50,000           Hennepin County         Lockridge, Grindal, Nauen         50,000         0         0         50,000           Hennepin County         Mary Davidson         0         47,390         564         479,50           Hennepin County         Peggy Rehder         0         53,025         591         53,616           Hennepin County Total         Rischmiller, Knippel, and Aronson         16,000         0         0 </td <td></td> <td></td> <td></td> <td></td> <td></td> <td>,</td>						,
Dakota County Dakota County Total         Margaret Schreiner         0         17,130         1,612         18,742           Hennepin County Total         Best and Flanagan         65,000         0         0         65,000           Hennepin County         Gregory Failor         0         54,985         1,010         55,995           Hennepin County         Jan Harrington         0         41,423         740         42,163           Hennepin County         Jeff Van Wychen         10,000         0         0         10,000           Hennepin County         Lockridge, Grindal, Nauen         50,000         0         0         50,000           Hennepin County         Mary Davidson         0         47,390         564         47,954           Hennepin County         Peggy Rehder         0         53,025         591         53,616           Hennepin County Total         125,000         196,823         2,905         324,728           Intermediate District 287         Ewald Consulting Group, Inc.         8,000         0         0         16,000           Intermediate School District 917         Ewald Consulting Group, Inc.         4,000         0         0         4,000           Intermediate School District 917         Rischmiller						
Dakota County Dakota County Total         Margaret Schreiner         0         17,130         1,612         18,742           Hennepin County Total         Best and Flanagan         65,000         0         0         65,000           Hennepin County         Gregory Failor         0         54,985         1,010         55,995           Hennepin County         Jan Harrington         0         41,423         740         42,163           Hennepin County         Jeff Van Wychen         10,000         0         0         10,000           Hennepin County         Lockridge, Grindal, Nauen         50,000         0         0         50,000           Hennepin County         Mary Davidson         0         47,390         564         47,954           Hennepin County         Peggy Rehder         0         53,025         591         53,616           Hennepin County Total         125,000         196,823         2,905         324,728           Intermediate District 287         Ewald Consulting Group, Inc.         8,000         0         0         16,000           Intermediate School District 917         Ewald Consulting Group, Inc.         4,000         0         0         4,000           Intermediate School District 917         Rischmiller	Dakota County	Capitol Hill Consultants Inc	69 503	0	0	69 503
Dakota County Total         69,503         17,130         1,612         88,245           Hennepin County         Best and Flanagan         65,000         0         0         65,000           Hennepin County         Gregory Failor         0         54,985         1,010         55,995           Hennepin County         Jan Harrington         0         41,423         740         42,163           Hennepin County         Jeff Van Wychen         10,000         0         0         0         10,000           Hennepin County         Lockridge, Grindal, Nauen         50,000         0         0         50,000           Hennepin County         Mary Davidson         0         47,390         564         47,954           Hennepin County         Peggy Rehder         0         53,025         591         53,616           Hennepin County Total         Ewald Consulting Group, Inc.         8,000         0         0         8,000           Intermediate School District 916         Rischmiller, Knippel, and Aronson         16,000         0         0         4,000           Intermediate School District 917         Ewald Consulting Group, Inc.         4,000         0         0         4,000           Intermediate School District 917 <td< td=""><td></td><td></td><td></td><td></td><td></td><td></td></td<>						
Hennepin County         Gregory Failor         0         54,985         1,010         55,995           Hennepin County         Jan Harrington         0         41,423         740         42,163           Hennepin County         Jeff Van Wychen         10,000         0         0         10,000           Hennepin County         Lockridge, Grindal, Nauen         50,000         0         0         50,000           Hennepin County         Mary Davidson         0         47,390         564         47,954           Hennepin County         Peggy Rehder         0         53,025         591         53,616           Hennepin County Total         Ewald Consulting Group, Inc.         8,000         0         0         8,000           Intermediate School District 916         Rischmiller, Knippel, and Aronson         16,000         0         0         4,000           Intermediate School District 917         Ewald Consulting Group, Inc.         4,000         0         0         4,000           Intermediate School District 917         Rischmiller, Knippel, and Aronson         8,000         0         0         8,000           Intermediate School District 917 Total         Rischmiller, Knippel, and Aronson         12,000         0         0         0	-	Magaret Bellienter				
Hennepin County         Gregory Failor         0         54,985         1,010         55,995           Hennepin County         Jan Harrington         0         41,423         740         42,163           Hennepin County         Jeff Van Wychen         10,000         0         0         10,000           Hennepin County         Lockridge, Grindal, Nauen         50,000         0         0         50,000           Hennepin County         Mary Davidson         0         47,390         564         47,954           Hennepin County         Peggy Rehder         0         53,025         591         53,616           Hennepin County Total         Ewald Consulting Group, Inc.         8,000         0         0         8,000           Intermediate School District 916         Rischmiller, Knippel, and Aronson         16,000         0         0         4,000           Intermediate School District 917         Ewald Consulting Group, Inc.         4,000         0         0         4,000           Intermediate School District 917         Rischmiller, Knippel, and Aronson         8,000         0         0         8,000           Intermediate School District 917 Total         Rischmiller, Knippel, and Aronson         12,000         0         0         0	Hannanin County	Doct and Flanagan	65,000			65,000
Hennepin County         Jan Harrington         0         41,423         740         42,163           Hennepin County         Jeff Van Wychen         10,000         0         0         10,000           Hennepin County         Lockridge, Grindal, Nauen         50,000         0         0         50,000           Hennepin County         Mary Davidson         0         47,390         564         47,954           Hennepin County         Peggy Rehder         0         53,025         591         53,616           Hennepin County Total         125,000         196,823         2,905         324,728           Intermediate District 287         Ewald Consulting Group, Inc.         8,000         0         0         8,000           Intermediate School District 916         Rischmiller, Knippel, and Aronson         16,000         0         0         4,000           Intermediate School District 917         Ewald Consulting Group, Inc.         4,000         0         0         4,000           Intermediate School District 917         Rischmiller, Knippel, and Aronson         8,000         0         0         8,000           Intermediate School District 917 Total         12,000         0         0         0         12,000						
Hennepin County         Jeff Van Wychen         10,000         0         0         10,000           Hennepin County         Lockridge, Grindal, Nauen         50,000         0         0         50,000           Hennepin County         Mary Davidson         0         47,390         564         47,954           Hennepin County         Peggy Rehder         0         53,025         591         53,616           Hennepin County Total         125,000         196,823         2,905         324,728           Intermediate District 287         Ewald Consulting Group, Inc.         8,000         0         0         8,000           Intermediate School District 916         Rischmiller, Knippel, and Aronson         16,000         0         0         0         4,000           Intermediate School District 917         Ewald Consulting Group, Inc.         4,000         0         0         4,000           Intermediate School District 917 Total         Rischmiller, Knippel, and Aronson         8,000         0         0         8,000           Intermediate School District 917 Total         12,000         0         0         0         12,000						
Hennepin County         Lockridge, Grindal, Nauen         50,000         0         0         50,000           Hennepin County         Mary Davidson         0         47,390         564         47,954           Hennepin County         Peggy Rehder         0         53,025         591         53,616           Hennepin County Total         125,000         196,823         2,905         324,728           Intermediate District 287         Ewald Consulting Group, Inc.         8,000         0         0         8,000           Intermediate School District 916         Rischmiller, Knippel, and Aronson         16,000         0         0         0         16,000           Intermediate School District 917         Ewald Consulting Group, Inc.         4,000         0         0         4,000           Intermediate School District 917         Rischmiller, Knippel, and Aronson         8,000         0         0         8,000           Intermediate School District 917 Total         Rischmiller, Knippel, and Aronson         12,000         0         0         12,000			-			
Hennepin County         Mary Davidson         0         47,390         564         47,954           Hennepin County         Peggy Rehder         0         53,025         591         53,616           Hennepin County Total         125,000         196,823         2,905         324,728           Intermediate District 287         Ewald Consulting Group, Inc.         8,000         0         0         8,000           Intermediate School District 916         Rischmiller, Knippel, and Aronson         16,000         0         0         0         16,000           Intermediate School District 917         Ewald Consulting Group, Inc.         4,000         0         0         4,000           Intermediate School District 917         Rischmiller, Knippel, and Aronson         8,000         0         0         8,000           Intermediate School District 917 Total         Rischmiller, Knippel, and Aronson         12,000         0         0         12,000			,			
Hennepin County Hennepin County Total         Peggy Rehder         0         53,025         591         53,616           Intermediate District 287         Ewald Consulting Group, Inc.         8,000         0         0         0         8,000           Intermediate School District 916         Rischmiller, Knippel, and Aronson         16,000         0         0         0         16,000           Intermediate School District 917         Ewald Consulting Group, Inc.         4,000         0         0         4,000           Intermediate School District 917         Rischmiller, Knippel, and Aronson         8,000         0         0         8,000           Intermediate School District 917 Total         Rischmiller, Knippel, and Aronson         12,000         0         0         0         12,000						
Hennepin County Total   125,000   196,823   2,905   324,728				,		
Intermediate District 287 Ewald Consulting Group, Inc. 8,000 0 0 8,000  Intermediate School District 916 Rischmiller, Knippel, and Aronson 16,000 0 0 16,000  Intermediate School District 917 Ewald Consulting Group, Inc. 4,000 0 0 4,000  Intermediate School District 917 Rischmiller, Knippel, and Aronson 8,000 0 0 8,000  Intermediate School District 917 Total 12,000 0 0 12,000		reggy Kender				
Intermediate School District 916 Rischmiller, Knippel, and Aronson 16,000 0 0 16,000  Intermediate School District 917 Ewald Consulting Group, Inc. 4,000 0 0 4,000  Intermediate School District 917 Rischmiller, Knippel, and Aronson 8,000 0 0 8,000  Intermediate School District 917 Total 12,000 0 0 12,000		Ewald Consulting Group Inc	8 000	0	0	
Intermediate School District 917 Ewald Consulting Group, Inc. 4,000 0 0 4,000 Intermediate School District 917 Rischmiller, Knippel, and Aronson 8,000 0 0 8,000 Intermediate School District 917 Total 12,000 0 0 12,000						
Intermediate School District 917 Rischmiller, Knippel, and Aronson 8,000 0 0 8,000 Intermediate School District 917 Total 12,000 0 0 12,000	Intermediate School District 916	Rischmiller, Knippel, and Aronson	16,000		0	16,000
Intermediate School District 917 Total         12,000         0         0         12,000	Intermediate School District 917	Ewald Consulting Group, Inc.	4,000	0	0	4,000
Intermediate School District 917 Total         12,000         0         0         12,000	Intermediate School District 917	Rischmiller, Knippel, and Aronson	8,000	0	0	8,000
ISD # 1 Minneapolis Jim Grathwol0	Intermediate School District 917 Total	, <b>,</b> ,	12,000	0	0	
	ISD # 1 Minneapolis	Jim Grathwol	0	79,750	6,050	85,800
ISD # 11 - Anoka-Hennepin Brad Lundell 35,000 0 0 35,000	ISD # 11 - Anoka-Hennepin	Brad Lundell	35,000	0	0	35,000
ISD # 11 - Anoka-Hennepin Ronald A. Jerich and Associates 40,000 0 0 40,000			,			
ISD # 11 - Anoka-Hennepin Total <u>75,000</u> <u>0</u> <u>0</u> <u>75,000</u>						
ISD # 279 - Osseo Phil Cohen <u>36,000</u> <u>0</u> <u>0</u> <u>36,000</u>	ISD # 279 - Osseo	Phil Cohen	36,000	0	0	36,000
ISD # 622 - North St. Paul-Maplewood Michael G. White	ISD # 622 - North St. Paul-Maplewood	Michael G. White	0	3,500	0	3,500
ISD # 625 - Saint Paul Public Schools Mary D. Gilbert <u>82,355</u> <u>0</u> <u>0</u> <u>82,355</u>	ISD # 625 - Saint Paul Public Schools	Mary D. Gilbert	82,355	0	0	82,355

Table 1
1999 Local Government Lobbying Expenditures
Employee and Contract Lobbyists

	Employee and Contract Lot	Dyists			
Name of Entity	Contract or Employee Lobbyist	Amount of Contract & Expenses	Salary & Benefits Related to Lobbying	Employee Expenses Related to Lobbying	Total Lobbying Expenditures
ISD # 701 - Hibbing	Dicklich and Associates	5,000	0	0	5,000
ISD # 709 - Duluth	Ronald Soberg	0	40,138	8,904	49,042
Itasca County	Tony Kwilas	12,000	0	0	12,000
Lyon County	Joel Carlson	27,231	0	0	27,231
Metropolitan Airports Commission Metropolitan Council Total Metropolitan Mosquito Control District Metropolitan Sports Facilities Commission Minneapolis Park and Recreation Board Minneapolis Park and Recreation Board	David Dombrowski McGrann, Shea, Franzen, Carnival, and et.al. Messerli and Kramer Mitchell Kilian al  Bob Lashomb Eunice Groschen Mike Kuehn Sally Evert  Spano and Janecek  McGrann, Shea, Franzen, Carnival, and et.al. Best and Flanagan MaryAnn Campo	0 35,000 40,000 0 75,000 0 0 0 0 24,000 50,000 56,298 25,033	59,201 0 0 13,853 73,054 47,094 21,120 6,359 22,697 97,270 0 0 0	473 0 0 46 519 277 380 0 48 705 0	59,674 35,000 40,000 13,899 148,573 47,371 21,500 6,359 22,745 97,975 24,000 50,000 56,298 25,033
Minneapolis Park And Recreation Boar		81,331			81,331
Nobles County	Gary Waller and Associates	2,090	0	0	2,090
Olmsted County	Amy Caucutt	0	27,093	897	27,990
Ramsey County Ramsey County Ramsey County Total	Nick Riley T. Speiker	0 0 0	56,212 48,888 105,100	3,000 3,600 6,600	59,212 52,488 111,700
Scott County	Boland and Associates	48,000	0	0	48,000
St. Louis County Total	Craig and Associates John Ongaro Lockridge, Grindal, and Holstein Waller and Associates	22,500 0 36,563 11,795 70,858	0 62,294 0 0 62,294	0 0 0 0 0	22,500 62,294 36,563 11,795 133,152
Washington County	Susan Ladwig and Associates	30,000	0	0	30,000
<b>Total Direct Lobbying Expenditures</b>		\$1,607,949	\$999,516	\$31,870	\$2,639,335

Table 2
1999 Local Government Lobbying Expenditures
Employee Lobbyists

Name of Entity	Name of Employee	Annual Salary & Benefits	Percent of Time Spent Lobbying	Salary & Benefits Related to Lobbying	Expenses Related to Lobbying	Total Employee Lobbying Expenditures
Anoka County	Marcia Bennett	27,774	70.3%	19,525	2,000	21,525
Anoka County	Tricia Jerich	20,295	42.4%	8,605	584	9,189
Anoka County	Lona Schreiber	65,512	47.8%	31,315	353	31,668
Anoka County Total		113,581	N/A	59,445	2,937	62,382
City of Minneapolis	William Barnhart	89,229	60.0%	53,537	89	53,626
City of Minneapolis	Andrea Hart Kajer	95,221	53.7%	51,134	100	51,234
City of Minneapolis	Patty Holm	58,174	32.5%	18,907	0	18,907
City of Minneapolis	Karen Lowery Wagner	66,267	71.2%	47,182	552	47,734
City of Minneapolis Total		308,891	N/A	170,760	741	171,501
City of St. Paul	Mike Campbell	67,644	50.0%	33,822	0	33,822
City of St. Paul	William Huepenbecker	75,884	25.0%	18,971	0	18,971
City of St. Paul	Mary Helen Mische	57,465	25.0%	14,366	0	14,366
City of St. Paul Total		200,993	N/A	67,159		67,159
Dakota County	Margaret Schreiner	65,884	26.0%	17,130	1,612	18,742
Hennepin County	Mary Davidson	94,780	50.0%	47,390	564	47,954
Hennepin County	Gregory Failor	73,313	75.0%	54,985	1,010	55,995
Hennepin County	Jan Harrington	55,230	75.0%	41,423	740	42,163
Hennepin County	Peggy Rehder	70,700	75.0%	53,025	591	53,616
Hennepin County Total		294,023	N/A	196,823	2,905	199,728
ISD # 1 Minneapolis	Jim Grathwol	79,750	100.0%	79,750	6,050	85,800
ISD # 622 - North St. Paul-Maplewood	Michael G. White	140,000	2.5%	3,500	0	3,500
ISD # 709 - Duluth	Ronald Soberg	80,275	50.0%	40,138	8,904	49,042
Metropolitan Airports Commission	David Dombrowski	118,401	50.0%	59,201	473	59,674
Metropolitan Airports Commission	Mitchell Kilian	69,266	20.0%	13,853	46	13,899
Metropolitan Airports Commission	Total	187,667	N/A	73,054	519	73,573
Metropolitan Council	Sally Evert	68,780	33.0%	22,697	48	22,745
Metropolitan Council	Eunice Groschen	70,401	30.0%	21,120	380	21,500
Metropolitan Council	Mike Kuehn	63,592	10.0%	6,359	0	6,359
Metropolitan Council	Bob Lashomb	67,277	70.0%	47,094	277	47,371
Metropolitan Council Total		270,050	N/A	97,270	705	97,975
Olmsted County	Amy Caucutt	54,185	50.0%	27,093	897	27,990
Ramsey County	Nick Riley	80,303	70.0%	56,212	3,000	59,212
Ramsey County	T. Speiker	97,775	50.0%	48,888	3,600	52,488
Ramsey County Total		<u>178,078</u>	N/A	105,100	6,600	111,700
St. Louis County	John Ongaro	95,837	65.0%	62,294	0	62,294
<b>Total Employee Lobbying Expen</b>	ditures	\$2,069,214	N/A	\$999,516	\$31,870	\$1,031,386

Table 3
1999 Local Government Lobbying Expenditures
Contract Lobbyists

Name of Entity	Contract Lobbyist	Amount of Contract	Expenses Related to Lobbying	Total Lobbying Expenditures
Anoka County	Ronald A. Jerich and Associates	30,442	0	30,442
Cass County	Dorsey and Whitney	10,000	0	10,000
City of Brooklyn Park City of Brooklyn Park City of Brooklyn Park Total	Kelm and Associates North Metro Crossing Coalition	7,500 35,000 42,500	0 0	7,500 35,000 42,500
City of Buffalo	Capital Gains, Inc.	5,000	0	5,000
City of Dilworth	City of Moorhead	2,030	0	2,030
City of Duluth	Fryberger, Buchanan, Smith, and Sanford	41,196	1,034	42,230
City of Faribault	Flaherty and Associates	8,575	747	9,322
City of Fridley	Bonnie Balach	7,125	0	7,125
City of Garrison	Kennedy and Graven Chartered	4,953	28	4,981
City of Granite Falls	Karen Novak	2,500	0	2,500
City of International Falls	Flaherty and Koebel	9,139	0	9,139
City of Kelliher	Robert Johnson Government Relations	2,200	0	2,200
City of Luverne	Flaherty and Associates	1,475	86	1,561
City of Madison	Karen Novak	2,000	0	2,000
City of Mankato	Southern MN Highway Improvement Association	2,500	0	2,500
City of Marshall	Legislative Associates	27,240	0	27,240
City of Mendota Heights	Fagre and Benson	15,000	0	15,000
City of Minneapolis City of Minneapolis City of Minneapolis Total	McGrann, Shea, Franzen, Carnival, and et. al. North State Advisors and Associates, Inc.	15,000 27,000 42,000	0 	15,000 27,000 42,000
City of Moorhead City of Moorhead City of Moorhead Total	Flaherty and Associates Hall and Associates	45,451 14,883 60,334	981 588 1,569	46,432 15,471 61,903
City of Moundsview	Kennedy and Graven/Bob Long	51,584	10,803	62,387
City of Proctor	Cathedral Hill Strategies, Inc.	16,800	0	16,800
City of Richfield City of Richfield City of Richfield City of Richfield Total	Cathedral Hill Strategies Kennedy and Graven Lockridge Grindal, Nauen	36,095 45,041 110,783 191,919	0 0 0 0	36,095 45,041 110,783 191,919
City of Rockford	Bissonnette Legal Services	0	1,100	1,100
City of Savage	Flaherty and Associates	55,129	0	55,129

Table 3
1999 Local Government Lobbying Expenditures
Contract Lobbyists

Name of Entity	Contract Lobbyist	Amount of  Contract	Expenses Related to Lobbying	Total Lobbying Expenditures
City of Stillwater	Legislative Associates	51,360	1,200	52,560
City of St. Cloud	David Turch and Associates	30,000	0	30,000
City of St. Louis Park	McGrann, Shea, Franzen, Carnival, and et.al.	0	5,013	5,013
City of Woodbury	Flaherty and Associates	9,000	0	9,000
City of Woodbury	Messerli and Kramer	15,000	0	15,000
City of Woodbury Total		24,000		24,000
Dakota County	Capitol Hill Consultants, Inc.	68,500	1,003	69,503
Hennepin County	Best and Flanagan	65,000	0	65,000
Hennepin County	Jeff Van Wychen	10,000	0	10,000
Hennepin County Hennepin County Total	Lockridge, Grindal, Nauen	50,000 125,000	$\frac{}{}$	50,000 125,000
Heimepin County Total		123,000		123,000
Intermediate District 287	Ewald Consulting Group, Inc.	8,000	0	8,000
Intermediate School District 916	Rischmiller, Knippel, and Aronson	16,000	0	16,000
Intermediate School District 917	Ewald Consulting Group, Inc.	0	4,000	4,000
Intermediate School District 917	Rischmiller, Knippel, and Aronson	0	8,000	8,000
Intermediate School District 917 Total		0	12,000	12,000
ISD # 11 - Anoka-Hennepin	Brad Lundell	35,000	0	35,000
ISD # 11 - Anoka-Hennepin	Ronald A. Jerich and Associates	40,000	0	40,000
ISD # 11 - Anoka-Hennepin Total		75,000	0	75,000
ISD # 279 - Osseo	Phil Cohen	36,000	0	36,000
ISD # 625 - Saint Paul Public Schools	Mary D. Gilbert	76,755	5,600	82,355
ISD # 701 - Hibbing	Dicklich and Associates	5,000	0	5,000
Itasca County	Tony Kwilas	12,000	0	12,000
Lyon County	Joel Carlson	24,000	3,231	27,231
Metropolitan Airports Commission	Messerli and Kramer	40,000	0	40,000
Metropolitan Airports Commission  Metropolitan Airports Commission Total	McGrann, Shea, Franzen, Carnival, and et.al.	<u>35,000</u> 75,000	$\frac{}{}$	<u>35,000</u> <u>75,000</u>
Wetropontal Aliports Collinission Total				
Metropolitan Mosquito Control District	Spano and Janecek	24,000	0	24,000
Metropolitan Sports Facilities Commission	McGrann, Shea, Franzen, Carnival, and et.al.	50,000	0	50,000
Minneapolis Park and Recreation Board	Best and Flanagan	53,470	2,828	56,298
Minneapolis Park and Recreation Board	MaryAnn Campo	25,000	33	25,033
Minneapolis Park And Recreation Board	Total	78,470	2,861	81,331
Nobles County	Gary Waller and Associates	1,770	320	2,090
Scott County	Boland and Associates	48,000	0	48,000

Table 3
1999 Local Government Lobbying Expenditures
Contract Lobbyists

Name of Entity	Contract Lobbyist	Amount of Contract	Expenses Related to Lobbying	Total Lobbying Expenditures
St. Louis County	Craig and Associates	22,500	0	22,500
St. Louis County	Lockridge, Grindal, and Holstein	36,000	563	36,563
St. Louis County	Waller and Associates	10,650	1,145	11,795
St. Louis County Total		69,150	1,708	70,858
Washington County	Susan Ladwig and Associates	30,000	0	30,000
Total Contract Lobbying Expenditures		\$1,559,646	\$48,303	\$1,607,949

15

Table 4
Total Lobbying Expenditures Paid With Association Dues
Listed by Entity

Entity Association Name	Total Dues Paid	Proportion of Dues Used for Lobbying	Total Dues Used for Lobbying
	_		
Aitkin County	2 400	74.700/	1 705
Arrowhead Counties Association Association of Minnesota Counties	2,400	74.79%	1,795
	6,012	14.23%	856
Minnesota Rural Counties Association	2,000	50.00%	1,000
Total	10,412	N/A	3,651
Aitkin County SWCD	1 (00	2.000/	40
Minnesota Association of Soil & Water Conservation Districts	1,698	2.90%	49
Albert Lea Township	(72	12 140/	02
League of Minnesota Cities  Alexandria Lake Area SSD	672	12.14%	82
	1 001	12 140/	122
League of Minnesota Cities	1,001	12.14%	122
Anoka County  Metapolitan Inter County Association	75 100	40.000/	20.042
Metropolitan Inter-County Association Association of Minnesota Counties	75,108	40.00% 14.23%	30,043
Association of Minnesota Counties  Total	$\frac{32,969}{108,077}$	$\frac{14.23\%}{\text{N/A}}$	4,691
Anoka County SWCD	108,077	N/A	34,/34
Association of Metropolitan Soil and Water Conservation District	400	88.00%	352
Minnesota Association of Soil & Water Conservation Districts	1,975	2.90%	57
Total		$\frac{2.9076}{\text{N/A}}$	409
Arbo Township	2,375		409
*	205	50.00%	103
Range Association of Municipalities & Schools  Balkan Township		30.0076	103
Range Association of Municipalities & Schools	205	50.00%	103
Becker County		30.0076	
Association of Minnesota Counties	9,088	14.23%	1,293
Becker County SWCD			
Minnesota Association of Soil & Water Conservation Districts	1,975	2.90%	57
Belgrade Township			
Highway 14 Partnership	80	100.00%	80
Beltrami County		100.0070	
Minnesota Rural Counties Association	2,000	50.00%	1,000
Association of Minnesota Counties	10,125	14.23%	1,441
Total	12,125	N/A	2,441
Beltrami County SWCD			
Minnesota Association of Soil & Water Conservation Districts	1,975	2.90%	57
Benton County			
Association of Minnesota Counties	9,733	14.23%	1,385
Benton County SWCD			
Minnesota Association of Soil & Water Conservation Districts	1,975	2.90%	57

Table 4
Total Lobbying Expenditures Paid With Association Dues
Listed by Entity

Entity Association Name	Total Dues Paid	Proportion of Dues Used for Lobbying	Total Dues Used for Lobbying
Big Stone County			
Association of Minnesota Counties	3,469	14.23%	494
Big Stone County SWCD			
Minnesota Association of Soil & Water Conservation Districts	1,575	2.90%	46
Biwabik Township			
Range Association of Municipalities & Schools	205	50.00%	103
Blue Earth County			
Association of Minnesota Counties	13,997	14.23%	1,992
Highway 14 Partnership	80	100.00%	80
Metropolitan Inter-County Association	14,556	40.00%	5,822
Minnesota Counties Utility Coalition	1,116	100.00%	1,116
Total	29,749	N/A	9,010
Blue Earth County SWCD			
Minnesota Association of Soil & Water Conservation Districts	1,975	2.90%	57
Bois De Sioux Watershed District			
League of Minnesota Cities	1,001	12.14%	122
Minnesota Association of Watershed Districts	2,000	15.80%	316
Total	3,001	N/A	438
Breitung Township			
League of Minnesota Cities	513	12.14%	62
Brown's Creek Watershed District			
League of Minnesota Cities	1,001	12.14%	122
Minnesota Association of Watershed Districts	2,000	15.80%	316
Total	3,001	N/A	438
Brown County			
Association of Minnesota Counties	8,943	14.23%	1,273
Highway 14 Partnership	80	100.00%	80
Total	9,023	N/A	1,353
Brown County SWCD			
Minnesota Association of Soil & Water Conservation Districts	1,925	2.90%	56
<b>Buffalo-Red River Watershed District</b>			
Minnesota Association of Watershed Districts	2,000	15.80%	316
<b>Buffalo Creek Watershed District</b>			
Minnesota Association of Watershed Districts	2,000	15.80%	316
Capitol Region Watershed District			
Minnesota Association of Watershed Districts	2,000	15.80%	316
Carlton County	<u> </u>		
Arrowhead Counties Association	2,400	74.79%	1,795
Association of Minnesota Counties	9,080	14.23%	1,292
Total	11,480	N/A	3,087

Table 4
Total Lobbying Expenditures Paid With Association Dues
Listed by Entity

Entity Association Name	Total Dues Paid	Proportion of Dues Used for Lobbying	Total Dues Used for Lobbying
Coulton County SWCD			
Carlton County SWCD  Minnesota Association of Soil & Water Conservation Districts	1,975	2.90%	57
Carnelian-Marine Watershed District	1,973	2.90/0	
League of Minnesota Cities	1,001	12.14%	122
Minnesota Association of Watershed Districts	1,277	15.80%	202
Total	2,278	$\frac{13.8070}{\text{N/A}}$	324
Carver County			
Association of Minnesota Counties	15,125	14.23%	2,152
Metropolitan Inter-County Association	16,160	40.00%	6,464
Total	31,285	N/A	8,616
Carver County SWCD			
Association of Metropolitan Soil and Water Conservation District	400	88.00%	352
Minnesota Association of Soil & Water Conservation Districts	1,975	2.90%	57
Total	2,375	N/A	409
Cass County			
Association of Minnesota Counties	9,152	14.23%	1,302
Minnesota Rural Counties Association	2,000	50.00%	1,000
Total	11,152	N/A	2,302
Cass County SWCD			
Minnesota Association of Soil & Water Conservation Districts	1,638	2.90%	48
Chippewa County			
Association of Minnesota Counties	5,406	14.23%	769
Chippewa County SWCD			
Minnesota Association of Soil & Water Conservation Districts	1,575	2.90%	46
Chisago County			
Association of Minnesota Counties	11,102	14.23%	1,580
Chisago County SWCD	<u> </u>		
Minnesota Association of Soil & Water Conservation Districts	1,975	2.90%	57
City of Ada			
League of Minnesota Cities	1,169_	12.14%	142
City of Adams			
League of Minnesota Cities	589	12.14%_	72_
City of Adrian			
League of Minnesota Cities	846	12.14%	103
City of Aekely			
Minnesota Association of Small Cities	165	100.00%	165
City of Afton			
League of Minnesota Cities	2,019	12.14%	245_
City of Aitkin			
League of Minnesota Cities	1,244	12.14%	151

Table 4
Total Lobbying Expenditures Paid With Association Dues
Listed by Entity

Entity Association Name	Total Dues Paid	Proportion of Dues Used for Lobbying	Total Dues Used for Lobbying
City of Akeley			
League of Minnesota Cities	359	12.14%	44
City of Albany		12.14/0	
League of Minnesota Cities	1,226	12.14%	149
Minnesota Association of Small Cities	420	100.00%	420
Total	1,646	N/A	569
City of Albert Lea			
Coalition of Greater Minnesota Cities	2,423	100.00%	2,423
Greater Minnesota TIF Group	939	100.00%	939
League of Minnesota Cities	9,761	12.14%	1,185
Total	13,123	N/A	4,547
City of Alberta			
League of Minnesota Cities	250	12.14%	30
City of Albertville			
League of Minnesota Cities	2,001	12.14%_	243_
City of Alden			
League of Minnesota Cities	489	12.14%	59
Minnesota Association of Small Cities	206	100.00%	206
Total	695	N/A	265
City of Aldrich			
League of Minnesota Cities	250	12.14%	30
City of Alexandria			
Coalition of Greater Minnesota Cities	1,637	100.00%	1,637
Greater Minnesota TIF Group	470	100.00%	470
League of Minnesota Cities	5,342	12.14%	649
Total	7,449	N/A	2,756
City of Alpha	2.50	10 1 10 /	2.0
League of Minnesota Cities	250	12.14%	30
City of Altura	226	12 140/	4.1
League of Minnesota Cities	336	12.14%	41
City of Alvarado	221	12 140/	20
League of Minnesota Cities  Minnesota Association of Small Cities	321	12.14%	39
Total	<u>158</u> 479	$\frac{100.00\%}{N/A}$	<u>158</u> 197
City of Amboy	4/9		
League of Minnesota Cities	444	12.14%	54
City of Andover		12.14/0	
League of Minnesota Cities	11,602	12.14%	1,408
North Metro Mayors Association	12,106	14.60%	1,408
Total	23,708		
TULAT	23,708	N/A	3,175

Table 4
Total Lobbying Expenditures Paid With Association Dues
Listed by Entity

Entity	Association Name	Total Dues Paid	Proportion of Dues Used for Lobbying	Total Dues Used for Lobbying
City of	Annandale			
	League of Minnesota Cities	1,722	12.14%	209
	Minnesota Association of Small Cities	620	100.00%	620
	Total	2,342	N/A	<u>829</u>
City of	Anoka			
	Association of Metropolitan Municipalities	4,807	33.13%	1,593
	League of Minnesota Cities	9,766	12.14%	1,186
	North Metro Mayors Association	9,405	14.60%	1,373
	Total	23,978	N/A	4,152
City of	Apple Valley			
	Association of Metropolitan Municipalities	8,349	33.13%	2,766
	League of Minnesota Cities	17,267	12.14%	2,096
	Municipal Legislative Commission	10,654	70.00%	7,458
	Total	36,270	N/A	12,320
City of	Appleton			
	League of Minnesota Cities	1,967	12.14%	239
	Minnesota Association of Small Cities	565	100.00%	565
	Total	2,532	N/A	804
City of	Arco			
	League of Minnesota Cities	250_	12.14%	30_
City of	Arden Hills			
	Association of Metropolitan Municipalities	2,955	33.13%	979
	League of Minnesota Cities	5,958	12.14%	723
	North Metro 135W Corridor Coalition	4,812	5.08%	245
	Total	13,725	N/A	1,947
City of	Argyle			
	League of Minnesota Cities	493	12.14%	60
	Minnesota Association of Small Cities	208	100.00%	208
	Total	701	N/A	268
City of	Arlington			
	League of Minnesota Cities	1,353	12.14%	164
City of	Ashby			
	League of Minnesota Cities	401	12.14%	49
	Minnesota Association of Small Cities	181	100.00%	181
	Total	582	N/A	230
City of	Askov	<del></del>		
-	League of Minnesota Cities	315	12.14%	38
	Minnesota Association of Small Cities	156	100.00%	156
	Total	471	N/A	194

Table 4
Total Lobbying Expenditures Paid With Association Dues
Listed by Entity

Entity Association Name	Total Dues Paid	Proportion of Dues Used for Lobbying	Total Dues Used for Lobbying
City of Atwater			
League of Minnesota Cities	790	12.14%	96
Minnesota Association of Small Cities	314	100.00%	314
Total	1,104	N/A	410
City of Audubon	257	10 140/	42
League of Minnesota Cities	357	12.14%	43
Minnesota Association of Small Cities	170	100.00%	170
Total	527	N/A	213
City of Aurora	1.262	12 140/	1.65
League of Minnesota Cities	1,363	12.14%	165
Range Association of Municipalities & Schools	330	50.00%	165
Total	1,693	N/A	330
City of Austin	4.015	100.000/	4.015
Coalition of Greater Minnesota Cities	4,915 939	100.00%	4,915 939
Greater Minnesota TIF Group		100.00%	
League of Minnesota Cities  Minnesota Environmental Science and Economic Review Board	11,271 904	12.14% 21.00%	1,368 190
Total	18,029	$\frac{21.00\%}{\text{N/A}}$	
City of Avoca	16,029		7,412
League of Minnesota Cities	250	12.14%	30
City of Avon			
League of Minnesota Cities	822	12.14%	100
Minnesota Association of Small Cities	319	100.00%	319
Total	1,141	N/A	419
City of Babbitt			
League of Minnesota Cities	1,130	12.14%	137
Minnesota Association of Small Cities	414	100.00%	414
Range Association of Municipalities & Schools	330	50.00%	165
Total	1,874	N/A	716
City of Backus			
League of Minnesota Cities	270	12.14%	33
Minnesota Association of Small Cities	146	100.00%	146
Total	416	N/A	179
City of Badger			
League of Minnesota Cities	393	12.14%	48
Minnesota Association of Small Cities	178	100.00%	178
Total	571	N/A	226
City of Bagley			
League of Minnesota Cities	1,030	12.14%	125

Table 4
Total Lobbying Expenditures Paid With Association Dues
Listed by Entity

Entity Association Name	Total Dues Paid	Proportion of Dues Used for Lobbying	Total Dues Used for Lobbying
City of Bagley (continued)			
Minnesota Association of Small Cities	382	100.00%	382
Total	1,412	N/A	507
City of Balaton			
League of Minnesota Cities	551	12.14%	67
Minnesota Association of Small Cities	229	100.00%	229
Total	780	N/A	296
City of Barnesville			
League of Minnesota Cities	1,545	12.14%	188
City of Barnum			
League of Minnesota Cities	418	12.14%	51
Minnesota Association of Small Cities	185	100.00%	185
Total	603	N/A	236
City of Barrett			
League of Minnesota Cities	315	12.14%	38
Minnesota Association of Small Cities	157	100.00%	157
Total	472	N/A	195
City of Barry			
League of Minnesota Cities	250	12.14%	30_
City of Battle Lake			
League of Minnesota Cities	575	12.14%	70
Minnesota Association of Small Cities	228	100.00%	228
Total	803	N/A	298
City of Baudette			
League of Minnesota Cities	852	12.14%	103
Minnesota Association of Small Cities	332	100.00%	332
Total	1,184	N/A	435
City of Baxter			
Coalition of Greater Minnesota Cities	1,023	100.00%	1,023
Greater Minnesota TIF Group	435	100.00%	435
League of Minnesota Cities	3,498	12.14%	425
Total	4,956	N/A	1,883
City of Bayport			
Association of Metropolitan Municipalities	1,083	33.13%	359
League of Minnesota Cities	2,134	12.14%	259
Total	3,217	N/A	618
City of Beardsley			
League of Minnesota Cities	263	12.14%	32
Minnesota Association of Small Cities	142	100.00%	142
Total	405	N/A	174

Table 4
Total Lobbying Expenditures Paid With Association Dues
Listed by Entity

Entity Association Name		Total Dues Paid	Proportion of Dues Used for Lobbying	Total Dues Used for Lobbying
City of Beaver Bay				
League of Minnesota Cities		250	12.14%	30
Minnesota Association of Small	Cities	119	100.00%	119
Total	-	369	N/A	149
City of Beaver Creek	=			
League of Minnesota Cities		253	12.14%	31
City of Becker	=			
Coalition of Utility Cities		5,935	100.00%	5,935
League of Minnesota Cities		1,552	12.14%	188
Total	-	7,487	N/A	6,123
City of Bejou	=			
League of Minnesota Cities		250	12.14%	30
City of Belgrade	=			
League of Minnesota Cities		549	12.14%	67
Minnesota Association of Small	Cities	225	100.00%	225
Total	-	774	N/A	292
City of Bellchester	=			
Minnesota Association of Small	Cities	119	100.00%	119
City of Belle Plaine	=			
League of Minnesota Cities		2,390	12.14%	290
Minnesota Association of Small	Cities	795	100.00%	795
Total	-	3,185	N/A	1,085
City of Bellechester	=			
League of Minnesota Cities		250	12.14%	30
City of Bellingham	=			
League of Minnesota Cities		250	12.14%	30
Minnesota Association of Small	Cities	135	100.00%	135
Total	-	385	N/A	165
City of Beltrami	=			
League of Minnesota Cities		250	12.14%	30
City of Belveiw	=			
League of Minnesota Cities		352	12.14%	43
Minnesota Association of Small	Cities	167	100.00%	167
Total	_	519	N/A	210
City of Bemidji	=			
Coalition of Greater Minnesota	Cities	2,155	100.00%	2,155
League of Minnesota Cities	-	7,061	12.14%	857
Total	-	9,216		3,012
City of Bena	=			
League of Minnesota Cities	=	250	12.14%	30

Table 4
Total Lobbying Expenditures Paid With Association Dues
Listed by Entity

Entity Association Name	Total Dues Paid	Proportion of Dues Used for Lobbying	Total Dues Used for Lobbying
City of Benson			
Coalition of Greater Minnesota Cities	734	100.00%	734
Greater Minnesota TIF Group	235	100.00%	235
League of Minnesota Cities	2,281	12.14%	277
Minnesota Environmental Science and Economic Review Board	142	21.00%	30
Total	3,392	N/A	1,276
City of Bertha	<del></del>		
League of Minnesota Cities	410	12.14%	50
Minnesota Association of Small Cities	186	100.00%	186
Total	596	N/A	236
City of Bethel			
League of Minnesota Cities	376	12.14%	46
Minnesota Association of Small Cities	172	100.00%	172
Total	548	N/A	218
City of Big Falls			
League of Minnesota Cities	303	12.14%	37
Minnesota Association of Small Cities	153	100.00%	153
Total	456	N/A	190
City of Big Lake			
League of Minnesota Cities	3,241	12.14%	393
City of Bigelow			
League of Minnesota Cities	250	12.14%	30
Minnesota Association of Small Cities	134	100.00%	134
Total	384	N/A	164
City of Bigfork			
League of Minnesota Cities	342	12.14%	42
Minnesota Association of Small Cities	163	100.00%	163
Total	505	N/A	205
City of Bingham Lake			
League of Minnesota Cities	250	12.14%	30
City of Birchwood			
League of Minnesota Cities	769	12.14%	93
City of Bird Island			
League of Minnesota Cities	953	12.14%	116
Minnesota Association of Small Cities	365	100.00%	365
Total	1,318	N/A	481
City of Biscay			
League of Minnesota Cities	250	12.14%	30
City of Biwabik	<b>-</b>	46 - 40 -	
League of Minnesota Cities	795	12.14%	97

Table 4
Total Lobbying Expenditures Paid With Association Dues
Listed by Entity

Entity Association Name	Total Dues Paid	Proportion of Dues Used for Lobbying	Total Dues Used for Lobbying
C'to of B'out l'In (continue I)			
City of Biwabik (continued)	262	50.000/	121
Range Association of Municipalities & Schools Total	$\frac{262}{1,057}$	50.00% N/A	$\frac{131}{228}$
City of Blackduck			
League of Minnesota Cities	579	12.14%	70
City of Blaine			
Association of Metropolitan Municipalities	8,552	33.13%	2,833
League of Minnesota Cities	17,654	12.14%	2,143
North Metro 135W Corridor Coalition	16,998	5.08%	864
North Metro Mayors Association	23,048	14.60%	3,365
Total	66,252	N/A	9,205
City of Blomkest			
League of Minnesota Cities	250	12.14%	30
City of Blooming Prairie			
League of Minnesota Cities	1,464	12.14%	178
Minnesota Association of Small Cities	555	100.00%	555
Total	2,019	N/A	733
City of Bloomington			
Association of Metropolitan Municipalities	11,001	33.13%	3,645
League of Minnesota Cities	22,071	12.14%	2,679
Municipal Legislative Commission	11,000	70.00%	7,700
Total	44,072	N/A	14,024
City of Blue Earth			
League of Minnesota Cities	2,520	12.14%	306
City of Bluffton			
League of Minnesota Cities	250	12.14%	30
Minnesota Association of Small Cities	126	100.00%	126
Total	376	N/A	156
City of Bock			
League of Minnesota Cities	250	12.14%	30
City of Borup			
League of Minnesota Cities	250	12.14%	30
City of Bovey			
League of Minnesota Cities	519	12.14%	63
Minnesota Association of Small Cities	213	100.00%	213
Range Association of Municipalities & Schools	205	50.00%	103
Total	937	N/A	379
City of Bowlus			
League of Minnesota Cities	253	12.14%	31

Table 4
Total Lobbying Expenditures Paid With Association Dues
Listed by Entity

Entity	Association Name	Total Dues Paid	Proportion of Dues Used for Lobbying	Total Dues Used for Lobbying
City of	Boyd			
·	League of Minnesota Cities	250	12.14%	30
	Minnesota Association of Small Cities	133	100.00%	133
	Total	383	N/A	163
City of	Braham			
-	League of Minnesota Cities	876	12.14%	106
City of	Brainerd			
·	Coalition of Greater Minnesota Cities	2,448	100.00%	2,448
	Greater Minnesota TIF Group	704	100.00%	704
	League of Minnesota Cities	7,565	12.14%	918
	Total	10,717	N/A	4,070
City of	Brandon	<del></del>		
·	League of Minnesota Cities	395	12.14%	48
City of	Breckenridge			
·	Coalition of Greater Minnesota Cities	801	100.00%	801
	League of Minnesota Cities	2,530	12.14%	307
	Minnesota Association of Small Cities	866	100.00%	866
	Total	4,197	N/A	1,974
City of	Breezy Point			
	League of Minnesota Cities	550	12.14%	67
	Minnesota Association of Small Cities	208	100.00%	208
	Total	758	N/A	275
City of	Brewster			
010, 01	League of Minnesota Cities	442	12.14%	54
City of	Bricelyn		=======================================	
010, 01	League of Minnesota Cities	358	12.14%	43
	Minnesota Association of Small Cities	170	100.00%	170
	Total	528	N/A	213
City of	Brook Park			
City of	League of Minnesota Cities	250	12.14%	30
City of	Brooklyn Center			
City of	Association of Metropolitan Municipalities	6,859	33.13%	2,272
	League of Minnesota Cities	13,091	12.14%	1,589
	North Metro Mayors Association	15,707	14.60%	2,293
	Total	35,657	N/A	6,154
City of	Brooklyn Park			
City 01	Association of Metropolitan Municipalities	9,972	33.13%	3,304
	League of Minnesota Cities	20,203	12.14%	2,453
	North Metro Mayors Association	32,490	14.60%	4,744
	Total	62,665	N/A	10,501
	10111	02,003		10,501

Table 4
Total Lobbying Expenditures Paid With Association Dues
Listed by Entity

Entity Association Name	Total Dues Paid	Proportion of Dues Used for Lobbying	Total Dues Used for Lobbying
City of Brooks	250	12 140/	20
League of Minnesota Cities City of Brooten	250	12.14%	30
League of Minnesota Cities	496	12.14%	60
Minnesota Association of Small Cities	207	100.00%	207
Total	703	$\frac{100.0076}{\text{N/A}}$	267
City of Browerville			
League of Minnesota Cities	594	12.14%	72
Minnesota Association of Small Cities	237	100.00%	237
Total	831	$\frac{100.0076}{\text{N/A}}$	309
City of Browns Valley			
League of Minnesota Cities	563	12.14%	68
Minnesota Association of Small Cities	237	100.00%	237
Total	800	N/A	305
City of Brownsdale			
League of Minnesota Cities	553	12.14%	67
City of Brownsville		12.17/0	
League of Minnesota Cities	428	12.14%	52
Minnesota Association of Small Cities	176	100.00%	176
Total	604	N/A	228
City of Brownton			
League of Minnesota Cities	627	12.14%	76
Minnesota Association of Small Cities	242	100.00%	242
Total	869	N/A	318
City of Bruno			
League of Minnesota Cities	250	12.14%	30
City of Buckman		12.14/0	
League of Minnesota Cities	250	12.14%	30
City of Buffalo			
League of Minnesota Cities	5,924	12.14%	719
City of Buffalo Lake			
League of Minnesota Cities	572	12.14%	69
Minnesota Association of Small Cities	229	100.00%	229
Total	801	N/A	298
City of Buhl			
League of Minnesota Cities	665	12.14%	81
Minnesota Association of Small Cities	256	100.00%	256
Range Association of Municipalities & Schools	262	50.00%	131
Total	1,183	N/A	468
101111		1\//\frac{1}{1}	

Table 4
Total Lobbying Expenditures Paid With Association Dues
Listed by Entity

Entity Association Name	Total Dues Paid	Proportion of Dues Used for Lobbying	Total Dues Used for Lobbying
City of December 111 a			
City of Burnsville	0.000	22 120/	2 247
Association of Metropolitan Municipalities League of Minnesota Cities	9,800	33.13% 12.14%	3,247
Municipal Legislative Commission	19,788 11,000	70.00%	2,402
Suburban Transit Association	9,500	75.00%	7,700 7,125
Total	50,088	$\frac{-75.0076}{\text{N/A}}$	20,474
City of Burtrum			
League of Minnesota Cities	250	12.14%	30
Minnesota Association of Small Cities	124	100.00%	124
Total	374	$\frac{100.0076}{\text{N/A}}$	154
City of Butterfield			134
League of Minnesota Cities	460	12.14%	56
City of Byron		12.14/0	
Highway 14 Partnership	60	100.00%	60
League of Minnesota Cities	2,171	12.14%	264
Total	2,231	N/A	324
City of Caledonia			
League of Minnesota Cities	2,079	12.14%	252
City of Callaway			
League of Minnesota Cities	250	12.14%	30
Minnesota Association of Small Cities	132	100.00%	132
Total	382	N/A	162
City of Calumet			
League of Minnesota Cities	333	12.14%	40
Minnesota Association of Small Cities	161	100.00%	161
Range Association of Municipalities & Schools	205	50.00%	103
Total	699	N/A	304
City of Cambridge			
Coalition of Greater Minnesota Cities	793	100.00%	793
League of Minnesota Cities	3,576	12.14%	434
Total	4,369	N/A	1,227
City of Campbell			
League of Minnesota Cities	250	12.14%	30_
City of Canby			
League of Minnesota Cities	1,314	12.14%	160
City of Cannon Falls			
League of Minnesota Cities	2,550	12.14%	310
City of Canton			
League of Minnesota Cities	324	12.14%	39

Table 4
Total Lobbying Expenditures Paid With Association Dues
Listed by Entity

Entity A	ssociation Name	Total Dues Paid	Proportion of Dues Used for Lobbying	Total Dues Used for Lobbying
City of Ca	rlos			
	eague of Minnesota Cities	329	12.14%	40
	linnesota Association of Small Cities	160	100.00%	160
141	Total	489	N/A	200
City of Ca				
•	eague of Minnesota Cities	720	12.14%	87
	Innesota Association of Small Cities	272	100.00%	272
	Total	992	N/A	359
City of Ca	rver			
•	eague of Minnesota Cities	794	12.14%	96
City of Ca				
L	eague of Minnesota Cities	696	12.14%	84
City of Ce	dar Mills			
Le	eague of Minnesota Cities	250	12.14%	30
City of Ce	nter City			
Le	eague of Minnesota Cities	526	12.14%	64
City of Ce	nterville			
Le	eague of Minnesota Cities	1,725	12.14%	209
City of Ce	•			
	eague of Minnesota Cities	367	12.14%	45
M	Innesota Association of Small Cities	173	100.00%	173
	Total	540	N/A	218
City of Ch	•			
	ssociation of Metropolitan Municipalities	5,300	33.13%	1,756
	eague of Minnesota Cities	10,811	12.14%	1,312
N	orth Metro Mayors Association	6,782	14.60%	990
	Total	22,893	N/A	4,058
City of Ch				
	eague of Minnesota Cities	279	12.14%	34
City of Ch		4.465	22.120/	1 470
	ssociation of Metropolitan Municipalities	4,465	33.13%	1,479
	eague of Minnesota Cities	9,498	12.14%	1,153
Si	uburban Transit Association	3,383	<u>75.00%</u>	2,537
City of Ch	Total	17,346	N/A	5,169
City of Ch		4.045	22 120/	1 240
	ssociation of Metropolitan Municipalities eague of Minnesota Cities	4,045 8,567	33.13% 12.14%	1,340
	uburban Transit Association	2,963	75.00%	1,040 2,222
31	Total	15,575	$\frac{-73.00\%}{\text{N/A}}$	4,602
	i Otal			<del>4,002</del>

Table 4
Total Lobbying Expenditures Paid With Association Dues
Listed by Entity

Entity Association Name	Total Dues Paid	Proportion of Dues Used for Lobbying	Total Dues Used for Lobbying
City of Chatfield			
League of Minnesota Cities	1,662	12.14%	202
Minnesota Association of Small Cities	613	100.00%	613
Total	2,275	N/A	815
City of Chickamaw Beach			
League of Minnesota Cities	250	12.14%	30
City of Chisago City			
League of Minnesota Cities	1,584	12.14%	192
Minnesota Association of Small Cities	559	100.00%	559
Total	2,143	N/A	751
City of Chisholm	<del></del>		
Coalition of Greater Minnesota Cities	1,043	100.00%	1,043
Greater Minnesota TIF Group	470	100.00%	470
League of Minnesota Cities	3,459	12.14%	420
Range Association of Municipalities & Schools	406	50.00%	203
Total	5,378	N/A	2,136
City of Chokio	<del></del>		
League of Minnesota Cities	430	12.14%	52
Minnesota Association of Small Cities	191	100.00%	191
Total	621	N/A	243
City of Circle Pines			
Association of Metropolitan Municipalities	1,616	33.13%	535
League of Minnesota Cities	3,244	12.14%	394
North Metro 135W Corridor Coalition	1,784	5.08%	91
North Metro Mayors Association	2,411	14.60%	352
Total	9,055	N/A	1,372
City of Clara City			
League of Minnesota Cities	958	12.14%	116
Minnesota Association of Small Cities	363	100.00%	363
Total	1,321	N/A	479_
City of Claremont			
League of Minnesota Cities	437	12.14%	53
Minnesota Association of Small Cities	192	100.00%	192
Total	629_	N/A	245
City of Clarissa			
League of Minnesota Cities	506	12.14%	61
Minnesota Association of Small Cities	209	100.00%	209
Total	715	N/A	270
City of Clarkfield			
League of Minnesota Cities	733	12.14%	89

Table 4
Total Lobbying Expenditures Paid With Association Dues
Listed by Entity

Entity	Association Name	Total Dues Paid	Proportion of Dues Used for Lobbying	Total Dues Used for Lobbying
City of	Clarkfield (continued)			
	Minnesota Association of Small Cities	277	100.00%	277
	Total	1,010	N/A	366
City of	Clarks Grove			
•	League of Minnesota Cities	537	12.14%	65
	Minnesota Association of Small Cities	220	100.00%	220
	Total	757	N/A	285
City of	Clear Lake			
-	League of Minnesota Cities	308	12.14%	37_
City of	Clearbrook			
	League of Minnesota Cities	455_	12.14%_	55_
City of	Clearwater			
	League of Minnesota Cities	603	12.14%	73
	Minnesota Association of Small Cities	229	100.00%	229
	Total	832_	N/A	302
City of	Clements			
	League of Minnesota Cities	250	12.14%	30
	Minnesota Association of Small Cities	127_	100.00%	127
	Total	377	N/A	157
City of	Cleveland			
	League of Minnesota Cities	581	12.14%	71
	Minnesota Association of Small Cities	229	100.00%	229
	Total	810	N/A	300
City of	Climax			
	League of Minnesota Cities	256	12.14%	31
City of	Clinton			
	League of Minnesota Cities	439	12.14%	53
	Minnesota Association of Small Cities	193	100.00%	193
~	Total	632	N/A	246
City of	Clontarf	2.50	10 1 10 /	2.0
<b>~</b>	League of Minnesota Cities	250_	12.14%	30
City of	Cloquet	6 620	10 1 10/	00.5
<b>~</b>	League of Minnesota Cities	6,630	12.14%	805
City of	Coates	2.50	10 1 10/	20
	League of Minnesota Cities	250	12.14%	30
	Minnesota Association of Small Cities	125	100.00%	125
C: C	Total	375_	N/A	155
City of	Cohasset	2.462	100.000/	2.462
	Coalition of Utility Cities	2,462	100.00%	2,462

Table 4
Total Lobbying Expenditures Paid With Association Dues
Listed by Entity

Entity	Association Name	Total Dues Paid	Proportion of Dues Used for Lobbying	Total Dues Used for Lobbying
City of	Cohasset (continued)			
•	League of Minnesota Cities	1,650	12.14%	200
	Total	4,112	N/A	2,662
City of	Cokato			
	League of Minnesota Cities	1,727	12.14%	210
	Minnesota Association of Small Cities	611	100.00%	611
	Total	2,338	N/A	821
City of	Cold Spring			
	League of Minnesota Cities	2,030	12.14%	246
	Minnesota Association of Small Cities	694	100.00%	694
	Total	2,724	N/A	940
City of	Coleraine	<del></del>		
	League of Minnesota Cities	792	12.14%	96
	Minnesota Association of Small Cities	312	100.00%	312
	Range Association of Municipalities & Schools	262	50.00%	131
	Total	1,366	N/A	539
City of	Cologne			
	League of Minnesota Cities	621	12.14%	75
	Minnesota Association of Small Cities	223	100.00%	223
	Total	844	N/A	298
City of	Columbia Heights			
•	League of Minnesota Cities	10,104	12.14%	1,227
	North Metro Mayors Association	9,209	14.60%	1,345
	Association of Metropolitan Municipalities	2,518	33.13%	834
	Total	21,831	N/A	3,406
City of	Comfrey	<u> </u>		
•	League of Minnesota Cities	367	12.14%	45
	Minnesota Association of Small Cities	171	100.00%	171
	Total	538	N/A	216
City of	Comstock			
•	League of Minnesota Cities	250	12.14%	30
City of	Conger			
	League of Minnesota Cities	250	12.14%	30
City of	Cook			
	League of Minnesota Cities	531	12.14%	64
	Range Association of Municipalities & Schools	205	50.00%	103
	Total	736	N/A	167
City of	Coon Rapids			
•	Association of Metropolitan Municipalities	9,948	33.13%	3,296
	League of Minnesota Cities	20,042	12.14%	2,433

Table 4
Total Lobbying Expenditures Paid With Association Dues
Listed by Entity

Entity	Association Name	Total Dues Paid	Proportion of Dues Used for Lobbying	Total Dues Used for Lobbying
C'4 C				
City of	Coon Rapids (continued)	22.207	14.600/	4 71 4
	North Metro Mayors Association	32,287	14.60%	4,714
C:4 of	Total	62,277	N/A	10,443
City of	Corcoran Laggue of Minnesota Cities	2 772	12 140/	150
City of	League of Minnesota Cities	3,773	12.14%	458
City of		250	12 140/	20
City of	League of Minnesota Cities	250	12.14%	30
City of	Cosmos Laggue of Minneseta Cities	481	12.14%	58
	League of Minnesota Cities Minnesota Association of Small Cities	205	12.14%	205
	Total	686	$\frac{100.0076}{\text{N/A}}$	263
City of	Cottage Grove			
City of	Association of Metropolitan Municipalities	6,598	33.13%	2,186
	League of Minnesota Cities	13,677	12.14%	1,660
	Total	$\frac{13,077}{20,275}$	$\frac{12.14\%}{\text{N/A}}$	3,846
City of	Cottonwood			
City of	League of Minnesota Cities	788	12.14%	96
	Minnesota Association of Small Cities	314	100.00%	314
	Total	1,102	N/A	410
City of	Courtland			
City of	Highway 14 Partnership	60	100.00%	60
	League of Minnesota Cities	397	12.14%	48
	Minnesota Association of Small Cities	177	100.00%	177
	Total	634	N/A	285
City of	Cromwell			
City of	League of Minnesota Cities	250	12.14%	30
	Minnesota Association of Small Cities	131	100.00%	131
	Total	381	N/A	161
City of	Crookston			
010, 01	Coalition of Greater Minnesota Cities	1,795	100.00%	1,795
	League of Minnesota Cities	5,092	12.14%	618
	Minnesota Environmental Science and Economic Review Board	281	21.00%	59
	Total	7,168		2,472
City of				
J	League of Minnesota Cities	1,499	12.14%	182
City of	Crosslake			
· <b>J</b>	League of Minnesota Cities	1,099	12.14%	133
	Minnesota Association of Small Cities	386	100.00%	386
	Total	1,485	N/A	519
		= -,		

Table 4
Total Lobbying Expenditures Paid With Association Dues
Listed by Entity

Entity Association Name	Total Dues Paid	Proportion of Dues Used for Lobbying	Total Dues Used for Lobbying
City of Cayotal			
City of Crystal	6,073	33.13%	2.012
Association of Metropolitan Municipalities League of Minnesota Cities	11,732	12.14%	2,012 1,424
North Metro Mayors Association	11,732	14.60%	1,732
Total	29,671	$\frac{14.0076}{\text{N/A}}$	5,168
City of Currie	29,071		
League of Minnesota Cities	272	12.14%	33
City of Cuyuna		12.14/0	
League of Minnesota Cities	250	12.14%	30
Minnesota Association of Small Cities	129	100.00%	129
Total	379	$\frac{100.0076}{\text{N/A}}$	159
City of Cyrus			
League of Minnesota Cities	301	12.14%	37
City of Dakota			
League of Minnesota Cities	321	12.14%	39
Minnesota Association of Small Cities	158	100.00%	158
Total	479	N/A	197
City of Dalton	=======================================		
League of Minnesota Cities	250	12.14%	30
Minnesota Association of Small Cities	135	100.00%	135
Total	385	N/A	165
City of Danube			
League of Minnesota Cities	452	12.14%	55
Minnesota Association of Small Cities	196	100.00%	196
Total	648	N/A	251
City of Danvers			
League of Minnesota Cities	250	12.14%	30
Minnesota Association of Small Cities	110	100.00%	110
Total	360	N/A	140
City of Darfur			
League of Minnesota Cities	250	12.14%	30
City of Darwin			
League of Minnesota Cities	250	12.14%	30_
City of Dassel	<del></del>		
League of Minnesota Cities	836	12.14%	101
Minnesota Association of Small Cities	329	100.00%	329
Total	1,165	N/A	430
City of Dawson			
League of Minnesota Cities	1,136	12.14%	138

Table 4
Total Lobbying Expenditures Paid With Association Dues
Listed by Entity

Entity Associa	ation Name	Total Dues Paid	Proportion of Dues Used for Lobbying	Total Dues Used for Lobbying
City of Dowson	(continued)			
City of Dawson	ota Association of Small Cities	422	100.00%	422
	otal Association of Sman Cities	1,558	$\frac{100.0076}{\text{N/A}}$	560
City of Dayton	otai			
•	of Minnesota Cities	3,473	12.14%	422
•	Metro Mayors Association	2,411	14.60%	352
	Total	5,884	N/A	774
City of Deepha				
-	ation of Metropolitan Municipalities	1,263	33.13%	418
	of Minnesota Cities	2,539	12.14%	308
	Total	$\frac{2,357}{3,802}$	$\frac{12.1470}{\text{N/A}}$	726
City of Deer Cr				
	of Minnesota Cities	289	12.14%	35
City of Deer Ri				
-	of Minnesota Cities	643	12.14%	78
•	ota Association of Small Cities	249	100.00%	249
	Total	892	N/A	327
City of Deerwo				
•	of Minnesota Cities	433	12.14%	53
City of Degraff				
•	of Minnesota Cities	250	12.14%	30
City of Dehli	or name of the case of			
•	ota Association of Small Cities	103	100.00%	103
City of Delano	0. 1 2000 4. W. O. 1 0 1 0 2 2 2 2 2 2 2 2 2 2 2 2 2 2 2 2			
•	of Minnesota Cities	2,321	12.14%	282
•	ota Association of Small Cities	755	100.00%	755
	otal	3,076	N/A	1,037
City of Delavan				
•	of Minnesota Cities	250	12.14%	30
City of Delhi				
•	of Minnesota Cities	250	12.14%	30
City of Dellwoo				
•	of Minnesota Cities	722	12.14%	88
City of Denhan				
•	of Minnesota Cities	250	12.14%	30
City of Denniso				
	of Minnesota Cities	250	12.14%	30
•	ota Association of Small Cities	119	100.00%	119
	otal	369	N/A	149

Table 4
Total Lobbying Expenditures Paid With Association Dues
Listed by Entity

Entity Association Name	Total Dues Paid	Proportion of Dues Used for Lobbying	Total Dues Used for Lobbying
		·	• 5
City of Dent			
League of Minnesota Cities	250	12.14%	30
City of Detroit Lakes			
Coalition of Greater Minnesota Cities	1,457	100.00%	1,457
Greater Minnesota TIF Group	870	100.00%	870
League of Minnesota Cities	4,676	12.14%	568
Minnesota Environmental Science and Economic Review Board	332	21.00%	70_
Total	7,335	N/A	2,965
City of Dexter			
League of Minnesota Cities	288	12.14%	35
Minnesota Association of Small Cities	148	100.00%	148
Total	436	N/A	183
City of Dilworth			
League of Minnesota Cities	2,081	12.14%	253
Minnesota Association of Small Cities	730	100.00%	730
Total	2,811	N/A	983
City of Dodge Center			
Highway 14 Partnership	60	100.00%	60
League of Minnesota Cities	1,498	12.14%	182
Minnesota Association of Small Cities	564	100.00%	564
Total	2,122	N/A	806
City of Donnelly			
League of Minnesota Cities	250	12.14%	30
City of Doran			
League of Minnesota Cities	250	12.14%	30
City of Dover			
League of Minnesota Cities	385	12.14%	47
City of Dovray			
League of Minnesota Cities	250	12.14%	30
City of Duluth			
League of Minnesota Cities	21,895	12.14%	2,658
City of Dumont			
League of Minnesota Cities	250	12.14%	30
City of Dundas			
League of Minnesota Cities	422	12.14%	51
Minnesota Association of Small Cities	181	100.00%_	181
Total	603	N/A	232
City of Dundee			
League of Minnesota Cities	250	12.14%	30

Table 4
Total Lobbying Expenditures Paid With Association Dues
Listed by Entity

Entity Association Name	Total Dues Paid	Proportion of Dues Used for Lobbying	Total Dues Used for Lobbying
City of Dundee (continued)			
Minnesota Association of Small Cities	110	100.00%	110
Total	360	N/A	140
City of Dunnell			
League of Minnesota Cities	250	12.14%	30
Minnesota Association of Small Cities	131	100.00%	131
Total	381	N/A	161
City of Eagan			
Association of Metropolitan Municipalities	9,832	33.13%	3,257
League of Minnesota Cities	19,897	12.14%	2,415
Municipal Legislative Commission	11,000	70.00%	7,700
Suburban Transit Association	9,500	75.00%	7,125
Total	50,229	N/A	20,497
City of Eagle Bend			
League of Minnesota Cities	437	12.14%	53
Minnesota Association of Small Cities	190	100.00%	190
Total	627	N/A	243
City of Eagle Lake			
League of Minnesota Cities	1,283	12.14%	156
Minnesota Association of Small Cities	451	100.00%	451
Total	1,734	N/A	607
City of East Bethel			
League of Minnesota Cities	6,124	12.14%	743
City of East Grand Forks			
Coalition of Greater Minnesota Cities	1,945	100.00%	1,945
League of Minnesota Cities	5,042	12.14%	612
Total	6,987	N/A	2,557
City of East Gull Lake			
League of Minnesota Cities	680	12.14%	83
Minnesota Association of Small Cities	253	100.00%	253
Total	933	N/A	336
City of Easton			
League of Minnesota Cities	250	12.14%	30
Minnesota Association of Small Cities	132	100.00%	132
Total	382	<u>N/A</u>	162
City of Echo			
League of Minnesota Cities	280	12.14%	34
Minnesota Association of Small Cities	147_	100.00%_	147_
Total	427	N/A	181

Table 4
Total Lobbying Expenditures Paid With Association Dues
Listed by Entity

Entity	Association Name	Total Dues Paid	Proportion of Dues Used for Lobbying	Total Dues Used for Lobbying
Zirity	And the state of t		Loodying	Lobbying
City of	Eden Prairie			
-	Association of Metropolitan Municipalities	9,223	33.13%	3,056
	League of Minnesota Cities	19,151	12.14%	2,325
	Municipal Legislative Commission	11,000	70.00%	7,700
	Suburban Transit Association	9,500	75.00%	7,125
	Total	48,874	N/A	20,206
City of	Eden Valley		·	
	League of Minnesota Cities	599	12.14%	73
	Minnesota Association of Small Cities	228	100.00%	228
	Total	827	N/A	301
City of	Edgerton			
	League of Minnesota Cities	830	12.14%	101
	Minnesota Association of Small Cities	326	100.00%	326
	Total	1,156	N/A	427
City of	Edina			
	Association of Metropolitan Municipalities	9,110	33.13%	3,018
	League of Minnesota Cities	18,321	12.14%	2,224
	Municipal Legislative Commission	11,000	70.00%	7,700
	Total	38,431	N/A	12,942
City of	Effie			
	League of Minnesota Cities	250	12.14%	30
	Minnesota Association of Small Cities	111	100.00%	111
	Total	361	N/A	141
City of	Eitzen			
	League of Minnesota Cities	250	12.14%	30
	Minnesota Association of Small Cities	136	100.00%	136
	Total	386	N/A	166
City of	Elba			
-	League of Minnesota Cities	250	12.14%	30
City of	Elbow Lake			
	League of Minnesota Cities	871	12.14%	106
City of	Elgin			
	League of Minnesota Cities	600	12.14%	73
	Minnesota Association of Small Cities	238	100.00%	238
	Total	838	N/A	311
City of	Elizabeth	<del></del>		
-	League of Minnesota Cities	250	12.14%	30
	Minnesota Association of Small Cities	121	100.00%	121
	Total	371	N/A	151

Table 4
Total Lobbying Expenditures Paid With Association Dues
Listed by Entity

Entity Association Name	Total Dues Paid	Proportion of Dues Used for Lobbying	Total Dues Used for Lobbying
City of Elk River	0.720	12 140/	1.060
League of Minnesota Cities	8,730	12.14%	1,060
City of Elko	200	12 140/	26
League of Minnesota Cities	300	12.14%	36
City of Elkton League of Minnesota Cities	250	12 140/	20
•	250	12.14%	30
City of Ellendale  League of Minnesota Cities	452	12.14%	55
City of Ellsworth	<u> </u>	12.14/0	
League of Minnesota Cities	457	12.14%	55
Minnesota Association of Small Cities	200	100.00%	200
Total	657	$\frac{100.0076}{\text{N/A}}$	255
City of Elmdale			
League of Minnesota Cities	250	12.14%	30
City of Elmore		12.14/0	
League of Minnesota Cities	541	12.14%	66
City of Elrosa		12.1470	
League of Minnesota Cities	250	12.14%	30
City of Ely		12.14/0	
League of Minnesota Cities	2,656	12.14%	322
Range Association of Municipalities & Schools	330	50.00%	165
Total	2,986	$\frac{30.00\%}{\text{N/A}}$	487
City of Elysian			
League of Minnesota Cities	400	12.14%	49
City of Emily		12.1470	49
League of Minnesota Cities	600	12.14%	73
Minnesota Association of Small Cities	227	100.00%	227
Total			-
City of Emmons	<u>827</u>	N/A	300
League of Minnesota Cities	271	12.14%	45
· ·	<u>371</u>	12.1470	=======================================
City of Erhard	250	12.14%	30
League of Minnesota Cities  Minnesota Association of Small Cities			
	124	100.00%	124
Total	374	N/A	154
City of Erskine	264	12 140/	4.4
League of Minnesota Cities  Minnesota Aggaziation of Small Cities	364	12.14%	44 171
Minnesota Association of Small Cities	171	100.00%	<u>171</u>
Total	535	N/A	215
City of Evan League of Minnesota Cities	250	12.14%	30

Table 4
Total Lobbying Expenditures Paid With Association Dues
Listed by Entity

Entity Association Name	Total Dues Paid	Proportion of Dues Used for Lobbying	Total Dues Used for Lobbying
City of Evan (continued)			
Minnesota Association of Small Cities	106	100.00%	106
Total	356	N/A	136
City of Evansville			
League of Minnesota Cities	463	12.14%	56
Minnesota Association of Small Cities	198	100.00%	198
Total	661	N/A	254
City of Eveleth			
League of Minnesota Cities	2,709	12.14%	329
Range Association of Municipalities & Schools	330	50.00%	165
Total	3,039	N/A	494
City of Excelsior			
Association of Metropolitan Municipalities	823	33.13%	273
League of Minnesota Cities	1,640	12.14%	199
Total	2,463	N/A	472
City of Eyota			
League of Minnesota Cities	1,152	12.14%	140
City of Fairfax			
League of Minnesota Cities	961	12.14%	117
Minnesota Association of Small Cities	329	100.00%	329
Total	1,290	N/A	446
City of Fairmont			
Coalition of Greater Minnesota Cities	2,097	100.00%	2,097
League of Minnesota Cities	6,705	12.14%	814
Minnesota Environmental Science and Economic Review Board	467	21.00%	98
Total	9,269	N/A	3,009
City of Falcon Heights			
Association of Metropolitan Municipalities	1,796	33.13%	595
League of Minnesota Cities	3,604	12.14%	438
Total	5,400	N/A	1,033
City of Falwell	100	100.000/	100
Minnesota Association of Small Cities	102	100.00%	102
City of Faribault	4.226	100.000/	4.226
Coalition of Greater Minnesota Cities	4,236	100.00%	4,236
Greater Minnesota TIF Group	939	100.00%	939
League of Minnesota Cities	10,325	12.14%	1,253
Minnesota Environmental Science and Economic Review Board	640	21.00%	134
Total  City of Formington	16,140	N/A	6,562
City of Farmington League of Minnesota Cities	6,358	12.14%	772

Table 4
Total Lobbying Expenditures Paid With Association Dues
Listed by Entity

Entity Association Name	Total Dues Paid	Proportion of Dues Used for Lobbying	Total Dues Used for Lobbying
City of Farwell			
League of Minnesota Cities	250	12.14%	30
City of Federal Dam		12.14/0	
League of Minnesota Cities	250	12.14%	30
City of Felton			
League of Minnesota Cities	250	12.14%	30
Minnesota Association of Small Cities	129	100.00%	129
Total	379	N/A	159
City of Fergus Falls			
Coalition of Greater Minnesota Cities	2,505	100.00%	2,505
Greater Minnesota TIF Group	704	100.00%	704
League of Minnesota Cities	7,583	12.14%	921
Minnesota Environmental Science and Economic Review Board	468	21.00%	98
Total	11,260	N/A	4,228
City of Fertile			
League of Minnesota Cities	653	12.14%	79
Minnesota Association of Small Cities	253	100.00%	253
Total	906	N/A	332
City of Fifty Lakes			
League of Minnesota Cities	359	12.14%	44_
City of Finlayson			
League of Minnesota Cities	252	12.14%	31_
City of Fisher			
League of Minnesota Cities	355	12.14%	43
Minnesota Association of Small Cities	168	100.00%	168
Total	523	N/A	211
City of Flensburg			
League of Minnesota Cities	250	12.14%	30
City of Floodwood			
League of Minnesota Cities	464	12.14%	56
Minnesota Association of Small Cities	197	100.00%	197
Total	661	N/A	253
City of Foley			
League of Minnesota Cities	1,500	12.14%	182
Minnesota Association of Small Cities	548	100.00%	548
Total	2,048	N/A	730
City of Forada			
League of Minnesota Cities	250	12.14%	30
City of Forest Lake			
League of Minnesota Cities	4,373	12.14%	531

Table 4
Total Lobbying Expenditures Paid With Association Dues
Listed by Entity

Entity Association Name	Total Dues Paid	Proportion of Dues Used for Lobbying	Total Dues Used for Lobbying
City of Foreston			
League of Minnesota Cities	334	12.14%	41
City of Fort Ripley			
League of Minnesota Cities	250	12.14%	30
City of Fosston			
League of Minnesota Cities	1,081	12.14%	131
Minnesota Association of Small Cities	406	100.00%	406
Total	1,487	N/A	537
City of Fountain			
League of Minnesota Cities	300	12.14%	36_
City of Foxhome			
League of Minnesota Cities	250	12.14%	30
Minnesota Association of Small Cities	120	100.00%	120
Total	370	N/A	150
City of Franklin			
League of Minnesota Cities	418	12.14%	51
Minnesota Association of Small Cities	187	100.00%	187
Total	605	N/A	238_
City of Frazee			
League of Minnesota Cities	901	12.14%	109
City of Freeborn			
League of Minnesota Cities	281	12.14%	34
City of Freeport			
League of Minnesota Cities	461	12.14%	56
City of Fridley			
Association of Metropolitan Municipalities	6,722	33.13%	2,227
League of Minnesota Cities	13,116	12.14%	1,592
Total	19,838	N/A	3,819
City of Frost			
League of Minnesota Cities	250	12.14%	30
Minnesota Association of Small Cities	136	100.00%	136
Total	386	N/A	166
City of Fulda	222	10 1 10 /	110
League of Minnesota Cities	920	12.14%	112
Minnesota Association of Small Cities	354	100.00%	354
Total	1,274	N/A	466
City of Garfield	266	10 1407	22
League of Minnesota Cities	266	12.14%	32
City of Garrison	250	10 1407	20
League of Minnesota Cities	250	12.14%	30

Table 4
Total Lobbying Expenditures Paid With Association Dues
Listed by Entity

Entity Association Name	Total Dues Paid	Proportion of Dues Used for Lobbying	Total Dues Used for Lobbying
City of Comison (continued)			
City of Garrison (continued)  Minnesota Association of Small Cities	116	100.00%	116
Total	366	$\frac{100.0076}{\text{N/A}}$	146
City of Garvin			
League of Minnesota Cities	250	12.14%	30
City of Gary			
League of Minnesota Cities	250	12.14%	30
City of Gaylord			
League of Minnesota Cities	1,467	12.14%	178
Minnesota Association of Small Cities	545	100.00%	545
Total	2,012	N/A	723
City of Gem Lake			
League of Minnesota Cities	389	12.14%	47
City of Geneva		=======================================	
League of Minnesota Cities	383	12.14%	46
City of Genola			
League of Minnesota Cities	250	12.14%	30
City of Ghent			
League of Minnesota Cities	295	12.14%	36
Minnesota Association of Small Cities	150	100.00%	150
Total	445	N/A	186
City of Gibbon			
League of Minnesota Cities	580	12.14%	70
City of Gilbert			
League of Minnesota Cities	1,337	12.14%	162
Minnesota Association of Small Cities	502	100.00%	502
Range Association of Municipalities & Schools	330	50.00%	165
Total	2,169	N/A	829
City of Gilman			
League of Minnesota Cities	250	12.14%_	30_
City of Glencoe			
Coalition of Greater Minnesota Cities	796	100.00%	796
League of Minnesota Cities	3,561	12.14%	432
Total	4,357	N/A	1,228
City of Glenville			
League of Minnesota Cities	606	12.14%	74
City of Glenwood			
League of Minnesota Cities	1,843	12.14%	224
City of Glyndon			
League of Minnesota Cities	709	12.14%	86

Table 4
Total Lobbying Expenditures Paid With Association Dues
Listed by Entity

Entity Association Name	Total Dues Paid	Proportion of Dues Used for Lobbying	Total Dues Used for Lobbying
City of Glyndon (continued)			
Minnesota Association of Small Cities	265	100.00%	265
Total	974	N/A	351
City of Golden Valley			
Association of Metropolitan Municipalities	5,689	33.13%	1,885
League of Minnesota Cities	10,984	12.14%	1,333
Total	16,673		3,218
City of Gonvick			
League of Minnesota Cities	279	12.14%	34
Minnesota Association of Small Cities	146	100.00%	146
Total	425	N/A	180
City of Good Thunder			
League of Minnesota Cities	476	12.14%	58
City of Goodhue		=======================================	
League of Minnesota Cities	545	12.14%	66
City of Goodridge			
League of Minnesota Cities	250	12.14%	30
City of Goodview		=======================================	
Coalition of Greater Minnesota Cities	727	100.00%	727
League of Minnesota Cities	2,326	12.14%	282
Total	3,053	N/A	1,009
City of Graceville			
League of Minnesota Cities	516	12.14%	63
Minnesota Association of Small Cities	215	100.00%	215
Total	731	N/A	278
City of Granada			
League of Minnesota Cities	332	12.14%	40
City of Grand Marais			
League of Minnesota Cities	903	12.14%	110
Range Association of Municipalities & Schools	262	50.00%	131
Total	1,165	N/A	241
City of Grand Meadow	<del></del>		
League of Minnesota Cities	739	12.14%	90
Minnesota Association of Small Cities	277	100.00%	277
Total	1,016	N/A	367
City of Grand Rapids	<del></del>		
Coalition of Greater Minnesota Cities	1,409	100.00%	1,409
League of Minnesota Cities	5,286	12.14%	642
Range Association of Municipalities & Schools	406	50.00%	203
Total	7,101	N/A	2,254

Table 4
Total Lobbying Expenditures Paid With Association Dues
Listed by Entity

Entity Association Name	Total Dues Paid	Proportion of Dues Used for Lobbying	Total Dues Used for Lobbying
City of Granite Falls			
Coalition of Greater Minnesota Cities	693	100.00%	693
Coalition of Utility Cities	276	100.00%	276
League of Minnesota Cities	2,136	12.14%	259
Total	$\frac{2,130}{3,105}$	$\frac{12.1470}{\text{N/A}}$	1,228
City of Grant			
League of Minnesota Cities	2,851	12.14%	346
Minnesota Association of Small Cities	935	100.00%	935
Total	3,786	N/A	1,281
City of Grasston			1,201
League of Minnesota Cities	250	12.14%	30
City of Green Isle			
League of Minnesota Cities	280	12.14%	34
Minnesota Association of Small Cities	156	100.00%	156
Total	436	N/A	190
City of Greenbush			
League of Minnesota Cities	633	12.14%	77
City of Greenfield			
League of Minnesota Cities	1,295	12.14%	157
Minnesota Association of Small Cities	426	100.00%	426
Total	1,721	N/A	583
City of Greenwald			
League of Minnesota Cities	250	12.14%	30
City of Greenwood			
League of Minnesota Cities	553	12.14%	67
City of Grey Eagle			
League of Minnesota Cities	323	12.14%	39
Minnesota Association of Small Cities	158	100.00%	158
Total	481	N/A	197
City of Grove City			
League of Minnesota Cities	481	12.14%	58
Minnesota Association of Small Cities	202	100.00%	202
Total	683	N/A	260
City of Grygla	<del></del>		
League of Minnesota Cities	250	12.14%	30
Minnesota Association of Small Cities	135	100.00%	135
Total	385	N/A	165
City of Gully			
League of Minnesota Cities	250	12.14%	30

Table 4
Total Lobbying Expenditures Paid With Association Dues
Listed by Entity

Entity Association Name	Total Dues Paid	Proportion of Dues Used for Lobbying	Total Dues Used for Lobbying
City of Hackensack			
League of Minnesota Cities	255	12.14%	31
City of Hadley			
Minnesota Association of Small Cities	114	100.00%	114
City of Hakoh			
League of Minnesota Cities	551	12.14%	67
City of Hallock			
League of Minnesota Cities	921	12.14%	112
City of Halstad			
League of Minnesota Cities	483	12.14%	59
City of Ham Lake			
League of Minnesota Cities	7,033	12.14%	854
City of Hamburg			
League of Minnesota Cities	436	12.14%	53
City of Hammond			
League of Minnesota Cities	250	12.14%	30
Minnesota Association of Small Cities	136	100.00%	136
Total	386	N/A	166
City of Hampton			
League of Minnesota Cities	383	12.14%	46_
City of Hancock			
League of Minnesota Cities	563	12.14%	68_
City of Hanley Falls			
League of Minnesota Cities	250	12.14%	30_
City of Hanover			
League of Minnesota Cities	929	12.14%	113
Minnesota Association of Small Cities	345	100.00%	345
Total	1,274	N/A	458
City of Hanska			
League of Minnesota Cities	377	12.14%	46
Minnesota Association of Small Cities	174	100.00%	174_
Total	551	N/A	220_
City of Hardwick			
League of Minnesota Cities	250	12.14%	30
City of Harmony			
League of Minnesota Cities	818	12.14%	99
City of Harris			
League of Minnesota Cities	799	12.14%	97
Minnesota Association of Small Cities	277	100.00%	277
Total	1,076	N/A	374

Table 4
Total Lobbying Expenditures Paid With Association Dues
Listed by Entity

Entity Association Name	Total Dues Paid	Proportion of Dues Used for Lobbying	Total Dues Used for Lobbying
City of Hartland			
League of Minnesota Cities	283	12.14%	34
City of Hastings		12.14/0	
Association of Metropolitan Municipalities	4,630	33.13%	1,534
League of Minnesota Cities	9,610	12.14%	1,167
Total	14,240	N/A	2,701
City of Hatfield			
League of Minnesota Cities	250	12.14%	30
City of Hawley			
League of Minnesota Cities	1,240	12.14%	151
Minnesota Association of Small Cities	444	100.00%	444
Total	1,684	N/A	595
City of Hayfield			
League of Minnesota Cities	956	12.14%	116
Minnesota Association of Small Cities	362	100.00%	362
Total	1,318	N/A	478
City of Hayward			
League of Minnesota Cities	250	12.14%	30
Minnesota Association of Small Cities	135	100.00%	135
Total	385	N/A	165
City of Hazel Run			
League of Minnesota Cities	250	12.14%	30
City of Hector			
League of Minnesota Cities	844	12.14%	102
Minnesota Association of Small Cities	331	100.00%	331
Total	1,175	N/A	433
City of Heidelberg			
League of Minnesota Cities	250	12.14%	30_
City of Henderson			
League of Minnesota Cities	655	12.14%	80_
City of Hendricks			
League of Minnesota Cities	538_	12.14%	65
City of Hendrum			
League of Minnesota Cities	283	12.14%	34
Minnesota Association of Small Cities	147	100.00%	147
Total	430	N/A	181
City of Henning			
League of Minnesota Cities	609	12.14%	74_
City of Henriette			
League of Minnesota Cities	250	12.14%	30

Table 4
Total Lobbying Expenditures Paid With Association Dues
Listed by Entity

Entity Association Name	Total Dues Paid	Proportion of Dues Used for Lobbying	Total Dues Used for Lobbying
City of Herman			
League of Minnesota Cities	400	12.14%	49
City of Hermantown			
Coalition of Greater Minnesota Cities	1,043	100.00%	1,043
League of Minnesota Cities	4,591	12.14%	557
Total	5,634	N/A	1,600
City of Heron Lake			
League of Minnesota Cities	590	12.14%	72
City of Hewitt			
League of Minnesota Cities	258	12.14%	31
City of Hibbing			
League of Minnesota Cities	9,654	12.14%	1,172
Range Association of Municipalities & Schools	551	50.00%	276
Total	10,205	N/A	1,448
City of Hill City			
League of Minnesota Cities	430	12.14%	52
Minnesota Association of Small Cities	189	100.00%_	189
Total	619	N/A	241
City of Hills			
League of Minnesota Cities	494	12.14%	60
City of Hilltop			
League of Minnesota Cities	600	12.14%	73
Minnesota Association of Small Cities	237	100.00%	237
Total	837	N/A	310
City of Hinckley			
League of Minnesota Cities	856	12.14%	104
Minnesota Association of Small Cities	331	100.00%	331
Total	1,187	N/A	435
City of Hitterdal			
League of Minnesota Cities	250	12.14%	30
City of Hoffman	<b>-</b> 00		
League of Minnesota Cities	508	12.14%	62
Minnesota Association of Small Cities	211	100.00%	211
Total	719	N/A	273
City of Hokah		400000	
Minnesota Association of Small Cities	224	100.00%	224
City of Holdingford	<b>#</b> 00	10 1 10 1	
League of Minnesota Cities	509	12.14%	62
City of Holland	250	10 1 10 /	2.0
League of Minnesota Cities	250	12.14%	30

Table 4
Total Lobbying Expenditures Paid With Association Dues
Listed by Entity

Entity Association Name	Total Dues Paid	Proportion of Dues Used for Lobbying	Total Dues Used for Lobbying
City of Hollandale			
League of Minnesota Cities	269	12.14%	33
City of Holloway			
League of Minnesota Cities	250	12.14%	30
City of Hopkins			
Association of Metropolitan Municipalities	4,572	33.13%	1,515
League of Minnesota Cities	9,270	12.14%	1,125
Total	13,842	N/A	2,640
City of Houston			
League of Minnesota Cities	748	12.14%	91
Minnesota Association of Small Cities	307	100.00%	307
Total	1,055	N/A	398
City of Howard Lake			
League of Minnesota Cities	1,244	12.14%	151
Minnesota Association of Small Cities	423	100.00%	423
Total	1,667	N/A	574
City of Hoyt Lakes			
Coalition of Utility Cities	398	100.00%	398
League of Minnesota Cities	1,600	12.14%	194
Minnesota Association of Small Cities	602	100.00%	602
Range Association of Municipalities & Schools	330	50.00%	165
Total	2,930	N/A	1,359
City of Hugo			
League of Minnesota Cities	3,865	12.14%	469
City of Humboldt			
League of Minnesota Cities	250	12.14%	30
Minnesota Association of Small Cities	103	100.00%	103
Total	353	N/A	133
City of Hutchinson			
League of Minnesota Cities	7,475	12.14%	907
City of Ihlen			
League of Minnesota Cities	250	12.14%	30
Minnesota Association of Small Cities	108	100.00%	108
Total	358	N/A	138
City of Independence			
Association of Metropolitan Municipalities	1,066	33.13%	353
League of Minnesota Cities	2,224	12.14%	270
Total	3,290	N/A	623
City of International Falls			
Coalition of Greater Minnesota Cities	1,553	100.00%	1,553

Table 4
Total Lobbying Expenditures Paid With Association Dues
Listed by Entity

Entity Association Name	Total Dues Paid	Proportion of Dues Used for Lobbying	Total Dues Used for Lobbying
City of International Falls (continued)			
Greater Minnesota TIF Group	870	100.00%	870
League of Minnesota Cities	4,858	12.14%	590
Total	7,281	N/A	3,013
City of Inver Grove Heights			
Association of Metropolitan Municipalities	6,313	33.13%	2,091
League of Minnesota Cities	13,263	12.14%	1,610
Total	19,576	N/A	3,701
City of Iron Junction			
League of Minnesota Cities	250	12.14%	30
City of Ironton			
League of Minnesota Cities	460	12.14%	56
Minnesota Association of Small Cities	197	100.00%	197
Total	657	N/A	253
City of Isanti			
League of Minnesota Cities	1,457	12.14%	177
City of Isle	= 1,137		
League of Minnesota Cities	516	12.14%	63
City of Ivanhoe			
League of Minnesota Cities	564	12.14%	68
City of Jackson		=======================================	
League of Minnesota Cities	2,425	12.14%	294
City of Janesville			
Highway 14 Partnership	60	100.00%	60
League of Minnesota Cities	1,444	12.14%	175
Total	1,504		235
City of Jasper			
League of Minnesota Cities	481	12.14%	58
Minnesota Association of Small Cities	201	100.00%	201
Total	682	N/A	259
City of Jeffers			
League of Minnesota Cities	377	12.14%	46
Minnesota Association of Small Cities	175	100.00%	175
Total	552	N/A	221
City of Jenkins			
League of Minnesota Cities	306	12.14%	37_
City of Jordan			
League of Minnesota Cities	2,309	12.14%	280
City of Kandiyohi			
League of Minnesota Cities	435	12.14%	53

Table 4
Total Lobbying Expenditures Paid With Association Dues
Listed by Entity

Entity Association Name	Total Dues Paid	Proportion of Dues Used for Lobbying	Total Dues Used for Lobbying
City of Waylatad			
City of Karlstad  League of Minnesota Cities	665	12.14%	81
City of Kasota		12.1470	
League of Minnesota Cities	541	12.14%	66
City of Kasson		12.14/0	
Highway 14 Partnership	60	100.00%	60
League of Minnesota Cities	2,917	12.14%	354
Total	$\frac{2,917}{2,977}$	N/A	414
City of Keewatin			
League of Minnesota Cities	815	12.14%	99
Range Association of Municipalities & Schools	330	50.00%	165
Total	1,145	N/A	264
City of Kelliher			
League of Minnesota Cities	332	12.14%	40
Minnesota Association of Small Cities	160	100.00%	160
Total	492	N/A	200
City of Kellogg			
League of Minnesota Cities	379	12.14%	46
Minnesota Association of Small Cities	172	100.00%	172
Total	551	N/A	218
City of Kennedy			
League of Minnesota Cities	295	12.14%	36
Minnesota Association of Small Cities	151	100.00%	151
Total	446	N/A	187
City of Kensington			
League of Minnesota Cities	277	12.14%	34
City of Kent			
League of Minnesota Cities	250	12.14%	30
City of Kenyon			
League of Minnesota Cities	1,139	12.14%	138
City of Kerkhoven			
League of Minnesota Cities	576	12.14%	70
City of Kerrick			
League of Minnesota Cities	250	12.14%	30_
City of Kettle River			
League of Minnesota Cities	250	12.14%	30
Minnesota Association of Small Cities	127	100.00%	127
Total	377	N/A	157
City of Kiester			
League of Minnesota Cities	477	12.14%	58_

Table 4
Total Lobbying Expenditures Paid With Association Dues
Listed by Entity

Entity Association Name	Total Dues Paid	Proportion of Dues Used for Lobbying	Total Dues Used for Lobbying
City of Williams			
City of Kilkenny League of Minnesota Cities	250	12.14%	20
City of Kimball		12.14/0	30
League of Minnesota Cities	539	12.14%	65
City of Kinney		12.14/0	
League of Minnesota Cities	250	12.14%	30
Minnesota Association of Small Cities	137	100.00%	137
Range Association of Municipalities & Schools	205	50.00%	103
Total	592	N/A	270
City of La Crescent			
Coalition of Greater Minnesota Cities	718	100.00%	718
League of Minnesota Cities	3,218	12.14%	391
Total	3,936	N/A	1,109
City of La Prairie			
League of Minnesota Cities	432	12.14%	52
Minnesota Association of Small Cities	182	100.00%	182
Range Association of Municipalities & Schools	205	50.00%	103
Total	819	N/A	337
City of Lafayette			
League of Minnesota Cities	404	12.14%	49
City of Lake Benton			
League of Minnesota Cities	527	12.14%	64
City of Lake Bronson			
League of Minnesota Cities	256	12.14%	31
Minnesota Association of Small Cities	140	100.00%	140
Total	396	N/A	171
City of Lake City			<u> </u>
Coalition of Greater Minnesota Cities	942	100.00%	942
League of Minnesota Cities	3,132	12.14%	380
Total	4,074	N/A	1,322
City of Lake Crystal			
League of Minnesota Cities	1,527	12.14%	185
Minnesota Association of Small Cities	571	100.00%	571
Total	2,098	N/A	756
City of Lake Elmo			
League of Minnesota Cities	4,203	12.14%	510
City of Lake Henry			
League of Minnesota Cities	250	12.14%	30
Minnesota Association of Small Cities	107	100.00%	107
Total	357	N/A	137

Table 4
Total Lobbying Expenditures Paid With Association Dues
Listed by Entity

Entity Association Name	Total Dues Paid	Proportion of Dues Used for Lobbying	Total Dues Used for Lobbying
		<u>, , , , , , , , , , , , , , , , , , , </u>	
City of Lake Lillian			
League of Minnesota Cities	250_	12.14%	30
City of Lake Park			
League of Minnesota Cities	551	12.14%_	67_
City of Lake Shore			
League of Minnesota Cities	673	12.14%	82
Minnesota Association of Small Cities	247	100.00%	247
Total	920	N/A	329
City of Lake St. Croix Beach			
League of Minnesota Cities	849	12.14%	103
City of Lake Wilson			
League of Minnesota Cities	289	12.14%	35
Minnesota Association of Small Cities	151	100.00%	151
Total	440	N/A	186
City of Lakefield	- <del></del> -		
League of Minnesota Cities	1,204	12.14%	146
Minnesota Association of Small Cities	434	100.00%	434
Total	1,638	N/A	580
City of Lakeland			
League of Minnesota Cities	1,453	12.14%	176
City of Lakeland Shore			
League of Minnesota Cities	328	12.14%	40
City of Lakeville			
Association of Metropolitan Municipalities	7,571	33.13%	2,508
League of Minnesota Cities	15,879	12.14%	1,928
Municipal Legislative Commission	9,326	70.00%	6,528
Total	32,776	N/A	10,964
City of Lamberton			
League of Minnesota Cities	721	12.14%	88
City of Lancaster			
League of Minnesota Cities	310	12.14%	38
City of Landfall			
League of Minnesota Cities	505_	12.14%	61_
City of Lanesboro			
League of Minnesota Cities	649	12.14%	79
City of Laporte			
League of Minnesota Cities	250_	12.14%	30
City of La Salle			
League of Minnesota Cities	250_	12.14%	30

Table 4
Total Lobbying Expenditures Paid With Association Dues
Listed by Entity

Entity Association Name	Total Dues Paid	Proportion of Dues Used for Lobbying	Total Dues Used for Lobbying
City of Lostman			
City of Lastrup  League of Minnesota Cities	250	12.14%	30
City of Lauderdale		12.14/0	
League of Minnesota Cities	1,891	12.14%	230
City of Le Center		12.14/0	
League of Minnesota Cities	1,490	12.14%	181
Minnesota Association of Small Cities	561	100.00%	561
Total	2,051	$\frac{100.0076}{\text{N/A}}$	742
City of Le Sueur			
Coalition of Greater Minnesota Cities	824	100.00%	824
League of Minnesota Cities	2,641	12.14%	321
Minnesota Environmental Science and Economic Review Board	139	21.00%	29
Total	3,604	$\frac{21.0076}{\text{N/A}}$	1,174
City of Le Sueur EDA			
Greater Minnesota TIF Group	435	100.00%	435
City of Lengby	======		
League of Minnesota Cities	250	12.14%	30_
City of Leonard			
League of Minnesota Cities	250	12.14%	30
City of Leonidas			
League of Minnesota Cities	250	12.14%	30
Minnesota Association of Small Cities	108	100.00%	108
Total	358	N/A	138
City of Leroy			
League of Minnesota Cities	700	12.14%	85
City of Lester Prairie			
League of Minnesota Cities	910	12.14%	110
City of Lewiston			
League of Minnesota Cities	1,070	12.14%	130
Minnesota Association of Small Cities	381	100.00%	381
Total	1,451	N/A	511
City of Lewisville	=======================================		
League of Minnesota Cities	283	12.14%	34
City of Lexington			
League of Minnesota Cities	1,594	12.14%	194
City of Lilydale	=======================================		
League of Minnesota Cities	483	12.14%	59
City of Lindstrom			
League of Minnesota Cities	1,983	12.14%	241

Table 4
Total Lobbying Expenditures Paid With Association Dues
Listed by Entity

Entity Association Name	Total Dues Paid	Proportion of Dues Used for Lobbying	Total Dues Used for Lobbying
City of Lino Lakes	0.426	12 140/	1.022
League of Minnesota Cities  City of Lismore	8,426	12.14%	1,023
League of Minnesota Cities	250	12.14%	30
Minnesota Association of Small Cities	138	100.00%	138
Total	388	N/A	168
City of Litchfield			
Coalition of Greater Minnesota Cities	1,237	100.00%	1,237
Greater Minnesota TIF Group	870	100.00%	870
League of Minnesota Cities	4,086	12.14%	496
Total	6,193		2,603
City of Little Canada			
League of Minnesota Cities	5,898	12.14%	716
City of Little Falls			
Coalition of Greater Minnesota Cities	1,509	100.00%	1,509
League of Minnesota Cities	4,834	12.14%	587
Minnesota Environmental Science and Economic Review Board	238	21.00%	50
Total	6,581	N/A	2,146
City of Littlefork			
League of Minnesota Cities	667	12.14%	81
City of Long Beach			
League of Minnesota Cities	250	12.14%	30
City of Long Lake			
Association of Metropolitan Municipalities	679	33.13%	225
League of Minnesota Cities	1,353	12.14%	164
Total	2,032	N/A	389
City of Long Prairie			
League of Minnesota Cities	1,966	12.14%	239
City of Longville			
League of Minnesota Cities	250	12.14%	30
City of Lonsdale			
League of Minnesota Cities	1,021	12.14%	124
City of Loretto			
League of Minnesota Cities	434	12.14%	53
City of Lowry			
League of Minnesota Cities	250	12.14%	30
Minnesota Association of Small Cities	134	100.00%	134
Total	384	N/A	164
City of Lucan			
League of Minnesota Cities	250	12.14%	30

Table 4
Total Lobbying Expenditures Paid With Association Dues
Listed by Entity

Entity	Association Name	Total Dues Paid	Proportion of Dues Used for Lobbying	Total Dues Used for Lobbying
City of	Lucan (continued)			
0.10, 0.1	Minnesota Association of Small Cities	134	100.00%	134
	Total	384	N/A	164
City of	Luverne			
	Coalition of Greater Minnesota Cities	1,345	100.00%	1,345
	Greater Minnesota TIF Group	235	100.00%	235
	League of Minnesota Cities	3,105	12.14%	377
	Total	4,685	N/A	1,957
City of	Lyle			
	League of Minnesota Cities	422	12.14%	51
	Minnesota Association of Small Cities	186_	100.00%	186
	Total	608	N/A	237
City of	Lynd			
	League of Minnesota Cities	287_	12.14%	35
City of	Mabel			
	League of Minnesota Cities	580	12.14%	70
	Minnesota Association of Small Cities	231_	100.00%	231
	Total	811	N/A	301
City of	Madelia			
	League of Minnesota Cities	1,563_	12.14%	190
City of	Madison			
	League of Minnesota Cities	1,349	12.14%	164
	Minnesota Association of Small Cities	481	100.00%	481
	Total	1,830	N/A	645
City of	Madison Lake			
	League of Minnesota Cities	576	12.14%	70
	Minnesota Association of Small Cities	228	100.00%	228
	Total	804	N/A	298
City of	Magnolia			
	League of Minnesota Cities	250	12.14%	30
	Minnesota Association of Small Cities	120	100.00%	120
	Total	370	N/A	150
City of	Mahnomen			
	League of Minnesota Cities	880	12.14%	107
	Minnesota Association of Small Cities	345	100.00%	345
	Total	1,225	N/A	452
City of	Mahtomedi			
	League of Minnesota Cities	4,630	12.14%	562
City of	Manchester			
	League of Minnesota Cities	250	12.14%	30

Table 4
Total Lobbying Expenditures Paid With Association Dues
Listed by Entity

Entity Association Name	Total Dues Paid	Proportion of Dues Used for Lobbying	Total Dues Used for Lobbying
City of Manhattan Basah			
City of Manhattan Beach League of Minnesota Cities	250	12.14%	30
City of Mankato		12.1470	
Coalition of Greater Minnesota Cities	6,939	100.00%	6,939
Coalition of Utility Cities	466	100.00%	466
Greater Minnesota TIF Group	939	100.00%	939
Highway 14 Partnership	800	100.00%	800
League of Minnesota Cities	14,077	12.14%	
			1,709
Minnesota Environmental Science and Economic Review Boa		21.00%	11.006
Total	24,376	N/A	11,096
City of Mantorville	751	12 140/	0.1
League of Minnesota Cities  Minnesota Association of Small Cities	751 276	12.14% 100.00%	91 276
Total			276
	1,027	N/A	<u>367</u>
City of Maple Grove	0.026	22 120/	2.024
Association of Metropolitan Municipalities	8,826	33.13%	2,924
League of Minnesota Cities	18,301	12.14%	2,222
North Metro Mayors Association	18,922	14.60%	2,763
Total	46,049	N/A	7,909
City of Maple Lake	4 00=	10 1 10 /	100
League of Minnesota Cities	1,097	12.14%	133
Minnesota Association of Small Cities	388	100.00%	388
Total	1,485	N/A	521
City of Maple Plain			4.00
League of Minnesota Cities	1,557	12.14%	189
City of Mapleton			
League of Minnesota Cities	1,117	12.14%	136
City of Mapleview			• •
League of Minnesota Cities	250	12.14%	30
City of Maplewood			
Association of Metropolitan Municipalities	7,293	33.13%	2,416
League of Minnesota Cities	14,998	12.14%	1,821
Municipal Legislative Commission	8,693	70.00%_	6,085
Total	30,984	N/A	10,322
City of Marble			
League of Minnesota Cities	494	12.14%	60
Minnesota Association of Small Cities	209	100.00%	209
Range Association of Municipalities & Schools	205	50.00%	103
Total	908	N/A	372

Table 4
Total Lobbying Expenditures Paid With Association Dues
Listed by Entity

Entity Association Name	Total Dues Paid	Proportion of Dues Used for Lobbying	Total Dues Used for Lobbying
City of Marietta			
League of Minnesota Cities	250	12.14%	30
Minnesota Association of Small Cities	128	100.00%	128
Total	378	N/A	158
City of Marine On St. Croix			
League of Minnesota Cities	555	12.14%	67
Minnesota Association of Small Cities	207	100.00%	207
Total	762	N/A	274
City of Marshall			
Coalition of Greater Minnesota Cities	2,302	100.00%	2,302
League of Minnesota Cities	7,336	12.14%	891
Total	9,638	N/A	3,193
City of Matomedi			
Association of Metropolitan Municipalities	2,196	33.13%	728
City of Mayer			
League of Minnesota Cities	437	12.14%	53
Minnesota Association of Small Cities	190	100.00%	190_
Total	627	N/A	243
City of Maynard			
League of Minnesota Cities	370	12.14%	45
City of Mazeppa			
League of Minnesota Cities	590	12.14%	72
City of McGrath			
League of Minnesota Cities	250	12.14%	30
City of McGregor			
League of Minnesota Cities	331	12.14%	40
Minnesota Association of Small Cities	162	100.00%	162
Total	493	N/A	202
City of McIntosh	501	10 140/	62
League of Minnesota Cities	521	12.14%	63
Minnesota Association of Small Cities	216	100.00%	216
Total	737	N/A	279_
City of McKinley	250	12 140/	20
League of Minnesota Cities	250	12.14%	30
Range Association of Municipalities & Schools	205	50.00%	103
Total	455	N/A	133
City of Meadowlands	250	10 1407	20
League of Minnesota Cities	250	12.14%	30
Minnesota Association of Small Cities	113	100.00%	113
Total	363	N/A	143

Table 4
Total Lobbying Expenditures Paid With Association Dues
Listed by Entity

Entity Association Name	Total Dues Paid	Proportion of Dues Used for Lobbying	Total Dues Used for Lobbying
City of Medford			
League of Minnesota Cities	605	12.14%	73
Minnesota Association of Small Cities	236	100.00%	236
Total	841	N/A	309
City of Medicine Lake			
League of Minnesota Cities	334	12.14%	41
City of Medina			
League of Minnesota Cities	2,572	12.14%	312
City of Meire Grove			
League of Minnesota Cities	250	12.14%	30
City of Melrose			
League of Minnesota Cities	1,927	12.14%	234
City of Menahga			
League of Minnesota Cities	838	12.14%	102
City of Mendota			
League of Minnesota Cities	250	12.14%	30
City of Mendota Heights			
Association of Metropolitan Municipalities	3,237	33.13%	1,072
League of Minnesota Cities	6,234	12.14%	757
Total	9,471	N/A	1,829
City of Mentor			
League of Minnesota Cities	250	12.14%	30
City of Middle River			
League of Minnesota Cities	267	12.14%	32
Minnesota Association of Small Cities	144	100.00%	144
Total	411	N/A	176
City of Miesville			
League of Minnesota Cities	250	12.14%	30
City of Milaca	1.664	10 1 10/	202
League of Minnesota Cities	1,664	12.14%	202
City of Milan	204	12 140/	27
League of Minnesota Cities	304	12.14%	37
Minnesota Association of Small Cities	154	100.00%	154
Total	458	N/A	191
City of Millerville	250	12 140/	20
League of Minnesota Cities	250	12.14%	30
City of Millville  League of Minnesota Cities	250	12 140/	20
Minnesota Association of Small Cities	122	12.14% 100.00%	30 122
			122
Total	372	N/A	152

Table 4
Total Lobbying Expenditures Paid With Association Dues
Listed by Entity

Entity Association Name	Total Dues Paid	Proportion of Dues Used for Lobbying	Total Dues Used for Lobbying
City of Milroy			
League of Minnesota Cities	278	12.14%	34
Minnesota Association of Small Cities	146	100.00%	146
Total	424	N/A	180
City of Miltona			
League of Minnesota Cities	250	12.14%	30
City of Minneapolis			
Association of Metropolitan Municipalities	20,876	33.13%	6,916
League of Minnesota Cities	41,672	12.14%	5,059
North Metro Mayors Association	32,000	14.60%	4,672
Total	94,548	N/A	16,647
City of Minneota			
League of Minnesota Cities	1,034	12.14%	126
Minnesota Association of Small Cities	386	100.00%	386
Total	1,420	N/A	512
City of Minnesota City			
League of Minnesota Cities	254	12.14%	31
City of Minnesota Lake			
League of Minnesota Cities	536	12.14%	65
Minnesota Association of Small Cities	219	100.00%	219
Total	755	N/A	284
City of Minnetonka			
Association of Metropolitan Municipalities	9,588	33.13%	3,177
League of Minnesota Cities	19,311	12.14%	2,344
Municipal Legislative Commission	11,000	70.00%	7,700
Total	39,899	N/A	13,221
City of Minnetonka Beach			
League of Minnesota Cities	471	12.14%	57
City of Minnetrista			
League of Minnesota Cities	2,803	12.14%	340
City of Montevideo	4.40=	400.000/	4.40=
Coalition of Greater Minnesota Cities	1,107	100.00%	1,107
League of Minnesota Cities	3,600	12.14%	437
Total	4,707	N/A	1,544
City of Montgomery	1.707	10 140/	217
League of Minnesota Cities	1,786	12.14%	217
City of Monticello	2 (00	100.0007	2 (00
Coalition of Utility Cities	2,688	100.00%	2,688
League of Minnesota Cities	4,520	12.14%	549
Total	7,208	N/A	3,237

Table 4
Total Lobbying Expenditures Paid With Association Dues
Listed by Entity

Entity Association Name	Total Dues Paid	Proportion of Dues Used for Lobbying	Total Dues Used for Lobbying
City of Montrose			
League of Minnesota Cities	784	12.14%	95
Minnesota Association of Small Cities	309	100.00%	309
Total	1,093	N/A	404
City of Moorhead			
Coalition of Greater Minnesota Cities	6,431	100.00%	6,431
Greater Minnesota TIF Group	1,740	100.00%	1,740
League of Minnesota Cities	14,599	12.14%	1,772
Minnesota Environmental Science and Economic Review Board	1,575	21.00%	331
Total	24,345	N/A	10,274
City of Moose Lake			
League of Minnesota Cities	1,493	12.14%	181
Minnesota Association of Small Cities	435	100.00%	435
Total	1,928	N/A	616
City of Mora			
Coalition of Greater Minnesota Cities	679	100.00%	679
League of Minnesota Cities	2,141	12.14%	260
Total	2,820	N/A	939
City of Morgan			
League of Minnesota Cities	707	12.14%	86
City of Morris			
Coalition of Greater Minnesota Cities	1,145	100.00%	1,145
League of Minnesota Cities	3,767	12.14%	457
Total	4,912	N/A	1,602
City of Morristown			
League of Minnesota Cities	650	12.14%	79
City of Morton			
League of Minnesota Cities	377	12.14%	46
Minnesota Association of Small Cities	174	100.00%	174
Total	551	N/A	220
City of Motley			
League of Minnesota Cities	410_	12.14%	50
City of Mound			
Association of Metropolitan Municipalities	2,959	33.13%	980
League of Minnesota Cities	5,980	12.14%	726
Total	8,939	N/A	1,706
City of Mounds View			
Association of Metropolitan Municipalities	3,682	33.13%	1,220
League of Minnesota Cities	7,415	12.14%	900
North Metro 135W Corridor Coalition	9,100	5.08%	462

Table 4
Total Lobbying Expenditures Paid With Association Dues
Listed by Entity

City of Mounds View (continued)         6,052         14.60%         884           Total         26,249         N/A         3,466           City of Mountain Iron         2,289         12.14%         278           Range Association of Municipalities & Schools         330         50.00%         165           City of Mountain Lake         330         12.14%         43           League of Minnesota Cities         475         100.00%         475           Minnesota Association of Small Cities         475         100.00%         475           Total         1,928         N/A         651           City of Murdock         269         12.14%         33           League of Minnesota Cities         269         12.14%         33           Minnesota Association of Small Cities         143         100.00%         143           League of Minnesota Cities         250         12.14%         30           City of Natru         250         12.14%         30           City of Nashua         250         12.14%         30           City of Nashua         277         100.00%         277           Range of Minnesota Cities         277         100.00%         277           Range Asso	Entity	Association Name	Total Dues Paid	Proportion of Dues Used for Lobbying	Total Dues Used for Lobbying
North Metro Mayors Association         6.052         14.60%         884           Total         26,249         N/A         3,466           City of Mountain Iron         2         2,289         12,14%         278           Range Association of Municipalities & Schools         330         50.00%         165           City of Mountain Lake         1,453         12,14%         176           League of Minnesota Cities         4,75         100,00%         475           Minnesota Association of Small Cities         475         100,00%         475           Total         1,928         N/A         651           City of Murdock         2         269         12,14%         33           Minnesota Association of Small Cities         143         100,00%         475           City of Murdock         2         12,14%         33           Minnesota Association of Small Cities         143         100,00%         134           Total         2         269         12,14%         30           City of National         2         250         12,14%         89           Minnesota Association of Small Cities         2         250         12,14%         89           Minnesota Association of S	City of	Mounds View (continued)			
Total         26,249         N/A         3,466           City of Mountain Income         2,288         12,14%         2,78           Range Association of Municipalities & Schools         3,30         50,00%         165           City of Mountain Lake         330         50,00%         475           League of Minnesota Citics         4,75         100,00%         476           Minnesota Association of Small Cities         4,75         100,00%         476           Total         1,928         N/A         651           City of Murdock         269         12,14%         30           League of Minnesota Cities         269         12,14%         30           Minnesota Association of Small Cities         250         12,14%         30           City of Myrtle         250         12,14%         30           City of Nashua         277         100,00%         277           Range Association of Small Cities <t< td=""><td>City of</td><td>· · · · · · · · · · · · · · · · · · ·</td><td>6.052</td><td>14 60%</td><td>884</td></t<>	City of	· · · · · · · · · · · · · · · · · · ·	6.052	14 60%	884
City of Mountain Iron         2,88         12,14%         278           Range Association of Municipalities & Schools         330         50,00%         165           Range Association of Municipalities & Schools         330         50,00%         443           City of Mountain Lake         8         1,453         12,14%         475           League of Minnesota Cities         475         100,00%         475           Total         1,928         N/A         651           City of Murdock           League of Minnesota Cities         269         12,14%         33           Minnesota Association of Small Cities         412         N/A         143           Minnesota Association of Small Cities         250         12,14%         30           City of Myrtle         250         12,14%         30           League of Minnesota Cities         250         12,14%         30           City of Nashua         250         12,14%         30           League of Minnesota Cities         250         12,14%         30           City of Nashwa         277         100,00%         27           Range Association of Small Cities         277         100,00%         27           Range of Mi		•			
League of Minnesota Cities         2,889         12,14%         278           Range Association of Municipalities & Schools         330         50.00%         165           City of Mountain Lake         326         N/A         443           League of Minnesota Cities         1,453         12,14%         176           Minnesota Association of Small Cities         475         100.00%         475           Total         1,928         N/A         651           City of Murdock         269         12,14%         33           Minnesota Association of Small Cities         143         100.00%         143           Total         412         N/A         176           City of Myrtle         250         12,14%         30           League of Minnesota Cities         250         12,14%         30           City of Nashua         250         12,14%         30           City of Nashwauk         731         12,14%         89           A Gague of Minnesota Cities         731         12,14%         89           A Minnesota Association of Small Cities         277         100.00%         277           Range Association of Municipalities & Schools         262         50.00%         131	City of				
Range Association of Municipalities & Schools         330         50.00%         165           City of Mountain Lake         2,619         N/A         443           League of Minnesota Cities         1,453         12,14%         176           Minnesota Association of Small Cities         475         100,00%         475           Total         1,928         N/A         651           City of Murdock         269         12,14%         33           Minnesota Association of Small Cities         413         10,00%         43           Total         412         N/A         176           City of Myrtle         250         12,14%         30           City of Myrtle         250         12,14%         30           League of Minnesota Cities         250         12,14%         30           City of Nstu         250         12,14%         30           City of Nashwaub         277         100,00%         27           Range Association of Small Cities         277         100,00%         27           Range Association of Municipalities & Schools         262         50,00%         131           League of Minnesota Cities         250         12,14%         30           City of	•		2,289	12.14%	278
City of Mountain Lake         League of Minnesota Cities         1,453         12,14%         176           Minnesota Association of Small Cities         475         100.00%         475           Total         1,928         N/A         651           City of Murdock           League of Minnesota Cities         269         12,14%         33           Minnesota Association of Small Cities         412         N/A         176           City of Myrtle         250         12,14%         30           City of Nashua         250         12,14%         30           City of Nashwauk         30         277         100,00%         277           Range Association of Small Cities         273         12,14%         89           Minnesota Association of Small Cities         277         100,00%         277           Range Association of Municipalities & Schools         262         50,00%         131           Total         1,270         N/A         497           City of Nassau           League of Minnesota Cities         250         12,14%         30           City of Neiswille           League of Minnesota Cities         250         12,14%			•	50.00%	165
League of Minnesota Cities         1,453         12.14%         176           Minnesota Association of Small Cities         475         100,00%         475           Total         1,928         N/A         651           City of Murdock           League of Minnesota Cities         269         12.14%         33           Minnesota Association of Small Cities         143         100,00%         143           Total         412         N/A         176           City of Myrtte           League of Minnesota Cities         250         12.14%         30           City of Nashua           League of Minnesota Cities         731         12.14%         89           Minnesota Association of Small Cities         277         100,00%         27           Range Association of Municipalities & Schools         262         50,00%         131           Total         1,270         N/A         497           City of Nassau           League of Minnesota Cities         250         12.14%         30           City of Neisville         250         12.14%         30           League of Minnesota Cities         250         12.14%         30			2,619	N/A	443
Minnesota Association of Small Cities         475         100.00%         475           Total         1,928         N/A         651           City of Murdock         269         12.14%         33           Minnesota Association of Small Cities         143         100.00%         143           Total         412         N/A         176           City of Myrtle         250         12.14%         30           Cague of Minnesota Cities         250         12.14%         30           City of Nashua         250         12.14%         30           City of Nashwau         250         12.14%         30           League of Minnesota Cities         731         12.14%         30           Minnesota Association of Small Cities         277         100.00%         27           Range Association of Municipalities & Schools         262         50.00%         131           Total         1,270         N/A         497           City of Nassu         250         12.14%         30           City of Neilsville         250         12.14%         30           City of Neilsville         250         12.14%         30           City of Nerstrand         250         12	City of	Mountain Lake	<del></del>		
Total         1,928         N/A         651           City of Murdock         3           League of Minnesota Cities         269         12.14%         33           Minnesota Association of Small Cities         143         100.00%         143           Total         412         N/A         176           City of Myrtle         250         12.14%         30           City of Mashua           League of Minnesota Cities         250         12.14%         30           City of Nashwauk           League of Minnesota Cities         731         12.14%         89           Minnesota Association of Small Cities         277         100.00%         277           Range Association of Municipalities & Schools         262         50.00%         131           Total         1,270         N/A         497           City of Nessur           League of Minnesota Cities         250         12.14%         30           City of Neisville           League of Minnesota Cities         250         12.14%         30           City of Nerstrand         250         12.14%         32           League of Minnesota Cities		League of Minnesota Cities	1,453	12.14%	176
City of Murdock         269         12.14%         33           Minnesota Association of Small Cities         143         100.00%         143           Total         412         N/A         176           City of Myrtle         League of Minnesota Cities         250         12.14%         30           City of Nashua         League of Minnesota Cities         250         12.14%         30           City of Nashwauk         League of Minnesota Cities         731         12.14%         89           Minnesota Association of Small Cities         277         100.00%         277           Range Association of Municipalities & Schools         262         50.00%         131           Total         1,270         N/A         497           City of Nassau         League of Minnesota Cities         250         12.14%         30           City of Neissville         League of Minnesota Cities         250         12.14%         30           City of Neissrand         League of Minnesota Cities         250         12.14%         30           City of Nevis         League of Minnesota Cities         347         12.14%         42           Minnesota Association of Small Cities         <		Minnesota Association of Small Cities	475	100.00%	475
League of Minnesota Cities         269         12.14%         33           Minnesota Association of Small Cities         143         100.00%         143           Total         412         N/A         176           City of Myrtle         250         12.14%         30           League of Minnesota Cities         250         12.14%         30           City of Nashua         30         30         30         30           League of Minnesota Cities         731         12.14%         89           Minnesota Association of Small Cities         277         100.00%         277           Range Association of Municipalities & Schools         262         50.00%         131           Total         1,270         N/A         497           City of Nassau         250         12.14%         30           City of Neisville         250         12.14%         30           City of Neisville         250         12.14%         30           City of Neisville         250         12.14%         30           City of Nerstrand         250         12.14%         30           City of Nevis         250         12.14%         42           Minnesota Association of Small Cities		Total	1,928	N/A	651
Minnesota Association of Small Cities         143         100.00%         143           Total         412         N/A         176           City of Myrtte           League of Minnesota Cities         250         12.14%         30           City of Nashua           League of Minnesota Cities         250         12.14%         80           City of Nashwauk         731         12.14%         89           Minnesota Association of Small Cities         731         12.14%         89           Minnesota Association of Municipalities & Schools         262         50.00%         131           Total         1,270         N/A         497           City of Nassau           League of Minnesota Cities         250         12.14%         30           City of Neisville           League of Minnesota Cities         250         12.14%         30           City of Nerstrand           League of Minnesota Cities         261         12.14%         32           City of Nevis         347         12.14%         42           Minnesota Association of Small Cities         347         12.14%         42           Minnesota Association of Small Cit	City of	Murdock			
Total         412         N/A         176           City of Myrtle			269	12.14%	33
City of Myrtle         250         12.14%         30           City of Nashua         250         12.14%         30           League of Minnesota Cities         250         12.14%         30           City of Nashwauk         731         12.14%         89           League of Minnesota Cities         731         12.14%         89           Minnesota Association of Small Cities         277         100.00%         277           Range Association of Municipalities & Schools         262         50.00%         131           Total         1,270         N/A         497           City of Nassau         250         12.14%         30           City of Neilsville         250         12.14%         30           City of Neilsville         250         12.14%         30           City of Nestrand         250         12.14%         30           City of Nevis         250         12.14%         32           City of Nevis         261         12.14%         32           City of Nevis         261         12.14%         32           City of Nevis         347         12.14%         42           Minnesota Association of Small Cities         347         12.14%			143	100.00%	
League of Minnesota Cities         250         12.14%         30           City of Nashua         250         12.14%         30           City of Nashwauk         89           League of Minnesota Cities         731         12.14%         89           Minnesota Association of Small Cities         277         100.00%         277           Range Association of Municipalities & Schools         262         50.00%         131           Total         1,270         N/A         497           City of Nassau         250         12.14%         30           City of Neilsville         250         12.14%         30           City of Neilsville         250         12.14%         30           City of Neilsville         250         12.14%         30           City of Neison         250         12.14%         30           City of Neisor         250         12.14%         32           City of Nerstrand         347         12.14%         32           City of Nevis         347         12.14%         42           Minnesota Association of Small Cities         347         12.14%         42           Minnesota Association of Small Cities         31         N/A         20s </td <td></td> <td></td> <td>412</td> <td>N/A</td> <td>176</td>			412	N/A	176
City of Nashua         250         12.14%         30           City of Nashwauk         30         30           League of Minnesota Cities         731         12.14%         89           Minnesota Association of Small Cities         277         100.00%         277           Range Association of Municipalities & Schools         262         50.00%         131           Total         1,270         N/A         497           City of Nassau         250         12.14%         30           City of Neilsville         250         12.14%         30           City of Nelson         250         12.14%         30           City of Nerstrand         250         12.14%         30           City of Nevis         261         12.14%         32           City of Nevis         261         12.14%         32           City of Nevis         347         12.14%         42           Minnesota Association of Small Cities         347         12.14%         42           Minnesota Association of Small Cities         513         N/A         208           City of New Auburn         328         12.14%         40           Minnesota Association of Small Cities         328         12	City of	·			
League of Minnesota Cities         250         12.14%         30           City of Nashwauk         89           League of Minnesota Cities         731         12.14%         89           Minnesota Association of Small Cities         277         100.00%         277           Range Association of Municipalities & Schools         262         50.00%         131           Total         1,270         N/A         497           City of Nassau           League of Minnesota Cities         250         12.14%         30           City of Neilsville           League of Minnesota Cities         250         12.14%         30           City of Nestrand           League of Minnesota Cities         261         12.14%         32           City of Nevis           League of Minnesota Cities         347         12.14%         42           Minnesota Association of Small Cities         347         12.14%         42           City of New Auburn         513         N/A         208           City of New Auburn         238         12.14%         40           Minnesota Association of Small Cities         328         12.14%         40           Minnesota Ass		<u> </u>	250	12.14%	30
City of Nashwauk           League of Minnesota Cities         731         12.14%         89           Minnesota Association of Small Cities         277         100.00%         277           Range Association of Municipalities & Schools         262         50.00%         131           Total         1,270         N/A         497           City of Nassau           League of Minnesota Cities         250         12.14%         30           City of Neilsville           League of Minnesota Cities         250         12.14%         30           City of Nelson           League of Minnesota Cities         250         12.14%         30           City of Nerstrand           League of Minnesota Cities         261         12.14%         32           City of Nevis           League of Minnesota Cities         347         12.14%         42           Minnesota Association of Small Cities         166         100.00%         166           Total         513         N/A         208           City of New Auburn           League of Minnesota Cities         328         12.14%         40           Minnesota Association of Small C	City of				
League of Minnesota Cities         731         12.14%         89           Minnesota Association of Small Cities         277         100.00%         277           Range Association of Municipalities & Schools         262         50.00%         131           Total         1,270         N/A         497           City of Nassau           League of Minnesota Cities         250         12.14%         30           City of Neisville           League of Minnesota Cities         250         12.14%         30           City of Nerstrand           League of Minnesota Cities         261         12.14%         32           City of Nevis         261         12.14%         32           League of Minnesota Cities         347         12.14%         42           Minnesota Association of Small Cities         166         100.00%         166           Total         513         N/A         208           City of New Auburn           League of Minnesota Cities         328         12.14%         40           Minnesota Association of Small Cities         328         12.14%         40           Minnesota Association of Small Cities         160         100.00%	~		250	12.14%	30
Minnesota Association of Small Cities       277       100.00%       277         Range Association of Municipalities & Schools       262       50.00%       131         Total       1,270       N/A       497         City of Nassau         League of Minnesota Cities       250       12.14%       30         City of Neilsorile         League of Minnesota Cities       250       12.14%       30         City of Nerstrand         League of Minnesota Cities       261       12.14%       32         City of Nevis         League of Minnesota Cities       347       12.14%       42         Minnesota Association of Small Cities       166       100.00%       166         Total       513       N/A       208         City of New Auburn         League of Minnesota Cities       328       12.14%       40         Minnesota Association of Small Cities       328       12.14%       40         Minnesota Association of Small Cities       160       100.00%       160	City of				
Range Association of Municipalities & Schools         262         50.00%         131           Total         1,270         N/A         497           City of Nassau           League of Minnesota Cities         250         12.14%         30           City of Neilsville         250         12.14%         30           City of Nelson         250         12.14%         30           City of Nerstrand         261         12.14%         32           City of Nevis         261         12.14%         32           City of Nevis         347         12.14%         42           Minnesota Association of Small Cities         366         100.00%         166           Total         513         N/A         208           City of New Auburn           League of Minnesota Cities         328         12.14%         40           Minnesota Association of Small Cities         328         12.14%         40           Minnesota Association of Small Cities         160         100.00%         160					
Total         1,270         N/A         497           City of Nassau         League of Minnesota Cities         250         12.14%         30           City of Neilsville         League of Minnesota Cities         250         12.14%         30           City of Nelson         League of Minnesota Cities         250         12.14%         30           City of Nerstrand         League of Minnesota Cities         261         12.14%         32           City of Nevis         Total         347         12.14%         42           Minnesota Association of Small Cities         166         100.00%         166           Total         513         N/A         208           City of New Auburn         328         12.14%         40           Minnesota Association of Small Cities         328         12.14%         40           Minnesota Association of Small Cities         160         100.00%         160					
City of Nassau		•			
League of Minnesota Cities         250         12.14%         30           City of Neilsville           League of Minnesota Cities         250         12.14%         30           City of Nelson           League of Minnesota Cities         250         12.14%         30           City of Nerstrand         261         12.14%         32           City of Nevis         347         12.14%         42           Minnesota Association of Small Cities         347         12.14%         42           Minnesota Association of Small Cities         166         100.00%         166           City of New Auburn         513         N/A         208           City of Ninnesota Association of Small Cities         328         12.14%         40           Minnesota Association of Small Cities         328         12.14%         40	C'' 6		1,270	N/A	497
City of Neilsville	City of		250	12 140/	20
League of Minnesota Cities       250       12.14%       30         City of Nelson         League of Minnesota Cities       250       12.14%       30         City of Nerstrand         League of Minnesota Cities       261       12.14%       32         City of Nevis         League of Minnesota Cities       347       12.14%       42         Minnesota Association of Small Cities       166       100.00%       166         Total       513       N/A       208         City of New Auburn       328       12.14%       40         Minnesota Association of Small Cities       328       12.14%       40         Minnesota Association of Small Cities       160       100.00%       160	C:4-, of	<u> </u>	250	12.14%	
City of Nelson         League of Minnesota Cities       250       12.14%       30         City of Nerstrand         League of Minnesota Cities       261       12.14%       32         City of Nevis         League of Minnesota Cities       347       12.14%       42         Minnesota Association of Small Cities       166       100.00%       166         Total       513       N/A       208         City of New Auburn       328       12.14%       40         Minnesota Association of Small Cities       328       12.14%       40         Minnesota Association of Small Cities       160       100.00%       160	City of		250	12 140/	20
League of Minnesota Cities       250       12.14%       30         City of Nerstrand         League of Minnesota Cities       261       12.14%       32         City of Nevis         League of Minnesota Cities       347       12.14%       42         Minnesota Association of Small Cities       166       100.00%       166         Total       513       N/A       208         City of New Auburn         League of Minnesota Cities       328       12.14%       40         Minnesota Association of Small Cities       160       100.00%       160	City of			12.1470	
City of Nerstrand	City of		250	12 1/10/2	30
League of Minnesota Cities       261       12.14%       32         City of Nevis         League of Minnesota Cities       347       12.14%       42         Minnesota Association of Small Cities       166       100.00%       166         Total       513       N/A       208         City of New Auburn       208       12.14%       40         Minnesota Association of Small Cities       328       12.14%       40         Minnesota Association of Small Cities       160       100.00%       160	City of				
City of Nevis         League of Minnesota Cities       347       12.14%       42         Minnesota Association of Small Cities       166       100.00%       166         Total       513       N/A       208         City of New Auburn       League of Minnesota Cities       328       12.14%       40         Minnesota Association of Small Cities       160       100.00%       160	City of		261	12 14%	32
League of Minnesota Cities       347       12.14%       42         Minnesota Association of Small Cities       166       100.00%       166         Total       513       N/A       208         City of New Auburn         League of Minnesota Cities       328       12.14%       40         Minnesota Association of Small Cities       160       100.00%       160	City of				
Minnesota Association of Small Cities         166         100.00%         166           Total         513         N/A         208           City of New Auburn           League of Minnesota Cities         328         12.14%         40           Minnesota Association of Small Cities         160         100.00%         160	City of		347	12 14%	42
Total         513         N/A         208           City of New Auburn		<del>-</del>			
City of New AuburnLeague of Minnesota Cities32812.14%40Minnesota Association of Small Cities160100.00%160					
League of Minnesota Cities32812.14%40Minnesota Association of Small Cities160100.00%160	City of				
Minnesota Association of Small Cities 160 100.00% 160	.,		328	12.14%	40
		<del>-</del>			

Table 4
Total Lobbying Expenditures Paid With Association Dues
Listed by Entity

Entity	Association Name	Total Dues Paid	Proportion of Dues Used for Lobbying	Total Dues Used for Lobbying
City of	New Brighton			
City of	Association of Metropolitan Municipalities	5,756	33.13%	1,907
	League of Minnesota Cities	11,502	12.14%	1,396
	North Metro 135W Corridor Coalition	4,511	5.08%	229
	North Metro Mayors Association	12,373	14.60%	1,806
	Total	34,142	N/A	5,338
City of	New Germany			
v	League of Minnesota Cities	337	12.14%	41
	Minnesota Association of Small Cities	161	100.00%	161
	Total	498	N/A	202
City of	New Hope			
	Association of Metropolitan Municipalities	5,740	33.13%	1,902
	League of Minnesota Cities	11,154	12.14%	1,354
	North Metro Mayors Association	12,518	14.60%	1,828
	Total	29,412	N/A	5,084
City of	New London			
	League of Minnesota Cities	770	12.14%	93
	Minnesota Association of Small Cities	310	100.00%	310
	Total	1,080	N/A	403
City of	New Market			
	League of Minnesota Cities	250	12.14%	30
City of	New Munich			
	League of Minnesota Cities	302	12.14%	37
	Minnesota Association of Small Cities	152	100.00%	152
	Total	454	N/A	189
City of	New Prague			
	League of Minnesota Cities	2,892	12.14%	351
City of	New Richland			
~	League of Minnesota Cities	884	12.14%	107
City of	New Trier	2.50	10 1 10 /	2.0
	League of Minnesota Cities	250	12.14%	30
	Minnesota Association of Small Cities	109	100.00%	109
<b>~</b>	Total	359	N/A	139
City of	New Ulm	2.550	100.000/	2.550
	Coalition of Greater Minnesota Cities	2,550	100.00%	2,550
	Greater Minnesota TIF Group	704	100.00%	704
	Highway 14 Partnership	160	100.00%	160
	League of Minnesota Cities	7,945	12.14%	965
	Minnesota Environmental Science and Economic Review Board	1,030	21.00%	216
	Total	12,389	N/A	4,595

Table 4
Total Lobbying Expenditures Paid With Association Dues
Listed by Entity

Entity Association Name	Total Dues Paid	Proportion of Dues Used for Lobbying	Total Dues Used for Lobbying
City of New York Mills			
League of Minnesota Cities	756	12.14%	92
Minnesota Association of Small Cities	279	100.00%	279
Total	1,035	N/A	371
City of Newfolden			
League of Minnesota Cities	310	12.14%	38
City of Newport			
Association of Metropolitan Municipalities	1,262	33.13%	418
League of Minnesota Cities	2,547	12.14%	309
Total	3,809	N/A	727
City of Nicollet			
Highway 14 Partnership	60	100.00%	60
League of Minnesota Cities	651	12.14%	79
Minnesota Association of Small Cities	249_	100.00%	249
Total	960	N/A	388
City of Nisswa			
League of Minnesota Cities	1,159	12.14%	141
City of Norcross			
League of Minnesota Cities	250	12.14%	30
City of North Branch			
League of Minnesota Cities	4,123	12.14%	501
City of North Mankato			
Coalition of Greater Minnesota Cities	2,155	100.00%	2,155
Highway 14 Partnership	160	100.00%	160
League of Minnesota Cities	6,911	12.14%	839
Total	9,226	N/A	3,154
City of North Oaks			
League of Minnesota Cities	2,630	12.14%	319
City of North St. Paul	2.5=5	22.420/	1.010
Association of Metropolitan Municipalities	3,676	33.13%	1,218
League of Minnesota Cities	7,389	12.14%	897
Total	11,065	N/A	2,115
City of Northfield	0.055	10 1 10/	1.005
League of Minnesota Cities	8,957	12.14%	1,087
Minnesota Environmental Science and Economic I		21.00%	80
Total	9,339	N/A	1,167
City of Northome	27.5	12 140/	22
League of Minnesota Cities	<u> 275</u>	<u>12.14%</u>	33
City of Northrop	262	12 140/	22
League of Minnesota Cities	262	12.14%	32

Table 4
Total Lobbying Expenditures Paid With Association Dues
Listed by Entity

Entity Association Name	Total Dues Paid	Proportion of Dues Used for Lobbying	Total Dues Used for Lobbying
City of Northrop (continued)			
Minnesota Association of Small Cities	142	100.00%	142
Total	404	N/A	174
City of Norwood-Young America			
League of Minnesota Cities	2,073	12.14%	252
City of Oak Grove			
League of Minnesota Cities	4,246	12.14%	515
North Metro Mayors Association	2,411	14.60%	352
Total	6,657	N/A	867
City of Oak Park Heights			
Association of Metropolitan Municipalities	1,322	33.13%	438
Coalition of Utility Cities	910	100.00%	910
League of Minnesota Cities	2,724	12.14%	331
Total	4,956	N/A	1,679
City of Oakdale			
Association of Metropolitan Municipalities	6,017	33.13%	1,993
League of Minnesota Cities	12,399	12.14%	1,505
Total	18,416	N/A	3,498
City of Odessa			
League of Minnesota Cities	250	12.14%	30
City of Odin			
League of Minnesota Cities	250	12.14%	30
City of Ogema			
League of Minnesota Cities	250	12.14%	30
Minnesota Association of Small Cities	120	100.00%	120
Total	370	N/A	150
City of Ogilvie			
League of Minnesota Cities	432	12.14%	52
Minnesota Association of Small Cities	191	100.00%	191
Total	623	N/A	243
City of Okabena			
League of Minnesota Cities	250	12.14%	30
Minnesota Association of Small Cities	131	100.00%	131
Total	381	N/A	161
City of Oklee			
League of Minnesota Cities	365	12.14%	44
Minnesota Association of Small Cities	171	100.00%	171
Total	536	N/A	215
City of Olivia			
League of Minnesota Cities	1,821	12.14%	221

Table 4
Total Lobbying Expenditures Paid With Association Dues
Listed by Entity

City of Olivia (continued)         659         100.00%         659           Total         2,480         N/A         880           City Of Onamia         630         12.14%         76           League of Minnesota Cities         630         12.14%         76           Minnesota Association of Small Cities         238         100.00%         238           Total         868         N/A         314           City of Ormsby         250         12.14%         30           League of Minnesota Cities         119         100.00%         119           Total         369         N/A         149           City of Ornon         250         12.14%         30           Total         4857         12.14%         59           Association of Metropolitan Municipalities         2,388         33.13%         791           League of Minnesota Cities         4,857         12.14%         590           Total         7,245         N/A         1,381           League of Minnesota Cities         249         100.00%         249           Total         273         12.14%         80           Minnesota Association of Small Cities         140 <th>Entity Associa</th> <th>tion Name</th> <th>Total Dues Paid</th> <th>Proportion of Dues Used for Lobbying</th> <th>Total Dues Used for Lobbying</th>	Entity Associa	tion Name	Total Dues Paid	Proportion of Dues Used for Lobbying	Total Dues Used for Lobbying
Minnesota Association of Small Cities         659         100.00%         659           Total         2,480         N/A         880           City of Onamia         868         N/A         314           League of Minnesota Cities         630         12,14%         76           Minnesota Association of Small Cities         238         10,00%         238           City of Ormsby         119         100.00%         119           League of Minnesota Cities         19         10,00%         149           Total         369         N/A         149           City of Ornon         311         10,000%         19           Association of Metropolitan Municipalities         2,388         33,13%         791           League of Minnesota Cities         4,857         12,14%         590           Total         7,245         N/A         1,38           City of Ornoco         2         38         33,13%         791           League of Minnesota Cities         660         12,14%         80           Minnesota Association of Small Cities         273         12,14%         30           League of Minnesota Cities         140         100.00%         14           Total <td></td> <td></td> <td></td> <td></td> <td></td>					
Total         2,480         N/A         880           City Oranian         863         12,14%         76           Minnesota Association of Small Cities         238         100,00%         238           Total         868         N/A         314           City of Ormsby         250         12,14%         30           League of Minnesota Cities         119         100,00%         119           Total         369         N/A         149           Total         369         12,14%         30           Association of Metropolitan Municipalities         2,388         33,3%         791           League of Minnesota Cities         4,857         12,14%         590           Total         7,245         N/A         1,381           City of Oronoco         24         100,00%         249           League of Minnesota Cities         249         100,00%         249           Total         27         12,14%         33           Minnesota Association of Small Cities         249         100,00%         249           City of Ortorville         21         1,463         12,14%         13           League of Minnesota Cities         588         100,00% <td></td> <td></td> <td>(50</td> <td>100.000/</td> <td>(50</td>			(50	100.000/	(50
City of Onamia         1         1.2.14%         76           Minnesota Association of Small Cities         238         100.00%         238           Total         868         N/A         314           City of Ormsby           League of Minnesota Cities         250         12.14%         30           Minnesota Association of Small Cities         119         100.00%         119           Total         369         N/A         149           City of Ornon           Association of Metropolitan Municipalities         2,388         33,13%         791           League of Minnesota Cities         4,857         12.14%         590           Total         7,245         N/A         1,381           City of Ornonco           League of Minnesota Cities         660         12.14%         80           Minnesota Association of Small Cities         249         100.00%         249           Total         273         12.14%         33           Minnesota Association of Small Cities         140         100.00%         140           Total         141         100.00%         141           League of Minnesota Cities         1,463					
League of Minnesota Cities         630         12.14%         76           Minnesota Association of Small Cities         238         100.00%         238           Total         868         N/A         314           City of Ormsby           League of Minnesota Cities         119         1000%         119           Total         369         N/A         149           City of Orono         369         N/A         149           City of Orono         2,388         33.13%         791           League of Minnesota Cities         4,857         12.14%         590           Total         7,245         N/A         1,381           City of Oronoc           League of Minnesota Cities         660         12.14%         50           Minnesota Association of Small Cities         249         100.00%         249           Total         273         12.14%         30           Eague of Minnesota Cities         273         12.14%         13           Minnesota Association of Small Cities         140         100.00%         140           Total         253         12.14%         178           Minnesota Association of Small Cities		Jiai		N/A	
Minnesota Association of Small Cities         238         100.00%         238           Total         868         N/A         314           City of Ormsby         250         12.14%         30           Minnesota Association of Small Cities         119         100.00%         119           Total         369         N/A         149           City of Orono           Association of Metropolitan Municipalities         2,388         33.13%         791           League of Minnesota Cities         4,857         12.14%         590           Total         7,245         N/A         1,381           City of Oronoco         249         10.00%         249           League of Minnesota Cities         660         12.14%         80           Minnesota Association of Small Cities         273         12.14%         33           Minnesota Association of Small Cities         31         1,000%         140           Total         273         12.14%         33           Minnesota Association of Small Cities         143         10.00         143           Eague of Minnesota Cities         588         10.00         588           Total         968         12.14%         1	7	of Minnesota Cities	630	12 14%	76
Total         868         N/A         314           City of Orms/Use         City of Orms/Use         30         12.14%         30           Minnesota Association of Small Cities         119         100.00%         119           Total         369         N/A         149           City of Ornon           Total         2,388         33.13%         791           League of Minnesota Cities         4,857         12.14%         590           Total         7,245         N/A         1,381           City of Ornoco           League of Minnesota Cities         660         12.14%         80           Minnesota Association of Small Cities         249         100.00%         249           Total         273         12.14%         33           Minnesota Association of Small Cities         273         12.14%         33           Minnesota Association of Small Cities         1,463         12.14%         178           League of Minnesota Cities         588         100.00%         184           Minnesota Association of Small Cities         588         100.00%         184           Total         2,051         N/A         766           City of Osa	•				
City of Ormsby         250         12.14%         30           Minnesota Association of Small Cities         119         100.00%         119           Total         369         N/A         149           City of Orono           Association of Metropolitan Municipalities         2,388         33.13%         791           League of Minnesota Cities         4,857         12.14%         590           Total         7,245         N/A         1,381           City of Oronoco           League of Minnesota Cities         660         12.14%         80           Minnesota Association of Small Cities         249         100.00%         249           Total         900         N/A         329           City of Orr           League of Minnesota Cities         273         12.14%         33           Minnesota Association of Small Cities         140         100.00%         140           Total         1,463         12.14%         173           League of Minnesota Cities         1,463         12.14%         176           Minnesota Association of Small Cities         368         100.00%         58           Total         2,051         N/A         <					
League of Minnesota Cities         250         12.14%         30           Minnesota Association of Small Cities         119         100.00%         119           Total         369         N/A         149           City of Orono           Association of Metropolitan Municipalities         2,388         33.13%         791           League of Minnesota Cities         4,857         12.14%         590           Total         7,245         N/A         1,381           City of Oronoco         249         100.00%         249           Minnesota Association of Small Cities         249         100.00%         249           Total         909         N/A         329           City of Ornorile         273         12.14%         33           Minnesota Association of Small Cities         140         100.00%         140           Total         1,463         12.14%         178           League of Minnesota Cities         588         100.00%         588           Total         1,463         12.14%         178           Minnesota Association of Small Cities         588         100.00%         588           Total         368         10.00%         368 </td <td></td> <td>Stai</td> <td></td> <td></td> <td></td>		Stai			
Minnesota Association of Small Cities         119         100.00%         119           Total         369         N/A         149           City of Orno         369         N/A         149           Association of Metropolitan Municipalities         2,388         33.13%         791           League of Minnesota Cities         4,857         12.14%         500           Total         660         12.14%         80           Minnesota Association of Small Cities         249         100.00%         249           Total         909         N/A         329           City of Orr         273         12.14%         33           Minnesota Association of Small Cities         140         100.00%         140           Total         273         12.14%         33           Minnesota Association of Small Cities         1,463         12.14%         173           City of Ortoville         1,463         12.14%         178           League of Minnesota Cities         588         100.00%         588           Total         968         12.14%         18           Minnesota Association of Small Cities         368         100.00%         368           Total         326	•	of Minnesota Cities	250	12 14%	30
Total         369         N/A         149           City of Orono         Association of Metropolitan Municipalities         2,388         33.13%         791           League of Minnesota Cities         4,857         12.14%         590           Total         7,245         N/A         1,381           City of Oronoco           League of Minnesota Cities         666         12.14%         80           Minnesota Association of Small Cities         249         100.00%         249           Total         909         N/A         329           City of Orr           League of Minnesota Cities         140         100.00%         140           Total         273         12.14%         33           Minnesota Association of Small Cities         1463         12.14%         173           City of Ortonville           League of Minnesota Cities         588         100.00%         588           Total         2,051         N/A         766           City of Osakis           League of Minnesota Cities         968         12.14%         18           Minnesota Association of Small Cities         368         100.00%         368	•				
City of Orono         2,388         33.13%         791           League of Minnesota Cities         4,857         12.14%         590           Total         7,245         N/A         1,381           City of Oronoco           League of Minnesota Cities         660         12.14%         80           Minnesota Association of Small Cities         249         100.00%         249           Total         909         N/A         329           City of Orr           League of Minnesota Cities         140         100.00%         140           Minnesota Association of Small Cities         140         100.00%         140           Total         413         N/A         173           City of Ottonville         1,463         12.14%         178           Minnesota Association of Small Cities         588         100.00%         588           Total         2,051         N/A         766           City of Osakis           League of Minnesota Cities         968         12.14%         118           Minnesota Association of Small Cities         368         100.00%         368           Total         3         368         100.00% <td< td=""><td></td><td></td><td></td><td></td><td></td></td<>					
Association of Metropolitan Municipalities         2,388         33.13%         791           League of Minnesota Cities         4,857         12.14%         590           Total         7,245         N/A         1,381           City of Oronoco           League of Minnesota Cities         660         12.14%         80           Minnesota Association of Small Cities         249         100.00%         249           Total         909         N/A         329           City of Or           League of Minnesota Cities         140         100.00%         140           Total         413         N/A         173           City of Ortonville           League of Minnesota Cities         1,463         12.14%         178           Minnesota Association of Small Cities         588         100.00%         588           Total         2,051         N/A         766           City of Osakis         1         1,336         N/A         18           League of Minnesota Cities         968         12.14%         118           Minnesota Association of Small Cities         326         10.00%         368           Total         326         12.14%		Juli			
League of Minnesota Cities         4,857         12.14%         590           Total         7,245         N/A         1,381           City of Oronoco           League of Minnesota Cities         660         12.14%         80           Minnesota Association of Small Cities         249         100.00%         249           Total         909         N/A         329           City of Ort           League of Minnesota Cities         140         100.00%         140           Total         141         100.00%         140           Total         141         100.00%         140           City of Ortonville         1,463         12.14%         173           Minnesota Association of Small Cities         588         100.00%         588           Total         2,051         N/A         766           City of Osakis           League of Minnesota Cities         968         12.14%         18           Minnesota Association of Small Cities         368         100.00%         368           Total         1,336         N/A         486           City of Oslo         1,326         N/A         486           City of Oslo<	7	tion of Metropolitan Municipalities	2.388	33 13%	791
Total         7,245         N/A         1,381           City of Oronoco         1         1,214%         80           League of Minnesota Cities         249         100.00%         249           Total         909         N/A         329           City of Orr           League of Minnesota Cities         273         12.14%         33           Minnesota Association of Small Cities         140         100.00%         140           Total         413         N/A         173           City of Ortonville         1,463         12.14%         178           League of Minnesota Cities         588         100.00%         588           Total         2,051         N/A         766           City of Osakis         1         1,463         12.14%         18           League of Minnesota Cities         588         100.00%         588           Total         2,051         N/A         766           City of Osakis         1         1,336         N/A         486           City of Oslo         2         1,336         N/A         486           City of Oslo         3         1,214%         40         40			•		
City of Oronoco         League of Minnesota Cities         660         12.14%         80           Minnesota Association of Small Cities         249         100.00%         249           Total         909         N/A         329           City of Orr           League of Minnesota Cities         273         12.14%         33           Minnesota Association of Small Cities         140         100.00%         140           Total         413         N/A         173           City of Ortonville           League of Minnesota Cities         1,463         12.14%         178           Minnesota Association of Small Cities         588         100.00%         588           Total         2,051         N/A         766           City of Osakis         12.14%         118           League of Minnesota Cities         968         12.14%         118           Minnesota Association of Small Cities         368         100.00%         368           Total         1,336         N/A         486           City of Oslo         2         158         100.00%         158           Total         326         12.14%         40           Minnesota Association	•				
League of Minnesota Cities         660         12.14%         80           Minnesota Association of Small Cities         249         100.00%         249           Total         909         N/A         329           City of Orr           League of Minnesota Cities         273         12.14%         33           Minnesota Association of Small Cities         140         100.00%         140           Total         413         N/A         173           City of Ortonville           League of Minnesota Cities         588         100.00%         588           Total         2,051         N/A         766           City of Osakis           League of Minnesota Cities         968         12.14%         118           Minnesota Association of Small Cities         368         100.00%         368           Total         1,336         N/A         486           City of Oslo         326         12.14%         40           Minnesota Association of Small Cities         326         12.14%         40           Minnesota Association of Small Cities         158         100.00%         158           Total         484         N/A         198					
Minnesota Association of Small Cities         249         100.00%         249           Total         909         N/A         329           City of Orr         Total         273         12.14%         33           Minnesota Association of Small Cities         140         100.00%         140           Total         413         N/A         173           City of Ortonville           League of Minnesota Cities         1,463         12.14%         178           Minnesota Association of Small Cities         588         100.00%         588           Total         2,051         N/A         766           City of Osakis         8         12.14%         118           Minnesota Association of Small Cities         368         100.00%         368           Total         1,336         N/A         486           City of Oslo         326         12.14%         40           Minnesota Association of Small Cities         326         12.14%         40           Minnesota Association of Small Cities         158         100.00%         158           Total         484         N/A         198           City of Osseo         31         40         33.13%	•		660	12.14%	80
Total         909         N/A         329           City of Orr         273         12.14%         33           Minnesota Association of Small Cities         140         100.00%         140           Total         413         N/A         173           City of Ortonville           League of Minnesota Cities         1,463         12.14%         178           Minnesota Association of Small Cities         588         100.00%         588           Total         2,051         N/A         766           City of Osakis         86         12.14%         118           Minnesota Association of Small Cities         368         100.00%         368           Total         1,336         N/A         486           City of Oslo         1         48         N/A         486           City of Oslo         2         158         100.00%         158           Total         326         12.14%         40           Minnesota Association of Small Cities         158         100.00%         158           Total         326         12.14%         40           Minnesota Association of Small Cities         158         100.00%         158	•				
City of Orr         League of Minnesota Cities         273         12.14%         33           Minnesota Association of Small Cities         140         100.00%         140           Total         413         N/A         173           City of Ortonville           League of Minnesota Cities         1,463         12.14%         178           Minnesota Association of Small Cities         588         100.00%         588           Total         2,051         N/A         766           City of Osakis         968         12.14%         118           Minnesota Association of Small Cities         368         100.00%         368           Total         1,336         N/A         486           City of Oslo         1         48         N/A         198           City of Oslo         1         48         N/A         198           Total         326         12.14%         40           Minnesota Association of Small Cities         326         12.14%         40           Minnesota Association of Small Cities         158         100.00%         158           Total         484         N/A         198           City of Osseo         33.13%         33					
League of Minnesota Cities       273       12.14%       33         Minnesota Association of Small Cities       140       100.00%       140         Total       413       N/A       173         City of Ortonville         League of Minnesota Cities       1,463       12.14%       178         Minnesota Association of Small Cities       588       100.00%       588         Total       2,051       N/A       766         City of Osakis         League of Minnesota Cities       968       12.14%       118         Minnesota Association of Small Cities       368       100.00%       368         Total       1,336       N/A       486         City of Oslo       2       12.14%       40         Minnesota Association of Small Cities       326       12.14%       40         Minnesota Association of Small Cities       158       100.00%       158         Total       484       N/A       198         City of Osseo       33.13%       337         League of Minnesota Cities       1,016       33.13%       337         League of Minnesota Cities       1,837       12.14%       223					
Minnesota Association of Small Cities         140         100.00%         140           Total         413         N/A         173           City of Ortonville           League of Minnesota Cities         1,463         12.14%         178           Minnesota Association of Small Cities         588         100.00%         588           Total         2,051         N/A         766           City of Osakis         Total         968         12.14%         118           Minnesota Association of Small Cities         368         100.00%         368           Total         1,336         N/A         486           City of Oslo         2         158         100.00%         158           League of Minnesota Cities         326         12.14%         40           Minnesota Association of Small Cities         158         100.00%         158           Total         484         N/A         198           City of Osseo         484         N/A         198           City of Osseo         1,016         33.13%         337           League of Minnesota Cities         1,837         12.14%         223	•	of Minnesota Cities	273	12.14%	33
Total         413         N/A         173           City of Ortonville           League of Minnesota Cities         1,463         12.14%         178           Minnesota Association of Small Cities         588         100.00%         588           Total         2,051         N/A         766           City of Osakis           League of Minnesota Cities         968         12.14%         118           Minnesota Association of Small Cities         368         100.00%         368           Total         1,336         N/A         486           City of Oslo         326         12.14%         40           Minnesota Association of Small Cities         326         12.14%         40           Minnesota Association of Small Cities         158         100.00%         158           Total         484         N/A         198           City of Osseo         33.13%         337           League of Minnesota Cities         1,016         33.13%         337           League of Minnesota Cities         1,837         12.14%         223	•			100.00%	
City of Ortonville         League of Minnesota Cities       1,463       12.14%       178         Minnesota Association of Small Cities       588       100.00%       588         Total       2,051       N/A       766         City of Osakis         League of Minnesota Cities       968       12.14%       118         Minnesota Association of Small Cities       368       100.00%       368         Total       1,336       N/A       486         City of Oslo       326       12.14%       40         Minnesota Association of Small Cities       158       100.00%       158         Total       484       N/A       198         City of Osseo         Association of Metropolitan Municipalities       1,016       33.13%       337         League of Minnesota Cities       1,837       12.14%       223					-
League of Minnesota Cities       1,463       12.14%       178         Minnesota Association of Small Cities       588       100.00%       588         Total       2,051       N/A       766         City of Osakis         League of Minnesota Cities       968       12.14%       118         Minnesota Association of Small Cities       368       100.00%       368         Total       1,336       N/A       486         City of Oslo       326       12.14%       40         Minnesota Association of Small Cities       326       12.14%       40         Minnesota Association of Small Cities       158       100.00%       158         Total       484       N/A       198         City of Osseo       33.13%       337         League of Minnesota Cities       1,837       12.14%       223	City of Ortonvil	le			
Minnesota Association of Small Cities         588         100.00%         588           Total         2,051         N/A         766           City of Osakis           League of Minnesota Cities         968         12.14%         118           Minnesota Association of Small Cities         368         100.00%         368           Total         1,336         N/A         486           City of Oslo         2         158         100.00%         158           Minnesota Association of Small Cities         158         100.00%         158           Total         484         N/A         198           City of Osseo         33.13%         337           League of Minnesota Cities         1,016         33.13%         337           League of Minnesota Cities         1,837         12.14%         223			1,463	12.14%	178
City of Osakis         League of Minnesota Cities       968       12.14%       118         Minnesota Association of Small Cities       368       100.00%       368         Total       1,336       N/A       486         City of Oslo         League of Minnesota Cities       326       12.14%       40         Minnesota Association of Small Cities       158       100.00%       158         Total       484       N/A       198         City of Osseo       1,016       33.13%       337         League of Minnesota Cities       1,837       12.14%       223	Minnes	ota Association of Small Cities	588	100.00%	588
League of Minnesota Cities       968       12.14%       118         Minnesota Association of Small Cities       368       100.00%       368         Total       1,336       N/A       486         City of Oslo         League of Minnesota Cities       326       12.14%       40         Minnesota Association of Small Cities       158       100.00%       158         Total       484       N/A       198         City of Osseo       33.13%       337         League of Minnesota Cities       1,837       12.14%       223	T	otal	2,051	N/A	766
Minnesota Association of Small Cities         368         100.00%         368           Total         1,336         N/A         486           City of Oslo           League of Minnesota Cities         326         12.14%         40           Minnesota Association of Small Cities         158         100.00%         158           Total         484         N/A         198           City of Osseo         1,016         33.13%         337           League of Minnesota Cities         1,837         12.14%         223	City of Osakis				
Total         1,336         N/A         486           City of Oslo         City of Oslo           League of Minnesota Cities         326         12.14%         40           Minnesota Association of Small Cities         158         100.00%         158           Total         484         N/A         198           City of Osseo         33.13%         337           League of Minnesota Cities         1,837         12.14%         223	League	of Minnesota Cities	968	12.14%	118
City of Oslo         League of Minnesota Cities       326       12.14%       40         Minnesota Association of Small Cities       158       100.00%       158         Total       484       N/A       198         City of Osseo       City of Osseo         Association of Metropolitan Municipalities       1,016       33.13%       337         League of Minnesota Cities       1,837       12.14%       223	Minnes	ota Association of Small Cities	368	100.00%	368
League of Minnesota Cities       326       12.14%       40         Minnesota Association of Small Cities       158       100.00%       158         Total       484       N/A       198         City of Osseo         Association of Metropolitan Municipalities       1,016       33.13%       337         League of Minnesota Cities       1,837       12.14%       223	T	otal	1,336	N/A	486
Minnesota Association of Small Cities         158         100.00%         158           Total         484         N/A         198           City of Osseo           Association of Metropolitan Municipalities         1,016         33.13%         337           League of Minnesota Cities         1,837         12.14%         223	City of Oslo				
Total         484         N/A         198           City of Osseo         In the special of Metropolitan Municipalities         1,016         33.13%         337           League of Minnesota Cities         1,837         12.14%         223	League	of Minnesota Cities	326	12.14%	40
City of Osseo  Association of Metropolitan Municipalities 1,016 33.13% 337 League of Minnesota Cities 1,837 12.14% 223	Minnes	ota Association of Small Cities	158	100.00%	158
Association of Metropolitan Municipalities 1,016 33.13% 337 League of Minnesota Cities 1,837 12.14% 223	T	otal	484	N/A	198
League of Minnesota Cities         1,837         12.14%         223	City of Osseo				
		• •	1,016	33.13%	337
Total <u>2,853</u> N/A 560	_				
	T	otal	2,853	N/A	560

Table 4
Total Lobbying Expenditures Paid With Association Dues
Listed by Entity

Entity Association Name	Total Dues Paid	Proportion of Dues Used for Lobbying	Total Dues Used for Lobbying
City of Octuandon			
City of Ostrander  League of Minnesota Cities	262	12.14%	32
City of Otsego		12.14/0	
League of Minnesota Cities	4,245	12.14%	515
City of Ottertail			
League of Minnesota Cities	359	12.14%	44
City of Owatonna			
Coalition of Greater Minnesota Cities	3,726	100.00%	3,726
Highway 14 Partnership	800	100.00%	800
League of Minnesota Cities	11,035	12.14%	1,340
Total	15,561	N/A	5,866
City of Palisade			
League of Minnesota Cities	250	12.14%	30_
City of Park Rapids			
League of Minnesota Cities	2,095	12.14%	254
City of Parkers Prairie			
League of Minnesota Cities	727	12.14%	88
City of Paynesville			
League of Minnesota Cities	1,639	12.14%	199
Minnesota Association of Small Cities	630	100.00%	630
Total	2,269	N/A	<u>829</u>
City of Pelican Rapids		400000	
Coalition of Greater Minnesota Cities	497	100.00%	497
Greater Minnesota TIF Group	435	100.00%	435
League of Minnesota Cities	1,405	12.14%	171
Total	2,337	N/A	1,103
City of Pemberton	250	12 140/	20
League of Minnesota Cities	250	12.14%	30
City of Pennock League of Minnesota Cities	407	12.14%	49
Minnesota Association of Small Cities	182	100.00%	182
Total	<del></del>	$\frac{100.00\%}{\text{N/A}}$	231
City of Pequot Lakes			
League of Minnesota Cities	678	12.14%	82
City of Perham			
Coalition of Greater Minnesota Cities	568	100.00%	568
League of Minnesota Cities	1,654	12.14%	201
Total	2,222	$\frac{12.1170}{\text{N/A}}$	769
City of Perley			
League of Minnesota Cities	250	12.14%	30

Table 4
Total Lobbying Expenditures Paid With Association Dues
Listed by Entity

Entity Association Name	Total Dues Paid	Proportion of Dues Used for Lobbying	Total Dues Used for Lobbying
City of Peterson			
League of Minnesota Cities	250	12.14%	30
Minnesota Association of Small Cities	138	100.00%	138
Total	388	N/A	168
City of Pierz			
League of Minnesota Cities	850	12.14%	103
City of Pillager	=======================================		
League of Minnesota Cities	312	12.14%	38
City of Pine City			
League of Minnesota Cities	1,942	12.14%	236
City of Pine Island	<u> </u>		
League of Minnesota Cities	1,591	12.14%	193
City of Pine River			
League of Minnesota Cities	724	12.14%	88
City of Pine Springs			
League of Minnesota Cities	381	12.14%	46
Minnesota Association of Small Cities	174	100.00%	174
Total	555	N/A	220
City of Pipestone			
Coalition of Greater Minnesota Cities	469	100.00%	469
League of Minnesota Cities	3,099	12.14%	376
Total	3,568	N/A	845
City of Plainview			
League of Minnesota Cities	2,053	12.14%	249
City of Plato	206	10 1 10 /	2=
League of Minnesota Cities	306	12.14%	37
Minnesota Association of Small Cities	154	100.00%	154
Total	460	N/A	191
City of Pleasant Lake	250	12 140/	20
League of Minnesota Cities	250	12.14%	30
City of Plummer  League of Minnesota Cities	272	12.14%	33
Minnesota Association of Small Cities	143	100.00%	143
Total	415	$\frac{100.0076}{\text{N/A}}$	176
City of Plymouth	=======================================		
Association of Metropolitan Municipalities	9,934	33.13%	3,291
League of Minnesota Cities	20,127	12.14%	2,443
Municipal Legislative Commission	11,000	70.00%	7,700
Suburban Transit Association	9,500	75.00%	7,125
Total	50,561	N/A	20,559
10111		11/11	

Table 4
Total Lobbying Expenditures Paid With Association Dues
Listed by Entity

Entity Association Name	Total Dues Paid	Proportion of Dues Used for Lobbying	Total Dues Used for Lobbying
City of Porter			
League of Minnesota Cities	250	12.14%	30
City of Preston			
League of Minnesota Cities	1,102	12.14%	134
Minnesota Association of Small Cities	405	100.00%	405
Total	1,507	N/A	539
City of Princeton	<del></del> _		
League of Minnesota Cities	2,719	12.14%	330
City of Prinsburg			
League of Minnesota Cities	418	12.14%	51
Minnesota Association of Small Cities	186	100.00%	186
Total	604	N/A	237
City of Prior Lake			
Association of Metropolitan Municipalities	3,849	33.13%	1,275
League of Minnesota Cities	8,257	12.14%	1,002
Suburban Transit Association	2,864	75.00%	2,148
Total	14,970	N/A	4,425
City of Proctor			
League of Minnesota Cities	2,076	12.14%	252
City of Quamba			
Minnesota Association of Small Cities	115	100.00%	115
City of Racine			
League of Minnesota Cities	298	12.14%_	36
City of Ramsey			
Association of Metropolitan Municipalities	4,518	33.13%	1,497
League of Minnesota Cities	9,819	12.14%	1,192
North Metro Mayors Association	8,891	14.60%	1,298
Total	23,228	N/A	3,987
City of Randall			
League of Minnesota Cities	477	12.14%	58
City of Randolph			• 0
League of Minnesota Cities	321	12.14%	39
City of Ranier	2.50	10 1 10 /	2.0
League of Minnesota Cities	250	12.14%	30
City of Raymond	50.5	10 140/	<i></i>
League of Minnesota Cities	535	12.14%	65
Minnesota Association of Small Cities	217	100.00%	217
Total	752	N/A	282
City of Red Lake Falls	1.002	10 1407	121
League of Minnesota Cities	1,083	12.14%	131

Table 4
Total Lobbying Expenditures Paid With Association Dues
Listed by Entity

Entity Association	on Name	Total Dues Paid	Proportion of Dues Used for Lobbying	Total Dues Used for Lobbying
City of Red Lake	Falls (continued)			
	A Association of Small Cities	396	100.00%	396
Tota		1,479	N/A	527
City of Red Wing				
	of Greater Minnesota Cities	2,854	100.00%	2,854
Coalition	of Utility Cities	3,933	100.00%	3,933
League of	Minnesota Cities	8,794	12.14%	1,068
Tota	al	15,581	N/A	7,855
City of Redwood	Falls			
Coalition	of Greater Minnesota Cities	1,053	100.00%	1,053
Greater M	Cinnesota TIF Group	870	100.00%	870
League of	Minnesota Cities	3,518	12.14%	427
Minnesota	a Environmental Science and Economic Review Board	230	21.00%	48
Tota	al	5,671	N/A	2,398
City of Remer				
League of	Minnesota Cities	314	12.14%	38
City of Renville				
League of	Minnesota Cities	996	12.14%	121
Minnesota	Association of Small Cities	376	100.00%	376
Tota	al	1,372	N/A	497
City of Revere				
League of	Minnesota Cities	250	12.14%	30
	a Association of Small Cities	111	100.00%	111_
Tota	al	361	N/A	141
City of Rice				
•	Minnesota Cities	570	12.14%	69
Minnesota	a Association of Small Cities	220	100.00%	220
Tota	al	790	N/A	289
City of Richfield				
	on of Metropolitan Municipalities	7,778	33.13%	2,577
•	Minnesota Cities	14,692	12.14%	1,784
Tota		22,470	N/A	4,361
City of Richmond				
-	Minnesota Cities	827	12.14%	100
City of Richville				
•	Minnesota Cities	250	12.14%	30
City of Riverton				
•	Minnesota Cities	250	12.14%	30
City of Robbinsda			00.100	
Association	on of Metropolitan Municipalities	4,042	33.13%	1,339

Table 4
Total Lobbying Expenditures Paid With Association Dues
Listed by Entity

Entity As	ssociation Name	Total Dues Paid	Proportion of Dues Used for Lobbying	Total Dues Used for Lobbying
City of Rol	bbinsdale (continued)			
-	eague of Minnesota Cities	8,009	12.14%	972
	orth Metro Mayors Association	6,972	14.60%	1,018
	Total	19,023	N/A	3,329
City of Roo				
•	palition of Greater Minnesota Cities	12,750	100.00%	12,750
Gı	reater Minnesota TIF Group	2,610	100.00%	2,610
	ighway 14 Partnership	800	100.00%	800
	eague of Minnesota Cities	21,493	12.14%	2,609
M	innesota Environmental Science and Economic Review Board	1,575	21.00%	331
	Total	39,228	N/A	19,100
City of Ro	ck Creek			
Le	eague of Minnesota Cities	840	12.14%	102
M	innesota Association of Small Cities	325	100.00%	325
	Total	1,165	N/A	427
City of Ro	ckford			
Le	eague of Minnesota Cities	2,287	12.14%	278
M	innesota Association of Small Cities	741	100.00%	741
	Total	3,028	N/A	1,019
City of Ro				
	eague of Minnesota Cities	524	12.14%	64
M	innesota Association of Small Cities	213	100.00%	213
	Total	737	N/A	277
City of Ro				
	eague of Minnesota Cities	1,435	12.14%	174
City of Rol				
	eague of Minnesota Cities	574	12.14%	70
M	innesota Association of Small Cities	230	100.00%	230
C1. AD	Total	804	N/A	300
City of Ro		2.50	10 1 10 /	2.0
	eague of Minnesota Cities	250	12.14%	30
City of Ros		222	10 1 10 /	4.0
	eague of Minnesota Cities	333	12.14%	40
M	innesota Association of Small Cities	162	100.00%	162
C'4 CD	Total	495	N/A	202
City of Ros		(20	100 000/	(20
	palition of Greater Minnesota Cities	638	100.00%	638
	eague of Minnesota Cities	1,912	12.14%	232
M	innesota Association of Small Cities	681	100.00%	681
	Total	3,231	N/A	1,551

Table 4
Total Lobbying Expenditures Paid With Association Dues
Listed by Entity

Entity	Association Name	Total Dues Paid	Proportion of Dues Used for Lobbying	Total Dues Used for Lobbying
City of	Rosemount			
·	Association of Metropolitan Municipalities	3,563	33.13%	1,180
	League of Minnesota Cities	7,547	12.14%	916
	Suburban Transit Association	2,554	75.00%	1,916
	Total	13,664	N/A	4,012
City of	Roseville			
	Association of Metropolitan Municipalities	7,495	33.13%	2,483
	League of Minnesota Cities	14,705	12.14%	1,785
	Municipal Legislative Commission	8,549	70.00%	5,984
	North Metro 135W Corridor Coalition	16,443	5.08%	836
	Total	47,192	N/A	11,088
City of	Rothsay			
	League of Minnesota Cities	385	12.14%	47
	Minnesota Association of Small Cities	176	100.00%	176
	Total	561	N/A	223
City of	Round Lake			
	League of Minnesota Cities	389	12.14%	47
	Minnesota Association of Small Cities	180	100.00%	180
	Total	569	N/A	227
City of	Royalton			
	League of Minnesota Cities	651	12.14%	79
	Minnesota Association of Small Cities	245	100.00%	245
	Total	896_	N/A	324
City of	Rush City			
	League of Minnesota Cities	1,173	12.14%	142
	Minnesota Association of Small Cities	421	100.00%	421
	Total	1,594	N/A	563
City of	Rushford			
	Coalition of Greater Minnesota Cities	446	100.00%	446
	Greater Minnesota TIF Group	435	100.00%	435
	League of Minnesota Cities	1,167	12.14%	142
	Total	2,048	N/A	1,023
City of	Rushford Village			
	League of Minnesota Cities	540	12.14%	66
City of	Rushmore			
	League of Minnesota Cities	326	12.14%	40
	Minnesota Association of Small Cities	161	100.00%	161
	Total	487	N/A	201
City of	Russell			
	League of Minnesota Cities	342_	12.14%	42

Table 4
Total Lobbying Expenditures Paid With Association Dues
Listed by Entity

Entity Association Name	Total Dues Paid	Proportion of Dues Used for Lobbying	Total Dues Used for Lobbying
City of Ruthton			
League of Minnesota Cities	297	12.14%	36
Minnesota Association of Small Cities	153	100.00%	153
Total	450	N/A	189
City of Rutledge			
League of Minnesota Cities	250	12.14%	30
City of Sabin	<del></del>		
League of Minnesota Cities	412	12.14%	50
City of Sacred Heart			
League of Minnesota Cities	471	12.14%	57
Minnesota Association of Small Cities	203	100.00%	203
Total	674	N/A	260
City of Sanborn			
League of Minnesota Cities	382	12.14%	46
City of Sandstone			
League of Minnesota Cities	1,455	12.14%	177
Minnesota Association of Small Cities	492	100.00%	492
Total	1,947	N/A	669
City of Sargeant			
League of Minnesota Cities	250	12.14%	30
City of Sartell			
Coalition of Greater Minnesota Cities	1,543	100.00%	1,543
Greater Minnesota TIF Group	470	100.00%	470
League of Minnesota Cities	5,316	12.14%	645
Total	7,329	N/A	2,658
City of Sauk Centre			
League of Minnesota Cities	2,633	12.14%	320
Minnesota Association of Small Cities	887	100.00%	887
Total	3,520	N/A	1,207
City of Sauk Rapids			
Coalition of Greater Minnesota Cities	1,777	100.00%	1,777
League of Minnesota Cities	5,878	12.14%	714
Total	7,655	N/A	2,491
City of Savage			
Association of Metropolitan Municipalities	4,224	33.13%	1,399
League of Minnesota Cities	9,341	12.14%	1,134
Suburban Transit Association	3,200	75.00%	2,400
Total	16,765	N/A	4,933
City of Scanlon			
League of Minnesota Cities	672	12.14%	82

Table 4
Total Lobbying Expenditures Paid With Association Dues
Listed by Entity

Entity Association Name	Total Dues Paid	Proportion of Dues Used for Lobbying	Total Dues Used for Lobbying
City of Scanlon (continued)			
Minnesota Association of Small Cities	259	100.00%	259
Total	931	N/A	341
City of Seaforth			
League of Minnesota Cities	250	12.14%	30
City of Sebeka		=======================================	
League of Minnesota Cities	520	12.14%	63
Minnesota Association of Small Cities	213	100.00%	213
Total	733	N/A	276
City of Sedan			
League of Minnesota Cities	250	12.14%	30
City of Shafer			
League of Minnesota Cities	349	12.14%	42
Minnesota Association of Small Cities	164	100.00%	164
Total	513	N/A	206
City of Shakopee			
Association of Metropolitan Municipalities	4,027	33.13%	1,334
Coalition of Utility Cities	328	100.00%	328
League of Minnesota Cities	8,881	12.14%	1,078
Suburban Transit Association	3,062	75.00%	2,297
Total	16,298	N/A	5,037
City of Shelly			
League of Minnesota Cities	250	12.14%	30_
City of Sherburn			
League of Minnesota Cities	808	12.14%	98
Minnesota Association of Small Cities	321	100.00%	321
Total	1,129	N/A	419
City of Shevlin			
League of Minnesota Cities	250	12.14%	30
City of Shoreview			
League of Minnesota Cities	12,501	12.14%	1,518
Municipal Legislative Commission	6,595	70.00%	4,617
North Metro 135W Corridor Coalition	11,352	5.08%	577
Total	30,448	N/A	6,712
City of Shorewood			
Association of Metropolitan Municipalities	2,202	33.13%	730
League of Minnesota Cities	4,482	12.14%	544
Total	6,684	N/A	1,274
City of Silver Bay			
Minnesota Association of Small Cities	486	100.00%	486

Table 4
Total Lobbying Expenditures Paid With Association Dues
Listed by Entity

Entity Association Name	Total Dues Paid	Proportion of Dues Used for Lobbying	Total Dues Used for Lobbying
City of Silver Bay (continued)			
Range Association of Municipalities & Schools	330	50.00%	165
Total	816	N/A	651
City of Silver Lake			
League of Minnesota Cities	619	12.14%	75
Minnesota Association of Small Cities	242	100.00%	242
Total	861	N/A	317
City of Silverbay	=======================================		
League of Minnesota Cities	1,451	12.14%	176
City of Skyline	= -,		
League of Minnesota Cities	311	12.14%	38
Minnesota Association of Small Cities	155	100.00%	155
Total	466	N/A	193
City of Slayton			
League of Minnesota Cities	1,514	12.14%	184
Minnesota Association of Small Cities	572	100.00%	572
Total	2,086	N/A	756
City of Sleepy Eye			
League of Minnesota Cities	2,555	12.14%	310
City of Sobieski			
League of Minnesota Cities	250	12.14%	30
City of Solway	<u>======</u>		
League of Minnesota Cities	250	12.14%	30
City of South Haven			
League of Minnesota Cities	250	12.14%	30
Minnesota Association of Small Cities	128	100.00%	128
Total	378	N/A	158
City of South St. Paul			
League of Minnesota Cities	10,779	12.14%	1,309
City of Spicer	<del></del>		
League of Minnesota Cities	862	12.14%	105
City of Spring Grove	=======================================		
League of Minnesota Cities	899	12.14%	109
Minnesota Association of Small Cities	350	100.00%	350
Total	1,249	N/A	459
City of Spring Hill			
League of Minnesota Cities	250	12.14%	30
City of Spring Lake Park	<del></del> -		
Association of Metropolitan Municipalities	2,162	33.13%	716
League of Minnesota Cities	4,538	12.14%	551
5	<i>,</i>		

Table 4
Total Lobbying Expenditures Paid With Association Dues
Listed by Entity

Entity Association Name	Total Dues Paid	Proportion of Dues Used for Lobbying	Total Dues Used for Lobbying
City of Spring Lake Park (continued)			
North Metro Mayors Association	2,411	14.60%	352
Total	9,111	N/A	1,619
City of Spring Park			
Association of Metropolitan Municipalities	647	33.13%	214
League of Minnesota Cities	1,295	12.14%	157
Minnesota Association of Small Cities	462	100.00%	462
Total	2,404	N/A	833
City of Spring Valley			
League of Minnesota Cities	1,730	12.14%	210
Minnesota Association of Small Cities	633	100.00%	633
Total	2,363	N/A	843
City of Springfield			
League of Minnesota Cities	1,539	12.14%	187
Minnesota Association of Small Cities	583	100.00%	583
Total	2,122	N/A	770
City of Squaw Lake			
League of Minnesota Cities	250	12.14%	30
City of Stacy			
League of Minnesota Cities	932	12.14%	113
City of Staples	932	12.14/0	=======
Coalition of Greater Minnesota Cities	577	100.00%	577
	2,053	12.14%	249
League of Minnesota Cities Total	$\frac{2,033}{2,630}$	$\frac{12.1470}{\text{N/A}}$	826
City of Starbuck		N/A	
·	071	12 140/	106
League of Minnesota Cities	871	12.14%	106
City of Steen	250	12 140/	20
League of Minnesota Cities	250_	12.14%	30
City of Stephen  League of Minnesota Cities	543	12 140/	66
C C		12.14%	66
Minnesota Association of Small Cities	222	100.00%	222
Total	765	N/A	288
City of Stewart	165	12 140/	5.0
League of Minnesota Cities	465	12.14%	56
Minnesota Association of Small Cities	198	100.00%	198
Total	663	N/A	254
City of Stewartville	001	100.000/	001
Coalition of Greater Minnesota Cities	901	100.00%	901
League of Minnesota Cities	3,516	12.14%	427
Total	4,417	N/A	1,328

Table 4
Total Lobbying Expenditures Paid With Association Dues
Listed by Entity

Entity Association Name	Total Dues Paid	Proportion of Dues Used for Lobbying	Total Dues Used for Lobbying
City of Stillwater			
Association of Metropolitan Municipalities	4,397	33.13%	1,457
League of Minnesota Cities	8,923	12.14%	1,083
Total	13,320	N/A	2,540
City of Stockton			
League of Minnesota Cities	478	12.14%	58
Minnesota Association of Small Cities	203	100.00%	203
Total	681	N/A	261
City of Storden			
League of Minnesota Cities	264	12.14%	32_
City of Strandquist			
League of Minnesota Cities	250	12.14%	30_
City of Sturgeon Lake			
League of Minnesota Cities	258	12.14%	31
City of St. Anthony			
Association of Metropolitan Municipalities	2,610	33.13%	865
League of Minnesota Cities	5,245	12.14%	637
Total	7,855	N/A	1,502_
City of St. Bonifacius			
League of Minnesota Cities	1,246	12.14%	151
City of St. Charles			
Coalition of Greater Minnesota Cities	686	100.00%	686
Greater Minnesota TIF Group	435	100.00%	435
League of Minnesota Cities	2,134	12.14%	259
Minnesota Association of Small Cities	732	100.00%	732
Total	3,987	N/A	2,112
City of St. Clair			
League of Minnesota Cities	564	12.14%	68
Minnesota Association of Small Cities	224	100.00%	224
Total	788	N/A	292
City of St. Cloud		400000	40.5
Coalition of Greater Minnesota Cities	10,678	100.00%	10,678
League of Minnesota Cities	19,858	12.14%	2,411
Minnesota Environmental Science and Economic Review Board	1,295	21.00%	272
Total	31,831	N/A	13,361
City of St. Francis	4.40.5	22.120/	206
Association of Metropolitan Municipalities	1,195	33.13%	396
League of Minnesota Cities	2,706	12.14%	329
Minnesota Association of Small Cities	825	100.00%	825
Total	4,726	N/A	1,550

Table 4
Total Lobbying Expenditures Paid With Association Dues
Listed by Entity

Entity Association Name	Total Dues Paid	Proportion of Dues Used for Lobbying	Total Dues Used for Lobbying
City of St. Hilaire			
League of Minnesota Cities	281	12.14%	34
Minnesota Association of Small Cities	147	100.00%	147
Total	428	N/A	181
City of St. James			
Coalition of Greater Minnesota Cities	924	100.00%	924
League of Minnesota Cities	3,000	12.14%	364
Minnesota Association of Small Cities	1,005	100.00%	1,005
Total	4,929	N/A	2,293
City of St. Joseph			
League of Minnesota Cities	3,117	12.14%	378
City of St. Leo			
League of Minnesota Cities	250	12.14%	30
Minnesota Association of Small Cities	111	100.00%	111
Total	361	N/A	141
City of St. Louis Park			
Association of Metropolitan Municipalities	8,682	33.13%	2,876
League of Minnesota Cities	17,484	12.14%	2,123
Total	26,166	N/A	4,999
City of St. Martin			
League of Minnesota Cities	274	12.14%	33
Minnesota Association of Small Cities	145	100.00%	145
Total	419	N/A	178
City of St. Mary's Point			
League of Minnesota Cities	318	12.14%	39
City of St. Michael			
League of Minnesota Cities	4,825	12.14%	586_
City of St. Paul			
Association of Metropolitan Municipalities	18,251	33.13%	6,047
League of Minnesota Cities	36,451	12.14%	4,425
Total	54,702	N/A	10,472
City of St. Paul Park			
Association of Metropolitan Municipalities	1,699	33.13%	563
League of Minnesota Cities	3,420	12.14%	415
Total	5,119	N/A	978
City of St. Peter			
Coalition of Greater Minnesota Cities	1,399	100.00%	1,399
League of Minnesota Cities	5,990	12.14%	727
Total	7,389	N/A	2,126

Table 4
Total Lobbying Expenditures Paid With Association Dues
Listed by Entity

City of St. Rosa         250         12.14%         30           City of St. Stephen         250         12.14%         76           City of St. Stephen         629         12.14%         76           City of Sunburg         250         12.14%         30           League of Minnesota Cities         250         12.14%         30           Minnesota Association of Small Cities         112         100.00%         112           Total         362         N/A         142           City of Sunfish Lake           Total         195         33.13%         65           League of Minnesota Cities         404         12.14%         40           Total         297         N/A         114           Eague of Minnesota Cities         297         12.14%         36           Minnesota Association of Small Cities         297         12.14%         36           Minnesota Association of Small Cities         293         12.14%         36           City of Taconite         293         12.14%         36           League of Minnesota Cities         293         12.14%         36           Minnesota Association of Small Cities         250         12.14%	Entity Association Name	Total Dues Paid	Proportion of Dues Used for Lobbying	Total Dues Used for Lobbying
League of Minnesota Cities         250         12.14%         30           City of St. Stephen         8629         12.14%         76           City of Sunburg         250         12.14%         30           League of Minnesota Cities         250         12.14%         30           Minnesota Association of Small Cities         112         100.00%         112           Total         362         N/A         142           City of Sunfish Lake           Association of Metropolitan Municipalities         195         33.13%         65           League of Minnesota Cities         404         12.14%         49           Total         599         N/A         114           City of Swanville         297         12.14%         36           League of Minnesota Cities         297         12.14%         36           Minnesota Association of Small Cities         150         100.00%         150           League of Minnesota Cities         293         12.14%         36           Minnesota Association of Small Cities         25         50.00%         103           Total         25         12.14%         36           City of Tamarac         25         12.14% <t< td=""><td>City of St. Doso</td><td></td><td></td><td></td></t<>	City of St. Doso			
City of St. Stephen         629         12.14%         76           City of Sumburg         250         12.14%         30           League of Minnesota Cities         250         12.14%         30           Minnesota Association of Small Cities         112         100.00%         112           Total         362         N/A         142           City of Sunfish Lake           Association of Metropolitan Municipalities         195         33.13%         65           League of Minnesota Cities         404         21.214%         49           Total         599         N/A         114           City of Swanville         297         12.14%         49           League of Minnesota Cities         297         12.14%         36           Minnesota Association of Small Cities         150         100.00%         150           City of Taconite         293         12.14%         36           League of Minnesota Cities         293         12.14%         36           Minnesota Association of Small Cities         151         100.00%         151           Range Association of Municipalities Schools         255         12.14%         30           City of Tamarack         250	·	250	12 14%	30
League of Minnesota Cities         629         12.14%         76           City of Sumburg         250         12.14%         30           Minnesota Association of Small Cities         112         100.00%         112           Total         362         N/A         142           City of Sunfish Lake           Association of Metropolitan Municipalities         195         33.13%         65           League of Minnesota Cities         404         12.14%         49           Total         599         N/A         114           City of Samulle           League of Minnesota Cities         297         12.14%         36           Minnesota Association of Small Cities         150         100.00%         150           Total         47         N/A         186           City of Taconite         293         12.14%         36           Minnesota Association of Small Cities         151         100.00%         151           Range Association of Small Cities         250         12.14%         36           City of Tamato         250         12.14%         30           City of Taunton         250         12.14%         30           City of Taunton			12.14/0	
City of Sunburg         250         12.14%         30           Minnesota Association of Small Cities         112         100.00%         112           Total         362         N/A         142           City of Sunfish Lake           Association of Metropolitan Municipalities         195         33.13%         65           League of Minnesota Cities         404         12.14%         49           Total         599         N/A         114           City of Swanville           League of Minnesota Cities         297         12.14%         36           Minnesota Association of Small Cities         150         100.00%         150           Total         447         N/A         186           City of Taconite           League of Minnesota Cities         293         12.14%         36           Minnesota Association of Small Cities         151         100.00%         151           Range Association of Municipalities & Schools         205         50.00%         103           Total         250         12.14%         30           City of Tamarack         250         12.14%         30           League of Minnesota Cities         250         12	•	629	12 14%	76
League of Minnesota Cities         250         12.14%         30           Minnesota Association of Small Cities         112         100.00%         112           Total         362         N/A         142           City of Sunfish Lake           Association of Metropolitan Municipalities         195         33.13%         65           League of Minnesota Cities         404         12.14%         49           Total         297         N/A         114           City of Swanville           League of Minnesota Cities         297         12.14%         36           Minnesota Association of Small Cities         297         12.14%         36           Minnesota Association of Small Cities         293         12.14%         36           Minnesota Association of Small Cities         293         12.14%         36           Minnesota Association of Small Cities         205         50.00%         103           Total         250         12.14%         30           City of Taunton         250         12.14%         30           City of Taylors Falls         250         12.14%         36           League of Minnesota Cities         250         12.14%         36 <td></td> <td></td> <td>=======================================</td> <td></td>			=======================================	
Minnesota Association of Small Cities         112         100.00%         112           Total         362         N/A         142           City of Sunfish Lake         195         33.13%         65           Association of Metropolitan Municipalities         195         33.13%         65           League of Minnesota Cities         404         12.14%         49           Total         599         N/A         114           City of Swanville         297         12.14%         36           League of Minnesota Cities         150         100.00%         150           Minnesota Association of Small Cities         293         12.14%         36           Eague of Minnesota Cities         293         12.14%         36           Minnesota Association of Small Cities         295         12.14%         36           Minnesota Association of Municipalities & Schools         205         50.00%         103           Total         250         12.14%         30           City of Tamarack         250         12.14%         30           League of Minnesota Cities         250         12.14%         36           City of Taylors Falls         250         12.14%         76      <	•	250	12.14%	30
City of Sunfish Lake       195       33.13%       65         Association of Metropolitan Municipalities       195       33.13%       65         League of Minnesota Cities       599       N/A       114         City of Swanville         League of Minnesota Cities       297       12.14%       36         Minnesota Association of Small Cities       150       100.00%       150         Total       447       N/A       186         City of Taconite         League of Minnesota Cities       293       12.14%       36         Minnesota Association of Small Cities       151       100.00%       151         Range Association of Municipalities & Schools       205       50.00%       103         Total       649       N/A       290         City of Tamarack       250       12.14%       30         League of Minnesota Cities       250       12.14%       30         City of Tauton       250       12.14%       30         League of Minnesota Cities       250       12.14%       76         Minnesota Association of Small Cities       240       100.00%       240         City of Tenstrike       250       12.14%       30 <td>· · · · · · · · · · · · · · · · · · ·</td> <td>112</td> <td></td> <td></td>	· · · · · · · · · · · · · · · · · · ·	112		
City of Sunfish Lake       195       33.13%       65         Association of Metropolitan Municipalities       195       33.13%       65         League of Minnesota Cities       599       N/A       114         City of Swanville         League of Minnesota Cities       297       12.14%       36         Minnesota Association of Small Cities       150       100.00%       150         Total       447       N/A       186         City of Taconite         League of Minnesota Cities       293       12.14%       36         Minnesota Association of Small Cities       151       100.00%       151         Range Association of Municipalities & Schools       205       50.00%       103         Total       649       N/A       290         City of Tamarack       250       12.14%       30         League of Minnesota Cities       250       12.14%       30         City of Tauton       250       12.14%       30         League of Minnesota Cities       250       12.14%       76         Minnesota Association of Small Cities       240       100.00%       240         City of Tenstrike       250       12.14%       30 <td></td> <td>362</td> <td></td> <td></td>		362		
Association of Metropolitan Municipalities         195         33.13%         65           League of Minnesota Cities         404         12.14%         49           Total         59         N/A         114           City of Swanville           League of Minnesota Cities         297         12.14%         36           Minnesota Association of Small Cities         150         100.00%         150           Total         447         N/A         186           City of Taconite         293         12.14%         36           Minnesota Association of Small Cities         151         100.00%         151           Range Association of Municipalities & Schools         205         50.00%         103           Total         250         12.14%         30           City of Tamarack         250         12.14%         30           City of Taunton         250         12.14%         30           City of Tauton         250         12.14%         30           City of Taylors Falls         240         100.00%         240           League of Minnesota Cities         250         12.14%         30           City of Tentic         250         12.14%         30	City of Sunfish Lake			
League of Minnesota Cities         404         12.14%         49           Total         599         N/A         114           City of Swan/Incressor         297         12.14%         36           Minnesota Association of Small Cities         150         100.00%         150           Total         447         N/A         186           City of Taconite         293         12.14%         36           Minnesota Association of Small Cities         151         100.00%         151           Range Association of Small Cities         151         100.00%         103           Total         649         N/A         290           City of Tamarack         250         12.14%         30           City of Taunton         250         12.14%         30           City of Taylors Falls         250         12.14%         30           City of Taylors Falls         240         100.00%         240           City of Taylors Falls         240         100.00%         240           City of Tenstrike         250         12.14%         30           City of Tenstrike         250         12.14%         30 </td <td>·</td> <td>195</td> <td>33.13%</td> <td>65</td>	·	195	33.13%	65
City of Swanville         297         12.14%         36           Minnesota Association of Small Cities         150         100.00%         150           Total         447         N/A         186           City of Taconite           League of Minnesota Cities         293         12.14%         36           Minnesota Association of Small Cities         151         100.00%         151           Range Association of Municipalities & Schools         205         50.00%         103           Total         649         N/A         290           City of Tamarack           League of Minnesota Cities         250         12.14%         30           City of Taulon           League of Minnesota Cities         250         12.14%         30           City of Taylors Falls           League of Minnesota Cities         624         12.14%         76           Minnesota Association of Small Cities         250         12.14%         30           City of Taylors Falls           League of Minnesota Cities         250         12.14%         30           City of Tenstrike           League of Minnesota Cities         250         12.14%         <		404	12.14%	49
League of Minnesota Cities         297         12.14%         36           Minnesota Association of Small Cities         150         100.00%         150           Total         447         N/A         186           City of Taconite           League of Minnesota Cities         293         12.14%         36           Minnesota Association of Small Cities         151         100.00%         151           Range Association of Municipalities & Schools         205         50.00%         103           Total         649         N/A         290           City of Tamarack         250         12.14%         30           City of Taunton         250         12.14%         30           City of Taylors Falls         250         12.14%         30           City of Taylors Falls         240         100.00%         24           League of Minnesota Cities         240         100.00%         24           Total         864         N/A         316           City of Tenstrike           League of Minnesota Cities         250         12.14%         30           City of Thief River Falls         2,062         100.00%         2	Total	599	N/A	114
Minnesota Association of Small Cities         150         100.00%         150           Total         447         N/A         186           City of Taconite           League of Minnesota Cities         293         12.14%         36           Minnesota Association of Small Cities         151         100.00%         151           Range Association of Municipalities & Schools         205         50.00%         103           Total         649         N/A         290           City of Tamarack           League of Minnesota Cities         250         12.14%         30           City of Taylors Falls         250         12.14%         30           City of Taylors Falls         250         12.14%         76           Minnesota Association of Small Cities         240         100.00%         240           Total         864         N/A         316           City of Tenstrike           League of Minnesota Cities         250         12.14%         30           City of Thief River Falls           Coalition of Greater Minnesota Cities         2,062         100.00%         2,062           League of Minnesota Cities         5,199         1	City of Swanville			
Total         447         N/A         186           City of Taconite         293         12.14%         36           Minnesota Association of Small Cities         151         100.00%         151           Range Association of Municipalities & Schools         205         50.00%         103           Total         649         N/A         290           City of Tamarack           League of Minnesota Cities         250         12.14%         30           City of Taunton         250         12.14%         30           City of Taylors Falls           League of Minnesota Cities         624         12.14%         76           Minnesota Association of Small Cities         240         100.00%         240           Total         864         N/A         316           City of Tenstrike           League of Minnesota Cities         250         12.14%         30           City of Thief River Falls         250         12.14%         30           Coalition of Greater Minnesota Cities         250         12.14%         30           City of Thief River Falls         2,062         100.00%         2,062           League of Minnesota Cities         5,1	League of Minnesota Cities	297	12.14%	36
City of Taconite         293         12.14%         36           Minnesota Association of Small Cities         151         100.00%         151           Range Association of Municipalities & Schools         205         50.00%         103           Total         649         N/A         290           City of Tamarack           League of Minnesota Cities         250         12.14%         30           City of Taunton         250         12.14%         30           City of Taylors Falls           League of Minnesota Cities         624         12.14%         76           Minnesota Association of Small Cities         240         100.00%         240           Total         864         N/A         316           City of Tenstrike           League of Minnesota Cities         250         12.14%         30           City of Thief River Falls           Coalition of Greater Minnesota Cities         2,062         100.00%         2,062           League of Minnesota Cities         5,199         12.14%         631           Total         7,261         N/A         2,693           City of Thomson           League of Minnesota Cities </td <td>Minnesota Association of Small Cities</td> <td>150</td> <td>100.00%</td> <td>150</td>	Minnesota Association of Small Cities	150	100.00%	150
League of Minnesota Cities         293         12.14%         36           Minnesota Association of Small Cities         151         100.00%         151           Range Association of Municipalities & Schools         205         50.00%         103           Total         649         N/A         290           City of Tamarack         250         12.14%         30           City of Taunton         250         12.14%         30           City of Taylors Falls         250         12.14%         76           Minnesota Association of Small Cities         624         12.14%         76           Minnesota Association of Small Cities         240         100.00%         240           Total         864         N/A         316           City of Tenstrike           League of Minnesota Cities         250         12.14%         30           City of Thief River Falls           Coalition of Greater Minnesota Cities         2,062         100.00%         2,062           League of Minnesota Cities         5,199         12.14%         631           Total         7,261         N/A         2,693           City of Thomson	Total	447	N/A	186
Minnesota Association of Small Cities         151         100.00%         151           Range Association of Municipalities & Schools         205         50.00%         103           Total         649         N/A         290           City of Tamarack           League of Minnesota Cities         250         12.14%         30           City of Taunton         250         12.14%         30           City of Taylors Falls         525         12.14%         76           League of Minnesota Cities         624         12.14%         76           Minnesota Association of Small Cities         240         100.00%         240           Total         864         N/A         316           City of Tenstrike           League of Minnesota Cities         250         12.14%         30           City of Thief River Falls           Coalition of Greater Minnesota Cities         2,062         100.00%         2,062           League of Minnesota Cities         5,199         12.14%         631           Total         7,261         N/A         2,693           City of Thomson         2         2         2         2         2         2 <td>City of Taconite</td> <td><del></del></td> <td></td> <td></td>	City of Taconite	<del></del>		
Range Association of Municipalities & Schools         205         50.00%         103           Total         649         N/A         290           City of Tamarack           League of Minnesota Cities         250         12.14%         30           City of Taunton           League of Minnesota Cities         250         12.14%         30           City of Taylors Falls           League of Minnesota Cities         624         12.14%         76           Minnesota Association of Small Cities         240         100.00%         240           Total         864         N/A         316           City of Tenstrike           League of Minnesota Cities         250         12.14%         30           City of Thief River Falls         2,062         100.00%         2,062           League of Minnesota Cities         5,199         12.14%         631           Total         7,261         N/A         2,693           City of Thomson           League of Minnesota Cities         250         12.14%         631           Acception of Thomson         250         12.14%         30	League of Minnesota Cities	293	12.14%	36
Total         649         N/A         290           City of Tamarack         Usegue of Minnesota Cities         250         12.14%         30           City of Taunton         Usegue of Minnesota Cities         250         12.14%         30           City of Taylors Falls           League of Minnesota Cities         624         12.14%         76           Minnesota Association of Small Cities         240         100.00%         240           Total         864         N/A         316           City of Tenstrike         Usegue of Minnesota Cities         250         12.14%         30           City of Thief River Falls         2,062         100.00%         2,062           League of Minnesota Cities         2,062         100.00%         2,062           League of Minnesota Cities         5,199         12.14%         631           Total         7,261         N/A         2,693           City of Thomson         250         12.14%         30	Minnesota Association of Small Cities	151	100.00%	151
City of Tamarack         250         12.14%         30           City of Taunton         250         12.14%         30           League of Minnesota Cities         250         12.14%         30           City of Taylors Falls         624         12.14%         76           Minnesota Association of Small Cities         240         100.00%         240           Total         864         N/A         316           City of Tenstrike         250         12.14%         30           City of Thief River Falls         250         12.14%         30           City of Thief River Falls         2,062         100.00%         2,062           League of Minnesota Cities         2,062         100.00%         2,062           League of Minnesota Cities         5,199         12.14%         631           Total         7,261         N/A         2,693           City of Thomson         250         12.14%         30	Range Association of Municipalities & Schools	205	50.00%	103
League of Minnesota Cities         250         12.14%         30           City of Taunton         250         12.14%         30           City of Taylors Falls         250         12.14%         30           League of Minnesota Cities         624         12.14%         76           Minnesota Association of Small Cities         240         100.00%         240           Total         864         N/A         316           City of Tenstrike         250         12.14%         30           City of Thief River Falls         250         12.14%         30           City of Thief River Falls         2,062         100.00%         2,062           League of Minnesota Cities         2,062         100.00%         2,062           League of Minnesota Cities         5,199         12.14%         631           Total         7,261         N/A         2,693           City of Thomson         250         12.14%         30	Total	649	N/A	290
City of Taunton	City of Tamarack			
League of Minnesota Cities         250         12.14%         30           City of Taylors Falls         City of Taylors Falls           League of Minnesota Cities         624         12.14%         76           Minnesota Association of Small Cities         240         100.00%         240           Total         864         N/A         316           City of Tenstrike           League of Minnesota Cities         250         12.14%         30           City of Thief River Falls         2,062         100.00%         2,062           League of Minnesota Cities         5,199         12.14%         631           Total         7,261         N/A         2,693           City of Thomson         League of Minnesota Cities         250         12.14%         30	League of Minnesota Cities	250	12.14%	30_
City of Taylors Falls         League of Minnesota Cities       624       12.14%       76         Minnesota Association of Small Cities       240       100.00%       240         Total       864       N/A       316         City of Tenstrike         League of Minnesota Cities       250       12.14%       30         City of Thief River Falls         Coalition of Greater Minnesota Cities       2,062       100.00%       2,062         League of Minnesota Cities       5,199       12.14%       631         Total       7,261       N/A       2,693         City of Thomson         League of Minnesota Cities       250       12.14%       30	City of Taunton			
League of Minnesota Cities       624       12.14%       76         Minnesota Association of Small Cities       240       100.00%       240         Total       864       N/A       316         City of Tenstrike         League of Minnesota Cities       250       12.14%       30         City of Thief River Falls         Coalition of Greater Minnesota Cities       2,062       100.00%       2,062         League of Minnesota Cities       5,199       12.14%       631         Total       7,261       N/A       2,693         City of Thomson         League of Minnesota Cities       250       12.14%       30	League of Minnesota Cities	250	12.14%	30
Minnesota Association of Small Cities         240         100.00%         240           Total         864         N/A         316           City of Tenstrike           League of Minnesota Cities         250         12.14%         30           City of Thief River Falls           Coalition of Greater Minnesota Cities         2,062         100.00%         2,062           League of Minnesota Cities         5,199         12.14%         631           Total         7,261         N/A         2,693           City of Thomson           League of Minnesota Cities         250         12.14%         30	City of Taylors Falls			
Total         864         N/A         316           City of Tenstrike         League of Minnesota Cities         250         12.14%         30           City of Thief River Falls           Coalition of Greater Minnesota Cities         2,062         100.00%         2,062           League of Minnesota Cities         5,199         12.14%         631           Total         7,261         N/A         2,693           City of Thomson         250         12.14%         30	League of Minnesota Cities	624	12.14%	76
City of Tenstrike	Minnesota Association of Small Cities	240	100.00%	240_
League of Minnesota Cities       250       12.14%       30         City of Thief River Falls         Coalition of Greater Minnesota Cities       2,062       100.00%       2,062         League of Minnesota Cities       5,199       12.14%       631         Total       7,261       N/A       2,693         City of Thomson         League of Minnesota Cities       250       12.14%       30	Total	864	N/A	316
City of Thief River Falls         Coalition of Greater Minnesota Cities       2,062       100.00%       2,062         League of Minnesota Cities       5,199       12.14%       631         Total       7,261       N/A       2,693         City of Thomson         League of Minnesota Cities       250       12.14%       30	·			
Coalition of Greater Minnesota Cities       2,062       100.00%       2,062         League of Minnesota Cities       5,199       12.14%       631         Total       7,261       N/A       2,693         City of Thomson         League of Minnesota Cities       250       12.14%       30		250	12.14%	30_
League of Minnesota Cities       5,199       12.14%       631         Total       7,261       N/A       2,693         City of Thomson         League of Minnesota Cities       250       12.14%       30				
Total         7,261         N/A         2,693           City of Thomson         250         12.14%         30		2,062		•
City of Thomson League of Minnesota Cities 250 12.14% 30	<del>-</del>			
League of Minnesota Cities 250 12.14% 30		7,261	<u>N/A</u>	2,693
	e			
	Minnesota Association of Small Cities	117	100.00%	117_
Total <u>367 N/A</u> <u>147</u>	Total	<u> 367</u>	N/A	147_

Table 4
Total Lobbying Expenditures Paid With Association Dues
Listed by Entity

Entity Association Name	Total Dues Paid	Proportion of Dues Used for Lobbying	Total Dues Used for Lobbying
City of Tintah			
League of Minnesota Cities	250	12.14%	30
City of Tonka Bay			
League of Minnesota Cities	1,082	12.14%	131
City of Tower			
League of Minnesota Cities	413	12.14%	50
Minnesota Association of Small Cities	185	100.00%	185
Range Association of Municipalities & Schools	205	50.00%	103
Total	803	N/A	338
City of Tracy			
League of Minnesota Cities	1,434	12.14%	174
Minnesota Association of Small Cities	553	100.00%	553
Total	1,987	N/A	727
City of Trail			
League of Minnesota Cities	250	12.14%	30
City of Trimont			
League of Minnesota Cities	570	12.14%	69
Minnesota Association of Small Cities	231	100.00%	231
Total	801	N/A	300
City of Trommald			
League of Minnesota Cities	250	12.14%	30
City of Truman			
League of Minnesota Cities	932	12.14%	113
City of Twin Lakes			
League of Minnesota Cities	250	12.14%	30_
City of Twin Valley			
League of Minnesota Cities	619	12.14%	75
Minnesota Association of Small Cities	262	100.00%	262
Total	881	N/A	337
City of Two Harbors			
League of Minnesota Cities	2,430	12.14%	295
Minnesota Association of Small Cities	845	100.00%	845
Range Association of Municipalities & Schools	330	50.00%	165
Total	3,605	N/A	1,305
City of Tyler			
League of Minnesota Cities	901	12.14%	109
Minnesota Association of Small Cities	350	100.00%	350
Total	1,251	N/A	459
City of Ulen			
League of Minnesota Cities	441	12.14%	54

Table 4
Total Lobbying Expenditures Paid With Association Dues
Listed by Entity

Entity	Association Name	Total Dues Paid	Proportion of Dues Used for Lobbying	Total Dues Used for Lobbying
City of	Ulen (continued)			
3	Minnesota Association of Small Cities	193	100.00%	193
	Total	634	N/A	247
City of	Underwood			
•	League of Minnesota Cities	291	12.14%	35
	Minnesota Association of Small Cities	144	100.00%	144
	Total	435	N/A	179
City of	Upsala	<del></del>		
•	League of Minnesota Cities	356	12.14%	43
	Minnesota Association of Small Cities	161	100.00%	161
	Total	517	N/A	204
City of				
	League of Minnesota Cities	250	12.14%	30
	Minnesota Association of Small Cities	131	100.00%	131
	Total	381	N/A	161
City of	Vadnais Heights			
	League of Minnesota Cities	7,611	12.14%	924
City of	Vergas			
•	League of Minnesota Cities	271	12.14%	33
City of	Vermillion			
•	League of Minnesota Cities	424	12.14%	51
	Minnesota Association of Small Cities	187	100.00%	187
	Total	611	N/A	238
City of	Verndale			
•	League of Minnesota Cities	453	12.14%	55
	Minnesota Association of Small Cities	196	100.00%	196
	Total	649	N/A	251
City of	Vernon Center			
•	League of Minnesota Cities	305	12.14%	37
City of		=======================================		
·	League of Minnesota Cities	304	12.14%	37
City of	Victoria	=======================================		
·	Association of Metropolitan Municipalities	1,148	33.13%	380
	League of Minnesota Cities	2,596	12.14%	315
	Total	3,744	N/A	695
City of				
·	League of Minnesota Cities	250	12.14%	30
City of	Villard	<del></del>		
v	League of Minnesota Cities	250	12.14%	30

Table 4
Total Lobbying Expenditures Paid With Association Dues
Listed by Entity

Entity Association Name	Total Dues Paid	Proportion of Dues Used for Lobbying	Total Dues Used for Lobbying
City of Villard (continued)			
Minnesota Association of Small Cities	136	100.00%	136
Total	386	N/A	166
City of Vining			
League of Minnesota Cities	250	12.14%	30
Minnesota Association of Small Cities	106	100.00%	106
Total	356	N/A	136
City of Virginia	<del></del>		
Coalition of Greater Minnesota Cities	1,309	100.00%	1,309
League of Minnesota Cities	5,613	12.14%	681
Range Association of Municipalities & Schools	406	50.00%	203
Total	7,328	N/A	2,193
City of Wabasha			
League of Minnesota Cities	1,784	12.14%	217
Minnesota Association of Small Cities	639	100.00%	639
Total	2,423	N/A	856
City of Wabasso			
League of Minnesota Cities	545	12.14%	66
City of Waconia	<u>======</u>		
League of Minnesota Cities	3,563	12.14%	433
City of Wadena			
Coalition of Greater Minnesota Cities	1,290	100.00%	1,290
League of Minnesota Cities	2,921	12.14%	355
Total	4,211	N/A	1,645
City of Wahkon			
League of Minnesota Cities	250	12.14%	30
City of Waite Park			
League of Minnesota Cities	4,039	12.14%	490
City of Waldorf	<del></del>		
League of Minnesota Cities	250	12.14%	30
Minnesota Association of Small Cities	137	100.00%	137
Total	387	N/A	167
City of Walker			
League of Minnesota Cities	743	12.14%	90
Minnesota Association of Small Cities	277	100.00%	277
Total	1,020	N/A	367
City of Walnut Grove			
League of Minnesota Cities	502	12.14%	61
Minnesota Association of Small Cities	209	100.00%	209
Total	711	N/A	270

Table 4
Total Lobbying Expenditures Paid With Association Dues
Listed by Entity

Entity Association Name	Total Dues Paid	Proportion of Dues Used for Lobbying	Total Dues Used for Lobbying
City of Walters			
League of Minnesota Cities	250	12.14%	30
Minnesota Association of Small Cities	105	100.00%	105
Total	355	N/A	135
City of Waltham			
League of Minnesota Cities	250	12.14%	30
City of Wanamingo			
League of Minnesota Cities	707	12.14%	86
City of Wanda		=======================================	
League of Minnesota Cities	250	12.14%	30
City of Warba			
League of Minnesota Cities	250	12.14%	30
City of Warren			
League of Minnesota Cities	1,247	12.14%	151
Minnesota Association of Small Cities	453	100.00%	453
Total	1,700	N/A	604
City of Warroad	<del></del>		
Coalition of Greater Minnesota Cities	491	100.00%	491
Greater Minnesota TIF Group	335	100.00%	335
League of Minnesota Cities	1,341	12.14%	163
Minnesota Association of Small Cities	464	100.00%	464
Total	2,631	N/A	1,453
City of Waseca			
Coalition of Greater Minnesota Cities	1,185	100.00%	1,185
Highway 14 Partnership	160	100.00%	160
League of Minnesota Cities	5,459	12.14%	663
Total	6,804	N/A	2,008
City of Watertown			
Association of Metropolitan Municipalities	897	33.13%	297
League of Minnesota Cities	1,876	12.14%	228_
Total	2,773	N/A	525
City of Waterville			
League of Minnesota Cities	1,300	12.14%	158
Minnesota Association of Small Cities	457	100.00%	457
Total	1,757	N/A	615
City of Watkins	~ * ~	10 1 10 1	0.0
League of Minnesota Cities	656	12.14%	80
Minnesota Association of Small Cities	253	100.00%	253
Total	909	N/A	333

Table 4
Total Lobbying Expenditures Paid With Association Dues
Listed by Entity

Entity Association Name	Total Dues Paid	Proportion of Dues Used for Lobbying	Total Dues Used for Lobbying
City of Watson			
League of Minnesota Cities	250	12.14%	30
Minnesota Association of Small Cities	129	100.00%	129
Total	379	N/A	159
City of Waubun			
League of Minnesota Cities	349	12.14%	42
Minnesota Association of Small Cities	166	100.00%	166
Total	515	N/A	208
City of Waverly			
League of Minnesota Cities	526	12.14%	64
Minnesota Association of Small Cities	211	100.00%	211
Total	737	N/A	275
City of Wayzata			
Association of Metropolitan Municipalities	1,373	33.13%	455
League of Minnesota Cities	2,818	12.14%	342
Total	4,191	N/A	797
City of Welcome			
League of Minnesota Cities	607	12.14%	74
Minnesota Association of Small Cities	239	100.00%	239
Total	846	N/A	313
City of Wells			
League of Minnesota Cities	1,670	12.14%	203
City of Wendell			
League of Minnesota Cities	250	12.14%	30
Minnesota Association of Small Cities	120	100.00%_	120_
Total	370	N/A	150
City of West Concord			
League of Minnesota Cities	687	12.14%	83
City of West St. Paul	5.011	22.120/	1.506
Association of Metropolitan Municipalities	5,211	33.13%	1,726
League of Minnesota Cities	10,483	12.14%	1,273
Total	15,694	N/A	2,999
City of Westbrook	(42	12 140/	70
League of Minnesota Cities	642	12.14%	
City of Whalan	250	12 140/	20
League of Minnesota Cities	250	12.14%	30
Minnesota Association of Small Cities	106	100.00%	106
Total City of Wheeter	356	N/A	136
City of Wheaton League of Minnesota Cities	1,173	12.14%	142

Table 4
Total Lobbying Expenditures Paid With Association Dues
Listed by Entity

Entity Association Name	Total Dues Paid	Proportion of Dues Used for Lobbying	Total Dues Used for Lobbying
City of Wheeten (continued)			
City of Wheaton (continued)  Minnesota Association of Small Cities	429	100.00%	429
Total	1,602	$\frac{100.0076}{\text{N/A}}$	571
City of White Bear Lake			
Association of Metropolitan Municipalities	6,178	33.13%	2,047
League of Minnesota Cities	12,517	12.14%	1,520
Total	18,695	N/A	3,567
City of Wilder			
League of Minnesota Cities	250	12.14%	30
Minnesota Association of Small Cities	105	100.00%	105
Total	355	N/A	135
City of Wilernie			
League of Minnesota Cities	464	12.14%	56
City of Williams			
League of Minnesota Cities	250	12.14%	30
Minnesota Association of Small Cities	131	100.00%	131
Total	381	N/A	161
City of Willmar			
Coalition of Greater Minnesota Cities	3,371	100.00%	3,371
Greater Minnesota TIF Group	939	100.00%	939
League of Minnesota Cities	10,192	12.14%	1,237
Total	14,502	N/A	5,547
City of Willow River			
League of Minnesota Cities	283	12.14%	34
City of Wilmont			
League of Minnesota Cities	316	12.14%	38
Minnesota Association of Small Cities	157	100.00%	157
Total	473	N/A	195
City of Wilton			
League of Minnesota Cities	250	12.14%	30
Minnesota Association of Small Cities	124	100.00%	124
Total	374	N/A	154
City of Windom			
Coalition of Greater Minnesota Cities	712	100.00%	712
Greater Minnesota TIF Group	235	100.00%	235
League of Minnesota Cities	3,130	12.14%	380
Total	4,077	N/A	1,327
City of Winger  League of Minnesota Cities	250	12.14%	30

Table 4
Total Lobbying Expenditures Paid With Association Dues
Listed by Entity

Entity Association Name	Total Dues Paid	Proportion of Dues Used for Lobbying	Total Dues Used for Lobbying
City of Winnbago			
League of Minnesota Cities	1,089	12.14%	132
City of Winona			
Coalition of Greater Minnesota Cities	5,847	100.00%	5,847
Greater Minnesota TIF Group	1,740	100.00%	1,740
League of Minnesota Cities	12,547	12.14%	1,523
Minnesota Environmental Science and Economic Review Board	840	21.00%	176_
Total	20,974	N/A	9,286
City of Winsted			
League of Minnesota Cities	1,279	12.14%	155
Minnesota Association of Small Cities	444	100.00%_	444
Total	1,723	N/A	599
City of Winthrop			
League of Minnesota Cities	974	12.14%	118
Minnesota Association of Small Cities	369	100.00%	369
Total	1,343	N/A	487
City of Winton			
League of Minnesota Cities	250	12.14%	30
City of Wolf Lake			
League of Minnesota Cities	250	12.14%	30
Minnesota Association of Small Cities	97	100.00%_	97_
Total	347	N/A	127
City of Wolverton			
League of Minnesota Cities	250	12.14%	30
City of Wood Lake			
League of Minnesota Cities	357	12.14%	43
Minnesota Association of Small Cities	168	100.00%	168
Total	525	N/A	211
City of Woodbury			
Association of Metropolitan Municipalities	7,211	33.13%	2,389
League of Minnesota Cities	15,974	12.14%	1,939
Municipal Legislative Commission	8,930	70.00%	6,251
Total	32,115	N/A	10,579
City of Woodland			
Association of Metropolitan Municipalities	214	33.13%	71
League of Minnesota Cities	416	12.14%	51
Total	630	N/A	122
City of Woodstock			
League of Minnesota Cities	250	12.14%	30

Table 4
Total Lobbying Expenditures Paid With Association Dues
Listed by Entity

Entity Association Name	Total Dues Paid	Proportion of Dues Used for Lobbying	Total Dues Used for Lobbying
City of Worthington			
Coalition of Greater Minnesota Cities	1,948	100.00%	1,948
League of Minnesota Cities	6,239	12.14%	757
Total	8,187	N/A	2,705
City of Wrenshall			=======================================
League of Minnesota Cities	309	12.14%	38
Minnesota Association of Small Cities	152	100.00%	152
Total	461	N/A	190
City of Wright			
League of Minnesota Cities	250	12.14%	30
City of Wykoff			
League of Minnesota Cities	400	12.14%	49
Minnesota Association of Small Cities	181	100.00%	181
Total	581	N/A	230
City of Wyoming			
League of Minnesota Cities	1,934	12.14%	235
City of Zimmerman			
League of Minnesota Cities	1,688	12.14%	205
Minnesota Association of Small Cities	546_	100.00%	546
Total	2,234	N/A	751
City of Zumbro Falls			
League of Minnesota Cities	250	12.14%	30
City of Zumbrota			
League of Minnesota Cities	1,764	12.14%	214
Minnesota Association of Small Cities	635	100.00%	635
Total	2,399	N/A	849
Clay County			
Association of Minnesota Counties	13,066	14.23%	1,859
Minnesota Rural Counties Association	2,000	50.00%	1,000
Total	15,066	N/A	2,859
Clay County SWCD	1.075	2.000/	<i></i>
Minnesota Association of Soil & Water Conservation Districts	1,975	2.90%	57
Clearwater County	2.721	1.4.220/	520
Association of Minnesota Counties	3,721	14.23%	529
Minnesota Counties Utility Coalition	72	100.00%	72
Minnesota Rural Counties Association Total	$\frac{2,000}{5,703}$	50.00% N/A	1,000
Clearwater River Watershed District	5,793	N/A	1,601
League of Minnesota Cities	1,001	12.14%	122

Table 4
Total Lobbying Expenditures Paid With Association Dues
Listed by Entity

Entity Association Name	Total Dues Paid	Proportion of Dues Used for Lobbying	Total Dues Used for Lobbying
Clearwater River Watershed District (continued)			
Minnesota Association of Watershed Districts	1,678	15.80%	265
Total	2,679	N/A	387
Clearwater County SWCD			
Minnesota Association of Soil & Water Conservation Districts	1,575	2.90%	46
Cook County			
Arrowhead Counties Association	2,400	74.79%	1,795
Association of Minnesota Counties	2,973	14.23%	423
Minnesota Rural Counties Association	2,000	50.00%	1,000
Total	7,373	N/A	3,218
Cook County SWCD			
Minnesota Association of Soil & Water Conservation Districts	1,575	2.90%	46
Coon Creek Watershed District			
League of Minnesota Cities	1,001	12.14%	122
Minnesota Association of Watershed Districts	2,000	15.80%	316
Total	3,001	N/A	438
Cormorant Lakes Watershed District			
Minnesota Association of Watershed Districts	230	15.80%	36
Cottonwood County			
Association of Minnesota Counties	5,475	14.23%	779
Cottonwood County SWCD	<u> </u>		
Minnesota Association of Soil & Water Conservation Districts	1,648	2.90%	48
Courtland Township	<u> </u>		
Highway 14 Partnership	8	100.00%	8
Crane Lake Sanitary Sewer District			
League of Minnesota Cities	1,001	12.14%	122
Crooked Creek Watershed District			
Minnesota Association of Watershed Districts	394	15.80%	62
Crow Wing County			
Association of Minnesota Counties	14,295	14.23%	2,034
Minnesota Rural Counties Association	2,000	50.00%	1,000
Total	16,295	N/A	3,034
Crow Wing County SWCD	<u> </u>		
Minnesota Association of Soil & Water Conservation Districts	1,975	2.90%	57
Dakota County			
Association of Minnesota Counties	35,412	14.23%	5,039
Metropolitan Inter-County Association	87,584	40.00%	35,034
Total	122,996	N/A	40,073
Dakota County SWCD	<u> </u>		
Association of Metropolitan Soil and Water Conservation District	400	88.00%	352

Table 4
Total Lobbying Expenditures Paid With Association Dues
Listed by Entity

Entity Association Name	Total Dues Paid	Proportion of Dues Used for Lobbying	Total Dues Used for Lobbying
Dakota County SWCD (continued)	1.075	2.000/	<i></i>
Minnesota Association of Soil & Water Conservation Districts	1,975	<u>2.90%</u>	57
Total <b>Dodge County</b>	2,375	N/A	409
Association of Minnesota Counties	6,554	14.23%	933
Dodge County SWCD		<u> </u>	
Minnesota Association of Soil & Water Conservation Districts	1,575	2.90%	46
Douglas County		2.5070	
Association of Minnesota Counties	9,781	14.23%	1,392
Douglas County SWCD			
Minnesota Association of Soil & Water Conservation Districts	1,975	2.90%	57
Dover Eyota-St. Charles Sanitary District			
League of Minnesota Cities	1,001	12.14%	122
Embarass Township			
Range Association of Municipalities & Schools	205	50.00%	103_
Fairibault County			
Association of Minnesota Counties	6,685	14.23%	951
Faribault County SWCD			
Minnesota Association of Soil & Water Conservation Districts	1,763	2.90%	51
Fayal Township			
Range Association of Municipalities & Schools	<u> 262</u>	50.00%	131
Fillmore County	7.200	1.4.2207	1.050
Association of Minnesota Counties	7,390	14.23%	1,052
Fillmore County SWCD  Minnesota Association of Soil & Water Conservation Districts	1 575	2 000/	16
Forest Lake Township	1,575	2.90%	46
League of Minnesota Cities	4,953	12.14%	601
Freeborn County	<del>4,933</del>		
Association of Minnesota Counties	9,780	14.23%	1,392
Freeborn County SWCD			
Minnesota Association of Soil & Water Conservation Districts	1,975	2.90%	57
Goodhue County			
Minnesota Counties Utility Coalition	6,804	100.00%	6,804
Association of Minnesota Counties	12,409	14.23%	1,766
Total	19,213	N/A	8,570
Goodhue County SWCD			
Minnesota Association of Soil & Water Conservation Districts	1,975	2.90%	57
Grant County			
Association of Minnesota Counties	3,993	14.23%	568

Table 4
Total Lobbying Expenditures Paid With Association Dues
Listed by Entity

Entity Association Name	Total Dues Paid	Proportion of Dues Used for Lobbying	Total Dues Used for Lobbying
Grant County SWCD			
Minnesota Association of Soil & Water Conservation Districts	1,575	2.90%	46
Great Scott Township			
Range Association of Municipalities & Schools	205_	50.00%_	103
Greenway Township			
League of Minnesota Cities	712	12.14%	86
Range Association of Municipalities & Schools	262	50.00%	131
Total	974	N/A	217
Grey Cloud Island Township			
League of Minnesota Cities	361	12.14%	44
Hennepin County			
Association of Minnesota Counties	55,295	14.23%	7,868
Hennepin County SWCD			
Association of Metropolitan Soil and Water Conservation District	400	88.00%	352
Minnesota Association of Soil & Water Conservation Districts	1,975	2.90%	57
Total	2,375	N/A	409
Heron Lake Watershed District			
Minnesota Association of Watershed Districts	2,000	15.80%	316
High Island Watershed District			
Minnesota Association of Watershed Districts	1,239	15.80%	196_
Houston County			
Association of Minnesota Counties	6,933	14.23%	987
Houston County SWCD			
Minnesota Association of Soil & Water Conservation Districts	1,575	2.90%	46
Hubbard County			
Association of Minnesota Counties	6,655	14.23%	947
Minnesota Rural Counties Association	2,000	50.00%	1,000
Total	8,655	N/A	1,947
Hubbard County SWCD			
Minnesota Association of Soil & Water Conservation Districts	1,929	2.90%	56
Isanti County			
Association of Minnesota Counties	9,149	14.23%_	1,302
Isanti County SWCD			
Minnesota Association of Soil & Water Conservation Districts	1,761	2.90%	51
ISD # 1 - Aitkin			
Minnesota School Boards Association	2,526	15.41%	389
Range Association of Municipalities & Schools	330	50.00%	165
Total	2,856	N/A	554
ISD # 1S - Minneapolis			
Minnesota School Boards Association	9,100	15.41%	1,402

Table 4
Total Lobbying Expenditures Paid With Association Dues
Listed by Entity

Entity Association Name	Total Dues Paid	Proportion of Dues Used for Lobbying	Total Dues Used for Lobbying
ISD # 2 - Hill City	1 404	15 410/	216
Minnesota School Boards Association	1,404	<u>15.41%</u>	216
ISD # 4 - McGregor	1.004	100.000/	1.004
Consortium For Legislation For Lake Superior Schools	1,984	100.00%	1,984
Minnesota Rural Education Association	1,632	2.60%	42
Minnesota School Boards Association	1,560	15.41%	240
Total	5,176	N/A	2,266
ISD # 6S - South St. Paul	4.220	15 410/	667
Minnesota School Boards Association	4,330	15.41%	667
ISD # 11 - Anoka-Hennepin	0.100	15 410/	1 402
Minnesota School Boards Association	9,100	15.41%	1,402
Schools For Equity In Education	15,299	57.69%	8,826
Total	24,399	N/A	10,228
ISD # 12 - Centennial	5.071	15 410/	020
Minnesota School Boards Association	5,971	15.41%	920
Schools For Equity In Education	5,275	57.69%	3,043
Total	11,246	N/A	3,963
ISD # 13 - Columbia Heights	2.07/	15 410/	507
Minnesota School Boards Association	3,876	15.41%	597
ISD # 14 - Fridley	2.664	15 410/	5.65
Minnesota School Boards Association	3,664	<u>15.41%</u>	565
ISD # 15 - St. Francis	4.0.63	<b>55</b> (00/	2.005
Schools For Equity In Education	4,862	57.69%	2,805
Minnesota School Boards Association	5,604	15.41%	864
Total	10,466	N/A	3,669
ISD # 16 - Spring Lake Park	4.625	15 410/	71.4
Minnesota School Boards Association	4,635	15.41%	714
ISD # 21 - Audubon	1 442	2 (00/	20
Minnesota Rural Education Association	1,443	2.60%	38
ISD # 22 - Detroit Lakes	2 400	2 (00/	(2
Minnesota Rural Education Association	2,400	2.60%	62
Minnesota School Boards Association	3,871	15.41%	597
Total	6,271	N/A	659
ISD # 23 - Frazee-Vergas	2.400	• 600/	
Minnesota Rural Education Association	2,400	2.60%	62
Minnesota School Boards Association	2,459	15.41%	379
Total	4,859	N/A	441
ISD # 24 - Lake Park-Audubon		•	2.0
Minnesota Rural Education Association	1,446	2.60%	38

Table 4
Total Lobbying Expenditures Paid With Association Dues
Listed by Entity

Entity Association Name	Total Dues Paid	Proportion of Dues Used for Lobbying	Total Dues Used for Lobbying
ISD # 24 - Lake Park-Audubon (continued)			
Minnesota School Boards Association	1,793	15.41%	276
Total	3,239	$\frac{13.4170}{\text{N/A}}$	314
ISD # 25 - Pine Point			
Minnesota School Boards Association	873	15.41%	135
ISD # 31 - Bemidji			
Minnesota School Boards Association	5,550	15.41%	855
ISD # 32 - Blackduck			
Minnesota Rural Education Association	1,988	2.60%	52
Minnesota School Boards Association	2,059	15.41%	317
Total	4,047	N/A	369
ISD # 36 - Kelliher			
Minnesota School Boards Association	1,244	15.41%	192
ISD # 38 - Red Lake	<del></del>		
Minnesota School Boards Association	2,427	15.41%	374
ISD # 47 - Sauk Rapids			
Minnesota School Boards Association	4,128	15.41%	636
Schools For Equity In Education	2,869	57.69%	1,655
Total	6,997	N/A	2,291
ISD # 51 - Foley			
Minnesota Rural Education Association	2,400	2.60%	62
Minnesota School Boards Association	2,970	15.41%	458
Total	5,370	N/A	520
ISD # 55 - Clinton-Graceville-Beardsley			
Minnesota Rural Education Association	1,590	2.60%	41
Minnesota School Boards Association	1,656	15.41%	255
Total	3,246	N/A	296_
ISD # 62 - Ortonville			
Minnesota Rural Education Association	1,737	2.60%	45
Minnesota School Boards Association	1,853	15.41%	286
Total	3,590	N/A	331
ISD # 75 - St. Clair			
Minnesota Rural Education Association	1,715	2.60%	45
Minnesota School Boards Association	1,768	15.41%	272
Total	3,483	N/A	317
ISD # 77 - Mankato			
Minnesota School Boards Association	6,371	15.41%	982
ISD # 81 - Comfrey	4.646	•	2.5
Minnesota Rural Education Association	1,240	2.60%	32

Table 4
Total Lobbying Expenditures Paid With Association Dues
Listed by Entity

Entity Association Name	Total Dues Paid	Proportion of Dues Used for Lobbying	Total Dues Used for Lobbying
ISD # 81 - Comfrey (continued)			
Minnesota School Boards Association	1,062	15.41%	164
Total	2,302	N/A	196
ISD # 84 - Sleepy Eye			
Minnesota School Boards Association	1,738	15.41%	268
ISD # 85 - Springfield			
Minnesota Rural Education Association	1,795	2.60%	47
Minnesota School Boards Association	1,831	15.41%	282
Total	3,626	N/A	329
ISD # 88 - New Ulm			
Minnesota School Boards Association	3,813	15.41%	588
Schools For Equity In Education	2,544	57.69%	1,468
Total	6,357	N/A	2,056
ISD # 91 - Barnum			
Minnesota School Boards Association	1,758	15.41%	271
Consortium For Legislation For Lake Superior Schools	2,096	100.00%	2,096
Total	3,854	N/A	2,367
ISD # 93 - Carlton			
Consortium For Legislation For Lake Superior Schools	2,306	100.00%	2,306
Minnesota School Boards Association	1,876	15.41%	289
Total	4,182	N/A	2,595
ISD # 94 - Cloquet			
Consortium For Legislation For Lake Superior Schools	4,604	100.00%	4,604
Minnesota School Boards Association	3,607	15.41%	556
Schools For Equity In Education	2,006	57.69%	1,157
Total	10,217	N/A	6,317
ISD # 95 - Cromwell			
Consortium For Legislation For Lake Superior Schools	1,509	100.00%	1,509
Minnesota School Boards Association	1,224	15.41%	189
Total	2,733	N/A	1,698
ISD # 97 - Moose Lake			
Minnesota School Boards Association	1,894	15.41%	292
ISD # 99 - Esko			
Consortium For Legislation For Lake Superior Schools	2,514	100.00%	2,514
Minnesota School Boards Association	2,166	15.41%	334
Total	4,680	N/A	2,848
ISD # 100 - Wrenshall			
Consortium For Legislation For Lake Superior Schools	1,581	100.00%	1,581
Minnesota School Boards Association	1,365	15.41%	210
Total	2,946	N/A	1,791
10111	<u></u>		

Table 4
Total Lobbying Expenditures Paid With Association Dues
Listed by Entity

Entity Association Name	Total Dues Paid	Proportion of Dues Used for Lobbying	Total Dues Used for Lobbying
ISD # 108 - Norwood			
Minnesota School Boards Association	2,319	15.41%	357
ISD # 110 - Waconia		13.41/0	
Minnesota School Boards Association	2,921_	15.41%	450
ISD # 111 - Watertown-Mayer			
Minnesota School Boards Association	2,475	15.41%	381
ISD # 112 - Chaska			
Minnesota School Boards Association	5,909	15.41%	911
ISD # 113 - Walker-Hackensack-Akeley			
Minnesota School Boards Association	2,178	15.41%	336_
ISD # 115 - Cass Lake			
Minnesota School Boards Association	2,283	15.41%	352
ISD # 116 - Pillager			
Minnesota School Boards Association	1,742	15.41%	268
ISD # 118 - Remer-Longville			
Minnesota Rural Education Association	1,628	2.60%	42
Minnesota School Boards Association	1,626	15.41%_	251
Total	3,254	N/A	293
ISD # 129 - Montevideo			
Minnesota Rural Education Association	2,400	2.60%	62
Minnesota School Boards Association	2,896	15.41%	446
Total	5,296	N/A	508
ISD # 138 - North Branch			
Minnesota Rural Education Association	2,400	2.60%	62
Minnesota School Boards Association	4,174	15.41%	643
Schools For Equity In Education	2,882	57.69%	1,663
Total	9,456	N/A	2,368
ISD # 139 - Rush City	2.044	15 410/	215
Minnesota School Boards Association	2,044	<u>15.41%</u>	315
ISD # 146 - Barnesville	1.024	2 (00/	50
Minnesota Rural Education Association	1,924	2.60%	50
Minnesota School Boards Association	1,904	15.41%	293
Total ISD # 150 - Hawley	3,828	N/A	343
Minnesota Rural Education Association	1.050	2 600/	51
Minnesota Rural Education Association  Minnesota School Boards Association	1,959	2.60%	51
Total	$\frac{2,011}{3,970}$	15.41% N/A	310 361
ISD # 152 - Moorhead		1N/A	
Minnesota School Boards Association	5,631	15.41%	868

Table 4
Total Lobbying Expenditures Paid With Association Dues
Listed by Entity

Entity Association Name	Total Dues Paid	Proportion of Dues Used for Lobbying	Total Dues Used for Lobbying
ISD # 162 - Bagley			
Minnesota Rural Education Association	2,372	2.60%	62
Minnesota School Boards Association	2,312	15.41%	356
Total	4,684	N/A	418
ISD # 166 - Cook County			
Consortium For Legislation For Lake Superi	or Schools 2,150	100.00%	2,150
Minnesota School Boards Association	1,824	15.41%	281
Range Association of Municipalities & Scho	ools <u>262</u>	50.00%	131
Total	4,236	N/A	2,562
ISD # 173 - Mountain Lake			
Minnesota Rural Education Association	1,679	2.60%	44
Minnesota School Boards Association	1,613_	15.41%	249
Total	3,292	N/A	293
ISD # 175 - Westbrook-Walnut Grove			
Minnesota Rural Education Association	1,286	2.60%	33
Minnesota School Boards Association	1,178_	15.41%	182
Total	2,464	N/A	215
ISD # 177 - Windom			
Minnesota Rural Education Association	2,373	2.60%	62
Minnesota School Boards Association	2,368	15.41%	365
Total	4,741	N/A	427
ISD # 181 - Brainerd			
Minnesota Rural Education Association	2,400	2.60%	62
Minnesota School Boards Association	6,419	15.41%	989
Schools For Equity In Education	6,024	57.69%	3,475
Total	14,843	N/A	4,526
ISD # 182 - Crosby-Ironton			
Minnesota School Boards Association	2,719	15.41%	419
Range Association of Municipalities & Scho		50.00%	189
Total	3,097	N/A	608
ISD # 186 - Pequot Lakes			
Minnesota School Boards Association	2,327_	15.41%	359
ISD # 191 - Burnsville			
Minnesota School Boards Association	7,651	15.41%	1,179
ISD # 192 - Farmington			
Minnesota School Boards Association	4,486	15.41%	691
Schools For Equity In Education	3,281	57.69%	1,893
Total	7,767_	N/A	2,584
ISD # 194 - Lakeville			
Minnesota School Boards Association	6,783	15.41%	1,045

Table 4
Total Lobbying Expenditures Paid With Association Dues
Listed by Entity

Entity Association Name	Total Dues Paid	Proportion of Dues Used for Lobbying	Total Dues Used for Lobbying
ISD # 194 - Lakeville (continued)			
Schools For Equity In Education	6,819	57.69%	3,934
Total	13,602	N/A	4,979
ISD # 195 - Randolph			
Minnesota School Boards Association	1,528	15.41%	235
ISD # 196 - Rosemount-Apple Valley-Eagan			
Minnesota School Boards Association	9,100	15.41%	1,402
Schools For Equity In Education	12,028	57.69%	6,939
Total	21,128	N/A	8,341
ISD # 197 - West St. Paul-Mendota Heights			
Minnesota School Boards Association	5,066	15.41%	781
ISD # 199 - Inver Grove Heights			
Minnesota School Boards Association	4,614	15.41%	711
Schools For Equity In Education	3,519	57.69%	2,030
Total	8,133	N/A	2,741
ISD # 200 - Hastings			
Minnesota School Boards Association	5,239	15.41%	807
Schools For Equity In Education	4,359	57.69%	2,515
Total	9,598	N/A	3,322
ISD # 203 - Hayfield			
Minnesota Rural Education Association	2,228	2.60%	58
Minnesota School Boards Association	2,152	15.41%	332
Total	4,380	N/A	390
ISD # 204 - Kasson-Mantorville			
Minnesota Rural Education Association	2,400	2.60%	62
Minnesota School Boards Association	2,849	15.41%	439
Total	5,249	N/A	501
ISD # 206 - Alexandria			
Minnesota Rural Education Association	2,400	2.60%	62
Minnesota School Boards Association	4,763	15.41%	734
Schools For Equity In Education	3,644	57.69%	2,102
Total	10,807	N/A	2,898
ISD # 207 - Brandon			
Minnesota School Boards Association	1,342	15.41%	207
ISD # 208 - Evansville			
Minnesota Rural Education Association	1,385	2.60%	36
Minnesota School Boards Association	1,194	15.41%	184
Total	2,579	N/A	220
ISD # 213 - Osakis			
Minnesota Rural Education Association	1,747	2.60%	45

Table 4
Total Lobbying Expenditures Paid With Association Dues
Listed by Entity

Entity Association Name	Total Dues Paid	Proportion of Dues Used for Lobbying	Total Dues Used for Lobbying
ISD # 213 - Osakis (continued)			
Minnesota School Boards Association	1,707	15.41%	263
Total	3,454	N/A	308
ISD # 227 - Chatfield-Chosen Valley			
Minnesota Rural Education Association	2,092	2.60%	54
Minnesota School Boards Association	2,050	15.41%	316
Schools For Equity In Education	1,191	57.69%	687
Total	5,333	N/A	1,057
ISD # 229 - Lanesboro			
Minnesota School Boards Association  ISD # 238 - Mabel-Canton	1,366	15.41%	211
Minnesota Rural Education Association	1,459	2.60%	38
Minnesota School Boards Association	1,383	15.41%	213
Total	2,842	N/A	251
ISD # 239 - Rushford-Peterson			
Minnesota School Boards Association	1,834	15.41%	283
ISD # 241 - Albert Lea			
Minnesota School Boards Association	4,630	15.41%	713
Schools For Equity In Education	3,530	57.69%	2,036
Total	8,160	N/A	2,749
ISD # 242 - Alden			
Minnesota School Boards Association	1,411	15.41%_	217
ISD # 245 - Glenville-Emmons			
Minnesota School Boards Association	1,553	15.41%_	239
ISD # 252 - Cannon Falls			
Minnesota School Boards Association	2,754	15.41%	424
ISD # 253 - Goodhue			
Minnesota Rural Education Association	1,587	2.60%	41
Minnesota School Boards Association	1,588	15.41%	245
Total	3,175	N/A	286
ISD # 255 - Pine Island	2.21.4	• 600/	<b>~</b> 0
Minnesota Rural Education Association	2,214	2.60%	58
Minnesota School Boards Association	2,389	15.41%	368
Total	4,603	N/A	426
ISD # 256 - Red Wing	4.261	15 410/	657
Minnesota School Boards Association	4,261	15.41%	657
ISD # 261 - Ashby	1 077	15 410/	107
Minnesota School Boards Association	1,277	15.41%	197
ISD # 264 - Herman-Norcross	1 251	2 600/	22
Minnesota Rural Education Association	1,251	2.60%	33

Table 4
Total Lobbying Expenditures Paid With Association Dues
Listed by Entity

Entity Association Name	Total Dues Paid	Proportion of Dues Used for Lobbying	Total Dues Used for Lobbying
ISD #264 Harris Names (and Comp.)			
ISD # 264 - Herman-Norcross (continued) Minnesota School Boards Association	1.060	15 /110/	165
Total	$\frac{1,069}{2,320}$	15.41% N/A	198
ISD # 270 - Hopkins			176
Minnesota School Boards Association	6,793	15.41%	1,047
ISD # 271 - Bloomington			
Minnesota School Boards Association	7,605	15.41%	1,172
ISD # 272 - Eden Prairie		13.41/0	
Minnesota School Boards Association	7,396	15.41%	1,140
ISD # 273 - Edina			
Minnesota School Boards Association	6,083	15.41%	937
ISD # 276 - Minnetonka			
Minnesota School Boards Association	6,417	15.41%	989
ISD # 277 - Westonka		=======================================	
Minnesota School Boards Association	3,401	15.41%	524
ISD # 278 - Orono			
Minnesota School Boards Association	3,621	15.41%	558
ISD # 279 - Osseo			
Minnesota School Boards Association	9,100	15.41%	1,402
Schools For Equity In Education	10,757	57.69%	6,206
Total	19,857	N/A	7,608
ISD # 280 - Richfield			
Minnesota School Boards Association	4,729	15.41%	729
ISD # 281 - Robbinsdale			
Minnesota School Boards Association	8,012	15.41%	1,235
ISD # 282 - St. Anthony-New Brighton			
Minnesota School Boards Association	2,473	15.41%	381
ISD # 283 - St. Louis Park			
Minnesota School Boards Association	4,670	15.41%	720
ISD # 284 - Wayzata			
Minnesota School Boards Association	6,915	15.41%	1,066
ISD # 286 - Brooklyn Center			
Minnesota School Boards Association	2,832	15.41%	436
ISD # 294 - Houston			
Minnesota School Boards Association	1,496	15.41%	231
ISD # 297 - Spring Grove			
Minnesota Rural Education Association	1,510	2.60%	39
Minnesota School Boards Association	1,442	15.41%	222
Total	2,952	N/A	261

Table 4
Total Lobbying Expenditures Paid With Association Dues
Listed by Entity

Entity Association Name	Total Dues Paid	Proportion of Dues Used for Lobbying	Total Dues Used for Lobbying
ISD # 299 - Caledonia			
Minnesota Rural Education Association	2,102	2.60%	55
Minnesota School Boards Association	2,160	15.41%	333
Total	4,262	N/A	388
ISD # 300 - La Crescent-Hokah	<del></del>		
Minnesota School Boards Association	2,796	15.41%	431
Schools For Equity In Education	1,579	57.69%	911
Total	4,375	N/A	1,342
ISD # 306 - Laporte			
Minnesota Rural Education Association	1,359	2.60%	35
Minnesota School Boards Association	1,338	15.41%	206
Total	2,697	N/A	241
ISD # 308 - Nevis			
Minnesota School Boards Association	1,556	15.41%	240
ISD # 309 - Park Rapids			
Minnesota School Boards Association	3,123	15.41%	481
ISD # 314 - Braham			
Minnesota School Boards Association	2,157	15.41%	332
Schools For Equity In Education	1,431	57.69%	826
Total	3,588	N/A	1,158
ISD # 316 - Coleraine-Greenway			
Minnesota School Boards Association	2,674	15.41%	412
Range Association of Municipalities & Schools	330	50.00%	165
Total	3,004	N/A	577
ISD # 317 - Deer River			
Minnesota School Boards Association	2,331	15.41%	359
ISD # 318 - Grand Rapids			
Minnesota School Boards Association	4,997	15.41%	770
Range Association of Municipalities & Schools	406	50.00%	203
Total	5,403	N/A	973
ISD # 319 - Nashwauk-Keewatin			
Minnesota School Boards Association	1,794	15.41%	276
Range Association of Municipalities & Schools	262	50.00%	131
Total	2,056	N/A	407
ISD # 328 - Sioux Valley			
Minnesota School Boards Association	<u>971</u>	15.41%	150
ISD # 330 - Heron Lake-Okabena			
Minnesota Rural Education Association	1,468	2.60%	38
Minnesota School Boards Association	1,386	15.41%	214
Total	2,854	N/A	252

Table 4
Total Lobbying Expenditures Paid With Association Dues
Listed by Entity

Entity Association Name	Total Dues Paid	Proportion of Dues Used for Lobbying	Total Dues Used for Lobbying
ISD # 332 - Mora			
Minnesota School Boards Association	3,175	15.41%	489
Schools For Equity In Education	1,866	57.69%	1,076
Total	5,041	N/A	1,565
ISD # 333 - Ogilvie			
Minnesota School Boards Association	1,853	15.41%	286
Schools For Equity In Education	1,367	57.69%	789
Total	3,220	N/A	1,075
ISD # 345 - New London-Spicer			
Minnesota School Boards Association	2,973	15.41%	458
Schools For Equity In Education	1,675	57.69%	966
Total	4,648	N/A	1,424
ISD # 347 - Willmar			
Minnesota School Boards Association	4,993	15.41%	769
Schools For Equity In Education	4,018	57.69%	2,318
Total	9,011	N/A	3,087
ISD # 356 - Lancaster			
Minnesota Rural Education Association	1,221	2.60%	32
Minnesota School Boards Association	1,146	15.41%	177
Total	2,367	N/A	209
ISD # 361 - International Falls			
Minnesota School Boards Association	2,876	15.41%	443
ISD # 362 - Littlefork-Big Falls			
Minnesota School Boards Association	1,263	15.41%	195
ISD # 363 - South Koochiching			
Minnesota Rural Education Association	1,317	2.60%	34
Minnesota School Boards Association	1,420	15.41%	219
Total	2,737	N/A	253
ISD # 371 - Bellingham			
Minnesota School Boards Association	889	15.41%	137
ISD # 378 - Dawson-Boyd			
Minnesota Rural Education Association	1,813	2.60%	47
Minnesota School Boards Association	1,782	15.41%	275
Total	3,595	N/A	322
ISD # 381 - Lake Superior			
Consortium For Legislation For Lake Superior Schools	4,291	100.00%	4,291
Minnesota School Boards Association	3,253	15.41%	501
Range Association of Municipalities & Schools	406	50.00%	203
Total	7,950	N/A	4,995

Table 4
Total Lobbying Expenditures Paid With Association Dues
Listed by Entity

Entity Association Name	Total Dues Paid	Proportion of Dues Used for Lobbying	Total Dues Used for Lobbying
ISD # 390 - Lake of The Woods			
Minnesota Rural Education Association	1,985	2.60%	52
Minnesota School Boards Association	1,969	15.41%	303
Total	3,954	N/A	355
ISD # 391 - Cleveland	<u> </u>		
Minnesota School Boards Association	1,448	15.41%	223
ISD # 392 - Le Center			
Minnesota School Boards Association	1,917	15.41%	295
ISD # 394 - Montgomery-Lonsdale			
Minnesota School Boards Association	2,256	15.41%	348
ISD # 402 - Hendricks			
Minnesota Rural Education Association	1,207	2.60%	31
Minnesota School Boards Association	1,136	15.41%	175
Total	2,343	N/A	206
ISD # 403 - Ivanhoe			
Minnesota Rural Education Association	1,335	2.60%	35
Minnesota School Boards Association	1,191	15.41%	184
Total	2,526		219
ISD # 404 - Lake Benton			
Minnesota Rural Education Association	1,316	2.60%	34
Minnesota School Boards Association	1,178	15.41%	182
Total	2,494		216
ISD # 409 - Tyler			
Minnesota Rural Education Association	1,441	2.60%	37
Minnesota School Boards Association	1,153	15.41%	178
Total	2,594		215
ISD # 411 - Balaton	2,371		
Minnesota Rural Education Association	1,264	2.60%	33
Minnesota School Boards Association	1,138	15.41%	175
Total	2,402	$\frac{13.1170}{\text{N/A}}$	208
ISD # 413 - Marshall			
Minnesota Rural Education Association	2,400	2.60%	62
Minnesota School Boards Association	3,422	15.41%	527
Total	5,822		589
ISD # 414 - Minneota			
Minnesota Rural Education Association	1,545	2.60%	40
Minnesota School Boards Association	1,605	15.41%	247
Total	3,150	$\frac{13.4170}{\text{N/A}}$	287
ISD # 415 - Lynd		1N/A	
Minnesota School Boards Association	952	15.41%	147

Table 4
Total Lobbying Expenditures Paid With Association Dues
Listed by Entity

Entity Association Name	Total Dues Paid	Proportion of Dues Used for Lobbying	Total Dues Used for Lobbying
ISD # 417 - Tracy			
Minnesota Rural Education Association	1,931	2.60%	50
Minnesota School Boards Association	1,951	15.41%	301
Total	3,882	N/A	351
ISD # 418 - Russell			
Minnesota School Boards Association	1,028	15.41%	158
ISD # 423 - Hutchinson			
Minnesota School Boards Association	4,106	15.41%	633
ISD # 424 - Lester Prairie			
Minnesota School Boards Association	1,611	15.41%	248
Schools For Equity In Education	1,322	57.69%	763
Total	2,933	N/A	1,011
ISD # 432 - Mahnomen			
Minnesota Rural Education Association	1,969	2.60%	51
Minnesota School Boards Association	1,976	15.41%	305
Total	3,945	N/A	356
ISD # 435 - Waubun-Ogema-White Earth			
Minnesota Rural Education Association	1,794	2.60%	47
Minnesota School Boards Association	1,594	15.41%	246
Total	3,388	N/A	293
ISD # 441 - Newfolden			
Minnesota Rural Education Association	1,433	2.60%	37
Minnesota School Boards Association	1,360	15.41%	210
Total	2,793	N/A	247
ISD # 447 - Grygla-Gattzke			
Minnesota Rural Education Association	1,254	2.60%	33
Minnesota School Boards Association	1,103	15.41%	170
Total	<u>2,357</u>	N/A	203
ISD # 458 - Truman			
Minnesota School Boards Association	1,453	15.41%	224
ISD # 463 - Eden Valley			
Minnesota School Boards Association	2,000	15.41%	308
Schools For Equity In Education	1,398	57.69%	807
Total	3,398	N/A	1,115
ISD # 465 - Litchfield			
Minnesota School Boards Association	3,197	15.41%	493
Schools For Equity In Education	1,889	57.69%	1,090
Total	5,086	N/A	1,583
ISD # 466 - Dassel-Cokato			
Minnesota School Boards Association	3,295	15.41%	508

Table 4
Total Lobbying Expenditures Paid With Association Dues
Listed by Entity

Entity Association Name	Total Dues Paid	Proportion of Dues Used for Lobbying	Total Dues Used for Lobbying
ISD # ACC Descal Colore (continued)			
ISD # 466 - Dassel-Cokato (continued)	2.004	57.600/	1 156
Schools For Equity In Education Total	<u>2,004</u> 5,299	57.69% N/A	1,156
ISD # 473 - Isle			1,004
Minnesota School Boards Association	1,538	15.41%	237
ISD # 477 - Princeton			
Minnesota School Boards Association	3,908	15.41%	602
Schools For Equity In Education	2,633	57.69%	1,519
Total	6,541	N/A	2,121
ISD # 480 - Onamia			
Minnesota School Boards Association	1,987	15.41%	306
ISD # 482 - Little Falls			
Minnesota Rural Education Association	2,400	2.60%	62
Minnesota School Boards Association	4,298	15.41%	662
Total	6,698	N/A	724
ISD # 484 - Pierz			
Minnesota Rural Education Association	2,161	2.60%	56
Minnesota School Boards Association	2,137	15.41%	329
Total	4,298	N/A	385
ISD # 485 - Royalton			
Minnesota School Boards Association	1,861	15.41%	287
ISD # 486 - Swanville			
Minnesota School Boards Association	1,420	15.41%	219
ISD # 487 - Upsala			
Minnesota School Boards Association	1,400	15.41%	216
ISD # 492 - Austin			
Minnesota School Boards Association	4,703	15.41%	725
ISD # 495 - Grand Meadow			
Minnesota Rural Education Association	1,081	2.60%	28
Minnesota School Boards Association	1,372	15.41%	211
Total	2,453	N/A	239
ISD # 497 - Lyle			
Minnesota School Boards Association	1,176_	15.41%	181
ISD # 499 - Leroy-Ostrander			
Minnesota Rural Education Association	1,497	2.60%	39
Minnesota School Boards Association	1,388	15.41%	214_
Total	2,885	N/A	253
ISD # 500 - Southland			
Minnesota Rural Education Association	1,750	2.60%	46

Table 4
Total Lobbying Expenditures Paid With Association Dues
Listed by Entity

Entity Association Name	Total Dues Paid	Proportion of Dues Used for Lobbying	Total Dues Used for Lobbying
ISD # 500 - Southland (continued)			
Minnesota School Boards Association	1,720	15.41%	265
Total	3,470	N/A	311
ISD # 505 - Fulda			
Minnesota Rural Education Association	1,685	2.60%	44
Minnesota School Boards Association	1,678	15.41%	259
Total	3,363	N/A	303
ISD # 507 - Nicollet			
Minnesota Rural Education Association	1,004	2.60%	26
Minnesota School Boards Association	1,362	15.41%	210
Total	2,366	N/A	236
ISD # 508 - St. Peter	<del></del>		
Minnesota School Boards Association	3,128	15.41%	482
Schools For Equity In Education	1,811	57.69%	1,045
Total	4,939	N/A	1,527
ISD # 511 - Adrian			
Minnesota Rural Education Association	1,651	2.60%	43
Minnesota School Boards Association	1,696	15.41%	261
Total	3,347	N/A	304
ISD # 513 - Brewster			
Minnesota Rural Education Association	1,288	2.60%	33
Minnesota School Boards Association	963	15.41%	148
Total	2,251	N/A	181
ISD # 514 - Ellsworth			
Minnesota School Boards Association	1,042	15.41%	161
ISD # 516 - Round Lake			
Minnesota School Boards Association	1,100	15.41%	170
ISD # 518 - Worthington			
Minnesota Rural Education Association	2,400	2.60%	62
Minnesota School Boards Association	3,630	15.41%	559
Total	6,030	N/A	621
ISD # 531 - Byron			
Minnesota School Boards Association	2,545	15.41%	392
Schools For Equity In Education	1,525	57.69%	880
Total	4,070	N/A	1,272
ISD # 533 - Dover-Eyota			
Minnesota School Boards Association	2,171	15.41%	335
ISD # 534 - Stewartville			
Minnesota School Boards Association	2,949	15.41%	454

Table 4
Total Lobbying Expenditures Paid With Association Dues
Listed by Entity

Entity Association Name	Total Dues Paid	Proportion of Dues Used for Lobbying	Total Dues Used for Lobbying
ISD # 524 Stowentville (continued)			
ISD # 534 - Stewartville (continued) Schools For Equity In Education	1,689	57.69%	974
Total	4,638	N/A	1,428
ISD # 535 - Rochester			
Minnesota School Boards Association	8,276	15.41%	1,275
Schools For Equity In Education	9,251	57.69%	5,337
Total	17,527	$\frac{37.0570}{\text{N/A}}$	6,612
ISD # 542 - Battle Lake			
Minnesota Rural Education Association	1,675	2.60%	44
Minnesota School Boards Association	1,547	15.41%	238
Total	3,222		282
ISD # 544 - Fergus Falls			
Minnesota Rural Education Association	2,400	2.60%	62
Minnesota School Boards Association	4,135	15.41%	637
Total	6,535		699
ISD # 545 - Henning			
Minnesota Rural Education Association	1,567	2.60%	41
Minnesota School Boards Association	1,429	15.41%	220
Total	2,996	N/A	261
ISD # 547 - Parkers Prairie			
Minnesota Rural Education Association	1,708	2.60%	44
Minnesota School Boards Association	1,711	15.41%	264
Total	3,419	N/A	308
ISD # 548 - Pelican Rapids			
Minnesota Rural Education Association	2,400	2.60%	62
Minnesota School Boards Association	2,549	15.41%	393
Total	4,949	N/A	455
ISD # 549 - Perham			
Minnesota Rural Education Association	2,400	2.60%	62
Minnesota School Boards Association	2,974	15.41%	458
Total	5,374	N/A	520
ISD # 550 - Underwood			
Minnesota Rural Education Association	1,460	2.60%	38
Minnesota School Boards Association	1,430	15.41%	220
Total	2,890	N/A	258
ISD # 553 - New York Mills			
Minnesota Rural Education Association	1,852	2.60%	48
Minnesota School Boards Association	1,845	15.41%	284
Total	3,697	N/A	332

Table 4
Total Lobbying Expenditures Paid With Association Dues
Listed by Entity

Entity Association Name	Total Dues Paid	Proportion of Dues Used for Lobbying	Total Dues Used for Lobbying
ISD # 561 - Goodridge			
Minnesota Rural Education Association	1,245	2.60%	32
Minnesota School Boards Association	1,121	15.41%	173
Total	2,366	N/A	205
ISD # 564 - Thief River Falls			
Minnesota Rural Education Association	2,400	2.60%	62
Minnesota School Boards Association	3,357	15.41%	517
Total	5,757	N/A	579
ISD # 577 - Willow River			
Minnesota School Boards Association	1,455	15.41%	224_
ISD # 578 - Pine City			
Minnesota School Boards Association	2,956	15.41%	456
Schools For Equity In Education	1,734	57.69%	1,000
Total	4,690	<u>N/A</u>	1,456
ISD # 581 - Edgerton			
Minnesota Rural Education Association	1,251	2.60%	33
Minnesota School Boards Association	1,176	15.41%	181
Total	2,427	N/A	214
ISD # 584 - Ruthton			
Minnesota School Boards Association	1,208	15.41%	186
ISD # 592 - Climax			
Minnesota School Boards Association	1,014	15.41%	156
ISD # 593 - Crookston			
Minnesota School Boards Association	2,944	15.41%	454
ISD # 595 - East Grand Forks			
Minnesota Rural Education Association	2,400	2.60%	62
Minnesota School Boards Association	3,093	15.41%	477
Total	5,493	N/A	539
ISD # 599 - Fertile-Beltrami			
Minnesota Rural Education Association	1,578	2.60%	41
Minnesota School Boards Association	1,685	15.41%	260_
Total	3,263	N/A	301
ISD # 600 - Fisher			
Minnesota Rural Education Association	1,273	2.60%	33
Minnesota School Boards Association	1,177	15.41%	181
Total	2,450	N/A	214
ISD # 601 - Fosston			
Minnesota Rural Education Association	1,812	2.60%	47
Minnesota School Boards Association	1,795	15.41%	277
Total	3,607	N/A	324

Table 4
Total Lobbying Expenditures Paid With Association Dues
Listed by Entity

Entity Association Name	Total Dues Paid	Proportion of Dues Used for Lobbying	Total Dues Used for Lobbying
ISD # 604 - Mentor			
Minnesota School Boards Association	861	15.41%	133
ISD # 611 - Cyrus			
Minnesota Rural Education Association	1,177	2.60%	31
Minnesota School Boards Association	943	15.41%	145
Total	2,120	N/A	176
ISD # 621 - Moundsview	<del></del>		
Minnesota School Boards Association	7,774	15.41%	1,198
ISD # 622 - North St. Paul-Maplewood-Oakdale			
Minnesota School Boards Association	7,654	15.41%	1,179
ISD # 623 - Roseville	<del></del>		
Minnesota School Boards Association	6,125	15.41%	944
ISD # 624 - White Bear Lake			
Minnesota School Boards Association	7,342	15.41%	1,131
Schools For Equity In Education	7,706	57.69%	4,446
Total	15,048	N/A	5,577
ISD # 625 - St. Paul			
Minnesota School Boards Association	9,100	15.41%	1,402
ISD # 627 - Oklee			
Minnesota School Boards Association	1,153	15.41%_	178
ISD # 628 - Plummer			
Minnesota Rural Education Association	1,238	2.60%	32
Minnesota School Boards Association	1,082	15.41%	167
Total	2,320	N/A	199
ISD # 630 - Red Lake Falls			
Minnesota Rural Education Association	1,538	2.60%	40
Minnesota School Boards Association	1,474	15.41%	227
Total	3,012	N/A	267
ISD # 635 - Milroy			
Minnesota Rural Education Association	1,179	2.60%	31
Minnesota School Boards Association	975	15.41%	150
Total	2,154	N/A	181
ISD # 640 - Wabasso			
Minnesota School Boards Association	1,441	15.41%	222
ISD # 641 - Walnut Grove			_
Minnesota Rural Education Association	289	2.60%	8
Minnesota School Boards Association	1,095	15.41%	169
Total	1,384	N/A	177
ISD # 656 - Faribault			
Minnesota School Boards Association	4,756	15.41%	733

Table 4
Total Lobbying Expenditures Paid With Association Dues
Listed by Entity

Entity Association Name	Total Dues Paid	Proportion of Dues Used for Lobbying	Total Dues Used for Lobbying
ISD # 656 - Faribault (continued)			
Schools For Equity In Education	3,694	57.69%	2,131
Total	8,450	N/A	2,864
ISD # 659 - Northfield			
Minnesota School Boards Association	4,371	15.41%	674
Schools For Equity In Education	3,215	57.69%	1,855
Total	7,586	N/A	2,529
ISD # 671 - Hills-Beaver Creek			
Minnesota Rural Education Association	1,420	2.60%	37
Minnesota School Boards Association	1,279	15.41%	197
Total	2,699	N/A	234
ISD # 682 - Roseau			
Minnesota Rural Education Association	2,400	2.60%	62
Minnesota School Boards Association	2,660	15.41%	410
Schools For Equity In Education	1,331	57.69%	768
Total	6,391	N/A	1,240
ISD # 690 - Warroad			
Minnesota Rural Education Association	2,400	2.60%	62
Minnesota School Boards Association	2,718	15.41%	419
Total	5,118	N/A	481
ISD # 695 - Chisholm			
Minnesota School Boards Association	2,098	15.41%	323
Range Association of Municipalities & Schools	330	50.00%	165
Total	2,428	N/A	488
ISD # 696 - Ely			
Minnesota School Boards Association	1,992	15.41%	307
Range Association of Municipalities & Schools	262	50.00%	131
Total	2,254	N/A	438
ISD # 698 - Floodwood			
Minnesota School Boards Association	1,363	15.41%_	210
ISD # 700 - Hermantown			
Consortium For Legislation For Lake Superior Schools	3,684	100.00%	3,684
Minnesota School Boards Association	3,044	15.41%	469
Total	6,728	N/A	4,153
ISD # 701 - Hibbing			
Minnesota School Boards Association	4,133	15.41%	637
Range Association of Municipalities & Schools	406	50.00%	203
Total	4,539	N/A	840
ISD # 704 - Proctor			
Consortium For Legislation For Lake Superior Schools	4,117	100.00%	4,117

Table 4
Total Lobbying Expenditures Paid With Association Dues
Listed by Entity

Entity Association Name	Total Dues Paid	Proportion of Dues Used for Lobbying	Total Dues Used for Lobbying
ISD # 704 - Proctor (continued)			
Minnesota School Boards Association	3,211	15.41%	495
Total	7,328	$\frac{-13.4170}{\text{N/A}}$	4,612
ISD # 706 - Virginia			
Minnesota School Boards Association	3,279	15.41%	505
Range Association of Municipalities & Schools	406	50.00%	203
Total	3,685	N/A	708
ISD # 707 - Nett Lake			
Minnesota School Boards Association	856	15.41%	132
ISD # 709 - Duluth			
Minnesota School Boards Association	7,945	15.41%	1,224
ISD # 712 - Mountain Iron-Buhl			
Minnesota School Boards Association	1,661	15.41%	256
Range Association of Municipalities & Schools	330	50.00%	165
Total	1,991	N/A	421
ISD # 716 - Belle Plaine			
Minnesota School Boards Association	2,268	15.41%	349
ISD # 717 - Jordan			
Minnesota School Boards Association	2,310	15.41%	356
ISD # 719 - Prior Lake-Savage			
Minnesota School Boards Association	4,629	15.41%	713
Schools For Equity In Education	3,530	57.69%	2,036
Total	8,159	N/A	2,749
ISD # 720 - Shakopee			
Minnesota School Boards Association	4,238	15.41%	653
ISD # 721 - New Prague			
Minnesota School Boards Association	3,448	15.41%	531
ISD # 726 - Becker			
Minnesota School Boards Association	2,906	15.41%	448
ISD # 727 - Big Lake			
Minnesota School Boards Association	3,116	15.41%	480
Schools For Equity In Education	1,814	57.69%	1,046
Total	4,930	N/A	1,526
ISD # 728 - Elk River	<del></del>		
Minnesota School Boards Association	6,869	15.41%	1,059
ISD # 738 - Holdingford	<del></del>		
Minnesota Rural Education Association	2,271	2.60%	59
Minnesota School Boards Association	2,269	15.41%	350
Total	4,540	N/A	409

Table 4
Total Lobbying Expenditures Paid With Association Dues
Listed by Entity

Entity Association Name	Total Dues Paid	Proportion of Dues Used for Lobbying	Total Dues Used for Lobbying
ISD # 739 - Kimball			
Minnesota School Boards Association	2,108	15.41%	325
ISD # 740 - Melrose	<del></del>		
Minnesota School Boards Association	2,691	15.41%	415
Schools For Equity In Education	1,557	57.69%	898
Total	4,248	N/A	1,313
ISD # 741 - Paynesville			
Minnesota School Boards Association	2,512	15.41%	387
Schools For Equity In Education	1,512	57.69%	872
Total	4,024	N/A	1,259
ISD # 742 - St. Cloud			
Minnesota School Boards Association	7,641	15.41%	1,177
Schools For Equity In Education	8,046	57.69%	4,642
Total	15,687	N/A	5,819
ISD # 743 - Sauk Centre			
Minnesota School Boards Association	2,380	15.41%	367
ISD # 745 - Albany			
Minnesota Rural Education Association	2,400	2.60%	62
Minnesota School Boards Association	2,817	15.41%	434
Total	5,217	N/A	496
ISD # 748 - Sartell-St. Stephen			
Minnesota School Boards Association	3,473	15.41%	535
Schools For Equity In Education	1,825	57.69%	1,053
Total	5,298	N/A	1,588
ISD # 750 - Cold Spring			
Minnesota School Boards Association	3,366	15.41%	519
Schools For Equity In Education	2,070	57.69%	1,194
Total	5,436	N/A	1,713
ISD # 756 - Blooming Prairie	<del></del>		
Minnesota Rural Education Association	2,073	2.60%	54
Minnesota School Boards Association	2,006	15.41%	309
Total	4,079	N/A	363
ISD # 761 - Owatonna			
Minnesota School Boards Association	5,034	15.41%	776
Schools For Equity In Education	4,116	57.69%	2,375
Total	9,150	N/A	3,151
ISD # 763 - Medford			
Minnesota Rural Education Association	1,458	2.60%	38
Minnesota School Boards Association	1,532	15.41%	236
Total	2,990	N/A	274

Table 4
Total Lobbying Expenditures Paid With Association Dues
Listed by Entity

Entity Association Name	Total Dues Paid	Proportion of Dues Used for Lobbying	Total Dues Used for Lobbying
ISD # 768 - Hancock			
Minnesota Rural Education Association	1,366	2.60%	36
Minnesota School Boards Association	1,196	15.41%	184
Total	2,562	N/A	220
ISD # 769 - Morris Area			
Minnesota Rural Education Association	2,326	2.60%	60
Minnesota School Boards Association	2,302	15.41%	355
Total	4,628	N/A	415
ISD # 771 - Chokio-Alberta			
Minnesota Rural Education Association	1,335	2.60%	35
Minnesota School Boards Association	1,203	15.41%	185
Total	2,538	N/A	220
ISD # 775 - Kerkhoven-Murdock-Sunburg			
Minnesota Rural Education Association	1,689	2.60%	44
Minnesota School Boards Association	1,725	15.41%	266
Total	3,414	N/A	310
ISD # 777 - Benson			
Minnesota Rural Education Association	2,400	2.60%	62
Minnesota School Boards Association	2,412	15.41%	372
Total	4,812	N/A	434
ISD # 786 - Bertha-Hewitt			
Minnesota Rural Education Association	1,738	2.60%	45
Minnesota School Boards Association	1,581	15.41%	244
Total	3,319	N/A	289
ISD # 787 - Browerville			
Minnesota Rural Education Association	1,575	2.60%	41
Minnesota School Boards Association	1,573	15.41%	242
Total	3,148	N/A	283
ISD # 801 - Browns Valley			
Minnesota School Boards Association	1,058	15.41%	163
ISD # 803 - Wheaton			
Minnesota Rural Education Association	1,553	2.60%	40
Minnesota School Boards Association	1,569	15.41%	242
Total	3,122	N/A	282
ISD # 806 - Elgin-Millville			
Minnesota School Boards Association	1,614	15.41%	249
ISD # 810 - Plainview			
Minnesota School Boards Association	2,342	15.41%	361
ISD # 811 - Wabasha-Kellogg			
Minnesota School Boards Association	1,930	15.41%	297

Table 4
Total Lobbying Expenditures Paid With Association Dues
Listed by Entity

Entity Association Name	Total Dues Paid	Proportion of Dues Used for Lobbying	Total Dues Used for Lobbying
ISD # 813 - Lake City			
Minnesota Rural Education Association	2,400	2.60%	62
Minnesota School Boards Association	2,661	15.41%	410
Total	5,061	N/A	472
ISD # 818 - Verndale			
Minnesota School Boards Association	1,425	15.41%	220_
ISD # 820 - Sebeka			
Minnesota Rural Education Association	1,660	2.60%	43
Minnesota School Boards Association	1,614	15.41%	249
Total	3,274	N/A	292
ISD # 821 - Menahga			
Minnesota Rural Education Association	1,895	2.60%	49
Minnesota School Boards Association	1,885	15.41%	290
Total	3,780	N/A	339
ISD # 829 - Waseca			1,461,495
Minnesota School Boards Association	3,411	15.41%	526
Schools For Equity In Education	2,106	57.69%_	1,215
Total	5,517	N/A	1,741
ISD # 831 - Forest Lake			
Minnesota School Boards Association	6,623	15.41%	1,021
Schools For Equity In Education	6,475	57.69%	3,735
Total	13,098	N/A	4,756
ISD # 832 - Mahtomedi			
Minnesota School Boards Association	3,812	15.41%	587
Schools For Equity In Education	2,502	57.69%	1,443
Total	6,314	N/A	2,030
ISD # 833 - South Washington			
Minnesota School Boards Association	8,071	15.41%	1,244
Schools For Equity In Education	8,875	57.69%	5,120
Total	16,946_	N/A	6,364
ISD # 834 - Stillwater			
Minnesota School Boards Association	7,033	15.41%	1,084
Schools For Equity In Education	7,382	57.69%	4,259
Total	14,415	N/A	5,343
ISD # 836 - Butterfield			
Minnesota School Boards Association	1,096	15.41%	169
ISD # 837 - Madelia			
Minnesota School Boards Association	1,701	15.41%	262
ISD # 840 - St. James			
Minnesota Rural Education Association	2,400	2.60%	62

Table 4
Total Lobbying Expenditures Paid With Association Dues
Listed by Entity

Entity Association Name	Total Dues Paid	Proportion of Dues Used for Lobbying	Total Dues Used for Lobbying
ISD # 840 - St. James (continued)			
Minnesota School Boards Association	2,458	15.41%	379
Total	4,858	N/A	441
ISD # 846 - Breckenridge	<del></del>		
Minnesota Rural Education Association	2,208	2.60%	57
Minnesota School Boards Association	2,130	15.41%	328
Total	4,338	N/A	385
ISD # 850 - Rothsay			
Minnesota School Boards Association	1,162	15.41%	179
ISD # 852 - Campbell-Tintah			
Minnesota School Boards Association	1,085	15.41%	167
ISD # 857 - Lewiston-Altura			
Minnesota Rural Education Association	1,851	2.60%	48
Minnesota School Boards Association	1,939	15.41%	299
Total	3,790	N/A	347
ISD # 858 - St. Charles			
Minnesota School Boards Association	2,238	15.41%	345
ISD # 876 - Badger			
Minnesota Rural Education Association	1,290	2.60%	34
Minnesota School Boards Association	1,111	15.41%	171
Total	2,401	N/A	205
ISD # 876 - Annandale			
Minnesota School Boards Association	3,068	<u>15.41%</u>	473
ISD # 877 - Buffalo			
Minnesota School Boards Association	4,933	15.41%	760
Schools For Equity In Education	3,939	57.69%	2,272
Total	8,872	N/A	3,032
ISD # 879 - Delano	2.064	15 410/	4.4.1
Minnesota School Boards Association	2,864	15.41%	441
Schools For Equity In Education	1,603	57.69%	925
Total	4,467_	N/A	1,366
ISD # 881 - Maple Lake	2.020	2 (00/	52
Minnesota Rural Education Association	2,030	2.60%	53
Minnesota School Boards Association	2,044	15.41%	315
Schools For Equity In Education	1,409	57.69%	813
Total	5,483	N/A	1,181
ISD # 882 - Monticello	4 200	15 410/	((1
Minnesota School Boards Association	4,288_	15.41%	661
ISD # 883 - Rockford	2 000	15 410/	421
Minnesota School Boards Association	2,800	15.41%	431

Table 4
Total Lobbying Expenditures Paid With Association Dues
Listed by Entity

Entity Association Name	Total Dues Paid	Proportion of Dues Used for Lobbying	Total Dues Used for Lobbying
ISD # 883 - Rockford (continued)			
Schools For Equity In Education	1,560	57.69%	900
Total	4,360	N/A	1,331
ISD # 885 - St. Michael-Albertville			
Minnesota School Boards Association	3,378	15.41%	521
Schools For Equity In Education	2,082	57.69%	1,201
Total	5,460	N/A	1,722
ISD # 891 - Canby			
Minnesota Rural Education Association	1,907	2.60%	50
Minnesota School Boards Association	1,870	15.41%	288
Total	3,777	N/A	338
ISD # 911 - Cambridge-Isanti			
Minnesota School Boards Association	5,106	15.41%	787
Schools For Equity In Education	4,026	57.69%	2,323
Total	9,132	N/A	3,110
ISD # 912 - Milaca			
Minnesota School Boards Association	2,921_	15.41%	450
ISD # 914 - Ulen-Hitterdal			
Minnesota Rural Education Association	1,425	2.60%	37
Minnesota School Boards Association	1,292	15.41%	199
Total	2,717	N/A	236
ISD # 2071 - Lake Crystal-Wellcome Memorial			
Minnesota Rural Education Association	2,400	2.60%	62
Minnesota School Boards Association	2,299	15.41%	354
Total	4,699	N/A	416
ISD # 2125 - Triton			
Minnesota Rural Education Association	2,400	2.60%	62
Minnesota School Boards Association	2,385	15.41%	368
Total	4,785_	N/A	430
ISD # 2134 - United South Central			
Minnesota Rural Education Association	2,400	2.60%	62
Minnesota School Boards Association	2,267	15.41%	349
Total	4,667	N/A	411
ISD # 2135 - Maple River			
Minnesota Rural Education Association	2,400	2.60%	62
Minnesota School Boards Association	2,466	15.41%	380
Total	4,866	N/A	442
ISD # 2137 - Kingsland			
Minnesota Rural Education Association	2,164	2.60%	56

Table 4
Total Lobbying Expenditures Paid With Association Dues
Listed by Entity

Entity Association Name	Total Dues Paid	Proportion of Dues Used for Lobbying	Total Dues Used for Lobbying
ISD # 2137 - Kingsland (continued)	0.450	4.5.4407	225
Minnesota School Boards Association	2,172	15.41%	335
Total	4,336	N/A	391
ISD # 2142 - St. Louis County	2.004	15 410/	600
Minnesota School Boards Association	3,894	15.41%	600
Range Association of Municipalities & Schools	406	50.00%	203
Total	4,300	N/A	803
ISD # 2144 - Chisago Lakes Area	4.200	15 410/	640
Minnesota School Boards Association	4,208	15.41%	648
Schools For Equity In Education	2,974	57.69%	1,716
Total	7,182	N/A	2,364
ISD # 2148 - Blue Earth Area	2 400	2 (00/	(2
Minnesota Rural Education Association	2,400	2.60%	62
Minnesota School Boards Association	2,950	15.41%	455
Total	5,350	N/A	517
ISD # 2149 - Minnewaska	2 400	2 (00/	(2
Minnesota Rural Education Association	2,400	2.60%	62
Minnesota School Boards Association	2,923	15.41%	450
Total	5,323	N/A	512
ISD # 2154 - Eveleth-Gilbert	2 (04	15 410/	41.5
Minnesota School Boards Association	2,694	15.41%	415
Range Association of Municipalities & Schools	378	50.00%	189
Total	3,072	N/A	604
ISD # 2155 - Wadena-Deer Creek	2 400	2 (00/	(2
Minnesota Rural Education Association	2,400	2.60%	62
Minnesota School Boards Association	2,609	15.41%	402
Total	5,009	N/A	464
ISD # 2159 - Buffalo Lake-Hector	1 744	2 (00/	4.5
Minnesota Rural Education Association	1,744	2.60%	45
Minnesota School Boards Association	1,679	15.41%	259
Total	3,423	N/A	304
ISD # 2164 - Dilworth-Glyndon-Felton	2 400	2 (00/	60
Minnesota Rural Education Association	2,400	2.60%	62
Minnesota School Boards Association	2,441	15.41%	376
Total	4,841	N/A	438
ISD # 2165 - Hinckley-Finlayson	2.206	1.5 4107	2.52
Minnesota School Boards Association	2,286	15.41%_	352
ISD # 2167 - Lakeview Area	1 614	2 (00/	42
Minnesota Rural Education Association	1,644	2.60%	43

Table 4
Total Lobbying Expenditures Paid With Association Dues
Listed by Entity

Name	Entity Association Name	Total Dues Paid	Proportion of Dues Used for Lobbying	Total Dues Used for Lobbying
Minnesota School Boards Association         1,595         15,41%         246           Total         3,239         N/A         289           ISD#2168 - NRIEG         Winnesota School Boards Association         2,239         15,41%         345           ISD#2169 - Murray County Central         3         2,049         15,41%         316           Minnesota Rural Education Association         2,049         15,41%         316           Total         2,049         15,41%         316           Total         2,400         2,60%         62           Minnesota Rural Education Association         2,400         2,60%         62           Minnesota School Boards Association         2,521         N/A         497           ISD#2171 - Kittson Central         1,631         2,60%         42           Minnesota Rural Education Association         1,631         2,60%         42           Minnesota School Boards Association         1,528         15,41%         235           Total         3,159         N/A         277           ISD#2173 - Kenyon-Wanamingo         2,201         2,60%         57           Minnesota School Boards Association         2,194         15,41%         338           Total	ISD #21(7 Laborium Auga (continued)			
Total   S. 2.39   N.   2.89   ISD # 2168 - NRIHEG   Minnesota School Boards Association   2.239   15.41%   345   ISD # 2169 - Murray County Central   Minnesota Rural Education Association   2.049   15.41%   316   Total   4.132   N.   370   ISD # 2170 - Staples-Motley   Minnesota Rural Education Association   2.400   2.60%   62   Minnesota Rural Education Association   2.400   2.60%   42   435   M.   43	· · · · · · · · · · · · · · · · · · ·	1 505	15 /110/	246
Name				
Minnesota School Boards Association         2,239         15.41%         345           ISD #2169 - Murray County Central         Aminesota Rural Education Association         2,083         2,60%         5.4           Minnesota Rural Education Association         2,049         15.41%         316           Total         4,132         N/A         370           ISD #2170 - Staples-Motley         2,400         2,60%         62           Minnesota Rural Education Association         2,821         15.41%         435           Total         5,221         N/A         497           ISD #2171 - Kittson Central         1,631         2,60%         42           Minnesota Rural Education Association         1,631         2,60%         42           Minnesota School Boards Association         1,528         15.41%         235           Total         3,159         N/A         277           ISD #2172 - Kenyon-Wanamingo         2         2,201         2,60%         57           Minnesota School Boards Association         2,194         15.41%         338           Total         4,395         N/A         395           ISD #2173 - Waterville-Elysian-Morristown         2,194         5,41%         382           Schoo				
Minnesota Rural Education Association   2,083   2,60%   54   316   Total   4,132   N/A   370   152170 - Staples-Motley   3,240   3,2		2 230	15 /11%	3/15
Minnesota Rural Education Association         2,083         2.60%         54           Minnesota School Boards Association         2,049         15.41%         316           Total         4,132         N/A         370           ISD# 2170 - Staples-Motley         306         62           Minnesota Rural Education Association         2,400         2.60%         62           Minnesota School Boards Association         5,221         N/A         497           ISD# 2171 - Kittson Central         1,631         2.60%         42           Minnesota Rural Education Association         1,528         15.41%         235           Total         3,158         N/A         277           ISD# 2172 - Kenyon-Wanamingo         3         N/A         277           Minnesota Rural Education Association         2,201         2.60%         57           Minnesota School Boards Association         2,104         15.41%         338           Total         4,395         N/A         395           ISD# 2173 - Waterville-Elysian-Morristown         2,246         15.41%         362           Minnesota School Boards Association         2,482         15.41%         382           Schools For Equity In Education Association         1,517				
Minnesota School Boards Association         2,049         15.41%         316           Total         4,132         N/A         370           ISD#2170 - Staples-Mottey         8         2,400         2.60%         62           Minnesota Rural Education Association         2,821         15.41%         435           Total         5,221         N/A         497           ISD#2171 - Kittson Central         1,631         2.60%         42           Minnesota Rural Education Association         1,528         15.41%         235           Total         3,159         N/A         277           ISD#2172 - Kenyon-Wanamingo         2,201         2.60%         57           Minnesota Rural Education Association         2,194         15.41%         338           Total         4,395         N/A         395           ISD#2173 - Waterville-Elysian-Morristown         2,194         15.41%         346           Minnesota School Boards Association         2,246         15.41%         346           ISD#2174 - Pine River-Backus         3         3,999         N/A         1,257           Total         3,999         N/A         1,257           ISD#2176 - Warren-Alvarado-Oslo         3,999         N/A <td>· · ·</td> <td>2.083</td> <td>2 60%</td> <td>54</td>	· · ·	2.083	2 60%	54
Total   4,132   N/A   370   ISD # 2170 - Staples-Mottey   Minnesota Rural Education Association   2,400   2,60%   62   Minnesota School Boards Association   2,821   15,41%   435   Total   5,221   N/A   497   ISD # 2171 - Kittson Central				
Minnesota Rural Education Association   2,400   2,60%   62   43				
Minnesota Rural Education Association         2,400         2.60%         62           Minnesota School Boards Association         2,821         15.41%         435           Total         5,221         N/A         497           ISD#2171 - Kittson Central         3			14/11	
Minnesota School Boards Association         2,821         15.41%         435           Total         5,221         N/A         497           ISD #2171 - Kittson Central         *** April 15.41** April 1		2 400	2 60%	62
Total   S,221   N/A   497   18D # 2171 - Kittson Central   Minnesota Rural Education Association   1,631   2.60%   42   425				
SD# 2171 - Kittson Central   Minnesota Rural Education Association   1,631   2.60%   42   2.60%   42   2.60%   42   2.50%				
Minnesota Rural Education Association         1,631         2.60%         42           Minnesota School Boards Association         1,528         15.41%         235           Total         3,159         N/A         277           ISD #2172 - Kenyon-Wanamingo         Winnesota Rural Education Association         2,201         2,60%         57           Minnesota School Boards Association         2,194         15.41%         338           Total         4,395         N/A         395           ISD #2173 - Waterville-Elysian-Morristown         2,246         15.41%         346           ISD #2174 - Pine River-Backus         Winnesota School Boards Association         2,482         15.41%         346           ISD #2174 - Pine River-Backus         Winnesota School Boards Association         2,482         15.41%         382           Schools For Equity In Education         1,517         57.69%         875           Total         3,999         N/A         1,257           ISD #2176 - Warren-Alvarado-Oslo         1,814         15.41%         280           Minnesota Rural Education Association         1,814         15.41%         280           Total         3,725         N/A         330           ISD #2180 - MACC				
Minnesota School Boards Association         1,528         15.41%         235           Total         3,159         N/A         277           ISD #2172 - Kenyon-Wanamingo         Minnesota Rural Education Association         2,201         2.60%         57           Minnesota School Boards Association         2,194         15.41%         338           Total         4,395         N/A         395           ISD #2173 - Waterville-Elysian-Morristown         2,246         15.41%         346           ISD #2174 - Pine River-Backus         Winnesota School Boards Association         2,482         15.41%         382           Schools For Equity In Education         1,517         57.69%         875           Total         3,999         N/A         1,257           ISD #2176 - Warren-Alvarado-Oslo         1,911         2.60%         50           Minnesota Rural Education Association         1,911         2.60%         50           Minnesota School Boards Association         1,814         15.41%         280           Total         3,725         N/A         330           ISD #2180 - MACCRAY         2,105         2.60%         55           Minnesota School Boards Association         2,105         2.60% <t< td=""><td></td><td>1 631</td><td>2.60%</td><td>42</td></t<>		1 631	2.60%	42
Total         3,159         N/A         277           ISD#2172 - Kenyon-Wanamingo         2,201         2,60%         57           Minnesota Rural Education Association         2,194         15.41%         338           Total         4,395         N/A         395           ISD#2173 - Waterville-Elysian-Morristown         Ninnesota School Boards Association         2,246         15.41%         346           ISD#2174 - Pine River-Backus         Minnesota School Boards Association         2,482         15.41%         382           Schools For Equity In Education         1,517         57.69%         875           Total         3,999         N/A         1,257           ISD#2176 - Warren-Alvarado-Oslo         1,911         2.60%         50           Minnesota Rural Education Association         1,814         15.41%         280           Total         3,725         N/A         330           ISD#2180 - MACCRAY         330         55           Minnesota Rural Education Association         2,105         2.60%         55           Minnesota School Boards Association         2,147         15.41%         331           Total         2,240         2,60%         55           Minnesota Rural Education Association <td></td> <td>· ·</td> <td></td> <td></td>		· ·		
SD # 2172 - Kenyon-Wanamingo   Minnesota Rural Education Association   2,201   2,60%   57   Minnesota School Boards Association   2,194   15,41%   338   Total   4,395   N/A   395   SD # 2173 - Waterville-Elysian-Morristown   Minnesota School Boards Association   2,246   15,41%   346   SD # 2174 - Pine River-Backus   School Boards Association   2,482   15,41%   382   Schools For Equity In Education   2,482   15,41%   382   Schools For Equity In Education   1,517   57,69%   875   Total   3,999   N/A   1,257   SD # 2176 - Warren-Alvarado-Oslo   1,911   2,60%   50   Minnesota School Boards Association   1,814   15,41%   280   Total   3,725   N/A   330   SD # 2180 - MACCRAY   Minnesota Rural Education Association   2,105   2,60%   55   Minnesota School Boards Association   2,147   15,41%   331   Total   4,252   N/A   386   SD # 2184 - Luverne-Magnolia   Minnesota Rural Education Association   2,400   2,60%   62   Minnesota School Boards Association   2,607   15,41%   402   Minnesota School Boards Association   2,60				
Minnesota Rural Education Association         2,201         2.60%         57           Minnesota School Boards Association         2,194         15.41%         338           Total         4,395         N/A         395           ISD # 2173 - Waterville-Elysian-Morristown         Minnesota School Boards Association         2,246         15.41%         346           ISD # 2174 - Pine River-Backus         Minnesota School Boards Association         2,482         15.41%         382           Schools For Equity In Education         1,517         57.69%         875           Total         3,999         N/A         1,257           ISD # 2176 - Warren-Alvarado-Oslo         Minnesota Rural Education Association         1,911         2.60%         50           Minnesota School Boards Association         1,814         15.41%         280           Total         3,725         N/A         330           ISD # 2180 - MACCRAY         2,105         2.60%         55           Minnesota Rural Education Association         2,105         2.60%         55           Minnesota School Boards Association         2,147         15.41%         331           Total         4,252         N/A         386           ISD # 2184 - Luvern				
Minnesota School Boards Association         2,194         15.41%         338           Total         4,395         N/A         395           ISD # 2173 - Waterville-Elysian-Morristown         Minnesota School Boards Association         2,246         15.41%         346           ISD # 2174 - Pine River-Backus         Winnesota School Boards Association         2,482         15.41%         382           Schools For Equity In Education         1,517         57.69%         875           Total         3,999         N/A         1,257           ISD # 2176 - Warren-Alvarado-Oslo         1,911         2.60%         50           Minnesota Rural Education Association         1,911         2.60%         50           Minnesota School Boards Association         1,814         15.41%         280           Total         3,725         N/A         330           ISD # 2180 - MACCRAY         2,105         2.60%         55           Minnesota Rural Education Association         2,147         15.41%         331           Total         4,252         N/A         386           ISD # 2184 - Luverne-Magnolia         4,252         N/A         386           ISD # 2184 - Luverne-Magnolia         2,400         2.60%	•	2 201	2 60%	57
Total         4,395         N/A         395           ISD # 2173 - Waterville-Elysian-Morristown           Minnesota School Boards Association         2,246         15.41%         346           ISD # 2174 - Pine River-Backus           Minnesota School Boards Association         2,482         15.41%         382           Schools For Equity In Education         1,517         57.69%         875           Total         3,999         N/A         1,257           ISD # 2176 - Warren-Alvarado-Oslo           Minnesota Rural Education Association         1,911         2.60%         50           Minnesota School Boards Association         1,814         15.41%         280           Total         3,725         N/A         330           ISD # 2180 - MACCRAY           Minnesota Rural Education Association         2,105         2.60%         55           Minnesota School Boards Association         2,147         15.41%         331           Total         4,252         N/A         386           ISD # 2184 - Luverne-Magnolia           Minnesota Rural Education Association         2,400         2.60%         62           Minnesota School Boards Association         2,400		·		
SD # 2173 - Waterville-Elysian-Morristown   Minnesota School Boards Association   2,246   15.41%   346     ISD # 2174 - Pine River-Backus				
Minnesota School Boards Association         2,246         15.41%         346           ISD # 2174 - Pine River-Backus         Use Pine River-Backus           Minnesota School Boards Association         2,482         15.41%         382           Schools For Equity In Education         1,517         57.69%         875           Total         3,999         N/A         1,257           ISD # 2176 - Warren-Alvarado-Oslo           Minnesota Rural Education Association         1,911         2.60%         50           Minnesota School Boards Association         1,814         15.41%         280           Total         3,725         N/A         330           ISD # 2180 - MACCRAY         2,105         2.60%         55           Minnesota Rural Education Association         2,147         15.41%         331           Total         4,252         N/A         386           ISD # 2184 - Luverne-Magnolia         2,400         2.60%         62           Minnesota Rural Education Association         2,400         2.60%         62           Minnesota School Boards Association         2,607         15.41%         402				
SD # 2174 - Pine River-Backus   Minnesota School Boards Association   2,482   15.41%   382   Schools For Equity In Education   1,517   57.69%   875   Total   3,999   N/A   1,257   ISD # 2176 - Warren-Alvarado-Oslo	· · · · · · · · · · · · · · · · · · ·	2.246	15.41%	346
Minnesota School Boards Association         2,482         15.41%         382           Schools For Equity In Education         1,517         57.69%         875           Total         3,999         N/A         1,257           ISD # 2176 - Warren-Alvarado-Oslo         1,911         2.60%         50           Minnesota Rural Education Association         1,814         15.41%         280           Total         3,725         N/A         330           ISD # 2180 - MACCRAY         Winnesota Rural Education Association         2,105         2.60%         55           Minnesota School Boards Association         2,147         15.41%         331           Total         4,252         N/A         386           ISD # 2184 - Luverne-Magnolia         2,400         2.60%         62           Minnesota Rural Education Association         2,400         2.60%         62           Minnesota School Boards Association         2,607         15.41%         402				
Schools For Equity In Education         1,517         57.69%         875           Total         3,999         N/A         1,257           ISD # 2176 - Warren-Alvarado-Oslo         3,999         N/A         1,257           Minnesota Rural Education Association         1,911         2.60%         50           Minnesota School Boards Association         1,814         15.41%         280           Total         3,725         N/A         330           ISD # 2180 - MACCRAY         Value         55           Minnesota Rural Education Association         2,105         2.60%         55           Minnesota School Boards Association         2,147         15.41%         331           ISD # 2184 - Luverne-Magnolia         4,252         N/A         386           ISD # 2184 - Luverne-Magnolia         2,400         2.60%         62           Minnesota School Boards Association         2,400         2.60%         62           Minnesota School Boards Association         2,607         15.41%         402		2,482	15.41%	382
Total         3,999         N/A         1,257           ISD # 2176 - Warren-Alvarado-Oslo         Minnesota Rural Education Association         1,911         2.60%         50           Minnesota School Boards Association         1,814         15.41%         280           Total         3,725         N/A         330           ISD # 2180 - MACCRAY         330         2,105         2.60%         55           Minnesota Rural Education Association         2,147         15.41%         331           Total         4,252         N/A         386           ISD # 2184 - Luverne-Magnolia         2,400         2.60%         62           Minnesota Rural Education Association         2,400         2.60%         62           Minnesota School Boards Association         2,607         15.41%         402		·	57.69%	
SD # 2176 - Warren-Alvarado-Oslo   Minnesota Rural Education Association   1,911   2.60%   50   Minnesota School Boards Association   1,814   15.41%   280   Total   3,725   N/A   330   SD # 2180 - MACCRAY	* *			
Minnesota School Boards Association         1,814         15.41%         280           Total         3,725         N/A         330           ISD # 2180 - MACCRAY         Minnesota Rural Education Association         2,105         2.60%         55           Minnesota School Boards Association         2,147         15.41%         331           Total         4,252         N/A         386           ISD # 2184 - Luverne-Magnolia         2,400         2.60%         62           Minnesota Rural Education Association         2,400         2.60%         62           Minnesota School Boards Association         2,607         15.41%         402	ISD # 2176 - Warren-Alvarado-Oslo	<del></del>		
Minnesota School Boards Association         1,814         15.41%         280           Total         3,725         N/A         330           ISD # 2180 - MACCRAY         Minnesota Rural Education Association         2,105         2.60%         55           Minnesota School Boards Association         2,147         15.41%         331           Total         4,252         N/A         386           ISD # 2184 - Luverne-Magnolia         2,400         2.60%         62           Minnesota Rural Education Association         2,400         2.60%         62           Minnesota School Boards Association         2,607         15.41%         402	Minnesota Rural Education Association	1,911	2.60%	50
ISD # 2180 - MACCRAY         Minnesota Rural Education Association       2,105       2.60%       55         Minnesota School Boards Association       2,147       15.41%       331         Total       4,252       N/A       386         ISD # 2184 - Luverne-Magnolia       2,400       2.60%       62         Minnesota Rural Education Association       2,400       2.60%       62         Minnesota School Boards Association       2,607       15.41%       402		·		
Minnesota Rural Education Association       2,105       2.60%       55         Minnesota School Boards Association       2,147       15.41%       331         Total       4,252       N/A       386         ISD # 2184 - Luverne-Magnolia       2,400       2.60%       62         Minnesota Rural Education Association       2,607       15.41%       402	Total	3,725	N/A	330
Minnesota School Boards Association         2,147         15.41%         331           Total         4,252         N/A         386           ISD # 2184 - Luverne-Magnolia         Minnesota Rural Education Association         2,400         2.60%         62           Minnesota School Boards Association         2,607         15.41%         402	ISD # 2180 - MACCRAY	<del></del>		
Total         4,252         N/A         386           ISD # 2184 - Luverne-Magnolia         2,400         2.60%         62           Minnesota Rural Education Association         2,607         15.41%         402	Minnesota Rural Education Association	2,105	2.60%	55
ISD # 2184 - Luverne-Magnolia Minnesota Rural Education Association Minnesota School Boards Association 2,400 2,607 15.41% 402	Minnesota School Boards Association	2,147	15.41%	331
Minnesota Rural Education Association2,4002.60%62Minnesota School Boards Association2,60715.41%402	Total	4,252	N/A	386
Minnesota School Boards Association 2,607 15.41% 402	ISD # 2184 - Luverne-Magnolia	<del></del>		
	Minnesota Rural Education Association	2,400	2.60%	62
Total <u>5,007</u> <u>N/A</u> <u>464</u>	Minnesota School Boards Association	2,607	15.41%	402
	Total	5,007	N/A	464

Table 4
Total Lobbying Expenditures Paid With Association Dues
Listed by Entity

Entity Association Name	Total Dues Paid	Proportion of Dues Used for Lobbying	Total Dues Used for Lobbying
ISD # 2190 - Yellow Medicine East			
Minnesota Rural Education Association	2,400	2.60%	62
Minnesota School Boards Association	2,524	15.41%	389
Total	4,924	N/A	451
ISD # 2198 - Fillmore Central			
Minnesota Rural Education Association	2,036	2.60%	53
Minnesota School Boards Association	2,009	15.41%	310
Total	4,045	N/A	363
ISD # 2215 - Norman County East			
Minnesota Rural Education Association	1,585	2.60%	41
Minnesota School Boards Association	1,437	15.41%	221
Total	3,022	N/A	262
ISD # 2310 - Sibley East			
Minnesota School Boards Association	2,507	15.41%	386
ISD # 2311 - Clearbrook-Gonvick			
Minnesota Rural Education Association	1,663	2.60%	43
Minnesota School Boards Association	1,690	15.41%	260
Total	3,353	N/A	303
ISD # 2342 - West Central Area			
Minnesota Rural Education Association	2,223	2.60%	58
Minnesota School Boards Association	2,151	15.41%	331
Total	4,374	N/A	389
ISD # 2358 - Tri-County			
Minnesota Rural Education Association	1,447	2.60%	38
Minnesota School Boards Association	1,341	15.41%	207
Total	2,788	N/A	245
ISD # 2364 - Belgrade-Brooten-Elrosa	<del></del>		
Minnesota Rural Education Association	2,181	2.60%	57
Minnesota School Boards Association	2,043	15.41%	315
Total	4,224	N/A	372
ISD # 2365 - GFW			
Minnesota Rural Education Association	2,305	2.60%	60
Minnesota School Boards Association	2,200	15.41%	339
Total	4,505	N/A	399
ISD # 2396 - Atwater-Cosmos-Grove City			
Minnesota School Boards Association	2,212	15.41%	341
ISD # 2397 - Le Sueur-Henderson			
Minnesota School Boards Association	2,553	15.41%	393
ISD # 2448 - Martin County West			
Minnesota School Boards Association	2,222	15.41%	342

Table 4
Total Lobbying Expenditures Paid With Association Dues
Listed by Entity

Entity Association Name	Total Dues Paid	Proportion of Dues Used for Lobbying	Total Dues Used for Lobbying
ISD # 2527 - Norman County West			
Minnesota Rural Education Association	1,442	2.60%	37
Minnesota School Boards Association	1,420	15.41%	219
Total	2,862	N/A	256
ISD # 2534 - B.O.L.D.			
Minnesota School Boards Association	2,204	15.41%	340
ISD # 2536 - Granada-Huntley-East Chain			
Minnesota School Boards Association	1,331	15.41%	205
ISD # 2580 - East Central School			
Minnesota School Boards Association	2,241	15.41%	345
ISD # 2609 - Win-E-Mac			
Minnesota Rural Education Association	1,572	2.60%	41
Minnesota School Boards Association	1,471	15.41%	227
Total	3,043	N/A	268
ISD # 2683 - Greenbush-Middle River			
Minnesota Rural Education Association	1,660	2.60%	43
Minnesota School Boards Association	1,583	15.41%	244_
Total	3,243	N/A	287_
ISD # 2687 - Howard Lake-Waverly-Winsted			
Minnesota School Boards Association	2,057	15.41%	317
Schools For Equity In Education	1,416	57.69%	817
Total	3,473	N/A	1,134
ISD # 2689 - Jasper-Pipestone			
Minnesota Rural Education Association	2,400	2.60%	62
Minnesota School Boards Association	2,753	15.41%	424
Total	5,153	N/A	486
ISD # 2711 - Mesabi East			
Minnesota School Boards Association	2,467	15.41%	380
Range Association of Municipalities & Schools	378	50.00%	189
Total	2,845	N/A	569
ISD # 2752 - Fairmont Area Schools			
Minnesota School Boards Association	3,296	15.41%	508
ISD # 2753 - Long Prairie-Grey Eagle			
Minnesota Rural Education Association	2,400	2.60%	62
Minnesota School Boards Association	2,617	15.41%	403
Total	5,017	N/A	465
ISD # 2754 - Cedar Mountain	1 501	2 (00)	4.0
Minnesota Rural Education Association	1,521	2.60%	40
Minnesota School Boards Association	1,479	15.41%	228
Total	3,000	N/A	268

Table 4
Total Lobbying Expenditures Paid With Association Dues
Listed by Entity

Entity Association Name	Total Dues Paid	Proportion of Dues Used for Lobbying	Total Dues Used for Lobbying
ISD # 2758 - Redwood Falls Area			
Minnesota Rural Education Association	2,400	2.60%	62
Minnesota School Boards Association	2,716	15.41%	419
Total	5,116	N/A	481
ISD # 2759 - Eagle Valley			
Minnesota Rural Education Association	1,723	2.60%	45
Minnesota School Boards Association	1,512	15.41%	233
Total	3,235	N/A	278
ISD # 2805 - Zumbrota-Mazeppa			
Minnesota Rural Education Association	2,400	2.60%	62
Minnesota School Boards Association	2,468	15.41%	380
Total	4,868	N/A	442
ISD # 2835 - Janesville-Waldorf-Pemberton			
Minnesota Rural Education Association	1,917	2.60%	50
Minnesota School Boards Association	1,771	15.41%	273
Total	3,688	N/A	323
ISD # 2853 - Lac Qui Parle Valley			
Minnesota Rural Education Association	2,400	2.60%	62
Minnesota School Boards Association	2,480	15.41%	382
Total	4,880	N/A	444
ISD # 2854 - Ada-Borup			
Minnesota Rural Education Association	1,679	2.60%	44
Minnesota School Boards Association	1,599	15.41%	246
Total	3,278	N/A	290
ISD # 2856 - Argyle-Stephen Central			
Minnesota Rural Education Association	1,596	2.60%	41
Minnesota School Boards Association	1,529	15.41%	236
Total	3,125	N/A	277
ISD # 2859 - Glencoe-Silver Lake			
Minnesota School Boards Association	3,039	15.41%	468
ISD # 2862 - Jackson County Central			
Minnesota Rural Education Association	2,400	2.60%	62
Minnesota School Boards Association	2,579	15.41%	397
Total	4,979	N/A	459
ISD # 2884 - Red Rock Central			
Minnesota Rural Education Association	1,754	2.60%	46
Minnesota School Boards Association	1,657	15.41%	255
Total	3,411	N/A	301
ISD # 2886 - Glenville-Emmons			
Minnesota Rural Education Association	1,652	2.60%	43

Table 4
Total Lobbying Expenditures Paid With Association Dues
Listed by Entity

Entity Association Name	Total Dues Paid	Proportion of Dues Used for Lobbying	Total Dues Used for Lobbying
ISD # 2887 - McLeod West			
Minnesota Rural Education Association	1,432	2.60%	37
Minnesota School Boards Association	1,624	15.41%	250
Total	3,056	N/A	287
ISD # 6034 - B.D.R.S.H.			
Minnesota Rural Education Association	2,350	2.60%	61
Minnesota School Boards Association	2,248	15.41%	346
Total	4,598	N/A	407
Itasca County			
Arrowhead Counties Association	2,400	74.79%	1,795
Association of Minnesota Counties	12,009	14.23%	1,709
Minnesota Counties Utility Coalition	5,832	100.00%	5,832
Minnesota Rural Counties Association	2,000	50.00%	1,000
Total	22,241	N/A	10,336
Itasca County SWCD			
Minnesota Association of Soil & Water Conservation Districts	1,975	2.90%	57
Jackson County			
Association of Minnesota Counties	5,494	14.23%	782
Jackson County SWCD			
Minnesota Association of Soil & Water Conservation Districts	1,685	2.90%	49
Jamestown Township			
Highway 14 Partnership	8	100.00%	8
Joe River Watershed District			
Minnesota Association of Watershed Districts	292	15.80%	46
Kanabec County			
Association of Minnesota Counties	5,180	14.23%	737
Kanabec County SWCD			
Minnesota Association of Soil & Water Conservation Districts	1,575	2.90%	46
Kanaranzi-Little Rock Watershed District			
Minnesota Association of Watershed Districts	1,196_	15.80%_	189
Kandiyohi County			
Association of Minnesota Counties	11,684	14.23%	1,663
Kandiyohi County SWCD			
Minnesota Association of Soil & Water Conservation Districts	1,975	2.90%	57
Kittson County			
Association of Minnesota Counties	3,692	14.23%	525
Minnesota Rural Counties Association	2,000	50.00%	1,000
Total	5,692	N/A	1,525
Kittson County SWCD		_	
Minnesota Association of Soil & Water Conservation Districts	1,575	2.90%	46

Table 4
Total Lobbying Expenditures Paid With Association Dues
Listed by Entity

Entity Association Name	Total Dues Paid	Proportion of Dues Used for Lobbying	Total Dues Used for Lobbying
Koochiching County			
Arrowhead Counties Association	2,400	74.79%	1,795
Association of Minnesota Counties	5,605	14.23%	798
Total	8,005	N/A	2,593
Koochiching County SWCD			
Minnesota Association of Soil & Water Conservation Districts	1,575	2.90%	46
Lac Qui Parle-Yellow Bank Watershed District			
Minnesota Association of Watershed Districts	1,948	15.80%	308
Lac Qui Parle County			
Association of Minnesota Counties	4,281	14.23%	609
Lac Qui Parle County SWCD			
Minnesota Association of Soil & Water Conservation Districts	1,575	2.90%	46
Lake County			
Arrowhead Counties Association	2,400	74.79%	1,795
Association of Minnesota Counties	4,617	14.23%	657
Minnesota Rural Counties Association	2,000	50.00%	1,000
Total	9,017	N/A	3,452
Lake County SWCD			
Minnesota Association of Soil & Water Conservation Districts	1,575	2.90%	46
Lake Minnetonka Conservation District			
League of Minnesota Cities	1,001	12.14%	122
Lake of the Woods County			
Association of Minnesota Counties	2,808	14.23%	400
Minnesota Rural Counties Association	2,000	50.00%	1,000
Total	4,808	N/A	1,400
Lake Pulaski Improvement District			
League of Minnesota Cities	1,001	12.14%	122
Le Sueur County	0.440	1.1.000/	1 100
Association of Minnesota Counties	8,419	14.23%	1,198
Le Sueur County SWCD	1.007	2 000/	5.5
Minnesota Association of Soil & Water Conservation Districts	1,887	2.90%	55
Lincoln County	2 (22	1.4.220/	716
Association of Minnesota Counties	3,623	14.23%	516
Lincoln County SWCD	1 575	2.000/	1.6
Minnesota Association of Soil & Water Conservation Districts	1,575	2.90%	46
Lower MN Watershed District Minnesota Association of Watershed Districts	2 000	15 900/	216
Minnesota Association of Watershed Districts  Lyon County		15.80%	316
Association of Minnesota Counties	8,367	14.23%	1,191

Table 4
Total Lobbying Expenditures Paid With Association Dues
Listed by Entity

Entity Association Name	Total Dues Paid	Proportion of Dues Used for Lobbying	Total Dues Used for Lobbying
I C A CWOD			
Lyon County SWCD  Minnesota Association of Soil & Water Conservation Districts	1 075	2 000/	57
Mahnomen County	1,975	2.90%	57
Association of Minnesota Counties	2,976	14.23%	423
Minnesota Rural Counties Association	2,000	50.00%	1,000
Total	4,976	$\frac{30.0070}{\text{N/A}}$	1,423
Mahnomen County SWCD			
Minnesota Association of Soil & Water Conservation Districts	1,575	2.90%	46
Marshall-Beltrami SWCD	=======================================		
Minnesota Association of Soil & Water Conservation Districts	1,575	2.90%	46
Marshall County			
Association of Minnesota Counties	4,786	14.23%	681
Marshall County SWCD			
Minnesota Association of Soil & Water Conservation Districts	1,575	2.90%	46
Martin County			
Minnesota Counties Utility Coalition	468	100.00%	468
Association of Minnesota Counties	8,182	14.23%	1,164
Total	8,650	N/A	1,632
Martin County SWCD			
Minnesota Association of Soil & Water Conservation Districts	1,975	2.90%	57
McDavitt Township			
Range Association of Municipalities & Schools	205	50.00%	103
McLeod County			
Association of Minnesota Counties	10,187	14.23%	1,450
Minnesota Rural Counties Association	2,000	50.00%	1,000
Total	12,187	N/A	2,450
McLeod County SWCD			
Minnesota Association of Soil & Water Conservation Districts	1,975	2.90%	57_
Meeker County			
Association of Minnesota Counties	7,565	14.23%	1,076
Meeker County SWCD			
Minnesota Association of Soil & Water Conservation Districts	1,671	2.90%	48_
Metropolitan Radio Board			
League of Minnesota Cities	1,001	12.14%	122
Metropolitan Mosquito Control District			
League of Minnesota Cities	1,001	12.14%	122
Middle River-Snake River Watershed District			
Minnesota Association of Watershed Districts	1,964	15.80%	310
Mille Lacs County			
Association of Minnesota Counties	7,069	14.23%	1,006

Table 4
Total Lobbying Expenditures Paid With Association Dues
Listed by Entity

Mille Lacs County SWCD         Minnesota Association of Soil & Water Conservation Districts         1,575         2.90%         46           Minnehaha Creek Watershed District         2,000         15.80%         316           Moose Lake-Windemer Sanitary Sewer District         1,001         12.14%         122           Morrison County         4         1,001         12.14%         122           Morrison County         4         2,331         14.23%         1,314           Minnesota Rural Counties Association of Minnesota Counties         9,231         14.23%         1,300           Morrison County SWCD         11,231         N/A         2,314           Morrison County SWCD         4         1,528           Mower County         4         2.90%         5           Mower County SWCD         4         1,528         2.90%         5           Mover County SWCD         4         1,528         2.90%         5           Murray County         4         2,521         14.23%         1,528           Murray County SWCD         4         1,575         2.90%         5           Minnesota Association of Soil & Water Conservation Districts         1,575         2.90%         4           New Sandia Township         8	Entity Association Nam	ne	Total Dues Paid	Proportion of Dues Used for Lobbying	Total Dues Used for Lobbying
Minnesota Association of Soil & Water Conservation Districts         1,575         2,90%         46           Minnesota Association of Watershed Districts         2,000         15.80%         316           Moose Lake-Windemer Sanitary Sewer District         1,001         12.14%         122           Morrison County         4         1,001         12.14%         123           Morrison County         4         2,331         14.23%         1,314           Minnesota Rural Counties Association         2,000         50.00%         1,000           Total         1,231         N/A         2,314           Morrison County SWCD         1,856         2,90%         5           Mower County         Association of Soil & Water Conservation Districts         1,875         2,90%         5           Mower County SWCD         10,740         14.23%         1,528           Mover County SWCD         10,740         14.23%         1,528           Mover County SWCD         4,751         14.23%         676           Murray County SWCD         4,751         14.23%         676           Murray County SWCD         4,751         1,575         2.90%         46           Nashwate Township         2         1,21         3	Man I C / Carlon				
Minnehaba Creek Watershed District         2,000         15,80%         316           Mose Lake-Windemer Sanitary Sewer District         2,001         12,80%         326           Mose Lake-Windemer Sanitary Sewer District         1,001         12,14%         122           Morrison County         3         1,314         <	•		1.575	2 000/	4.6
Minnesota Association of Watershed Districts         2,000         15.80%         316           Moose Lake-Windemer Sanitary Sever District         1,001         12.14%         12.24%           Morrison County         3         1,001         12.14%         12.24%           Morrison County         3         1,423%         1,314           Association of Minnesota Counties Association         2,000         50.00%         1,001           Total         11,231         N/A         2,314           Morrison County SWCD         Minnesota Association of Soil & Water Conservation Districts         1,856         2,90%         54           Mower County         Association of Minnesota Counties         10,740         14.23%         1,528           Mower County SWCD         1,975         2,90%         57           Murray County         4,751         14.23%         66           Murray County         4         1,975         2,90%         46           New Faculty         Association of Soil & Water Conservation Districts         1,575         2,90%         46           New Scandia Township         2         2,511         12.14%         305           League of Minnesota Cities         2,511         12.14%         305			1,5/5	2.90%	46
Mose Lake-Windemer Sanitary Sewer District         1,001         12.14%         12.24           Morrison County         Association of Minnesota Counties         9,231         14.23%         1,314           Association of Minnesota Rural Counties Association         2,000         50.00%         1,000           Total         1,21         N/A         2,314           Morrison County SWCD         3,856         2,90%         54           Mower County         4,23%         1,528         2,90%         54           Mower County         Minnesota Association of Soil & Water Conservation Districts         1,975         2,90%         57           Mower County SWCD         Minnesota Association of Soil & Water Conservation Districts         1,975         2,90%         57           Murray County         4,751         14.23%         676           Murray County SWCD         1,575         2,90%         46           Murray County SWCD         1,575         2,90%         46           Sashwauk Township         2         1,214%         30           League of Minnesota Cities         2,511         1,214%         30           Nicollet County         4         30         4         30         4           Minghysid Partnership			2 000	15 000/	216
League of Minnesota Cities			2,000	15.80%	316
Morrison County         Association of Minnesota Counties         9,231         14,23%         1,010           Total         2,000         50,00%         1,000           Total         11,231         N/A         2,314           Morrison County SWCD         Minnesota Association of Soil & Water Conservation Districts         1,856         2,90%         54           Mower County         Association of Minnesota Counties         10,740         14,23%         1,528           Mower County SWCD         Minnesota Association of Soil & Water Conservation Districts         1,975         2,90%         57           Murray County         Association of Minnesota Counties         4,751         14,23%         676           Murray County SWCD         4,751         14,23%         676           Murray County SWCD         5         2,90%         46           Neshwauk Township         5         2,90%         46           League of Minnesota Cities         2,511         12,14%         30           Neck Scandia Township         80         100,00%         80           League of Minnesota Cities         2,511         12,14%         30           Nicollet County         80         10,00%         80           Association of Minnesota Counties<		· · · · · · · · · · · · · · · · · · ·	1 001	12 140/	122
Association of Minnesota Counties         9,231         14.23%         1,314           Minnesota Rural Counties Association         2,000         50.00%         1,000           Total         11,231         N/A         2,314           Morrison County SWCD         11,231         N/A         2,314           Minnesota Association of Soil & Water Conservation Districts         1,856         2.90%         54           Mower County         10,740         14.23%         1,528           Mower County SWCD         1,975         2.90%         57           Murray County         4,751         14.23%         676           Murray County SWCD         4,751         14.23%         676           Murray County SWCD         5         2.90%         4           Minnesota Association of Soil & Water Conservation Districts         1,575         2.90%         4           New Seandia Township         2         2,511         12.14%         30           League of Minnesota Cities         2,511         12.14%         30           Nicollet County         80         100.00%         80           Association of Minnesota Counties         9,348         14.23%         1,31           Nicollett County SWCD         3	C	sota Cities	1,001	12.14%	122
Minnesota Rural Counties Association         2,000         50.00%         1,001           Total         11,231         N/A         2,314           Morrison County SWCD         1,856         2.90%         54           Mower County         10,740         14.23%         1,528           Mower County SWCD         10,740         14.23%         1,528           Morray County SWCD         1,975         2.90%         57           Murray County         4,751         14.23%         676           Murray County SWCD         4,751         14.23%         676           Murray County SWCD         1,575         2.90%         46           Nashwauk Township         625         12.14%         305           League of Minnesota Cities         2,511         12.14%         305           New Scandia Township         80         10.00%         80           League of Minnesota Cities         9,348         14.23%         1,330           Nicollet County         80         10.00%         80           Association of Minnesota Counties         9,348         14.23%         1,330           Total         9,428         1,40         1,40           Nime Mile Creek Watershed District         <	•		0.221	14.220/	1 21 4
Total					-
Morrison County SWCD         Minnesota Association of Soil & Water Conservation Districts         1,856         2.90%         54           Mower County         Association of Minnesota Counties         10,740         14.23%         1,528           Mower County SWCD         Minnesota Association of Soil & Water Conservation Districts         1,975         2.90%         57           Murray County         Association of Minnesota Counties         4,751         14.23%         676           Murray County SWCD         Minnesota Association of Soil & Water Conservation Districts         1,575         2.90%         46           Nashwauk Township         2         2,511         12.14%         76           League of Minnesota Cities         2,511         12.14%         305           Nicollet County         80         100.00%         80           Association of Minnesota Counties         9,348         14.23%         1,330           Total         9,428         N/A         1,410           Nicollett County SWCD         80         100.00%         80           Minnesota Association of Soil & Water Conservation Districts         1,975         2.90%         57           Nine Mile Creek Watershed District         1,975         2.90%         57           Nine Mile Creek Watershed		Counties Association			
Minnesota Association of Soil & Water Conservation Districts         1,856         2.90%         54           Mower County         Association of Minnesota Counties         10,740         14.23%         1,528           Mower County SWCD         Minnesota Association of Soil & Water Conservation Districts         1,975         2.90%         57           Murray County         Association of Minnesota Counties         4,751         14.23%         676           Murray County SWCD         Minnesota Association of Soil & Water Conservation Districts         1,575         2.90%         4           Nashwauk Township         Eague of Minnesota Cities         625         12.14%         76           New Scandia Township         2,511         12.14%         305           League of Minnesota Cities         2,511         12.14%         305           Nicollet County         Minnesota Cities         4,33         1,24         305           Nicollet County         Minnesota Cities         9,348         14.23%         1,330           Total         9,428         N/A         1,410           Nicollet County SWCD         Minnesota Association of Soil & Water Conservation Districts         1,975         2.90%         57           Nine Mile Creek Watershed District         2,000         15.80%			11,231	N/A	2,314
Mower County         Association of Minnesota Counties         10,740         14.23%         1,528           Mower County SWCD         Minnesota Association of Soil & Water Conservation Districts         1,975         2.90%         57           Murray County         Association of Minnesota Counties         4,751         14.23%         676           Murray County SWCD         Minnesota Association of Soil & Water Conservation Districts         1,575         2.90%         46           Nashwauk Township         2         1,214%         76           League of Minnesota Cities         625         12.14%         305           New Scandia Township         2         1,214%         305           League of Minnesota Cities         80         100.00%         80           Association of Minnesota Cities         9,348         14.23%         1,330           Total         9,428         N/A         1,410           Nicollett County SWCD         Minnesota Association of Soil & Water Conservation Districts         1,975         2,90%         57           Nine Mile Creek Watershed District         2,000         15.80%         316           Nobles County         4         1,076         4           Nobles County         2,000         15.80%         1,076	•		4.076	• • • • • •	
Association of Minnesota Counties         10,740         14,23%         1,528           Mower County SWCD         Minnesota Association of Soil & Water Conservation Districts         1,975         2,90%         57           Murray County         Association of Minnesota Counties         4,751         14,23%         676           Murray County SWCD         Minnesota Association of Soil & Water Conservation Districts         1,575         2,90%         46           Nashwauk Township         2         12,14%         76           League of Minnesota Cities         625         12,14%         305           New Scandia Township         80         100,00%         80           League of Minnesota Cities         2,511         12,14%         305           Nicollet County         80         100,00%         80           Association of Minnesota Counties         9,348         14,23%         1,330           Total         9,428         N/A         1,410           Nicollett County SWCD         Minnesota Association of Soil & Water Conservation Districts         1,975         2,90%         57           Nobles County         Association of Minnesota Counties         2,000         15,80%         316           Nobles County         Minnesota Association of Soil & Water Conservatio		ation of Soil & Water Conservation Districts	1,856	<u>2.90%</u>	54
Mower County SWCD         Minnesota Association of Soil & Water Conservation Districts         1,975         2.90%         57           Murray County         Association of Minnesota Counties         4,751         14.23%         676           Murray County SWCD         Minnesota Association of Soil & Water Conservation Districts         1,575         2.90%         46           Nashwauk Township         Eague of Minnesota Cities         625         12.14%         76           New Scandia Township         2,511         12.14%         305           League of Minnesota Cities         2,511         12.14%         305           Nicollet County         80         100.00%         80           Association of Minnesota Counties         9,348         14.23%         1,330           Total         9,428         N/A         1,410           Nicollett County SWCD         Minnesota Association of Soil & Water Conservation Districts         1,975         2,90%         57           Nine Mile Creek Watershed District         2,000         15.80%         316           Nobles County         Association of Minnesota Counties         7,562         14.23%         1,076           Nobles County SWCD         Minnesota Association of Soil & Water Conservation Districts         1,942         2,90%         5	· ·				
Minnesota Association of Soil & Water Conservation Districts         1,975         2.90%         57           Murray County         Association of Minnesota Counties         4,751         14.23%         676           Murray County SWCD         Minnesota Association of Soil & Water Conservation Districts         1,575         2.90%         46           Nashwauk Township         League of Minnesota Cities         625         12.14%         76           New Scandia Township         League of Minnesota Cities         2,511         12.14%         305           Nicollet County         80         100.00%         80           Association of Minnesota Counties         9,348         14.23%         1,330           Total         9,428         N/A         1,410           Nicollett County SWCD         305         57           Minnesota Association of Soil & Water Conservation Districts         1,975         2.90%         57           Nome Mile Creek Watershed District         2,000         15.80%         316           Nobles County         Association of Minnesota Counties         7,562         14.23%         1,076           Nobles County SWCD         305         1,000         50         50           Minnesota Rural Counties Association of Soil & Water Conservation Districts		innesota Counties	10,740	14.23%	1,528
Murray County         4,751         14.23%         676           Murray County SWCD         4,751         14.23%         676           Murray County SWCD         4         755         2.90%         46           Nashwauk Township         625         12.14%         76           League of Minnesota Cities         2,511         12.14%         305           New Scandia Township         80         100.00%         80           League of Minnesota Cities         9,311         12.14%         305           Nicollet County         80         100.00%         80           Association of Minnesota Counties         9,348         14.23%         1,330           Total         9,428         N/A         1,410           Minnesota Association of Soil & Water Conservation Districts         1,975         2,90%         57           Nine Mile Creek Watershed District         1,975         2,90%         57           Nobles County         Association of Watershed Districts         2,000         15.80%         316           Nobles County SWCD         Minnesota Association of Soil & Water Conservation Districts         1,942         2,90%         56           Norman County         Minnesota Rural Counties Association         2,000 <t< td=""><td></td><td></td><td></td><td></td><td></td></t<>					
Association of Minnesota Counties         4,751         14.23%         676           Murray County SWCD         Minnesota Association of Soil & Water Conservation Districts         1,575         2.90%         46           Nashwauk Township         Eague of Minnesota Cities         625         12.14%         76           New Scandia Township         2,511         12.14%         305           League of Minnesota Cities         2,511         12.14%         305           Nicollet County         Minghay 14 Partnership         80         100.00%         80           Association of Minnesota Counties         9,348         14.23%         1,330           Total         9,428         N/A         1,410           Nicollett County SWCD         305         57           Minnesota Association of Soil & Water Conservation Districts         1,975         2,90%         57           Nobles County         Minnesota Association of Watershed Districts         2,000         15.80%         316           Nobles County SWCD         Minnesota Association of Soil & Water Conservation Districts         1,942         2,90%         56           Norman County         Minnesota Rural Counties Association         2,000         50.00%         1,000           Association of Minnesota Counties		ation of Soil & Water Conservation Districts	1,975	2.90%	57
Murray County SWCD         Association of Soil & Water Conservation Districts         1,575         2.90%         46           Nashwauk Township         League of Minnesota Cities         625         12.14%         76           New Scandia Township         League of Minnesota Cities         2,511         12.14%         305           Nicollet County         Wighway 14 Partnership         80         100.00%         80           Association of Minnesota Counties         9,348         14.23%         1,330           Total         9,428         N/A         1,410           Nicollett County SWCD         305         305           Minnesota Association of Soil & Water Conservation Districts         1,975         2,90%         57           Nine Mile Creek Watershed District         2,000         15.80%         316           Nobles County         Minnesota Association of Watershed Districts         7,562         14.23%         1,076           Nobles County SWCD         Minnesota Association of Soil & Water Conservation Districts         1,942         2.90%         56           Norman County         Minnesota Rural Counties Association         2,000         50.00%         1,000           Association of Minnesota Counties         4,11	· ·				
Minnesota Association of Soil & Water Conservation Districts         1,575         2.90%         46           Nashwauk Township         League of Minnesota Cities         625         12.14%         76           New Scandia Township         League of Minnesota Cities         2,511         12.14%         305           Nicollet County         Mighway 14 Partnership         80         100.00%         80           Association of Minnesota Counties         9,348         14.23%         1,330           Total         9,428         N/A         1,410           Nicollett County SWCD         Minnesota Association of Soil & Water Conservation Districts         1,975         2.90%         57           Nine Mile Creek Watershed District         Association of Watershed Districts         2,000         15.80%         316           Nobles County         Association of Minnesota Counties         7,562         14.23%         1,076           Noman County         Minnesota Association of Soil & Water Conservation Districts         1,942         2.90%         56           Norman County         Minnesota Rural Counties Association         2,000         50.00%         1,000           Association of Minnesota Counties         4,110         14.23%         <		innesota Counties	4,751	14.23%	676
Nashwauk Township           League of Minnesota Cities         625         12.14%         76           New Scandia Township         Teague of Minnesota Cities         2,511         12.14%         305           Nicollet County         Teague of Minnesota Cities         2,511         12.14%         305           Nicollet County         Wighter Partnership         80         100.00%         80           Association of Minnesota Counties         9,348         14.23%         1,330           Total         9,428         N/A         1,410           Nicollett County SWCD         Minnesota Association of Soil & Water Conservation Districts         1,975         2.90%         57           Nine Mile Creek Watershed District         2,000         15.80%         316           Nobles County         Association of Minnesota Counties         7,562         14.23%         1,076           Nobles County SWCD         Minnesota Association of Soil & Water Conservation Districts         1,942         2.90%         56           Norman County         Minnesota Counties Association of Minnesota Countie	· ·				
League of Minnesota Cities         625         12.14%         76           New Scandia Township         League of Minnesota Cities         2,511         12.14%         305           Nicollet County         Wight Partnership         80         100.00%         80           Association of Minnesota Counties         9,348         14.23%         1,330           Total         9,428         N/A         1,410           Nicollett County SWCD         4         1,975         2.90%         57           Nine Mile Creek Watershed District         1,975         2.90%         57           Nobles County         Association of Watershed Districts         2,000         15.80%         316           Nobles County         5         1,975         14.23%         1,076           Nobles County         5         1,942         2,90%         56           Norman County         Minnesota Association of Soil & Water Conservation Districts         1,942         2,90%         56           Norman County         Minnesota Rural Counties Association         2,000         50.00%         1,000           Association of Minnesota Counties         4,110         14.23%         585		iation of Soil & Water Conservation Districts	1,575	2.90%	46
New Scandia Township         2,511         12.14%         305           Nicollet County         100.00%         80           Highway 14 Partnership         80         100.00%         80           Association of Minnesota Counties         9,348         14.23%         1,330           Total         9,428         N/A         1,410           Nicollett County SWCD         305         1,975         2.90%         57           Nine Mile Creek Watershed District         1,975         2.90%         57           Nine Mile Creek Watershed Districts         2,000         15.80%         316           Nobles County         Association of Minnesota Counties         7,562         14.23%         1,076           Nobles County SWCD         Minnesota Association of Soil & Water Conservation Districts         1,942         2.90%         56           Norman County         Minnesota Rural Counties Association         2,000         50.00%         1,000           Association of Minnesota Counties         4,110         14.23%         585	-				
League of Minnesota Cities         2,511         12.14%         305           Nicollet County         Highway 14 Partnership         80         100.00%         80           Association of Minnesota Counties         9,348         14.23%         1,330           Total         9,428         N/A         1,410           Nicollett County SWCD           Minnesota Association of Soil & Water Conservation Districts         1,975         2.90%         57           Nine Mile Creek Watershed District         2,000         15.80%         316           Nobles County         Association of Minnesota Counties         7,562         14.23%         1,076           Nobles County SWCD         T,942         2.90%         56           Norman County         Minnesota Association of Soil & Water Conservation Districts         1,942         2.90%         56           Norman County         Minnesota Rural Counties Association         2,000         50.00%         1,000           Association of Minnesota Counties         4,110         14.23%         585	<u>c</u>	sota Cities	625	12.14%	76
Nicollet County         80         100.00%         80           Association of Minnesota Counties         9,348         14.23%         1,330           Total         9,428         N/A         1,410           Nicollett County SWCD           Minnesota Association of Soil & Water Conservation Districts         1,975         2.90%         57           Nine Mile Creek Watershed District         2,000         15.80%         316           Nobles County         316         316         316           Nobles County SWCD         7,562         14.23%         1,076           Norman County         1,942         2.90%         56           Norman County         2,000         50.00%         1,000           Association of Minnesota Counties Association         2,000         50.00%         1,000           Association of Minnesota Counties         4,110         14.23%         585	_				
Highway 14 Partnership         80         100.00%         80           Association of Minnesota Counties         9,348         14.23%         1,330           Total         9,428         N/A         1,410           Nicollett County SWCD           Minnesota Association of Soil & Water Conservation Districts         1,975         2.90%         57           Nine Mile Creek Watershed District           Minnesota Association of Watershed Districts         2,000         15.80%         316           Nobles County         Association of Minnesota Counties         7,562         14.23%         1,076           Norman County         Minnesota Association of Soil & Water Conservation Districts         1,942         2.90%         56           Norman County         Minnesota Rural Counties Association         2,000         50.00%         1,000           Association of Minnesota Counties         4,110         14.23%         585	League of Minnes	sota Cities	2,511	12.14%	305
Association of Minnesota Counties         9,348         14.23%         1,330           Total         9,428         N/A         1,410           Nicollett County SWCD           Minnesota Association of Soil & Water Conservation Districts         1,975         2.90%         57           Nine Mile Creek Watershed District         2,000         15.80%         316           Nobles County         Association of Minnesota Counties         7,562         14.23%         1,076           Nobles County SWCD         Minnesota Association of Soil & Water Conservation Districts         1,942         2.90%         56           Norman County         Minnesota Rural Counties Association         2,000         50.00%         1,000           Association of Minnesota Counties         4,110         14.23%         585	· ·				
Total 9,428 N/A 1,410  Nicollett County SWCD  Minnesota Association of Soil & Water Conservation Districts 1,975 2.90% 57  Nine Mile Creek Watershed District  Minnesota Association of Watershed Districts 2,000 15.80% 316  Nobles County  Association of Minnesota Counties 7,562 14.23% 1,076  Nobles County SWCD  Minnesota Association of Soil & Water Conservation Districts 1,942 2.90% 56  Norman County  Minnesota Rural Counties Association 2,000 50.00% 1,000  Association of Minnesota Counties 4,110 14.23% 585		*	80	100.00%	80
Nicollett County SWCD  Minnesota Association of Soil & Water Conservation Districts  Nine Mile Creek Watershed District  Minnesota Association of Watershed Districts  Nobles County  Association of Minnesota Counties  Nobles County SWCD  Minnesota Association of Soil & Water Conservation Districts  Norman County  Minnesota Rural Counties Association  Association of Minnesota Counties  Norman County  Minnesota Rural Counties Association  Association of Minnesota Counties  4,110  14.23%  585	Association of Ma	innesota Counties	9,348	14.23%	1,330
Minnesota Association of Soil & Water Conservation Districts  Nine Mile Creek Watershed District  Minnesota Association of Watershed Districts  Association of Minnesota Counties  Association of Minnesota Counties  Nobles County SWCD  Minnesota Association of Soil & Water Conservation Districts  Norman County  Minnesota Rural Counties Association  Association of Minnesota Counties  Association of Minnesota Counties  Minnesota Rural Counties Association  Association of Minnesota Counties  4,110  14.23%  57  2.90%  57  2.90%  58  585	Total		9,428	N/A	1,410
Nine Mile Creek Watershed District  Minnesota Association of Watershed Districts  Association of Minnesota Counties  Association of Minnesota Counties  Nobles County SWCD  Minnesota Association of Soil & Water Conservation Districts  Norman County  Minnesota Rural Counties Association  Association of Minnesota Counties  4,110  14.23%  316  316  316  317  317  318  318  319  319  319  319  310  310  310  310	Nicollett County SWCD				
Minnesota Association of Watershed Districts  Nobles County  Association of Minnesota Counties  Nobles County SWCD  Minnesota Association of Soil & Water Conservation Districts  Minnesota Rural Counties Association  Association of Minnesota Counties  Minnesota Rural Counties Association  Association of Minnesota Counties  4,110  14.23%  316  1,076  1	Minnesota Associ	iation of Soil & Water Conservation Districts	1,975	2.90%	57
Association of Minnesota Counties 7,562 14.23% 1,076  Nobles County SWCD  Minnesota Association of Soil & Water Conservation Districts 1,942 2.90% 56  Norman County  Minnesota Rural Counties Association 2,000 50.00% 1,000 Association of Minnesota Counties 4,110 14.23% 585	Nine Mile Creek Watersh	ned District			
Association of Minnesota Counties 7,562 14.23% 1,076  Nobles County SWCD  Minnesota Association of Soil & Water Conservation Districts 1,942 2.90% 56  Norman County  Minnesota Rural Counties Association 2,000 50.00% 1,000  Association of Minnesota Counties 4,110 14.23% 585	Minnesota Associ	iation of Watershed Districts	2,000	15.80%	316
Nobles County SWCD  Minnesota Association of Soil & Water Conservation Districts  Norman County  Minnesota Rural Counties Association  Association of Minnesota Counties  4,110  14.23%  585	<b>Nobles County</b>				
Minnesota Association of Soil & Water Conservation Districts  Norman County  Minnesota Rural Counties Association Association of Minnesota Counties  2,000 50.00% 1,000 4,110 14.23% 585	Association of Ma	innesota Counties	7,562	14.23%	1,076
Norman County2,00050.00%1,000Association of Minnesota Counties4,11014.23%585	<b>Nobles County SWCD</b>				
Minnesota Rural Counties Association2,00050.00%1,000Association of Minnesota Counties4,11014.23%585	Minnesota Associ	ation of Soil & Water Conservation Districts	1,942	2.90%	56
Association of Minnesota Counties 4,110 14.23% 585	Norman County		<del></del>		
	Minnesota Rural	Counties Association	2,000	50.00%	1,000
	Association of Ma	innesota Counties	4,110	14.23%	585
	Total		6,110	N/A	1,585

Table 4
Total Lobbying Expenditures Paid With Association Dues
Listed by Entity

Entity Association Name	Total Dues Paid	Proportion of Dues Used for Lobbying	Total Dues Used for Lobbying
N G A GWGD			
Norman County SWCD	1.575	2 000/	4.6
Minnesota Association of Soil & Water Conservation Districts	1,575	2.90%	46
North Fork Crow River Watershed District	1 001	12 140/	122
League of Minnesota Cities  Minnesota Association of Watershed Districts	1,001	12.14%	122
Total	1,142	15.80%	180
	2,143	N/A	302
Okabena-Ocheda Watershed District	1 204	15 000/	220
Minnesota Association of Watershed Districts	1,394	15.80%	220
Olmstead County	20.692	40.000/	12 272
Metropolitan Inter-County Association	30,682	40.00%	12,273
Association of Minnesota Counties	20,103	14.23%	2,861
Total	50,785	N/A	15,134
Olmstead County SWCD	1 075	2.000/	57
Minnesota Association of Soil & Water Conservation Districts	1,975	2.90%	57
Otter Tail County Minnesote Counties Heilitz Coelities	(12	100.000/	(12
Minnesota Counties Utility Coalition Minnesota Rural Counties Association	612	100.00%	612
	2,000	50.00%	1,000
Association of Minnesota Counties	13,941	14.23%	1,984
Total	16,553	N/A	3,596
Otter Tail East SWCD	1 075	2.000/	57
Minnesota Association of Soil & Water Conservation Districts Otter Tail West SWCD	1,975	2.90%	57
	1 075	2.000/	57
Minnesota Association of Soil & Water Conservation Districts  Pelican River Watershed District	1,975	2.90%	57
	1 001	12 140/	122
League of Minnesota Cities  Minnesota Association of Watershad Districts	1,001	12.14%	
Minnesota Association of Watershed Districts Total	1,962	15.80%	<u>310</u> 432
	2,963	N/A	432
Pennington County Minnesota Bural Counties Association	2 000	50.000/	1 000
Minnesota Rural Counties Association Association of Minnesota Counties	2,000 4,852	50.00% 14.23%	1,000 690
Total	6,852	$\frac{14.23\%}{\text{N/A}}$	1,690
Pennington County SWCD	0,832		1,090
Minnesota Association of Soil & Water Conservation Districts	1 575	2.90%	16
Pine County	1,575	2.90/0	46
Arrowhead Counties Association	1 000	74.79%	1 421
Association of Minnesota Counties	1,900	14.79%	1,421
Association of ivininesota Counties	$\frac{7,817}{9,717}$	$\frac{14.23\%}{\text{N/A}}$	$\frac{1,112}{2.533}$
Pine County SWCD		1N/A	2,533
Minnesota Association of Soil & Water Conservation Districts	1,758	2.90%	51

Table 4
Total Lobbying Expenditures Paid With Association Dues
Listed by Entity

Entity Association Name	Total Dues Paid	Proportion of Dues Used for Lobbying	Total Dues Used for Lobbying
Pipestone County			
Association of Minnesota Counties	4,310	14.23%	613
Pipestone County SWCD		11.2370	
Minnesota Association of Soil & Water Conservation Districts	1,575	2.90%	46
Plainview-Elgin SSD			
League of Minnesota Cities	1,001_	12.14%	122
Polk County			
Association of Minnesota Counties	9,866	14.23%	1,404
Minnesota Rural Counties Association	2,000	50.00%	1,000
Total	11,866	N/A	2,404
Polk East SWCD			
Minnesota Association of Soil & Water Conservation Districts  Polk West SWCD	1,640	2.90%	48_
Minnesota Association of Soil & Water Conservation Districts	1,640	2.90%	48
Pope County			
Association of Minnesota Counties	4,671	14.23%	665
Pope County SWCD			
Minnesota Association of Soil & Water Conservation Districts	1,575	2.90%	46
Prior Lake-Spring Lake Watershed District			
League of Minnesota Cities	1,001	12.14%	122
Minnesota Association of Watershed Districts	2,000	15.80%	316
Total	3,001	N/A	438
Ramsey-Washington Metro Watershed District			
League of Minnesota Cities	1,001	12.14%	122
Minnesota Association of Watershed Districts	2,000	15.80%	316
Total	3,001	N/A	438_
Ramsey County	40.426	1.4.220/	5 752
Association of Minnesota Counties	40,426	14.23%	5,753
Ramsey County SWCD Association of Metropolitan Soil and Water Conservation District	400	88.00%	352
Minnesota Association of Soil & Water Conservation Districts	1,975	2.90%	57
Total	2,375	$\frac{2.7070}{\text{N/A}}$	409
Red Lake County			
Minnesota Rural Counties Association	2,000	50.00%	1,000
Association of Minnesota Counties	2,660	14.23%	379
Total	4,660	N/A	1,379
Red Lake County SWCD			
Minnesota Association of Soil & Water Conservation Districts	1,575	2.90%	46
Red Lake Watershed District			
Minnesota Association of Watershed Districts	2,000	15.80%	316

Table 4
Total Lobbying Expenditures Paid With Association Dues
Listed by Entity

Entity Association Name	Total Dues Paid	Proportion of Dues Used for Lobbying	Total Dues Used for Lobbying
Redwood County			
Association of Minnesota Counties	6,947	14.23%	989
Redwood County SWCD		<u> </u>	
Minnesota Association of Soil & Water Conservation Districts	1,857	2.90%	54
Renville County			
Association of Minnesota Counties	7,277	14.23%	1,036
Renville County SWCD			
Minnesota Association of Soil & Water Conservation Districts	1,975	2.90%	57
Rice County			
Association of Minnesota Counties	13,595	14.23%	1,935
Metropolitan Inter-County Association	14,089	40.00%	5,636
Total	27,684	N/A	7,571
Rice Creek Watershed District			
League of Minnesota Cities	1,001	12.14%	122
Minnesota Association of Watershed Districts	2,000	15.80%	316
Total	3,001	N/A	438
Rice Lake Township			
League of Minnesota Cities	2,783	12.14%	338_
Rice County SWCD			
Minnesota Association of Soil & Water Conservation Districts	1,975	2.90%	57
Rich Prairie Water And Sewer District			
League of Minnesota Cities	1,001	12.14%	122_
Riley-Purgatory-Bluff Creek Watershed District			
Minnesota Association of Watershed Districts	2,000	15.80%	316
Rock County			
Association of Minnesota Counties	4,510	14.23%	642
Rock County SWCD			
Minnesota Association of Soil & Water Conservation Districts	1,575	2.90%	46_
Roseau County			
Association of Minnesota Counties	5,913	14.23%	841
Minnesota Rural Counties Association	2,000	50.00%	1,000
Total	7,913	N/A	1,841
Roseau River Watershed District			
Minnesota Association of Watershed Districts	1,085	15.80%	171
Roseau County SWCD		• • • • •	
Minnesota Association of Soil & Water Conservation Districts	1,575	2.90%	46
Sand Hill River Watershed District	2.5	4.5.000	
Minnesota Association of Watershed Districts	923	15.80%	146
Sauk Rapids HRA	4=0	100 000	4=0
Greater Minnesota TIF Group	470	100.00%	470

Table 4
Total Lobbying Expenditures Paid With Association Dues
Listed by Entity

Entity Association Name	Total Dues Paid	Proportion of Dues Used for Lobbying	Total Dues Used for Lobbying
Sauk River Watershed District			
League of Minnesota Cities	1,001	12.14%	122
Minnesota Association of Watershed Districts	2,000	15.80%	316
Total	3,001	N/A	438
Scott County			
Minnesota Counties Utility Coalition	36	100.00%	36
Association of Minnesota Counties	16,366	14.23%	2,329
Metropolitan Inter-County Association	19,749	40.00%	7,900
Total	36,151	N/A	10,265
Scott County SWCD			10,203
Association of Metropolitan Soil and Water Conservation District	400	88.00%	352
Minnesota Association of Soil & Water Conservation Districts	1,975	2.90%	57
Total	2,375	$\frac{2.7070}{\text{N/A}}$	409
Sherburne County			
Minnesota Counties Utility Coalition	11,196	100.00%	11,196
Association of Minnesota Counties	14,377	14.23%	2,046
Metropolitan Inter-County Association	5,000	40.00%	2,000
Total	30,573	N/A	15,242
Sherburne County SWCD			
Minnesota Association of Soil & Water Conservation Districts	1,975	2.90%	57
Shorewood Park Sanitary District			
League of Minnesota Cities	1,001	12.14%	122
Sibley County			
Association of Minnesota Counties	6,100	14.23%	868
Sibley County SWCD			
Minnesota Association of Soil & Water Conservation Districts	1,575	2.90%	46
South Two River Watershed District		2.7070	
Minnesota Association of Watershed Districts	650	15.80%	103
South Washington County Watershed District		13.0070	
League of Minnesota Cities	1,001	12.14%	122
Minnesota Association of Watershed Districts	2,000	15.80%	316
Total	3,001	N/A	438
Stearns County			
Association of Minnesota Counties	21,272	14.23%	3,027
Metropolitan Inter-County Association	34,378	40.00%	13,751
Total	55,650	N/A	16,778
Stearns County SWCD			
Minnesota Association of Soil & Water Conservation Districts	1,975	2.90%	57
Steele County			
Association of Minnesota Counties	9,882	14.23%	1,406

Table 4
Total Lobbying Expenditures Paid With Association Dues
Listed by Entity

Entity Association Name	Total Dues Paid	Proportion of Dues Used for Lobbying	Total Dues Used for Lobbying
Steele County SWCD	1.075	2.000/	<i></i>
Minnesota Association of Soil & Water Conservation Districts	1,975	2.90%	57
Stevens County Association of Minnesota Counties	4 492	14 220/	620
	4,482	14.23%	638
Stevens County SWCD  Minnesota Association of Soil & Water Conservation Districts	1 575	2.90%	46
	1,575	2.9070	
Stillwater Township  League of Minnesota Cities	1 720	12.14%	210
Stockton-Rollingstone-MN City Watershed District	1,729	12.14/0	
Minnesota Association of Watershed Districts	513	15.80%	81
St. Cloud HRA		13.80/0	
Greater Minnesota TIF Group	1,409	100.00%	1,409
St. Louis County	1,409	100.0070	
Arrowhead Counties Association	400	74.79%	299
Association of Minnesota Counties	27,722	14.23%	3,945
Metropolitan Inter-County Association	52,513	40.00%	21,005
Total	80,635	$\frac{-40.0070}{\text{N/A}}$	25,249
St. Louis North SWCD			
Minnesota Association of Soil & Water Conservation Districts	1,975	2.90%	57
St. Louis South SWCD			
Minnesota Association of Soil & Water Conservation Districts	1,975	2.90%	57
Swift County		2.5070	
Association of Minnesota Counties	4,688	14.23%	667
Swift County SWCD			
Minnesota Association of Soil & Water Conservation Districts	1,575	2.90%	46
Thirty Lakes Watershed District			
Minnesota Association of Watershed Districts	1,709	15.80%	270
Thomson Township			
League of Minnesota Cities	2,991	12.14%	363
Todd County			
Association of Minnesota Counties	7,548	14.23%	1,074
Todd County SWCD	<u> </u>		
Minnesota Association of Soil & Water Conservation Districts	1,575_	2.90%	46
Traverse County			
Association of Minnesota Counties	2,902	14.23%	413
Traverse County SWCD			
Minnesota Association of Soil & Water Conservation Districts	1,575	2.90%	46_
Turtle Creek Watershed District			
Minnesota Association of Watershed Districts	1,593	15.80%	252

Table 4
Total Lobbying Expenditures Paid With Association Dues
Listed by Entity

Entity Association Name	Total Dues Paid	Proportion of Dues Used for Lobbying	Total Dues Used for Lobbying
Two Rivers Watershed District	(00	1.7.000/	0.5
Minnesota Association of Watershed Districts	600	15.80%	95
Upper Mississippi Watershed District	1 001	12 140/	122
League of Minnesota Cities	1,001	12.14%	122
Upper MN River Watershed District	1.002	15.000/	171
Minnesota Association of Watershed Districts	1,083	15.80%	171_
Valley Branch Watershed District	552	15.000/	0.7
Minnesota Association of Watershed Districts	552	15.80%	87
Wabasha County	7.260	1.4.220/	1.047
Association of Minnesota Counties	7,360	14.23%	1,047
Wabasha County SWCD	1.606	2.000/	47
Minnesota Association of Soil & Water Conservation Districts	1,606	2.90%	47
Wadena County	4 771	1.4.220/	(70
Association of Minnesota Counties	4,771	14.23%	679
Minnesota Rural Counties Association	2,000	50.00%	1,000
Total	6,771	N/A	1,679
Wadena County SWCD	1 575	2.000/	16
Minnesota Association of Soil & Water Conservation Districts	1,575	2.90%	46
Warroad Watershed District	2 000	15 000/	216
Minnesota Association of Watershed Districts	2,000	15.80%	316
Waseca County	6.007	14 220/	006
Association of Minnesota Counties	6,997	14.23%	996
Highway 14 Partnership Total	80	100.00%	80
	7,077	N/A	1,076
Waseca County SWCD	1 (02	2.000/	40
Minnesota Association of Soil & Water Conservation Districts	1,683	2.90%	49
Washington County Minnesote Counties Hillity Coelition	2.024	100 000/	2.024
Minnesota Counties Utility Coalition Association of Minnesota Counties	3,924	100.00% 14.23%	3,924
Metropolitan Inter-County Association	27,702 38,356	40.00%	3,942 15,342
Total	69,982	$\frac{-40.0076}{\text{N/A}}$	23,208
Washington County SWCD	09,982		23,208
Association of Metropolitan Soil and Water Conservation District	400	88.00%	352
Minnesota Association of Soil & Water Conservation Districts	1,975	2.90%	57
Total	2,375	$\frac{2.9070}{\text{N/A}}$	409
Watonwan County			
Association of Minnesota Counties	4,947	14.23%	704
Watonwan County SWCD		<u> 17.23/0</u>	
Minnesota Association of Soil & Water Conservation Districts	1,575	2.90%	46

Table 4
Total Lobbying Expenditures Paid With Association Dues
Listed by Entity

Entity Association Name	Total Dues Paid	Proportion of Dues Used for Lobbying	Total Dues Used for Lobbying
Western Lake Superior SSD			
League of Minnesota Cities	1,001	12.14%	122
White Bear Lake Conservation District			
League of Minnesota Cities	1,001_	12.14%	122
White Bear Township			
League of Minnesota Cities	6,525	12.14%	792
White Township			
League of Minnesota Cities	1,183	12.14%	144
Range Association of Municipalities & Schools	262	50.00%	131
Total	1,445	N/A	275
Wild Rice Watershed District			
Minnesota Association of Watershed Districts	2,000	15.80%	316
Wilkin County			
Association of Minnesota Counties	4,332	14.23%	616
Wilkin County SWCD			
Minnesota Association of Soil & Water Conservation Districts	1,575	2.90%	46
Winona County			
Association of Minnesota Counties	12,848	14.23%	1,828
Metropolitan Inter-County Association	13,029	40.00%	5,212
Total	25,877	N/A	7,040
Winona County SWCD			
Minnesota Association of Soil & Water Conservation Districts	1,975	2.90%	57
Wright County			
Minnesota Counties Utility Coalition	5,940	100.00%	5,940
Association of Minnesota Counties	16,932	14.23%	2,409
Total	22,872	N/A	8,349
Wright County SWCD			
Minnesota Association of Soil & Water Conservation Districts	1,975	2.90%	57
Yellow Medicine County		4.4.0007	<b>=</b> 4.6
Association of Minnesota Counties	5,031	14.23%	716
Yellow Medicine River Watershed District	4 5 6	4.5.0007	2.70
Minnesota Association of Watershed Districts	1,765	15.80%	279
Yellow Medicine County SWCD	1.575	2 000/	4.6
Minnesota Association of Soil & Water Conservation Districts	1,575	2.90%	46
Total for All Entities	6,015,709	N/A	1,461,857

Table 5
Lobbying Expenditures by Associations of Local Governments

Association Name	Total Dues Paid	Total Association Revenues	Total Lobbying Expenses	Proportion of Dues Spent on Lobbying	Total Dues Spent on Lobbying
Arrowhead Counties Association	16,700	18,478	12,490	74.8%	12,490
Association of Metropolitan Municipalities	372,766	405,900	123,497	33.10%	123,497
Association of Minnesota Counties	869,200	2,483	123,689	14.2%	123,689
Association of Metropolitan Soil and Water Conservation District	2,800	2,800	2,456	88.00%	2,464
Coalition of Greater Minnesota Cities	127,812	127,812	127,812	100.0%	127,812
Coalition of Utility Cities	17,396	17,396	17,396	100.00%	17,396
Consortium for Legislation for Lake Superior Schools	30,836	30,836	30,836	100.0%	30,836
Greater Minnesota TIF Group	22,881	22,881	22,881	100.00%	22,881
Highway 14 Partnership	3,656	3,656	3,656	100.0%	3,656
League of Minnesota Cities	1,784,684	3,991,775	407,619	12.14%	216,599
Metropolitan Inter-County Association.	401,204	425,069	160,482	40.0%	160,482
Minnesota Association of Small Cities	85,739	123,101	85,739	100.00%	85,739
Minnesota Counties Utility Coalition	36,000	48,000	48,000	100.0%	36,000
Minnesota Rural Education Association	279,884	345,927	7,446	2.60%	7,263
Minnesota School Boards Association	942,564	2,145,184	325,002	15.4%	145,247
Minnesota Association of Soil and Water Conservation Districts	159,787	388,887	11,344	0.03%	4,637
Minnesota Association of Watershed Districts	63,189	104,429	16,489	15.8%	9,983
Minnesota Environmental Science and Economic Review Board	11,693	11,693	11,693	21.00%	2,455
Minnesota Rural Counties	44,000	44,000	22,000	50.0%	22,000
Municipal Legislative Commission	129,747	133,192	90,823	70.00%	90,823
North Metro 135W Corridor Coalition	65,000	297,089	15,100	5.1%	3,304
North Metro Mayors Association	260,272	289,306	38,000	14.60%	38,000
Range Association of Municipalities and Schools	15,510	125,510	7,750	50.0%	7,763
Schools for Equity in Education	216,363	229,932	124,804	57.69%	124,821
Suburban Transit Association	56,026	56,606	42,020	75.0%	42,020
Total	\$6,015,709	<u>\$9,391,942</u>	\$1,879,024	N/A	\$1,461,857

### **Scope and Methodology of Report**

This report on the lobbying expenditures of Minnesota counties, cities, school districts and metropolitan agencies is prepared in accordance with Minnesota Statutes §6.76 (1999). The statute requires that:

"(a)On or before January 31 of each year, all counties, cities, school districts, metropolitan agencies, regional railroad authorities, and the metropolitan council shall report to the state auditor, on forms prescribed by the auditor, their estimated expenditures paid for the previous calendar year to a lobbyist as defined in section 10A.01, subdivision 11, except payments to associations of local governments that are reported under paragraph (b), and to any staff person not registered as a lobbyist, over 25 percent of whose time is spent during the legislative session on legislative matters.

(b) Associations of local governments subject to this section shall report annually, on or before January 31, to the state auditor and the association's members the proportionate amount of each member's dues spent for lobbying purposes."

Many state policies, appropriation and tax laws established by the Minnesota Legislature and state administrative agencies have a direct impact on Minnesota's local governments. Therefore, it is appropriate that local governments work with the legislature and administrative agencies in the development of these laws and administrative processes. This report is not intended to question the appropriate role of local governments in the state's legislative and administrative processes. Instead, it is intended to inform Minnesota citizens and policy makers of the amount spent by their local governments to lobby the legislature.

The Office of the State Auditor has collected and published this data for lobbying expenditures made by local governments since 1989. This is the third year that associations whose membership includes local governments were required to report their lobbying expenditures to the OSA. Because of the inclusion of local government associations, the data presented in this report are not comparable with reports prior to the 1997 report. This report summarizes local government lobbying expenditures during calendar year 1999.

In January of 2000, a lobbying reporting form was mailed to all local governments required to report information on their lobbying activities in accordance with Minnesota Statutes §6.76. The OSA also mailed a separate reporting form to local government associations. The list of local government associations was developed by reviewing a list of all associations that were registered with the Campaign Finance and Public Disclosure Board (formerly known as the Ethical Practices Board). The lobbying expenditures are the amounts reported by local governments and local government associations. The Office of the State Auditor did not attempt to verify the accuracy of those amounts.

## Appendix A

Office of the State Auditor 1999 Local Government Lobbying Expenditure Disclosure Form

## OFFICE OF THE MINNESOTA STATE AUDITOR 1999 LOCAL GOVERNMENT LOBBYING EXPENDITURES REPORTING FORM

Name of Entity:		Person Completin	ng Form:		
Address:		(Please Pr	int or Type)		
City, Zip Code:		Phone Number	_		
	Frome Number: ( )  Fax Number: ( )				
		E-Mail:			
Pleas  Name of Contract Lobbyist (Firm 1	Address	ed by the Politica	Total Amount of 1999 Contract (Excluding Expense Reimbursements)	Total Amount of Expense Reimbursements Paid During 1999	
Please list all employees very series of Employees		Employee Lobb cent of their time (B) 1999 Cost of Employee's Benefits		lative session on legis  (D)  Expenses  Related to  Lobbying  in 1999	lative matters  Total Cost Of Employee's Lobbying Efforts ((A+B)*C)+D
I hereby certify to the best of my ki	nowledge the information	provided on this fo	rm is accurate and	complete.	
Name of the senior elected or appoi	inted official (please type	or print):			

### Appendix B

Office of the State Auditor 1999 Lobbying Cost Reporting Form for Associations of Local Governments

# Office of the State Auditor 1999 Lobbying Cost Reporting Form for Associations of Local Governments

Name of Association:					
Person Completing Form:			Phone Number: (_	)	
Address:			Fax Number: (_	)	
			E-Mail:		
City, Zip Code			_		
Total dues paid by all association members:			(Please round to the nearest dollar)		
Total revenues of association (including dues):			(Please round to the nearest dollar)		
Total amount association spent on lobbying:			(Please round to the nearest dollar)		
Proportion (percentage) of each	member's due	s spent on lobbyings	<u>%</u>		
Please list all association member (Please feel free to attach your own worksheet	· •		roportion of dues used for	lobbying:	
Member Name		Total Dues Paid (Please Round)	Proportion (Percentage) of Dues Spent on Lobbying	Actual Amount Spent on Lobbying (Please Round)	
(Continue on back of form if necessary)	)				
I hereby certify to the best of my knowled	edge the information	on provided on this form is	s accurate and complete.		
Signature of association president or oth	er head official:				
	Print Name				