State of Minnesota



Julie Blaha State Auditor

Brown-Nicollet Community Health Services St. Peter, Minnesota

Year Ended December 31, 2021

Description of the Office of the State Auditor

The mission of the Office of the State Auditor is to oversee local government finances for Minnesota taxpayers by helping to ensure financial integrity and accountability in local governmental financial activities.

Through financial, compliance, and special audits, the State Auditor oversees and ensures that local government funds are used for the purposes intended by law and that local governments hold themselves to the highest standards of financial accountability.

The State Auditor performs approximately 100 financial and compliance audits per year and has oversight responsibilities for over 3,300 local units of government throughout the state. The office currently maintains five divisions:

Audit Practice – conducts financial and legal compliance audits of local governments;

Government Information – collects and analyzes financial information for cities, towns, counties, and special districts;

Legal/Special Investigations – provides legal analysis and counsel to the Office and responds to outside inquiries about Minnesota local government law; as well as investigates allegations of misfeasance, malfeasance, and nonfeasance in local government;

Pension – monitors investment, financial, and actuarial reporting for Minnesota's local public pension funds; and

Tax Increment Financing – promotes compliance and accountability in local governments' use of tax increment financing through financial and compliance audits.

The State Auditor serves on the State Executive Council, State Board of Investment, Land Exchange Board, Public Employees Retirement Association Board, Minnesota Housing Finance Agency, and the Rural Finance Authority Board.

Office of the State Auditor 525 Park Street, Suite 500 Saint Paul, Minnesota 55103 (651) 296-2551 state.auditor@osa.state.mn.us www.osa.state.mn.us

This document can be made available in alternative formats upon request. Call 651-296-2551 [voice] or 1-800-627-3529 [relay service] for assistance; or visit the Office of the State Auditor's web site: www.osa.state.mn.us.

Brown-Nicollet Community Health Services St. Peter, Minnesota

Year Ended December 31, 2021



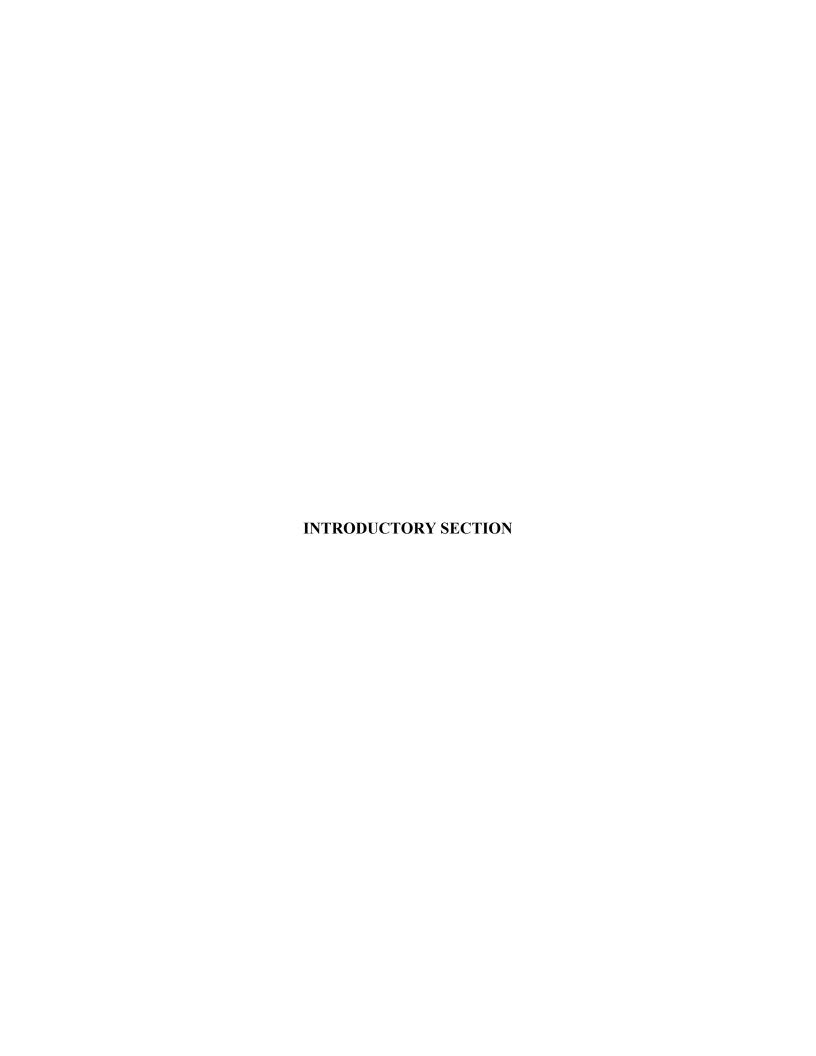
Audit Practice Division
Office of the State Auditor
State of Minnesota

TABLE OF CONTENTS

	<u>Exhibit</u>	Page
Introductory Castian		
Introductory Section Organization		1
Organization		1
Financial Section		
Independent Auditor's Report		2
Management's Discussion and Analysis		5
Basic Financial Statements		
Government-Wide Financial Statements		
Statement of Net Position	1	11
Statement of Activities	2	12
Fund Financial Statements		
General Fund		
Balance Sheet	3	13
Reconciliation of the General Fund Balance Sheet to the		
Statement of Net Position	4	14
Statement of Revenues, Expenditures, and Changes in Fund		
Balance	5	15
Reconciliation of the General Fund Statement of Revenues,	-	
Expenditures, and Changes in Fund Balance to the Statement		
of Activities	6	16
Budgetary Comparison Statement	7	17
Notes to the Financial Statements	,	18
Troops to the Timunolar Statements		10
Required Supplementary Information		
Schedule of Changes in Total OPEB Liability and Related Ratios –		
Other Postemployment Benefits	A-1	39
PERA General Employees Retirement Plan		
Schedule of Proportionate Share of Net Pension Liability	A-2	40
Schedule of Contributions	A-3	41
Notes to the Required Supplementary Information		42
1 11		
Supplementary Information		
Schedule		
Schedule of Expenditures of Federal Awards	B-1	48
Notes to the Schedule of Expenditures of Federal Awards		49

TABLE OF CONTENTS (Continued)


	Exhibit	Page
Management and Compliance Section Report on Internal Control Over Financial Reporting and on		
Compliance and Other Matters Based on an Audit of Financial Statements Performed in Accordance with <i>Government Auditing</i>		
Standards		50
Report on Compliance for Each Major Federal Program and Report on Internal Control Over Compliance Required by the Uniform		
Guidance		52
Schedule of Finding and Questioned Costs		55



ORGANIZATION 2021

Office	Name
Board Members	
Brown County Commissioners	
Vice-Chair	David Borchert
Member	Anton Berg
Clerk	Scott Windschitl
Member	Dean Simonsen
Member	Jeffrey Veerkamp
Nicollet County Commissioners	
Chair	Vacant*
Treasurer	Marie Dranttel
Member	Terry Morrow
Member	Jack Kolars
Member	John Luepke
Management Team	
Brown County Public Health Director	Karen Moritz
Nicollet County Health Promotion and	
Prevention Services Manager	Bree Allen
Brown-Nicollet Environmental Health Director	Jesse Harmon

^{*}Position was vacant at year-end due to the death of Commissioner Denny Kemp.



STATE OF MINNESOTA



Julie Blaha State Auditor Suite 500 525 Park Street Saint Paul, MN 55103

INDEPENDENT AUDITOR'S REPORT

Health Services Board Brown-Nicollet Community Health Services St. Peter, Minnesota

Report on the Audit of the Financial Statements

Opinions

We have audited the financial statements of the governmental activities and the General Fund of Brown-Nicollet Community Health Services as of and for the year ended December 31, 2021, and the related notes to the financial statements, which collectively comprise the Health Services' basic financial statements, as listed in the table of contents.

In our opinion, the accompanying financial statements referred to above present fairly, in all material respects, the respective financial position of the governmental activities and the General Fund of Brown-Nicollet Community Health Services, as of December 31, 2021, and the respective changes in financial position thereof and the budgetary comparison of the General Fund for the year then ended in accordance with accounting principles generally accepted in the United States of America.

Basis for Opinions

We conducted our audit in accordance with auditing standards generally accepted in the United States of America and the standards applicable to financial audits contained in *Government Auditing Standards*, issued by the Comptroller General of the United States. Our responsibilities under those standards are further described in the Auditor's Responsibilities for the Audit of the Financial Statements section of our report. We are required to be independent of the Health Services, and to meet our other ethical responsibilities, in accordance with the relevant ethical requirements relating to our audit. We believe that the audit evidence we have obtained is sufficient and appropriate to provide a basis for our audit opinions.

Responsibilities of Management for the Financial Statements

Management is responsible for the preparation and fair presentation of these financial statements in accordance with accounting principles generally accepted in the United States of America, and for the design, implementation, and maintenance of internal control relevant to the preparation and fair presentation of financial statements that are free from material misstatement, whether due to fraud or error.

In preparing the financial statements, management is required to evaluate whether there are conditions or events, considered in the aggregate, that raise substantial doubt about the Health Services' ability to continue as a going concern for twelve months beyond the financial statement date, including any currently known information that may raise substantial doubt shortly thereafter.

Auditor's Responsibilities for the Audit of the Financial Statements

Our objectives are to obtain reasonable assurance about whether the financial statements as a whole are free from material misstatement, whether due to fraud or error, and to issue an auditor's report that includes our opinions. Reasonable assurance is a high level of assurance but is not absolute assurance, and therefore, is not a guarantee that an audit conducted in accordance with auditing standards generally accepted in the United States of America and *Government Auditing Standards* will always detect a material misstatement when it exists. The risk of not detecting a material misstatement resulting from fraud is higher than for one resulting from error, as fraud may involve collusion, forgery, intentional omissions, misrepresentations, or the override of internal control. Misstatements are considered material if there is a substantial likelihood that, individually or in the aggregate, they would influence the judgment made by a reasonable user based on the financial statements.

In performing an audit in accordance with auditing standards generally accepted in the United States of America and *Government Auditing Standards*, we:

- exercise professional judgment and maintain professional skepticism throughout the audit;
- identify and assess the risks of material misstatement of the financial statements, whether due to fraud or error, and design and perform audit procedures responsive to those risks. Such procedures include examining, on a test basis, evidence regarding the amounts and disclosures in the financial statements;
- obtain an understanding of internal control relevant to the audit in order to design audit procedures
 that are appropriate in the circumstances, but not for the purpose of expressing an opinion on the
 effectiveness of the Health Services' internal control. Accordingly, no such opinion is expressed;
- evaluate the appropriateness of accounting policies used and the reasonableness of significant accounting estimates made by management, as well as evaluate the overall presentation of the financial statements; and
- conclude whether, in our judgment, there are conditions or events, considered in the aggregate, that raise substantial doubt about the Health Services' ability to continue as a going concern for a reasonable period of time.

We are required to communicate with those charged with governance regarding, among other matters, the planned scope and timing of the audit, significant audit findings, and certain internal control-related matters that we identified during the audit.

Required Supplementary Information

Accounting principles generally accepted in the United States of America require that the Management's Discussion and Analysis, Schedule of Changes in Total OPEB Liability and Related Ratios – Other Postemployment Benefits, PERA retirement plan schedules, and Notes to the Required Supplementary Information be presented to supplement the basic financial statements. Such information is the responsibility of management and, although not a part of the basic financial statements, is required by the Governmental Accounting Standards Board, who considers it to be an essential part of financial reporting for placing the basic financial statements in an appropriate operational, economic, or historical context. We have applied certain limited procedures to the required supplementary information in accordance with auditing standards generally accepted in the

United States of America, which consisted of inquiries of management about the methods of preparing the information and comparing the information for consistency with management's responses to our inquiries, the basic financial statements, and other knowledge we obtained during our audit of the basic financial statements. We do not express an opinion or provide any assurance on the information because the limited procedures do not provide us with sufficient evidence to express an opinion or provide any assurance.

Supplementary Information

Our audit was conducted for the purpose of forming opinions on the financial statements that collectively comprise Brown-Nicollet Community Health Services' basic financial statements. The Schedule of Expenditures of Federal Awards and related notes, as required by Title 2 U.S. Code of Federal Regulations Part 200, Uniform Administrative Requirements, Cost Principles, and Audit Requirements for Federal Awards are presented for purposes of additional analysis and are not a required part of the basic financial statements. Such information is the responsibility of management and was derived from and relates directly to the underlying accounting and other records used to prepare the basic financial statements. The information has been subjected to the auditing procedures applied in the audit of the basic financial statements and certain additional procedures, including comparing and reconciling such information directly to the underlying accounting and other records used to prepare the basic financial statements or to the basic financial statements themselves, and other additional procedures in accordance with auditing standards generally accepted in the United States of America. In our opinion, the Supplementary Information as identified above is fairly stated, in all material respects, in relation to the basic financial statements as a whole.

Other Reporting Required by Government Auditing Standards

In accordance with Government Auditing Standards, we have also issued our report dated August 29, 2022, on our consideration of the Health Services' internal control over financial reporting and on our tests of its compliance with certain provisions of laws, regulations, contracts, and grant agreements and other matters. The purpose of that report is solely to describe the scope of our testing of internal control over financial reporting and compliance and the results of that testing, and not to provide an opinion on the effectiveness of the Health Services' internal control over financial reporting or on compliance. That report is an integral part of an audit performed in accordance with Government Auditing Standards in considering the Health Services' internal control over financial reporting and compliance.

/s/Julie Blaha

/s/Dianne Syverson

JULIE BLAHA STATE AUDITOR DIANNE SYVERSON, CPA DEPUTY STATE AUDITOR

August 29, 2022



MANAGEMENT'S DISCUSSION AND ANALYSIS DECEMBER 31, 2021 (Unaudited)

Brown-Nicollet Community Health Services' Management's Discussion and Analysis (MD&A) provides an overview of the Health Services' financial activities for the fiscal year ended December 31, 2021. We encourage readers to consider the information presented here.

FINANCIAL HIGHLIGHTS

- On December 31, 2021, our assets and deferred outflows of resources exceeded our liabilities and deferred inflows of resources by \$390,151. Of this amount, \$262,804 is invested in capital assets.
- Our income is mainly state and federal grants, fees from our licensing program, and rental income.
- We have no debt or obligations to citizens or creditors.
- Long-term liabilities are for compensated absences, pension obligations, and other postemployment benefits.

OVERVIEW OF THE FINANCIAL STATEMENTS

This MD&A is intended to serve as an introduction to the basic financial statements. The financial statements comprise three components: (1) government-wide financial statements, (2) fund level financial statements, and (3) notes to the financial statements. This report also contains other supplementary information in addition to the basic financial statements themselves.

Government-Wide Financial Statements

The government-wide financial statements are designed to provide readers with a broad overview of the Health Services' finances in a manner similar to a private-sector business.

The statement of net position presents information on all of the Health Services' assets, deferred outflows of resources, liabilities, and deferred inflows of resources, with the difference reported as net position. Over time, increases or decreases in net position may serve as a useful indicator of whether the financial position of the Health Services is improving or deteriorating.

The statement of activities presents information showing how the Health Services' net position changed during the most recent fiscal year. All changes in net position are reported as soon as the underlying event giving rise to the change occurs, regardless of the timing of related cash flows. Thus, revenues and expenses are reported in this statement for some items that will only result in cash flows in future fiscal periods (for example, unused vacation leave).

Both of the government-wide financial statements distinguish functions of the Health Services that are principally supported by fees and grants. The activities of the Health Services include environmental health and public health. There are no business-type activities within the Health Services.

Fund Financial Statements

These statements provide detailed information about the General Fund—not the Health Services as a whole. The Health Services' General Fund is considered a governmental fund.

All services provided by the Health Services are reported in the General Fund, which focuses on how money flows into and out of the fund and the balances left at year-end that are available for spending. This fund is reported using the modified accrual method of accounting, which measures cash and all other financial assets that can be readily converted to cash. The General Fund statements provide a detailed short-term view of the Health Services' operations and the basic services it provides. General Fund information helps determine whether there are more or fewer financial resources that can be spent in the near future to finance the Health Services' programs. We describe the relationship (or differences) between General Fund activities and governmental activities in reconciliations on Exhibits 4 and 6.

Notes to the Financial Statements

The notes provide additional information essential to a full understanding of the data provided in the government-wide and fund financial statements. The notes can be found directly after Exhibit 7.

Other Information

In addition to the basic financial statements and notes, this report also presents certain required supplementary information concerning changes in the other postemployment benefits liability (Exhibit A-1), as well as Brown-Nicollet Community Health Services' proportionate share of the net pension liability of, and contributions to, the Public Employees Retirement Association of Minnesota's General Employees Retirement Plan (Exhibits A-2 and A-3). In addition, supplementary information is provided on the Health Services' expenditures of federal awards (Exhibit B-1).

GOVERNMENT-WIDE FINANCIAL ANALYSIS

Governmental Activities

Net position may, over time, be a useful indicator of the government's financial position. In the case of the Health Services, assets and deferred outflows of resources exceeded liabilities and deferred inflows of resources by \$390,151 at the close of 2021.

Governmental Net Position

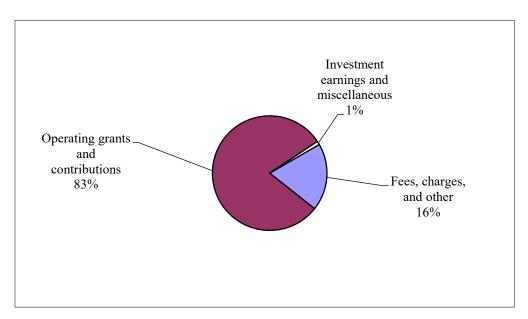
	 2021		2020
Assets Current and other assets Capital assets	\$ 871,420 262,804	\$	785,089 284,166
Total Assets	\$ 1,134,224	\$	1,069,255
Deferred Outflows of Resources	\$ 115,270	\$	28,185
Liabilities Current liabilities Long-term liabilities	\$ 520,455 188,381	\$	471,678 256,875
Total Liabilities	\$ 708,836	\$	728,553
Deferred Inflows of Resources	\$ 150,507	\$	32,877
Net Position Invested in capital assets Unrestricted	\$ 262,804 127,347	\$	284,166 51,844
Total Net Position	\$ 390,151	\$	336,010

The Health Services' net position increased by \$54,141, or 16.11 percent, from the 2020 net position largely due to the net pension liability decreasing by \$54,380. The following table summarizes the changes in net position for 2021.

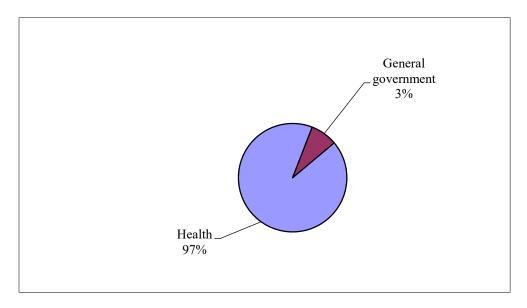
Changes in Net Position

	 2021		2020	
Revenues				
Program revenues				
Fees, charges, and other	\$ 326,651		\$	323,271
Operating grants and contributions	1,650,475			1,366,949
General revenues				
Investment earnings	133			694
Miscellaneous	 1,832	_		1,501
Total Revenues	\$ 1,979,091	_	\$	1,692,415
Expenses				
Program expenses				
General government	\$ 54,333		\$	149,234
Health	 1,870,617			1,635,453
Total Expenses	\$ 1,924,950		\$	1,784,687
Increase (Decrease) in Net Position	\$ 54,141		\$	(92,272)
Net Position – January 1	 336,010	_		428,282
Net Position – December 31	\$ 390,151	_	\$	336,010

2021 Revenues



2021 Expenses



FINANCIAL ANALYSIS OF THE GENERAL FUND

The Health Services uses fund accounting to ensure and demonstrate compliance with finance-related legal requirements.

The focus of the General Fund is to provide information on balances of expendable resources. Such information is useful in assessing the Health Services' financing requirements. In particular, unrestricted fund balance may serve as a useful measure of net resources available for spending at the end of the fiscal year or to be carried into the next year's budgets.

Brown-Nicollet Community Health Services provides services to Brown and Nicollet Counties in south central Minnesota. The majority of the funding is provided through state and federal grants. Reimbursement for services is a minor funding source. The Health Services also contracts environmental health program services to Cottonwood and Watonwan Counties in south central Minnesota.

As of the end of the current fiscal year, the General Fund reported a fund balance of \$334,509 increasing \$24,402 or 7.87 percent, from the prior year. This amount constitutes unassigned fund balance, which is available for spending at the Health Services' discretion.

GENERAL FUND BUDGETARY HIGHLIGHTS

There were no revised budgets in 2021. There were variances in operational revenues and expenditures. Total revenues exceeded budget by \$358,834. This was a result of the additional funding received due to the COVID-19 pandemic, which was not included in the 2021 budget. Total expenditures were over budget by \$319,826. This is primarily related to unbudgeted environmental health expenditures due to the COVID-19 pandemic.

(Unaudited)

CAPITAL ASSETS AND DEBT ADMINISTRATION

Capital Assets

Our capital assets decreased by \$21,362 as a result of current year's depreciation on the Elixir building in New Ulm.

Capital Assets (Net of Depreciation)

	 2021		2020	
Capital Assets Land Building	\$ 41,063 221,741	\$	41,063 243,103	
Capital Assets, Net	\$ 262,804	\$	284,166	

Debt Administration

At year-end, the Health Services did not have any outstanding debt.

ECONOMIC FACTORS AND NEXT YEAR'S BUDGETS AND RATES

The Health Services' Board is both state and federal budget-responsive. The Health Services operates as the applicant agency for the two member counties and receives funding for various federal and state public health programs from the Minnesota Department of Health and the Minnesota Department of Human Services on a noncompetitive population needs-based formula or through a competitive grant application process. Funding will fluctuate according to state and federal actions and population changes. There were increases in fee rates for the 2022 food, beverage, and lodging licenses. On average, each of the rates went up ten percent.

REQUESTS FOR INFORMATION

This annual financial report is designed to provide a general overview of the Health Services' finances for all those with an interest in our finances. Questions concerning any of the information provided in this report or requests for additional financial information should be addressed to our office, Brown-Nicollet Community Health Services, 622 South Front Street, St. Peter, Minnesota 56082.





EXHIBIT 1

STATEMENT OF NET POSITION GOVERNMENTAL ACTIVITIES DECEMBER 31, 2021

Assets		
Cash and pooled investments		

Cash and pooled investments	\$ 507,596
Accounts receivable	690
Due from other governments	363,134
Capital assets	
Non-depreciable	41,063
Depreciable assets – net	221,741

Total Assets \$ 1,134,224

Deferred Outflows of Resources

Deferred other postemployment benefits outflows	\$ 8,199
Deferred pension outflows	 107,071

Total Deferred Outflows of Resources \$ 115,270

Liabilities

Accounts payable	\$ 4,775
Salaries payable	11,949
Due to other governments	349,275
Unearned revenue	154,456
Long-term liabilities	
Compensated absences – due within one year	12,895
Compensated absences – due in more than one year	2,727
Other postemployment benefits liability	23,293
Net pension liability	 149,466

Total Liabilities \$ 708,836

Deferred Inflows of Resources

Deferred other postemployment benefits inflows	\$ 1,064
Deferred pension inflows	 149,443

Total Deferred Inflows of Resources \$ 150,507

Net Position

Investment in capital assets	\$ 262,804
Unrestricted	 127,347

Total Net Position \$ 390,151

EXHIBIT 2

STATEMENT OF ACTIVITIES FOR THE YEAR ENDED DECEMBER 31, 2021

			Program Revenues				Net (Expense)	
	Expenses		Fees, Charges, and Other		Operating Grants and Contributions		C	venue and hange in et Position
Functions/Programs								
Governmental activities								
General government	\$	54,333	\$	55,849	\$	11,763	\$	13,279
Health		1,870,617		270,802		1,638,712		38,897
Total Governmental Activities	\$	1,924,950	\$	326,651	\$	1,650,475	\$	52,176
	Inv	eral Revenues estment earning scellaneous	gs				\$	133 1,832
	To	otal general re	venues				\$	1,965
	Ch	ange in net po	sition				\$	54,141
	Net	Position – Jan	uary 1					336,010
	Net	Position – Dec	ember 3	31			\$	390,151

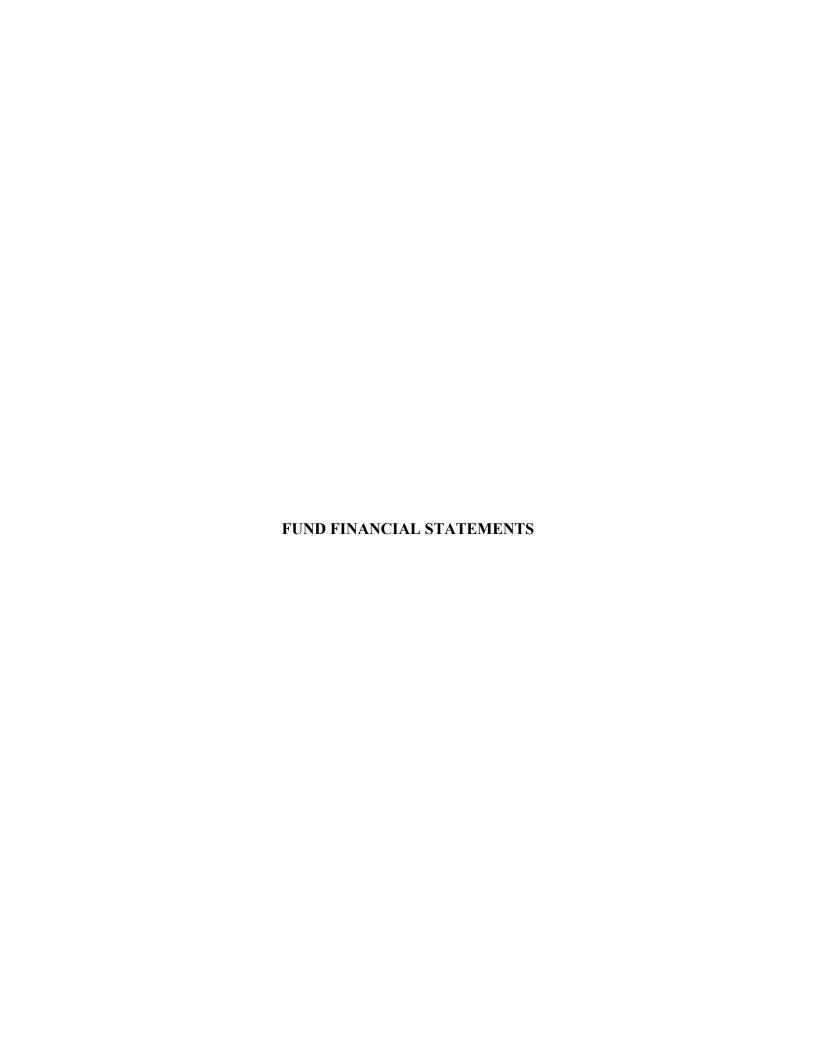


EXHIBIT 3

BALANCE SHEET GENERAL FUND DECEMBER 31, 2021

Assets

Cash and pooled investments Accounts receivable Due from other governments	\$ 507,596 690 363,134
Total Assets	\$ 871,420
Liabilities, Deferred Inflows of Resources, and Fund Balances	
Liabilities	
Accounts payable	\$ 4,775
Salaries payable	11,949
Due to other governments	349,275
Unearned revenue	 154,456
Total Liabilities	\$ 520,455
Deferred Inflows of Resources	
Unavailable revenue – grants	16,456
Fund Balances	
Unassigned	 334,509
Total Liabilities, Deferred Inflows of Resources, and Fund Balances	\$ 871,420

EXHIBIT 4

RECONCILIATION OF THE GENERAL FUND BALANCE SHEET TO THE STATEMENT OF NET POSITION DECEMBER 31, 2021

Fund Balance – General Fund (Exhibit 3)		\$ 334,509
Amounts reported for governmental activities in the statement of net position are different because:		
Capital assets, net of accumulated depreciation, used in governmental activities are not financial resources and, therefore, are not reported in the General Fund.		262,804
Other long-term assets are not available to pay for current period expenditures and, therefore, are reported as deferred inflows of resources in the General Fund.		16,456
Deferred outflows of resources and deferred inflows of resources are created as a result of various differences related to other postemployment benefits not recognized in the General Fund.		
Deferred outflows related to other postemployment benefits Deferred inflows related to other postemployment benefits	\$ 8,199 (1,064)	7,135
Deferred outflows of resources and deferred inflows of resources are created as a result of various differences related to pensions not recognized in the General Fund.		
Deferred outflows related to pensions Deferred inflows related to pensions	\$ 107,071 (149,443)	(42,372)
Long-term liabilities, are not due and payable in the current period and, therefore, are not reported in the General Fund.		
Compensated absences payable Other postemployment benefits liability Net pension liability	\$ (15,622) (23,293) (149,466)	(188,381)
Net Position of Governmental Activities (Exhibit 1)		\$ 390,151

EXHIBIT 5

STATEMENT OF REVENUES, EXPENDITURES, AND CHANGES IN FUND BALANCE GENERAL FUND FOR THE YEAR ENDED DECEMBER 31, 2021

Revenues		
Licenses and permits	\$	263,092
Intergovernmental		1,637,515
Charges for services		7,710
Investment earnings		133
Miscellaneous		57,681
Total Revenues	<u>\$</u>	1,966,131
Expenditures		
Current		
General government	\$	32,971
Health		561,165
Intergovernmental		
Health		1,347,593
Total Expenditures	\$	1,941,729
Net Change in Fund Balance	\$	24,402
Fund Balance – January 1		310,107
Fund Balance – December 31	<u>\$</u>	334,509

EXHIBIT 6

RECONCILIATION OF THE GENERAL FUND STATEMENT OF REVENUES, EXPENDITURES, AND CHANGES IN FUND BALANCE TO THE STATEMENT OF ACTIVITIES FOR THE YEAR ENDED DECEMBER 31, 2021

Net Change in Fund Balance – General Fund (Exhibit 5)			\$ 24,402
Amounts reported for governmental activities in the statement of activities are different because:			
The General Fund reports capital outlays as expenditures. However, in the statement of activities, the cost of those assets is allocated over their estimated useful lives and reported as depreciation expense.			(21,362)
In the General Fund, under the modified accrual basis, receivables not available for expenditures are deferred. In the statement of activities, those revenues are recognized when earned. The adjustment to revenues is the increase or decrease in revenues deferred as unavailable.			
Unavailable revenue – January 1	\$	(3,304)	
Unavailable revenue – December 31		16,456	13,152
Some expenses reported in the statement of activities do not require the use of current financial resources and, therefore, are not reported as expenditures in the General Fund.			
Change in deferred other postemployment benefits outflows	\$	1,047	
Change in deferred pension outflows	Ψ	86,038	
Change in compensated absences payable		11,155	
Change in other postemployment benefits liability		2,959	
Change in net pension liability		54,380	
Change in deferred other postemployment benefits inflows		896	
Change in deferred pension inflows		(118,526)	 37,949
Change in Net Position of Governmental Activities (Exhibit 2)			\$ 54,141

EXHIBIT 7

BUDGETARY COMPARISON STATEMENT GENERAL FUND FOR THE YEAR ENDED DECEMBER 31, 2021

	Budgeted Amounts			Actual		Variance with		
	Original			Final		Amounts		nal Budget
Revenues								
Licenses and permits	\$	263,434	\$	263,434	\$	263,092	\$	(342)
Intergovernmental		1,276,725		1,276,725		1,637,515		360,790
Charges for services		11,201		11,201		7,710		(3,491)
Investment earnings		700		700		133		(567)
Miscellaneous		55,237		55,237		57,681		2,444
Total Revenues	\$	1,607,297	\$	1,607,297	\$	1,966,131	\$	358,834
Expenditures								
Current								
General government								
Administration	\$	27,152	\$	27,152	\$	16,112	\$	11,040
Elixir Building		16,540		16,540		16,859		(319)
Total general government	\$	43,692	\$	43,692	\$	32,971	\$	10,721
Health								
Environmental health	\$	340,872	\$	340,872	\$	320,711	\$	20,161
Statewide health implementation plan		331,217		331,217		221,319		109,898
Moving health to action grant		32,354		32,354		19,135		13,219
Total health	\$	704,443	\$	704,443	\$	561,165	\$	143,278
Intergovernmental Health								
Brown County contract payments	\$	430,994	\$	430,994	\$	742,969	\$	(311,975)
Nicollet County contract payments	Ф	430,994	Ф	430,994	Ф	604,624	Ф	(161,850)
Niconet County contract payments		442,774		442,774		004,024		(101,830)
Total intergovernmental	\$	873,768	\$	873,768	\$	1,347,593	\$	(473,825)
Total Expenditures	\$	1,621,903	\$	1,621,903	\$	1,941,729	\$	(319,826)
Net Change in Fund Balance	\$	(14,606)	\$	(14,606)	\$	24,402	\$	39,008
Fund Balance – January 1		310,107		310,107		310,107		
Fund Balance – December 31	\$	295,501	\$	295,501	\$	334,509	\$	39,008

NOTES TO THE FINANCIAL STATEMENTS AS OF AND FOR THE YEAR ENDED DECEMBER 31, 2021

1. Summary of Significant Accounting Policies

Brown-Nicollet Community Health Services' financial statements are prepared in accordance with accounting principles generally accepted in the United States of America (GAAP). The Governmental Accounting Standards Board (GASB) is responsible for establishing GAAP for state and local governments through its pronouncements (statements and interpretations). The more significant accounting policies established in GAAP and used by Brown-Nicollet Community Health Services are discussed below.

A. Financial Reporting Entity

Brown, Nicollet, Sibley Human Services Board was established pursuant to Minn. Stat. §§ 402.01-402.10. The pilot study program was started in April 1974. Brown, Nicollet, and Sibley Counties entered into a joint powers agreement (Minn. Stat. § 471.59) effective July 1, 1975. Sibley County was granted permission to withdraw from the Human Services Board effective July 1, 1976.

On January 1, 1991, the Human Services Board was legally reorganized into Brown-Nicollet Community Health Services. The organization functions as a community health services organization. It is governed by the ten County Commissioners of Brown and Nicollet Counties. Management consists of an environmental health director, the Brown County Public Health Director, and the Nicollet County Health Promotion and Prevention Services Manager.

Nicollet County reports the financial activities of Brown-Nicollet Community Health Services in a custodial fund on its annual financial statements. The Health Services follows the accounting and personnel policies of Nicollet County.

B. Basic Financial Statements

1. Government-Wide Statements

The government-wide financial statements (the statement of net position and the statement of activities) display information about the Health Services' governmental activities.

1. Summary of Significant Accounting Policies

B. Basic Financial Statements

1. <u>Government-Wide Statements</u> (Continued)

In the government-wide statement of net position, the governmental activities present all assets, liabilities, deferred inflows and outflows of resources, and net position on a full accrual accounting basis with an economic resource focus. The net position is reported in three parts: (1) investment in capital assets, (2) restricted, and (3) unrestricted.

The statement of activities demonstrates the degree to which the direct expenses of each function of Brown-Nicollet Community Health Services' activities are offset by program revenues. Direct expenses are those clearly identifiable with a specific function, segment, or activity. Program revenues include: (1) fees, licenses, and charges paid by the recipients of goods, services, or privileges provided by a given function or activity; and (2) grants and contributions restricted to meeting the operational or capital requirements of a particular function or activity. Revenues not classified as program revenues are presented as general revenues.

2. Fund Financial Statements

The fund financial statements (the balance sheet; statement of revenues, expenditures, and changes in fund balance; and budgetary comparison statement) display information about the Health Services' General Fund.

C. Measurement Focus and Basis of Accounting

The governmental activities are reported using the economic resources measurement focus and the full accrual basis of accounting. Revenues are recorded when earned, and expenses are recorded when a liability is incurred, regardless of the timing of related cash flows. Grants and similar items are recognized as revenue as soon as all eligibility requirements imposed by the provider have been met.

The fund financial statements are reported using the current financial resources measurement focus and the modified accrual basis of accounting. Revenues are recognized as soon as they are both measurable and available. Brown-Nicollet Community Health Services considers all revenues as available if collected within 60 days after the end of the current period. Charges for services and interest are

1. Summary of Significant Accounting Policies

C. Measurement Focus and Basis of Accounting (Continued)

considered to be susceptible to accrual. Expenditures are recorded when the related fund liability is incurred, except for principal and interest on long-term debt, compensated absences, and claims and judgments, which are recognized as expenditures to the extent that they have matured. Proceeds of long-term debt and acquisitions under capital leases, if any, are reported as other financing sources.

When both restricted and unrestricted resources are available for use, it is Brown-Nicollet Community Health Services' policy to use restricted resources first and then unrestricted resources as needed.

D. Assets, Liabilities, Deferred Outflows/Inflows of Resources, and Net Position or Equity

1. Deposits and Investments

The Health Services' available cash balances are pooled and invested by Nicollet County in accordance with Minnesota statutes.

2. <u>Capital Assets</u>

Capital assets, which include land and building and improvements, are reported in the government-wide financial statements. Capital assets are defined by Brown-Nicollet Community Health Services as assets with an initial, individual cost of more than \$5,000 and an estimated useful life in excess of five years. Such assets are recorded at historical cost or estimated historical cost if purchased or constructed. Donated capital assets are recorded at acquisition value.

The costs of normal maintenance and repairs that do not add to the value of the asset or materially extend assets' lives are not capitalized. Major outlays for capital assets and improvements are capitalized as projects are constructed.

Capital assets of Brown-Nicollet Community Health Services are depreciated using the straight-line method over an estimated useful life of 20 to 40 years.

1. <u>Summary of Significant Accounting Policies</u>

D. <u>Assets, Liabilities, Deferred Outflows/Inflows of Resources, and Net Position or Equity</u> (Continued)

3. Compensated Absences

Brown-Nicollet Community Health Services' policy permits employees to accumulate earned but unused vacation, compensatory time, and sick pay benefits. Unused vacation, compensatory time, and vested sick leave are paid through the General Fund to employees upon termination. Unvested sick leave is available to employees in the event of illness-related absences and is not paid to employees upon termination. A liability for compensated absences is reported in the General Fund only if it has matured, for example, as a result of employee resignations and retirements. The government-wide statement of net position accrues the liability when incurred and reports both current and noncurrent portions of compensated absences. The current portion is estimated as all vacation, compensatory time, and 25 percent of total vested sick leave. The noncurrent portion is estimated as 75 percent of total vested sick leave.

4. Deferred Outflows/Inflows of Resources

In addition to assets, the statement of financial position reports a separate section for deferred outflows of resources. This separate financial statement element, deferred outflows of resources, represents a consumption of net assets that applies to a future period(s) and will not be recognized as an outflow of resources (expenditure/expense) until then. The Health Services reports deferred outflows of resources associated with pension and other postemployment benefits (OPEB). These outflows arise only under the full accrual basis of accounting and, accordingly, are reported only in the statement of net position.

In addition to liabilities, the statement of financial position reports a separate section for deferred inflows of resources. This separate financial statement element, deferred inflows of resources, represents an acquisition of net assets that applies to a future period(s) that will not be recognized as an inflow of resources (revenue) until that time. The General Fund reports unavailable revenue from grant receivables. Unavailable revenue arises only under the modified accrual basis of accounting and, accordingly, is reported only in the General Fund balance sheet. This unavailable revenue amount is deferred and recognized as an inflow of resources in the period that the amount becomes available. The Health Services also

1. <u>Summary of Significant Accounting Policies</u>

D. Assets, Liabilities, Deferred Outflows/Inflows of Resources, and Net Position or Equity

4. <u>Deferred Outflows/Inflows of Resources</u> (Continued)

reports deferred inflows of resources associated with pension and OPEB. These inflows arise only under the full accrual basis of accounting and, accordingly, are reported only in the statement of net position.

5. Pension Plan

For purposes of measuring the net pension liability, deferred outflows/inflows of resources, and pension expense, information about the fiduciary net position of the Public Employees Retirement Association (PERA) and additions to/deductions from PERA's fiduciary net position have been determined on the same basis as they are reported by PERA, except that PERA's fiscal year-end is June 30. For this purpose, plan contributions are recognized as of employer payroll paid dates and benefit payments and refunds are recognized when due and payable in accordance with the benefit terms. Plan investments are reported at fair value.

6. Unearned Revenue

The General Fund and government-wide financial statements report unearned revenue in connection with resources that have been received, but not yet earned.

7. Classification of Net Position

Net position in the government-wide financial statements is classified in the following categories:

<u>Investment in capital assets</u> – the amount of net position representing capital assets, net of accumulated depreciation.

<u>Restricted</u> – the amount of net position for which external restrictions have been imposed by creditors, grantors, contributors, or laws or regulations of other governments and restrictions imposed by law through constitutional provisions or enabling legislation.

<u>Unrestricted</u> – the amount of net position that is not included in the investment in capital assets or restricted components.

1. <u>Summary of Significant Accounting Policies</u>

D. <u>Assets, Liabilities, Deferred Outflows/Inflows of Resources, and Net Position or Equity</u> (Continued)

8. Classification of Fund Balances

Fund balance is divided into five classifications based primarily on the extent to which the Health Services is bound to observe constraints imposed upon the use of the resources in the General Fund. The classifications are as follows:

Nonspendable – amounts that cannot be spent because they are not in spendable form, or are legally or contractually required to be maintained intact. The "not in spendable form" criterion includes items that are not expected to be converted to cash.

<u>Restricted</u> – amounts in which constraints have been placed on the use of resources are either externally imposed by creditors (such as through debt covenants), grantors, contributors, or laws or regulations of other governments or is imposed by law through constitutional provisions or enabling legislation.

<u>Committed</u> – amounts that can be used only for the specific purposes imposed by formal action (resolution) of the Health Services Board. Those committed amounts cannot be used for any other purpose unless the Board removes or changes the specified use by taking the same type of action (resolution) it employed to previously commit those amounts.

<u>Assigned</u> – amounts the Health Services intends to use for specific purposes that do not meet the criteria to be classified as restricted or committed. Assigned amounts represent intended uses established by the Health Services Board.

<u>Unassigned</u> – the residual classification for the General Fund; includes all spendable amounts not contained in the other fund balance classifications.

The Health Services applies restricted resources first when expenditures are incurred for purposes for which either restricted or unrestricted (committed, assigned, and unassigned) amounts are available. Similarly, within unrestricted fund balance, committed amounts are reduced first followed by assigned, and then unassigned amounts when expenditures are incurred for purposes for which amounts in any of the unrestricted fund balance classifications could be used.

1. <u>Summary of Significant Accounting Policies</u>

D. <u>Assets, Liabilities, Deferred Outflows/Inflows of Resources, and Net Position or Equity</u> (Continued)

9. Use of Estimates

The preparation of financial statements in conformity with GAAP requires management to make estimates and assumptions that affect the reported amounts of assets, deferred outflows of resources, liabilities, and deferred inflows of resources; and disclosure of contingent assets and liabilities at the date of the financial statements and the reported amounts of revenues and expenses during the reporting period. Actual results could differ from those estimates.

2. Stewardship, Compliance, and Accountability

A. Budgetary Information

Brown-Nicollet Community Health Services adopts an annual budget on a basis consistent with GAAP. This budget is approved by the Brown-Nicollet Community Health Services Board. The appropriated budget is prepared by function and department. The legal level of budgetary control—the level at which expenditures may not legally exceed appropriations—is the fund level.

B. Excess Expenditures Over Budget

The General Fund expenditures of \$1,941,729 exceeded the budget of \$1,621,903 by \$319,826 for the year ended December 31, 2021.

3. Detailed Notes

A. Assets

1. Deposits and Investments

Through agreement with Nicollet County, all of the Health Services' deposit and investment functions are managed by the Nicollet County Finance Department. County policies are applied to the Health Services' deposits and investments, which are pooled with other County deposits and investments. The fair value of the investment in the County's investment pool is the fair value per share of the underlying portfolio.

3. Detailed Notes

A. Assets

1. <u>Deposits and Investments</u> (Continued)

Nicollet County is authorized by Minn. Stat. ch. 118A to deposit cash in designated financial institutions and make investments. The County is required by Minn. Stat. § 118A.03 to protect deposits with insurance, surety bond, or collateral. The types of investments available to the County are limited to those authorized by Minn. Stat. §§ 118A.04 and 118A.05. All funds of Nicollet County are pooled.

2. Receivables

Receivables for Brown-Nicollet Community Health Services are expected to be collected within the year. No allowance for accounts receivable has been provided because such amounts are not expected to be material.

3. Capital Assets

Capital asset activity for the year ended December 31, 2021, was as follows:

	Beginning Balance		Increase		Decrease		Ending Balance	
Capital assets not depreciated Land	\$	41,063	\$		\$		\$	41,063
Capital assets depreciated Buildings and improvements	\$	787,706	\$	-	\$	-	\$	787,706
Less: accumulated depreciation for Buildings and improvements		544,603		21,362				565,965
Total capital assets depreciated, net	\$	243,103	\$	(21,362)	\$		\$	221,741
Total Capital Assets, Net	\$	284,166	\$	(21,362)	\$		\$	262,804

Depreciation expense of \$21,362 was charged to the general government function/program for the year ended December 31, 2021.

3. <u>Detailed Notes</u> (Continued)

B. Liabilities

1. Changes in Compensated Absences

Compensated absences activity for the year ended December 31, 2021, was as follows:

Beginning Balance		Ad	dditions	Re	eductions	Ending Balance	_	 e Within ne Year
\$	26,777	\$	16,624	\$	27,779	\$ 15,622		\$ 12,895

2. Construction and Other Contract Commitments

The Health Services has no active construction project commitments as of December 31, 2021.

C. Other Postemployment Benefits (OPEB)

1. Plan Description

Brown-Nicollet Community Health Services' OPEB plan is a single-employer defined benefit health care plan administered through Nicollet County. The Health Services allows eligible retirees and their dependents to continue on the employee-sponsored health insurance plan as required by Minn. Stat. § 471.61, subd. 2b. Retirees are required to pay 100 percent of the total premium cost; however, because premium costs are determined based on the entire active and retiree population, the retirees are receiving an implicit rate subsidy.

No assets have been accumulated in a trust that meets the criteria in paragraph four of GASB Statement 75. The OPEB plan does not issue a stand-alone financial report.

As of the January 1, 2020, actuarial valuation, the following Health Services' employees were covered by the benefit terms:

Inactive employees or beneficiaries currently receiving benefits Active plan participants	1 4
Total	5

3. Detailed Notes

C. Other Postemployment Benefits (OPEB) (Continued)

2. Total OPEB Liability

The Health Services' total OPEB liability of \$23,293 was measured as of January 1, 2021, and was determined by an actuarial valuation as of that date.

The total OPEB liability in the fiscal year-end December 31, 2021, actuarial valuation was determined using the following actuarial assumptions and other inputs, applied to all periods included in the measurement, unless otherwise specified:

Inflation 2.50 percent

Salary increases Graded by service year and contract group ranging from 11.25 percent for

one year of service to 3.25 percent for 26 or more years of service

Health care cost trend 6.25 percent, decreasing to 5.00 percent over five years and then 4.00 percent

over the next 48 years

The current year discount rate is 2.00 percent, which is a change from the prior year rate of 2.90 percent. For the current valuation, the discount rate is based on the estimated yield of 20-year AA-rated municipal bonds.

Mortality rates are based on the Pub-2010 Public Retirement Plans Headcount-Weighted Mortality tables (General, Safety) with MP-2019 Generational Improvement Scale.

Economic assumptions are based on input from a variety of published sources of historical and projected future financial data.

3. Changes in the Total OPEB Liability

		tal OPEB Liability
Balance at December 31, 2020	\$	26,252
Changes for the year Service cost	\$	1,454
Interest	Э	716
Changes of assumption or other inputs		927
Benefit payments		(6,056)
Net change	\$	(2,959)
Balance at December 31, 2021	\$	23,293

3. Detailed Notes

C. Other Postemployment Benefits (OPEB) (Continued)

4. OPEB Liability Sensitivity

The following presents the total OPEB liability of the Health Services, calculated using the discount rate previously disclosed, as well as what the Health Services' total OPEB liability would be if it were calculated using a discount rate that is one percentage point lower or one percentage point higher than the current discount rate:

			tal OPEB
	Discount Rate	L	iability
1% Decrease	1.00%	\$	24,656
Current	2.00		23,293
1% Increase	3.00		22,032

The following presents the total OPEB liability of the Health Services, calculated using the health care cost trend previously disclosed, as well as what the Health Services' total OPEB liability would be if it were calculated using health care cost trend rates that are one percentage point lower or one percentage point higher than the current health care cost trend rate:

	Health Care Trend Rate	Total OPEB Liability	
1% Decrease	5.50% Decreasing to 4.00%	\$	21,177
Current	6.50% Decreasing to 5.00%		23,293
1% Increase	7.50% Decreasing to 6.00%		25,980

5. <u>OPEB Expense and Deferred Outflows of Resources and Deferred Inflows of Resources Related to OPEB</u>

For the year ended December 31, 2021, the Health Services recognized OPEB expenses of \$2,131. The Health Services reported deferred outflows of resources and deferred inflows of resources related to OPEB from the following sources:

3. Detailed Notes

C. Other Postemployment Benefits (OPEB)

5. <u>OPEB Expense and Deferred Outflows of Resources and Deferred Inflows of Resources Related to OPEB</u> (Continued)

	Out	eferred flows of sources	Inf	eferred lows of sources
Differences between expected and actual experience Changes in actuarial assumptions Contributions made subsequent to the measurement	\$	548 618	\$	- 1,064
Date		7,033		
Total	\$	8,199	\$	1,064

The \$7,033 reported as deferred outflows of resources related to OPEB resulting from contributions subsequent to the measurement date will be recognized as a reduction of the OPEB liability in the year ended December 31, 2022. Other amounts reported as deferred outflows and inflows of resources related to OPEB will be recognized in OPEB expense as follows:

	O	PEB
Year Ended	Ex	pense
December 31	Ar	nount
2022	\$	(37)
2023		224
2024		(85)

6. Changes in Actuarial Assumptions

The following changes in actuarial assumptions occurred in 2021:

• The discount rate was changed from 2.90 percent to 2.00 percent.

3. <u>Detailed Notes</u> (Continued)

D. <u>Defined Benefit Pension Plan</u>

1. Plan Description

All full-time and certain part-time employees of Brown-Nicollet Community Health Services are covered by defined benefit pension plans administered by the Public Employees Retirement Association of Minnesota (PERA). PERA administers the General Employees Retirement Plan (the General Employees Plan), which is a cost-sharing, multiple-employer retirement plan. The plan is established and administered in accordance with Minn. Stat. chs. 353 and 356. PERA's defined benefit pension plans are tax qualified plans under Section 401(a) of the Internal Revenue Code.

The General Employees Plan (accounted for in the General Employees Fund) has multiple benefit structures with members belonging to the Coordinated Plan, the Basic Plan, or the Minneapolis Employees Retirement Fund. Coordinated Plan members are covered by Social Security, and the Basic Plan and Minneapolis Employees Retirement Fund members are not. The Basic Plan was closed to new members in 1967. The Minneapolis Employees Retirement Fund was closed to new members during 1978 and merged into the General Employees Plan in 2015. All new members must participate in the Coordinated Plan, for which benefits vest after five years of credited service. No Brown-Nicollet Community Health Services employees belong to either the Basic Plan or the Minneapolis Employees Retirement Fund.

2. Benefits Provided

PERA provides retirement benefits as well as disability benefits to members and benefits to survivors upon death of eligible members. Benefit provisions are established by state statute and can be modified only by the state legislature. Benefit increases are provided to benefit recipients each January.

General Employees Plan benefit recipients will receive a post-retirement increase equal to 50 percent of the cost of living adjustment announced by the Social Security Administration, with a minimum increase of at least 1.00 percent and maximum of 1.50 percent. Recipients that have been receiving the annuity or benefit for at least a full year as of the June 30 before the effective date of the increase will receive the full increase. Recipients receiving the annuity or benefit for at least one month but

3. Detailed Notes

D. Defined Benefit Pension Plan

2. <u>Benefits Provided</u> (Continued)

less than a full year as of the June 30 before the effective date of the increase will receive a reduced prorated increase. For members retiring on January 1, 2024, or later, the increase will be delayed until normal retirement age (age 65 if hired prior to July 1, 1989, or age 66 for individuals hired on or after July 1, 1989). Members retiring under the Rule of 90 are exempt from the delay to normal retirement.

The benefit provisions stated in the following paragraph of this section are current provisions and apply to active plan participants. Vested, terminated employees who are entitled to benefits, but are not yet receiving them, are bound by the provisions in effect at the time they last terminated their public service.

Benefits are based on a member's highest average salary for any 60 consecutive months of allowable service, age, and years of credit at termination of service. In the General Employees Plan, two methods are used to compute benefits for Coordinated Plan members. Members hired prior to July 1, 1989, receive the higher of a step-rate benefit accrual formula (Method 1) or a level accrual formula (Method 2). Under Method 1, the annuity accrual rate for a Coordinated Plan member is 1.20 percent of average salary for each of the first ten years of service and 1.70 percent of average salary for each remaining year. Under Method 2, the annuity accrual rate is 1.70 percent for Coordinated Plan members for each year of service. Only Method 2 is used for members hired after June 30, 1989.

For General Employees Plan members hired prior to July 1, 1989, a full annuity is available when age plus years of service equal 90, and normal retirement age is 65. For members hired on or after July 1, 1989, normal retirement age is the age for unreduced Social Security benefits capped at 66. Disability benefits are available for vested members and are based on years of service and average high-five salary.

3. Detailed Notes

D. Defined Benefit Pension Plan (Continued)

3. Contributions

Pension benefits are funded from member and employer contributions and income from the investment of fund assets. Rates for employer and employee contributions are set by Minn. Stat. ch. 353. These statutes are established and amended by the state legislature. General Employees Plan members were required to contribute 6.50 percent of their annual covered salary in 2021.

In 2021, the Health Services was required to contribute 7.50 percent of annual covered salary. The employee and employer rates did not change from the previous year.

The Health Services' contributions for the General Employees Plan for the year ended December 31 2021, were \$17,357. The contributions are equal to the statutorily required contributions as set by state statute.

4. Pension Costs

At December 31, 2021, the Health Services reported a liability of \$149,466 for its proportionate share of the General Employees Plan's net pension liability. The net pension liability was measured as of June 30, 2021, and the total pension liability used to calculate the net pension liability was determined by an actuarial valuation as of that date. The Health Services' proportion of the net pension liability was based on the Health Services' contributions received by PERA during the measurement period for employer payroll paid dates from July 1, 2020, through June 30, 2021, relative to the total employer contributions received from all of PERA's participating employers. At June 30, 2021, the Health Services' proportion was 0.0035 percent. It was 0.0034 percent measured as of June 30, 2020. The Health Services recognized pension expense of (\$4,166) for its proportionate share of the General Employees Plan's pension expense.

3. Detailed Notes

D. Defined Benefit Pension Plan

4. Pension Costs (Continued)

The Health Services also recognized \$368 as revenue, which results in a reduction of the net pension liability, for its proportionate share of the State of Minnesota's expense related to its contribution to the General Employees Plan, which qualifies as a special funding situation. Legislation requires the State of Minnesota to contribute \$16 million to the General Employees Plan annually until September 15, 2031.

The Health Services' proportionate share of the net pension liability	\$ 149,466
State of Minnesota's proportionate share of the net pension	
liability associated with the Health Services	 4,565
Total	\$ 154,031

The Health Services reported its proportionate share of the General Employees Plan's deferred outflows of resources and deferred inflows of resources related to pensions from the following sources:

	Deferred Outflows of Resources		Deferred Inflows of Resources	
Differences between expected and actual		0.55		
economic experience	\$	866	\$	4,559
Changes in actuarial assumptions		91,261		3,181
Difference between projected and actual				
investment earnings		-		130,608
Changes in proportion		7,260		11,095
Contributions paid to PERA subsequent to		,		,
the measurement date		7,684		-
Total	\$	107,071	\$	149,443

3. Detailed Notes

D. Defined Benefit Pension Plan

4. Pension Costs (Continued)

The \$7,684 reported as deferred outflows of resources related to pensions resulting from contributions subsequent to the measurement date will be recognized as a reduction of the net pension liability in the year ended December 31, 2022. Other amounts reported as deferred outflows and inflows of resources related to pensions will be recognized in pension expense as follows:

Year Ended December 31]	Pension Expense Amount	
December 31	-	Amount		
2022 2023 2024 2025		\$	(15,454) 514 190 (35,306)	

5. Actuarial Assumptions

The total pension liability in the June 30, 2021, actuarial valuation was determined using the individual entry-age normal actuarial cost method and the following additional actuarial assumptions:

Inflation	2.25 percent per year
Active member payroll growth	3.00 percent per year
Investment rate of return	6.50 percent

Salary increases were based on a service-related table. Mortality rates for active members, retirees, survivors, and disabilitants were based on the Pub-2010 General Employee Mortality table, with slight adjustments. Cost of living benefit increases for retirees are assumed to be 1.25 percent.

Actuarial assumptions used in the June 30, 2021, valuation were based on the results of actuarial experience studies. The experience study for the General Employees Plan was dated June 27, 2019. A review of inflation and investment assumptions dated June 24, 2021, was utilized.

3. Detailed Notes

D. Defined Benefit Pension Plan

5. Actuarial Assumptions (Continued)

The long-term expected rate of return on pension plan investments is 6.50 percent. The State Board of Investment, which manages the investments of PERA, prepares an analysis of the reasonableness of the long-term expected rate of return on a regular basis using a building-block method in which best-estimate ranges of expected future rates of return are developed for each major asset class. These ranges are combined to produce an expected long-term rate of return by weighting the expected future rates of return by the target asset allocation percentages. The target allocation and best estimates of geometric real rates of return for each major asset class are summarized in the following table:

Asset Class	Target Allocation	Long-Term Expected Real Rate of Return
Domestic equities	33.50%	5.10%
International equities	16.50	5.30
Fixed income	25.00	0.75
Private markets	25.00	5.90

6. Discount Rate

The discount rate used to measure the total pension liability was 6.50 percent in 2021, which is a decrease of one percent from 2020. The projection of cash flows used to determine the discount rate assumed that employee and employer contributions will be made at the rate specified in statute. Based on that assumption, the fiduciary net position of the General Employees Plan was projected to be available to make all projected future benefit payments of current active and inactive employees. Therefore, the long-term expected rate of return on pension plan investments was applied to all periods of projected benefit payments to determine the total pension liability.

3. Detailed Notes

D. Defined Benefit Pension Plan (Continued)

7. Changes in Actuarial Assumptions

The following changes in actuarial assumptions occurred in 2021:

- The investment return and single discount rates were changed from 7.50 percent to 6.50 percent.
- The mortality improvement scale was changed from Scale MP-2019 to Scale MP-2020.

8. Pension Liability Sensitivity

The following presents the Health Services' proportionate share of the net pension liability calculated using the discount rate previously disclosed, as well as what the Health Services' proportionate share of the net pension liability would be if it were calculated using a discount rate one percentage point lower or one percentage point higher than the current discount rate:

	Proportionate Share of the					
	General E	Plan				
	Discount	et Pension				
	Rate		Liability			
		<u></u>	_			
1% Decrease	5.50%	\$	304,834			
Current	6.50		149,466			
1% Increase	7.50		21,977			

9. Pension Plan Fiduciary Net Position

Detailed information about the pension plan's fiduciary net position is available in a separately issued PERA financial report that includes financial statements and required supplementary information. That report may be obtained on the internet at www.mnpera.org.

3. <u>Detailed Notes</u> (Continued)

E. Intergovernmental Revenue

Brown-Nicollet Community Health Services received intergovernmental revenues from the following sources during the year ended December 31, 2021:

State appropriations		
PERA aid	\$	560
C		
State grants	Ф	660.205
Minnesota Department of Health	\$	669,385
Minnesota Department of Human Services		67,815
Total state grants	\$	737,200
Federal grants		
Special Supplemental Nutrition Program for Women, Infants,		
and Children	\$	228,803
Coronavirus Relief Funds		8,025
Special Education – Grants for Infants and Families		5,087
Public Health Emergency Preparedness		85,404
Early Hearing Detection and Intervention		1,950
State Physical Activity and Nutrition (SPAN)		13,039
Immunization Cooperative Agreements		175,933
Epidemiology and Laboratory Capacity for Infectious Diseases		160,305
Public Health Emergency Response: Cooperative Agreements for Emergency		
Response: Public Health Crisis Response		8,126
Temporary Assistance for Needy Families		74,748
Medical Assistance Program		67,815
Maternal and Child Health Services Block Grant to the States		70,520
Total federal grants	\$	899,755
Total Intergovernmental Revenue	\$	1,637,515

4. Risk Management

Brown-Nicollet Community Health Services is exposed to various risks of loss related to torts; theft of, damage to, or destruction of assets; errors or omissions; injuries to employees; or natural disasters. The Health Services has entered into a joint powers agreement with certain Minnesota counties to form the Minnesota Counties Intergovernmental Trust (MCIT). The Health Services is a member of both the MCIT Workers' Compensation and Property and Casualty Divisions.

4. Risk Management (Continued)

The Workers' Compensation Division of MCIT is self-sustaining based on the contributions charged, so that total contributions plus compounded earnings on these contributions will equal the amount needed to satisfy claims liabilities and other expenses. MCIT participates in the Workers' Compensation Reinsurance Association with coverage at \$500,000 per claim in 2021 and 2022. Should the MCIT Workers' Compensation Division liabilities exceed assets, MCIT may assess the Health Services in a method and amount to be determined by MCIT.

The Property and Casualty Division of MCIT is self-sustaining, and the Health Services pays an annual premium to cover current and future losses. MCIT carries reinsurance for its property lines to protect against catastrophic losses. Should the MCIT Property and Casualty Division liabilities exceed assets, MCIT may assess the Health Services in a method and amount to be determined by MCIT.

The Brown-Nicollet Community Health Services Board has not significantly reduced insurance coverage in the past year and has not had settlements in excess of insurance coverage in any of the past three years.



EXHIBIT A-1

SCHEDULE OF CHANGES IN TOTAL OPEB LIABILITY AND RELATED RATIOS OTHER POSTEMPLOYMENT BENEFITS DECEMBER 31, 2021

		2021		2020		2019		2018	
Total OPEB Liability									
Service cost	\$	1,454	\$	1,210	\$	1,387	\$	1,470	
Interest		716		1,108		1,087		1,084	
Differences between expected and actual experience		-		1,644		-		-	
Changes of assumption or other inputs		927		(2,431)		(510)		-	
Benefit payments		(6,056)	-	(6,382)		(4,802)	-		
Net change in total OPEB liability	\$	(2,959)	\$	(4,851)	\$	(2,838)	\$	2,554	
Total OPEB Liability – Beginning		26,252		31,103		33,941		31,387	
Total OPEB Liability – Ending	\$	23,293	\$	26,252	\$	31,103	\$	33,941	
Covered-employee payroll	\$	255,742	\$	247,692	\$	263,862	\$	256,177	
Total OPEB liability (asset) as a percentage									
of covered-employee payroll		9.11%		10.60%		11.79%		13.25%	

This schedule is intended to show information for ten years. Additional years will be displayed as they become available.

EXHIBIT A-2

SCHEDULE OF PROPORTIONATE SHARE OF NET PENSION LIABILITY PERA GENERAL EMPLOYEES RETIREMENT PLAN DECEMBER 31, 2021

Measurement Date	Employer's Proportion of the Net Pension Liability / Asset	Pro Sh No	mployer's aportionate tare of the et Pension Liability (Asset)	Pro Sh Ne I As	State's portionate are of the t Pension Liability ssociated with wn-Nicollet ommunity (th Services (b)	Pro Sh No Lia th Sh No	mployer's portionate are of the et Pension ability and the State's Related are of the et Pension Liability (Asset) (a + b)		Covered Payroll (c)	Employer's Proportionate Share of the Net Pension Liability (Asset) as a Percentage of Covered Payroll (a/c)	Plan Fiduciary Net Position as a Percentage of the Total Pension Liability
2021	0.0035 %	\$	149,466	\$	4,565	\$	154,031	\$	255,463	58.51 %	87.00 %
		Ψ	,,		.,	Ψ	134,031	Ψ	233,103	30.31 70	07.00 70
2020	0.0034	Ψ	203,846	•	6,286	•	210,132	Ψ	245,812	82.93	79.06
	0.0034 0.0033	Ψ	- ,			Ψ		Ψ	,		
2020		•	203,846	·	6,286	•	210,132	Ψ	245,812	82.93	79.06
2020 2019	0.0033	•	203,846 182,450		6,286 5,671	•	210,132 188,121	Ψ	245,812 235,566	82.93 77.45	79.06 80.23
2020 2019 2018	0.0033 0.0041	•	203,846 182,450 227,451		6,286 5,671 7,462	*	210,132 188,121 234,913	Ψ	245,812 235,566 277,891	82.93 77.45 81.85	79.06 80.23 79.53

This schedule is intended to show information for ten years. Additional years will be displayed as they become available. The measurement date for each year is June 30.

N/A - Not Applicable

EXHIBIT A-3

SCHEDULE OF CONTRIBUTIONS PERA GENERAL EMPLOYEES RETIREMENT PLAN DECEMBER 31, 2021

Year Ending	R	Statutorily Required		Actual Contributions in Relation to Statutorily Required Contributions (b)		atribution eficiency) Excess (b - a)	Covered Payroll (c)	Actual Contributions as a Percentage of Covered Payroll (b/c)	
2021	\$	17,357	\$	17,357	\$	-	\$ 231,428	7.50 %	
2020		18,786		18,786		-	250,483	7.50	
2019		18,092		18,092		-	241,231	7.50	
2018		19,223		19,223		-	256,301	7.50	
2017		18,514		18,514		-	246,855	7.50	
2016		19,047		19,047		-	253,956	7.50	
2015		18,805		18,805		-	250,730	7.50	

This schedule is intended to show information for ten years. Additional years will be displayed as they become available. The Health Services' year-end is December 31.

NOTES TO THE REQUIRED SUPPLEMENTARY INFORMATION FOR THE YEAR ENDED DECEMBER 31, 2021

1. Other Postemployment Benefits Funded Status

Assets have not been accumulated in a trust that meets the criteria in paragraph four of GASB Statement 75 to pay related benefits.

2. Other Postemployment Benefits – Changes in Significant Plan Provisions, Actuarial Methods, and Assumptions

The following changes in actuarial methods and assumptions and plan provisions occurred in:

2021

• The discount rate was changed from 2.90 percent to 2.00 percent.

2020

- The health care trend rates were changed to better anticipate short-term and long-term medical increases.
- The mortality tables were updated from the RP-2014 White Collar Mortality tables with MP-2017 Generational Improvement Scale to the Pub-2010 Public Retirement Plans Headcount-Weighted Mortality tables (General, Safety) with MP-2019 Generational Improvement Scale.
- The salary increase rates were changed from a flat 3.00 percent per year for all employees to rates which vary by service and contract group.
- The discount rate was changed from 3.80 percent to 2.90 percent.
- The assumed percentage of future retirees electing coverage changed from 75 percent to 50 percent.

2019

• The discount rate used changed from 3.30 percent to 3.80 percent.

2. Other Postemployment Benefits – Changes in Significant Plan Provisions, Actuarial Methods, and Assumptions (Continued)

<u>2018</u>

- The discount rate used changed from 3.50 percent to 3.30 percent.
- The mortality table was updated from RP-2014 White Collar Mortality tables with MP-2015 Generational Improvement Scale to the RP-2014 White Collar Mortality tables with MP-2017 Generational Improvement Scale.
- The retirement and withdrawal tables for all employees were updated.
- Claim costs were developed by age adjusting the premium information from Nicollet County. As of January 1, 2016, actual claims and enrollment experience was used.
- The health care trend rates were changed to better anticipate short-term and long-term medical increases.

3. <u>Defined Benefit Pension Plans – Changes in Significant Plan Provisions, Actuarial</u> Methods, and Assumptions

The following changes were reflected in the valuation performed on behalf of the Public Employees Retirement Association for the fiscal year June 30:

General Employees Retirement Plan

2021

- The investment return and single discount rates were changed from 7.50 percent to 6.50 percent.
- The mortality improvement scale was changed from Scale MP-2019 to Scale MP-2020.

2020

- The price inflation assumption was decreased from 2.50 percent to 2.25 percent.
- The payroll growth assumption was decreased from 3.25 percent to 3.00 percent.

3. <u>Defined Benefit Pension Plans – Changes in Significant Plan Provisions, Actuarial</u> Methods, and Assumptions

General Employees Retirement Plan

<u>2020</u> (Continued)

- Assumed salary increase rates were changed as recommended in the June 30, 2019, experience study. The net effect is assumed rates that average 0.25 percent less than previous rates.
- Assumed rates of retirement were changed as recommended in the June 30, 2019, experience study. The changes result in more unreduced (normal) retirements and slightly fewer Rule of 90 and early retirements.
- Assumed rates of termination were changed as recommended in the June 30, 2019, experience study. The new rates are based on service and are generally lower than the previous rates for years two to five and slightly higher thereafter.
- Assumed rates of disability were changed as recommended in the June 30, 2019, experience study. The changes result in fewer predicted disability retirements for males and females.
- The base mortality table for healthy annuitants and employees was changed from the RP-2014 table to the Pub-2010 General Employee Mortality table, with adjustments. The base mortality table for disabled annuitants was changed from the RP-2014 Disabled Annuitant Mortality table to the Pub-2010 General/Teacher Disabled Retiree Mortality table, with adjustments.
- The mortality improvement scale was changed from Scale MP-2018 to Scale MP-2019.
- The assumed spouse age difference was changed from two years older for females to one year older.
- The assumed number of married male new retirees electing the 100 percent Joint and Survivor option changed from 35 percent to 45 percent. The assumed number of married female new retirees electing the 100 percent Joint and Survivor option changed from 15 percent to 30 percent. The corresponding number of married new retirees electing the Life annuity option was adjusted accordingly.

3. <u>Defined Benefit Pension Plans – Changes in Significant Plan Provisions, Actuarial Methods, and Assumptions</u>

General Employees Retirement Plan

<u>2020</u> (Continued)

• Augmentation for current privatized members was reduced to 2.00 percent for the period July 1, 2020, through December 31, 2023, and 0.00 percent thereafter. Augmentation was eliminated for privatizations occurring after June 30, 2020.

2019

• The mortality projection scale was changed from Scale MP-2017 to Scale MP-2018.

2018

- The mortality projection scale was changed from Scale MP-2015 to Scale MP-2017.
- The assumed benefit increase rate was changed from 1.00 percent per year through 2044 and 2.50 percent per year thereafter, to 1.25 percent per year.
- The augmentation adjustment in early retirement factors is eliminated over a five-year period starting July 1, 2019, resulting in actuarial equivalence after June 30, 2024.
- Interest credited on member contributions decreased from 4.00 percent to 3.00 percent, beginning July 1, 2018.
- Deferred augmentation was changed to 0.00 percent, effective January 1, 2019. Augmentation that has already accrued for deferred members will still apply.
- Contribution stabilizer provisions were repealed.
- Post-retirement benefit increases were changed from 1.00 percent per year with a provision to increase to 2.50 percent upon attainment of 90 percent funding to 50 percent of the Social Security cost of living adjustment, not less than 1.00 percent and not more than 1.50 percent, beginning January 1, 2019.

3. <u>Defined Benefit Pension Plans – Changes in Significant Plan Provisions, Actuarial</u> Methods, and Assumptions

General Employees Retirement Plan

2018 (Continued)

- For retirements on or after January 1, 2024, the first benefit increase is delayed until the retiree reaches normal retirement age; does not apply to the Rule of 90 retirees, disability benefit recipients, or survivors.
- Actuarial equivalent factors were updated to reflect revised mortality and interest assumptions.

2017

- The Combined Service Annuity (CSA) loads were changed from 0.80 percent for active members and 60 percent for vested and non-vested deferred members (30 percent for deferred Minneapolis Employees Retirement Fund members). The revised CSA loads are now 0.00 percent for active member liability, 15 percent for vested deferred member liability, and 3.00 percent for non-vested deferred member liability.
- The assumed post-retirement benefit increase rate was changed from 1.00 percent per year for all years to 1.00 percent per year through 2044 and 2.50 percent per year thereafter.
- Minneapolis Employees Retirement Fund plan provisions change the employer supplemental contribution to \$21 million in calendar years 2017 and 2018 and returns to \$31 million through calendar year 2031. The state's required contribution is \$16 million in PERA's fiscal years 2018 and 2019 and returns to \$6 million annually through calendar year 2031.

2016

- The assumed post-retirement benefit increase rate was changed from 1.00 percent per year through 2035 and 2.50 percent per year thereafter, to 1.00 percent for all future years.
- The assumed investment rate was changed from 7.90 percent to 7.50 percent. The single discount rate was also changed from 7.90 percent to 7.50 percent.

3. <u>Defined Benefit Pension Plans – Changes in Significant Plan Provisions, Actuarial</u> Methods, and Assumptions

General Employees Retirement Plan

<u>2016</u> (Continued)

• Other assumptions were changed pursuant to the experience study dated June 30, 2015. The assumed payroll growth and inflation were decreased by 0.25 percent. Payroll growth was reduced from 3.50 percent to 3.25 percent. Inflation was reduced from 2.75 percent to 2.50 percent.





EXHIBIT B-1

SCHEDULE OF EXPENDITURES OF FEDERAL AWARDS FOR THE YEAR ENDED DECEMBER 31, 2021

Federal Grantor Pass-Through Agency Program or Cluster Title	Assistance Listing Number	Pass-Through Grant Numbers	Ex	penditures	T	Passed hrough to brecipients
U.S. Department of Agriculture Passed Through Minnesota Department of Health Special Supplemental Nutrition Program for Women, Infants, and Children	10.557	212MN004W1003	\$	228,803	\$	228,803
U.S. Department of the Treasury						
Passed Through Minnesota Department of Health						
COVID-19 - Coronavirus Relief Fund	21.019	SLT0232	\$	8,025	\$	
U.S. Department of Education						
Passed Through Minnesota Department of Health						
Special Education - Grants for Infants and Families	84.181	Not Provided	\$	5,087	\$	5,087
U.S. Department of Health and Human Services						
Passed Through Minnesota Department of Health						
Public Health Emergency Preparedness	93.069	NU90TP922026	\$	85,404	\$	85,404
Early Hearing Detection and Intervention	93.251	NU50DD000096		1,950		1,950
COVID-19 - Immunization Cooperative Agreements	93.268	NH23IP922628		175,933		175,933
COVID-19 - Epidemiology and Laboratory Capacity for Infectious						
Diseases (ELC)	93.323	NU50CK000508		160,305		160,305
Public Health Emergency Response: Cooperative Agreement						
for Emergency Response: Public Health Crisis Response	93.354	NU90TP922188		8,126		8,126
State Physical Activity and Nutrition (SPAN)	93.439	NU58DP006500		13,039		-
Temporary Assistance for Needy Families	93.558	NGA 1801MNTANF		74,748		74,748
Maternal and Child Health Services Block Grant to the States	93.994	NGA BO4MC32551		70,520		70,520
Passed Through Minnesota Department of Human Services Medicaid Cluster						
Medical Assistance Program	93.778	2105MN5ADM		67,815		67,815
Total U.S. Department of Health and Human Services			\$	657,840	\$	644,801
Total Federal Awards			\$	899,755	\$	878,691
Totals by Cluster						
Total expenditures for Medicaid Cluster			\$	67,815		

NOTES TO THE SCHEDULE OF EXPENDITURES OF FEDERAL AWARDS FOR THE YEAR ENDED DECEMBER 31, 2021

1. Summary of Significant Accounting Policies

A. Reporting Entity

The Schedule of Expenditures of Federal Awards presents the activities of federal award programs expended by Brown-Nicollet Community Health Services. The Health Services' reporting entity is defined in Note 1 to the financial statements.

B. Basis of Presentation

The accompanying Schedule of Expenditures of Federal Awards includes the federal grant activity of Brown-Nicollet Community Health Services under programs of the federal government for the year ended December 31, 2021. The information in this schedule is presented in accordance with the requirements of Title 2 U.S. Code of Federal Regulations Part 200, Uniform Administrative Requirements, Cost Principles, and Audit Requirements for Federal Awards (Uniform Guidance). Because the schedule presents only a selected portion of the operations of Brown-Nicollet Community Health Services, it is not intended to and does not present the financial position or changes in net position of Brown-Nicollet Community Health Services.

Expenditures reported on the schedule are reported on the modified accrual basis of accounting. Such expenditures are recognized following the Uniform Guidance, wherein certain types of expenditures are not allowable or are limited as to reimbursement.

2. De Minimis Cost Rate

Brown-Nicollet Community Health Services has elected not to use the ten percent de minimis indirect cost rate allowed under the Uniform Guidance.



STATE OF MINNESOTA



Julie Blaha State Auditor Suite 500 525 Park Street Saint Paul, MN 55103

REPORT ON INTERNAL CONTROL OVER FINANCIAL REPORTING AND ON COMPLIANCE AND OTHER MATTERS BASED ON AN AUDIT OF FINANCIAL STATEMENTS PERFORMED IN ACCORDANCE WITH GOVERNMENT AUDITING STANDARDS

Independent Auditor's Report

Health Services Board Brown-Nicollet Community Health Services St. Peter, Minnesota

We have audited, in accordance with auditing standards generally accepted in the United States of America and the standards applicable to financial audits contained in *Government Auditing Standards*, issued by the Comptroller General of the United States, the financial statements of the governmental activities and the General Fund of Brown-Nicollet Community Health Services as of and for the year ended December 31, 2021, and the related notes to the financial statements, which collectively comprise the Health Services' basic financial statements, and have issued our report thereon dated August 29, 2022.

Report on Internal Control Over Financial Reporting

In planning and performing our audit of the financial statements, we considered Brown-Nicollet Community Health Services' internal control over financial reporting as a basis for designing audit procedures that are appropriate in the circumstances for the purpose of expressing our opinions on the financial statements, but not for the purpose of expressing an opinion on the effectiveness of the Health Services' internal control over financial reporting. Accordingly, we do not express an opinion on the effectiveness of the Health Services' internal control over financial reporting.

A deficiency in internal control over financial reporting exists when the design or operation of a control does not allow management or employees, in the normal course of performing their assigned functions, to prevent, or detect and correct, misstatements on a timely basis. A material weakness is a deficiency, or a combination of deficiencies, in internal control, such that there is a reasonable possibility that a material misstatement of the entity's financial statements will not be prevented, or detected and corrected, on a timely basis. A significant deficiency is a deficiency, or a combination of deficiencies, in internal control over financial reporting that is less severe than a material weakness, yet important enough to merit attention by those charged with governance.

Our consideration of internal control over financial reporting was for the limited purpose described in the first paragraph of this section and was not designed to identify all deficiencies in internal control over financial reporting that might be material weaknesses or significant deficiencies.

Given these limitations, during our audit we did not identify any deficiencies in internal control over financial reporting that we consider to be material weaknesses. However, material weaknesses or significant deficiencies may exist that were not identified.

Report on Compliance and Other Matters

As part of obtaining reasonable assurance about whether Brown-Nicollet Community Health Services' financial statements are free from material misstatement, we performed tests of its compliance with certain provisions of laws, regulations, contracts, and grant agreements, noncompliance with which could have a direct and material effect on the financial statements. However, providing an opinion on compliance with those provisions was not an objective of our audit and, accordingly, we do not express such an opinion. The results of our tests disclosed no instances of noncompliance or other matters that are required to be reported under *Government Auditing Standards*.

Minnesota Legal Compliance

In connection with our audit, nothing came to our attention that caused us to believe that Brown-Nicollet Community Health Services failed to comply with the provisions of the contracting – bid laws, conflicts of interest, claims and disbursements, and miscellaneous provisions sections of the *Minnesota Legal Compliance Audit Guide for Other Political Subdivisions*, promulgated by the State Auditor pursuant to Minn. Stat. § 6.65, insofar as they relate to accounting matters. However, our audit was not directed primarily toward obtaining knowledge of such noncompliance. Accordingly, had we performed additional procedures, other matters may have come to our attention regarding the Health Services' noncompliance with the above referenced provisions, insofar as they relate to accounting matters.

Purpose of This Report

The purpose of this report is solely to describe the scope of our testing of internal control over financial reporting, compliance, and the provisions of the *Minnesota Legal Compliance Audit Guide for Other Political Subdivisions* and the results of that testing, and not to provide an opinion on the effectiveness of the Health Services' internal control over financial reporting or on compliance. This report is an integral part of an audit performed in accordance with *Government Auditing Standards* in considering the Health Services' internal control over financial reporting and compliance. Accordingly, this communication is not suitable for any other purpose.

/s/Julie Blaha

/s/Dianne Syverson

JULIE BLAHA STATE AUDITOR DIANNE SYVERSON, CPA DEPUTY STATE AUDITOR

August 29, 2022

STATE OF MINNESOTA



Julie Blaha State Auditor Suite 500 525 Park Street Saint Paul, MN 55103

REPORT ON COMPLIANCE FOR EACH MAJOR FEDERAL PROGRAM AND REPORT ON INTERNAL CONTROL OVER COMPLIANCE REQUIRED BY THE UNIFORM GUIDANCE

Independent Auditor's Report

Health Services Board Brown-Nicollet Community Health Services St. Peter, Minnesota

Report on Compliance for Each Major Federal Program

Opinion on Each Major Federal Program

We have audited Brown-Nicollet Community Health Services' compliance with the types of compliance requirements identified as subject to audit in the U.S. Office of Management and Budget (OMB) *Compliance Supplement* that could have a direct and material effect on each of Brown-Nicollet Community Health Services' major federal programs for the year ended December 31, 2021. Brown-Nicollet Community Health Services' major federal programs are identified in the Summary of Auditor's Results section of the accompanying Schedule of Findings and Questioned Costs.

In our opinion, Brown-Nicollet Community Health Services complied, in all material respects, with the compliance requirements referred to above that could have a direct and material effect on each of its major federal programs for the year ended December 31, 2021.

Basis for Opinion on Each Major Federal Program

We conducted our audit of compliance in accordance with auditing standards generally accepted in the United States of America; the standards applicable to financial audits contained in *Government Auditing Standards*, issued by the Comptroller General of the United States; and the audit requirements of Title 2 U.S. *Code of Federal Regulations* Part 200, *Uniform Administrative Requirements, Cost Principles, and Audit Requirements for Federal Awards* (Uniform Guidance). Our responsibilities under those standards and the Uniform Guidance are further described in the Auditor's Responsibilities for the Audit of Compliance section of our report.

We are required to be independent of Brown-Nicollet Community Health Services and to meet our other ethical responsibilities, in accordance with relevant ethical requirements relating to our audit. We believe that the audit evidence we have obtained is sufficient and appropriate to provide a basis for our opinion on compliance for each major federal program. Our audit does not provide a legal determination of Brown-Nicollet Community Health Services' compliance with the compliance requirements referred to above.

Responsibilities of Management for Compliance

Management is responsible for compliance with the requirements referred to above and for the design, implementation, and maintenance of effective internal control over compliance with the requirements of laws, statutes, regulations, rules and provisions of contracts or grant agreements applicable to Brown-Nicollet Community Health Services' federal programs.

Auditor's Responsibilities for the Audit of Compliance

Our objectives are to obtain reasonable assurance about whether material noncompliance with the compliance requirements referred to above occurred, whether due to fraud or error, and express an opinion on Brown-Nicollet Community Health Services' compliance based on our audit. Reasonable assurance is a high level of assurance but is not absolute assurance and therefore is not a guarantee that an audit conducted in accordance with auditing standards generally accepted in the United States of America, *Government Auditing Standards*, and the Uniform Guidance will always detect material noncompliance when it exists. The risk of not detecting material noncompliance resulting from fraud is higher than for that resulting from error, as fraud may involve collusion, forgery, intentional omissions, misrepresentations, or the override of internal control. Noncompliance with the compliance requirements referred to above is considered material, if there is a substantial likelihood that, individually or in the aggregate, it would influence the judgment made by a reasonable user of the report on compliance about Brown-Nicollet Community Health Services' compliance with the requirements of each major federal program as a whole.

In performing an audit in accordance with auditing standards generally accepted in the United States of America, *Government Auditing Standards*, and the Uniform Guidance, we

- exercise professional judgment and maintain professional skepticism throughout the audit;
- identify and assess the risks of material noncompliance, whether due to fraud or error, and
 design and perform audit procedures responsive to those risks. Such procedures include
 examining, on a test basis, evidence regarding Brown-Nicollet Community Health Services'
 compliance with the compliance requirements referred to above and performing such other
 procedures as we considered necessary in the circumstances; and
- obtain an understanding of Brown-Nicollet Community Health Services' internal control over compliance relevant to the audit in order to design audit procedures that are appropriate in the circumstances and to test and report on internal control over compliance in accordance with the Uniform Guidance, but not for the purpose of expressing an opinion on the effectiveness of Brown-Nicollet Community Health Services' internal control over compliance. Accordingly, no such opinion is expressed.

We are required to communicate with those charged with governance regarding, among other matters, the planned scope and timing of the audit and any significant deficiencies and material weaknesses in internal control over compliance that we identified during the audit.

Report on Internal Control Over Compliance

A deficiency in internal control over compliance exists when the design or operation of a control over compliance does not allow management or employees, in the normal course of performing their assigned functions, to prevent, or detect and correct, noncompliance with a type of compliance requirement of a federal program on a timely basis. A material weakness in internal control over compliance is a deficiency, or a combination of deficiencies, in internal control over compliance, such that there is a reasonable possibility that material noncompliance with a type of compliance requirement of a federal program will not be prevented, or detected and corrected, on a timely basis. A significant deficiency in internal control over compliance is a deficiency, or a combination of deficiencies, in internal control over compliance with a type of compliance requirement of a federal program that is less severe than a material weakness in internal control over compliance, yet important enough to merit attention by those charged with governance.

Our consideration of internal control over compliance was for the limited purpose described in the Auditor's Responsibilities for the Audit of Compliance section above and was not designed to identify all deficiencies in internal control over compliance that might be material weaknesses or significant deficiencies in internal control over compliance. Given these limitations, during our audit we did not identify any deficiencies in internal control over compliance that we consider to be material weaknesses, as defined above. However, material weaknesses or significant deficiencies in internal control over compliance may exist that were not identified.

Our audit was not designed for the purpose of expressing an opinion on the effectiveness of internal control over compliance. Accordingly, no such opinion is expressed.

The purpose of this report on internal control over compliance is solely to describe the scope of our testing of internal control over compliance and the results of that testing based on the requirements of the Uniform Guidance. Accordingly, this report is not suitable for any other purpose.

/s/Julie Blaha

/s/Dianne Syverson

JULIE BLAHA STATE AUDITOR DIANNE SYVERSON, CPA DEPUTY STATE AUDITOR

August 29, 2022

SCHEDULE OF FINDINGS AND QUESTIONED COSTS FOR THE YEAR ENDED DECEMBER 31, 2021

I. SUMMARY OF AUDITOR'S RESULTS

Financial Statements

Type of report the auditor issued on whether the financial statements audited were prepared in accordance with GAAP: **Unmodified**

Internal control over financial reporting:

- Material weaknesses identified? **No**
- Significant deficiencies identified? None reported

Noncompliance material to the financial statements noted? No

Federal Awards

Internal control over the major program:

- Material weaknesses identified? No
- Significant deficiencies identified? None reported

Type of auditor's report issued on compliance for the major federal program: Unmodified

Any audit findings disclosed that are required to be reported in accordance with 2 CFR 200.516(a)? **No**

The major federal programs are:

Assistance	
Listing Number	Name of Federal Program or Cluster
10.557	Special Supplemental Nutrition Program for
	Women, Infants, and Children
93.268	COVID-19 – Immunization Cooperative Agreements

The threshold for distinguishing between Types A and B programs was \$750,000.

Brown-Nicollet Community Health Services qualified as a low-risk auditee? No

SCHEDULE OF FINDINGS AND QUESTIONED COSTS (CONTINUED) FOR THE YEAR ENDED DECEMBER 31, 2021

II.	FINDINGS RELATED TO FINANCIAL STATEMENTS AUDITED IN
	ACCORDANCE WITH GOVERNMENT AUDITING STANDARDS

None.

III. FINDINGS AND QUESTIONED COSTS FOR FEDERAL AWARD PROGRAMS

None.